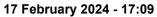


Eagle Farm QLD Professional Race 8: LADBROKES COMMUNITIES BENCHMARK 68 Handicap -1400m





Track Rating: Soft 7, Weather: Fine, Rail Position: +5m Entire

Secti Field		s				Overall 1:25.10 (0:14.35)	1200m 1:10.75 (0:11.53)	1000m 0:59.22 (0:12.00)	800m 0:47.22 (0:11.95)	600m 0:35.27 (0:11.75)	400m 0:23.52 (0:11.46)	Last 600m 0:35.27	
Ranl	ΤΑ	B Horse/Jockey	Barrier	Top Speed [km/h]	Fastest Section								Distance Travelled [m]
1	11	SENESCHAL	5	65.4	0:11.21	1:25.10 [1]	1:10.24 [7]	0:58.61 [7]	0:46.59 [6]	0:34.67 [6]	0:23.17 [6]	0:34.67	
		Robbie Dolan		400m	400m	(0:14.86)	(0:11.63)	(0:12.02)	(0:11.92)	(0:11.50)	(0:11.21)		
2	9	SCHMOOZER	8	65.3	0:11.46	1:25.24 [2]	1:10.89 [1]	0:59.36 [1]	0:47.36 [1]	0:35.41 [1]	0:23.66 [1]	0:35.41	+2
		Jasper Franklin		Overall	400m	(0:14.35)	(0:11.53)	(0:12.00)	(0:11.95)	(0:11.75)	(0:11.46)		
3	14	LADY LE DA	12	65.3	0:11.30	1:25.41 [3]	1:10.21 [11]	0:58.70 [10]	0:46.69 [10]	0:34.74 [9]	0:23.20 [10]	0:34.74	+5
		Jim Byrne		600m	400m	(0:15.20)	(0:11.51)	(0:12.01)	(0:11.95)	(0:11.54)	(0:11.30)		
4	16	PETERSHAM	11	64.6	0:11.31	1:25.44 [4]	1:10.66 [6]	0:58.86 [8]	0:46.83 [8]	0:34.85 [8]	0:23.35 [7]	0:34.85	+11
		Angela Jones		600m	400m	(0:14.78)	(0:11.80)	(0:12.03)	(0:11.98)	(0:11.50)	(0:11.31)		
5	5	THE CULLINAN	2	63.3	0:11.58	1:25.52 [5]	1:10.97 [4]	0:59.37 [4]	0:47.32 [4]	0:35.29 [4]	0:23.63 [5]	0:35.29	+5
		Yvette Lewis		400m	400m	(0:14.55)	(0:11.60)	(0:12.05)	(0:12.03)	(0:11.66)	(0:11.58)		
6	8	CASTILLIAN	1	64.5	0:11.43	1:25.60 [6]	1:11.13 [2]	0:59.50 [3]	0:47.49 [3]	0:35.48 [3]	0:23.79 [4]	0:35.48	+4
		Ryan Maloney		400m	400m	(0:14.47)	(0:11.63)	(0:12.01)	(0:12.01)	(0:11.69)	(0:11.43)		
7	12	ALL'S FAIR	13	65.0	0:11.33	1:25.73 [7]	1:10.50 [12]	0:58.82 [11]	0:46.80 [12]	0:34.86 [12]	0:23.43 [12]	0:34.86	+4
		Andrew Mallyon		600m	400m	(0:15.23)	(0:11.68)	(0:12.02)	(0:11.94)	(0:11.43)	(0:11.33)		
8	13	SIMPLY REFUSE	6	65.2	0:11.39	1:25.75 [8]	1:11.22 [3]	0:59.83 [2]	0:47.77 [2]	0:35.80 [2]	0:24.08 [2]	0:35.80	+3
		Damien Thornton		1200m	1200m	(0:14.53)	(0:11.39)	(0:12.06)	(0:11.97)	(0:11.72)	(0:11.61)		
9	4	RED TOP	10	65.6	0:11.35	1:25.80 [9]	1:10.73 [9]	0:58.85 [12]	0:46.87 [11]	0:35.01 [11]	0:23.55 [11]	0:35.01	+3
		Cejay Graham		400m	400m	(0:15.07)	(0:11.88)	(0:11.98)	(0:11.86)	(0:11.46)	(0:11.35)		
10	2	THE TYLER	9	64.7	0:11.45	1:25.96 [10]	1:11.05 [8]	0:59.55 [6]	0:47.40 [7]	0:35.51 [7]	0:23.86 [8]	0:35.51	+7
		Jake Molloy		400m	400m	(0:14.91)	(0:11.50)	(0:12.15)	(0:11.89)	(0:11.65)	(0:11.45)		

Scratched: Boom Shot (#7), Belle Tycoon (#15), Aton Of Delight (#3), Bandit (#6)

Report Created: Sat 17 February 2024 17:28 GMT+ (Note: Timing is based on position data)

- [] Ranking at each section and finish
- -:--- No data available at this section

NA No data available

- SCN Saddle cloth number
- **DNF** Did not finish

DNT Did not track



Page 1/16





Track Rating: Soft 7, Weather: Fine, Rail Position: +5m Entire

Section Field		5				Overall 1:25.10 (0:14.35)	1200m 1:10.75 (0:11.53)	1000m 0:59.22 (0:12.00)	800m 0:47.22 (0:11.95)	600m 0:35.27 (0:11.75)	400m 0:23.52 (0:11.46)	Last 600m 0:35.27	
Rank	TAE	B Horse/Jockey	Barrier	Top Speed [km/h]	Fastest Section								Distance Travelled [m]
11	1	MOONAN ME	3	64.4	0:11.48	1:26.06 [11]	1:10.90 [10]	0:59.39 [9]	0:47.38 [9]	0:35.39 [10]	0:23.91 [9]	0:35.39	+3
		Casey Waddell		400m	600m	(0:15.16)	(0:11.51)	(0:12.01)	(0:11.99)	(0:11.48)	(0:11.48)		
12	10	NORTHERN DECREE	7	64.1	0:11.50	1:26.24 [12]	1:11.56 [5]	0:59.93 [5]	0:47.96 [5]	0:36.01 [5]	0:24.51 [3]	0:36.01	+7
		Martin Harley		600m	600m	(0:14.68)	(0:11.63)	(0:11.97)	(0:11.95)	(0:11.50)	(0:11.68)		

Scratched: Boom Shot (#7), Belle Tycoon (#15), Aton Of Delight (#3), Bandit (#6)

Report Created: Sat 17 February 2024 17:28 GMT+ (Note: Timing is based on position data)

- [] Ranking at each section and finish
- -:--- No data available at this section

NA No data available

SCN Saddle cloth number DNF Did not finish

DNT Did not track



Page 2/16





Track Rating: Soft 7, Weather: Fine, Rail Position: +5m Entire

Section Field		5				200m 0:12.06 (0:12.06)			Last 600m 0:35.27	
Rank	TAE	3 Horse/Jockey	Barrier	Top Speed [km/h]	Fastest Section		Margin			Distance Travelled [m]
1	11	SENESCHAL	5	65.4	0:11.21	0:11.96 [2]	1:25.10		0:34.67	
		Robbie Dolan		400m	400m	(0:11.96)				
2	9	SCHMOOZER	8	65.3	0:11.46	0:12.20 [1]	0.87L		0:35.41	+2
		Jasper Franklin		Overall	400m	(0:12.20)				
3	14	LADY LE DA	12	65.3	0:11.30	0:11.90 [8]	1.86L		0:34.74	+5
		Jim Byrne		600m	400m	(0:11.90)				
4	16	PETERSHAM	11	64.6	0:11.31	0:12.04 [5]	2.05L		0:34.85	+11
		Angela Jones		600m	400m	(0:12.04)				
5	5	THE CULLINAN	2	63.3	0:11.58	0:12.05 [7]	2.5L		0:35.29	+5
		Yvette Lewis		400m	400m	(0:12.05)				
6	8	CASTILLIAN	1	64.5	0:11.43	0:12.36 [3]	2.99L		0:35.48	+4
		Ryan Maloney		400m	400m	(0:12.36)				
7	12	ALL'S FAIR	13	65.0	0:11.33	0:12.10 [11]	3.72L		0:34.86	+4
		Andrew Mallyon		600m	400m	(0:12.10)				
8	13	SIMPLY REFUSE	6	65.2	0:11.39	0:12.47 [4]	3.83L		0:35.80	+3
		Damien Thornton		1200m	1200m	(0:12.47)				
9	4	RED TOP	10	65.6	0:11.35	0:12.20 [10]	4.12L		0:35.01	+3
		Cejay Graham		400m	400m	(0:12.20)				
10	2	THE TYLER	9	64.7	0:11.45	0:12.41 [9]	5.1L		0:35.51	+7
		Jake Molloy		400m	400m	(0:12.41)				

Scratched: Boom Shot (#7), Belle Tycoon (#15), Aton Of Delight (#3), Bandit (#6)

Report Created: Sat 17 February 2024 17:28 GMT+ (Note: Timing is based on position data)

- [] Ranking at each section and finish
- -:--- No data available at this section

NA No data available

SCNSaddle cloth numberDNFDid not finish

DNT Did not track



Page 3/16





Track Rating: Soft 7, Weather: Fine, Rail Position: +5m Entire

Secti Field		s				200m 0:12.06 (0:12.06)		Last 600r 0:35.27	n
Rank	TA	B Horse/Jockey	Barrier	Top Speed [km/h]	Fastest Section		Margin		Distance Travelled [m]
11	1	MOONAN ME	3	64.4	0:11.48	0:12.43 [12]	5.65L	0:35.39	+3
		Casey Waddell		400m	600m	(0:12.43)			
12	10	NORTHERN DECREE	7	64.1	0:11.50	0:12.83 [6]	6.74L	0:36.01	+7
		Martin Harley		600m	600m	(0:12.83)			

Scratched: Boom Shot (#7), Belle Tycoon (#15), Aton Of Delight (#3), Bandit (#6)

Report Created: Sat 17 February 2024 17:28 GMT+ (Note: Timing is based on position data)

- [] Ranking at each section and finish
- -:--- No data available at this section

NA No data available

SCN Saddle cloth number DNF Did not finish

DNT Did not track



Page 4/16

Horse/Jockey Name	Seneschal
Final Rank	1
Fastest Section Time (Section)	0:11.21 (400m)
Top Speed [km/h] (Section)	65.4 (400m)
Race State	Finished

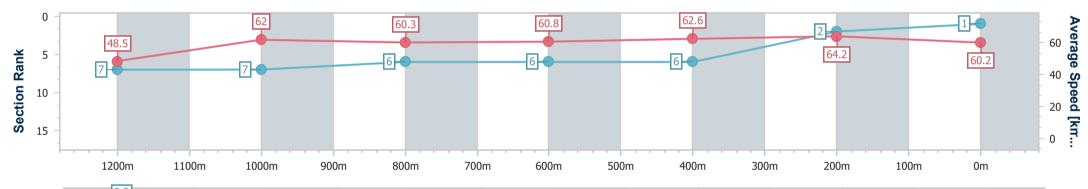


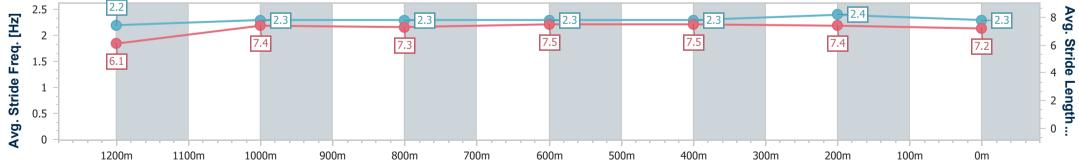
Eagle Farm QLD Professional **Race 8: LADBROKES COMMUNITIES BENCHMARK 68** Handicap - 1400m



17 February 2024 - 17:09 Track Rating: Soft 7, Weather: Fine, Rail Position: +5m Entire

Section	Overall	1200m	1000m	800m	600m	400m	200m
Section Times	1:25.10 [1] (0:14.86)	1:10.24 [7] (0:11.63)	0:58.61 [7] (0:12.02)	0:46.59 [6] (0:11.92)	0:34.67 [6] (0:11.50)	0:23.17 [6] (0:11.21)	0:11.96 [2] (0:11.96)
Average Speed [km/h]	48.5	62.0	60.3	60.8	62.6	64.2	60.2
Top Speed [km/h]	60.6	64.3	61.1	62.3	63.8	65.4	63.7
Avg. Dist. to Rail [m]	1.5	1.6	1.8	0.8	0.8	2.1	1.4
Avg. Stride Freq. [Hz]	2.2	2.3	2.3	2.3	2.3	2.4	2.3
Avg. Stride Length [m]	6.1	7.4	7.3	7.5	7.5	7.4	7.2





Report Created: Sat 17 February 2024 17:28 GMT+10

[] Ranking at each section and finish

No data available at this section (-1) =

NA No data available



Page 5/16

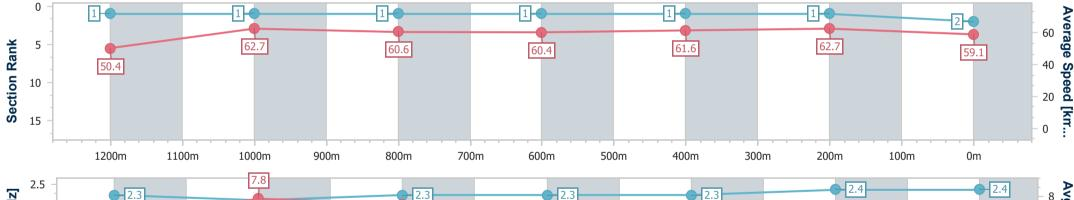
Horse/Jockey Name	Schmoozer
Final Rank	2
Fastest Section Time (Section)	0:11.46 (400m)
Top Speed [km/h] (Section)	65.3 (Overall)
Race State	Finished

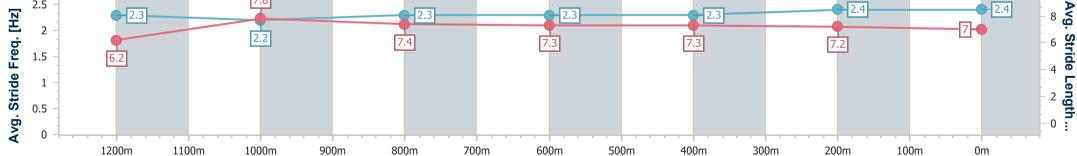




Track Rating: Soft 7, Weather: Fine, Rail Position: +5m Entire

Section	Overall	1200m	1000m	800m	600m	400m	200m
Section Times	1:25.24 [2] (0:14.35)	1:10.89 [1] (0:11.53)	0:59.36 [1] (0:12.00)	0:47.36 [1] (0:11.95)	0:35.41 [1] (0:11.75)	0:23.66 [1] (0:11.46)	0:12.20 [1] (0:12.20)
Average Speed [km/h]	50.4	62.7	60.6	60.4	61.6	62.7	59.1
Top Speed [km/h]	65.3	65.3	61.4	61.0	64.4	64.5	62.3
Avg. Dist. to Rail [m]	5.3	3.1	1.7	0.4	1.4	4.0	2.0
Avg. Stride Freq. [Hz]	2.3	2.2	2.3	2.3	2.3	2.4	2.4
Avg. Stride Length [m]	6.2	7.8	7.4	7.3	7.3	7.2	7.0





Report Created: Sat 17 February 2024 17:28 GMT+10

[] Ranking at each section and finish

-:--- No data available at this section

NA No data available



Page 6/16

Horse/Jockey Name	Lady Le Da
Final Rank	3
Fastest Section Time (Section)	0:11.30 (400m)
Top Speed [km/h] (Section)	65.3 (600m)
Race State	Finished

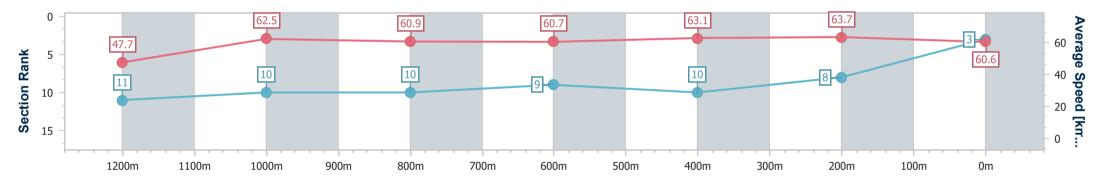


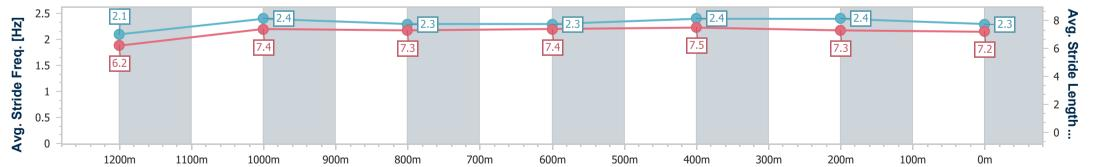
Eagle Farm QLD Professional Race 8: LADBROKES COMMUNITIES BENCHMARK 68 Handicap - 1400m



17 February 2024 - 17:09 Track Rating: Soft 7, Weather: Fine, Rail Position: +5m Entire

Section	Overall	1200m	1000m	800m	600m	400m	200m
Section Times	1:25.41 [3] (0:15.20)	1:10.21 [11] (0:11.51)	0:58.70 [10] (0:12.01)	0:46.69 [10] (0:11.95)	0:34.74 [9] (0:11.54)	0:23.20 [10] (0:11.30)	0:11.90 [8] (0:11.90)
Average Speed [km/h]	47.7	62.5	60.9	60.7	63.1	63.7	60.6
Top Speed [km/h]	60.6	63.8	62.8	61.2	65.3	65.2	62.6
Avg. Dist. to Rail [m]	6.3	2.4	2.7	1.6	2.9	8.6	9.9
Avg. Stride Freq. [Hz]	2.1	2.4	2.3	2.3	2.4	2.4	2.3
Avg. Stride Length [m]	6.2	7.4	7.3	7.4	7.5	7.3	7.2





Report Created: Sat 17 February 2024 17:28 GMT+10

[] Ranking at each section and finish

-:--- No data available at this section

NA No data available



Page 7/16

		Horse/Jockey Name	Petersham
	Final Rank	4	
		Fastest Section Time (Section)	0:11.31 (400m)
	Top Speed [km/h] (Section)	64.6 (600m)	
	Race State	Finished	



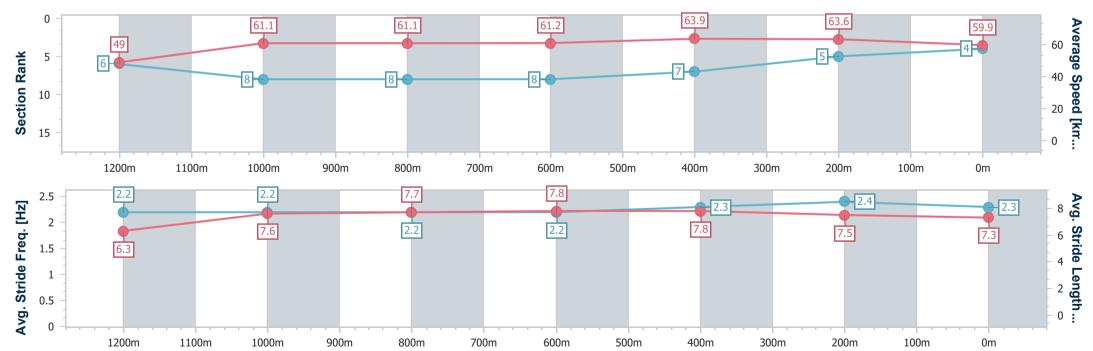


Page 8/16

data processed by

Track Rating: Soft 7, Weather: Fine, Rail Position: +5m Entire

Sec	ction	Overall	1200m	1000m	800m	600m	400m	200m
Sectio	on Times	1:25.44 [4] (0:14.78)	1:10.66 [6] (0:11.80)	0:58.86 [8] (0:12.03)	0:46.83 [8] (0:11.98)	0:34.85 [8] (0:11.50)	0:23.35 [7] (0:11.31)	0:12.04 [5] (0:12.04)
Average S	Speed [km/h]	49.0	61.1	61.1	61.2	63.9	63.6	59.9
Top Spe	eed [km/h]	60.2	62.4	62.0	62.9	64.6	64.6	62.7
Avg. Dist.	t. to Rail [m]	6.7	4.4	4.0	3.5	4.6	8.2	8.8
Avg. Strid	de Freq. [Hz]	2.2	2.2	2.2	2.2	2.3	2.4	2.3
Avg. Stride	e Length [m]	6.3	7.6	7.7	7.8	7.8	7.5	7.3



Report Created: Sat 17 February 2024 17:28 GMT+10

[] Ranking at each section and finish

-:--- No data available at this section

NA No data available

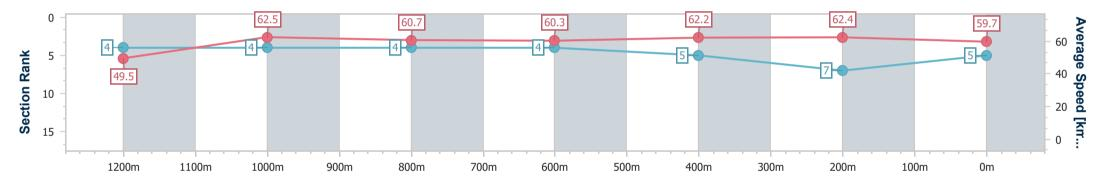
Horse/Jockey Name	The Cullinan
Final Rank	5
Fastest Section Time (Section)	0:11.58 (400m)
Top Speed [km/h] (Section)	63.3 (400m)
Race State	Finished

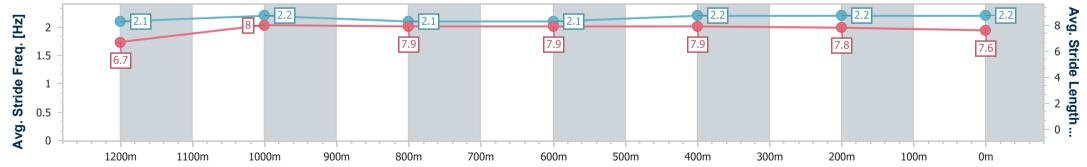




Track Rating: Soft 7, Weather: Fine, Rail Position: +5m Entire

Section	Overall	1200m	1000m	800m	600m	400m	200m			
Section Times	1:25.52 [5] (0:14.55)	1:10.97 [4] (0:11.60)	0:59.37 [4] (0:12.05)	0:47.32 [4] (0:12.03)	0:35.29 [4] (0:11.66)	0:23.63 [5] (0:11.58)	0:12.05 [7] (0:12.05)			
Average Speed [km/h]	49.5	62.5	60.7	60.3	62.2	62.4	59.7			
Top Speed [km/h]	61.8	63.2	62.4	62.0	62.9	63.3	61.2			
Avg. Dist. to Rail [m]	2.0	3.1	3.6	2.5	1.7	4.5	3.8			
Avg. Stride Freq. [Hz]	2.1	2.2	2.1	2.1	2.2	2.2	2.2			
Avg. Stride Length [m]	6.7	8.0	7.9	7.9	7.9	7.8	7.6			





Report Created: Sat 17 February 2024 17:28 GMT+10

[] Ranking at each section and finish

-:--- No data available at this section

NA No data available



Page 9/16

Horse/Jockey Name	Castillian
Final Rank	6
Fastest Section Time (Section)	0:11.43 (400m)
Top Speed [km/h] (Section)	64.5 (400m)
Race State	Finished





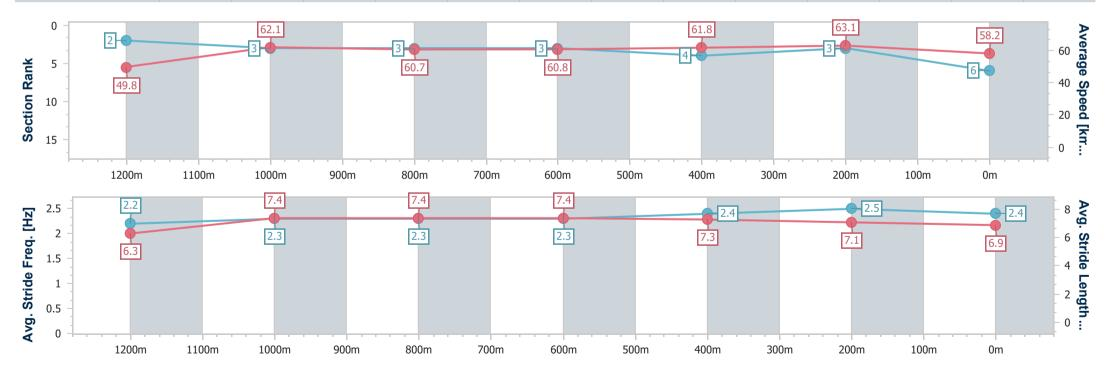
Page 10/16

Track Rating: Soft 7, Weather: Fine, Rail Position: +5m Entire

data processed by

Section	Overall	1200m	1000m	800m	600m	400m	200m
Section Times	1:25.60 [6] (0:14.47)	1:11.13 [2] (0:11.63)	0:59.50 [3] (0:12.01)	0:47.49 [3] (0:12.01)	0:35.48 [3] (0:11.69)	0:23.79 [4] (0:11.43)	0:12.36 [3] (0:12.36)
Average Speed [km/h]	49.8	62.1	60.7	60.8	61.8	63.1	58.2
Top Speed [km/h]	61.2	63.2	61.2	61.5	64.0	64.5	61.4
Avg. Dist. to Rail [m]	1.0	2.4	2.8	2.4	1.7	4.0	3.1
Avg. Stride Freq. [Hz]	2.2	2.3	2.3	2.3	2.4	2.5	2.4
Avg. Stride Length [m]	6.3	7.4	7.4	7.4	7.3	7.1	6.9

TAB



Report Created: Sat 17 February 2024 17:28 GMT+10

Ranking at each section and finish []

No data available at this section (-1) =

No data available NA

|--|

Horse/Jockey Name	All's Fair
Final Rank	7
Fastest Section Time (Section)	0:11.33 (400m)
Top Speed [km/h] (Section)	65.0 (600m)
Race State	Finished

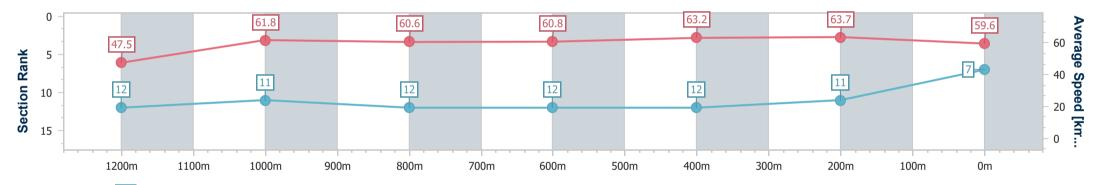


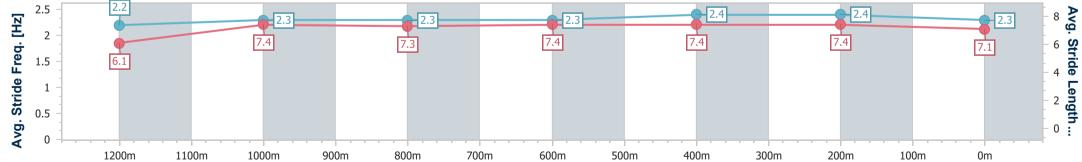


Track Rating: Soft 7, Weather: Fine, Rail Position: +5m Entire

Section	Overall	1200m	1000m	800m	600m	400m	200m			
Section Times	1:25.73 [7] (0:15.23)	1:10.50 [12] (0:11.68)	0:58.82 [11] (0:12.02)	0:46.80 [12] (0:11.94)	0:34.86 [12] (0:11.43)	0:23.43 [12] (0:11.33)	0:12.10 [11] (0:12.10)			
Average Speed [km/h]	47.5	61.8	60.6	60.8	63.2	63.7	59.6			
Top Speed [km/h]	59.2	63.3	61.9	62.6	65.0	65.0	62.7			
Avg. Dist. to Rail [m]	8.4	2.9	2.3	2.1	1.0	2.1	1.5			
Avg. Stride Freq. [Hz]	2.2	2.3	2.3	2.3	2.4	2.4	2.3			
Avg. Stride Length [m]	6.1	7.4	7.3	7.4	7.4	7.4	7.1			

TAB





Report Created: Sat 17 February 2024 17:28 GMT+10

Ranking at each section and finish []

No data available at this section -0----

No data available NA



Page 11/16

1	

Horse/Jockey Name	Simply Refuse
Final Rank	8
Fastest Section Time (Section)	0:11.39 (1200m)
Top Speed [km/h] (Section)	65.2 (1200m)
Race State	Finished

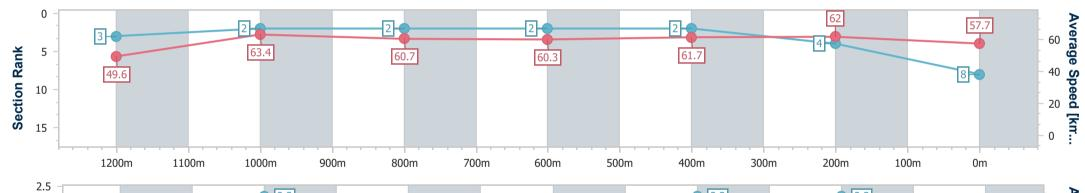


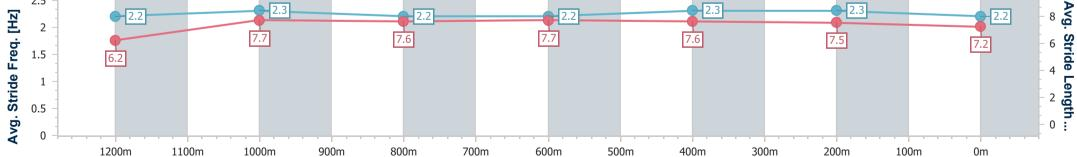


Track Rating: Soft 7, Weather: Fine, Rail Position: +5m Entire

Section	Overall	1200m	1000m	800m	600m	400m	200m
Section Times	1:25.75 [8] (0:14.53)	1:11.22 [3] (0:11.39)	0:59.83 [2] (0:12.06)	0:47.77 [2] (0:11.97)	0:35.80 [2] (0:11.72)	0:24.08 [2] (0:11.61)	0:12.47 [4] (0:12.47)
Average Speed [km/h]	49.6	63.4	60.7	60.3	61.7	62.0	57.7
Top Speed [km/h]	62.2	65.2	62.7	61.5	63.3	63.2	60.9
Avg. Dist. to Rail [m]	3.5	3.9	3.1	1.3	1.0	4.4	4.6
Avg. Stride Freq. [Hz]	2.2	2.3	2.2	2.2	2.3	2.3	2.2
Avg. Stride Length [m]	6.2	7.7	7.6	7.7	7.6	7.5	7.2

TAB





Report Created: Sat 17 February 2024 17:28 GMT+10

Ranking at each section and finish []

No data available at this section $\{a_i^*\}_{i=1,\dots,n-1}$

No data available NA



Page 12/16

Horse/Jockey Name	Red Top
Final Rank	9
Fastest Section Time (Section)	0:11.35 (400m)
Top Speed [km/h] (Section)	65.6 (400m)
Race State	Finished

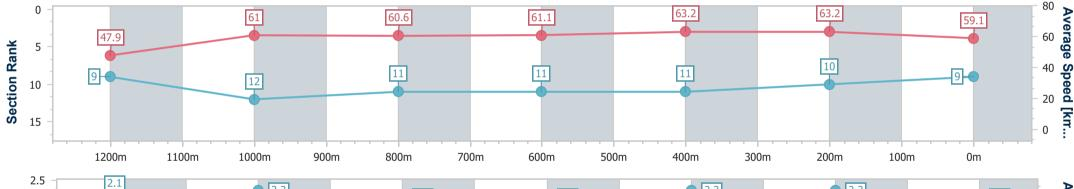


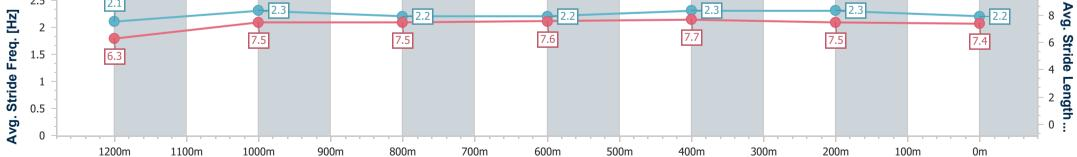


Track Rating: Soft 7, Weather: Fine, Rail Position: +5m Entire

Section	Overall	1200m	1000m	800m	600m	400m	200m
Section Times	1:25.80 [9] (0:15.07)	1:10.73 [9] (0:11.88)	0:58.85 [12] (0:11.98)	0:46.87 [11] (0:11.86)	0:35.01 [11] (0:11.46)	0:23.55 [11] (0:11.35)	0:12.20 [10] (0:12.20)
Average Speed [km/h]	47.9	61.0	60.6	61.1	63.2	63.2	59.1
Top Speed [km/h]	59.2	62.0	61.6	62.5	65.2	65.6	61.0
Avg. Dist. to Rail [m]	5.6	3.1	2.1	1.3	1.5	3.9	3.1
Avg. Stride Freq. [Hz]	2.1	2.3	2.2	2.2	2.3	2.3	2.2
Avg. Stride Length [m]	6.3	7.5	7.5	7.6	7.7	7.5	7.4

TAB





Report Created: Sat 17 February 2024 17:28 GMT+10

[] Ranking at each section and finish

-:--- No data available at this section

NA No data available



Page 13/16

Horse/Jockey Name	The Tyler
Final Rank	10
Fastest Section Time (Section)	0:11.45 (400m)
Top Speed [km/h] (Section)	64.7 (400m)
Race State	Finished

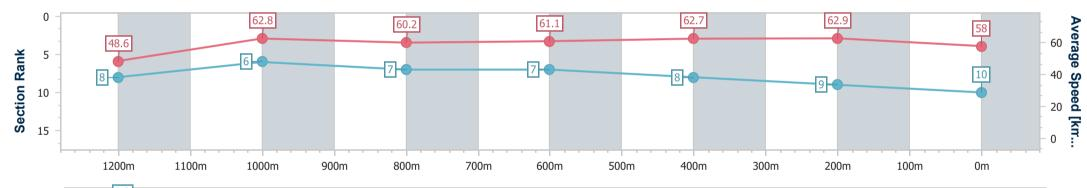


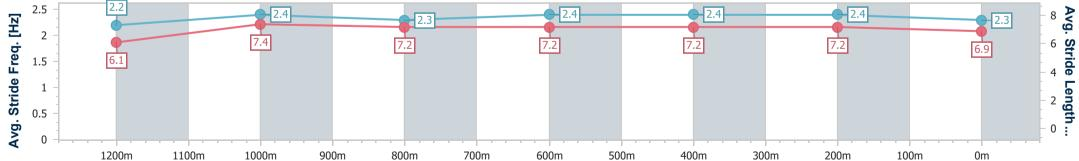
Eagle Farm QLD Professional **Race 8: LADBROKES COMMUNITIES BENCHMARK 68** Handicap - 1400m 17 February 2024 - 17:09



Track Rating: Soft 7, Weather: Fine, Rail Position: +5m Entire

Section	Overall	1200m	1000m	800m	600m	400m	200m
Section Times	1:25.96 [10] (0:14.91)	1:11.05 [8] (0:11.50)	0:59.55 [6] (0:12.15)	0:47.40 [7] (0:11.89)	0:35.51 [7] (0:11.65)	0:23.86 [8] (0:11.45)	0:12.41 [9] (0:12.41)
Average Speed [km/h]	48.6	62.8	60.2	61.1	62.7	62.9	58.0
Top Speed [km/h]	61.8	63.4	62.3	62.1	64.4	64.7	60.3
Avg. Dist. to Rail [m]	4.1	2.5	3.8	2.6	2.5	7.4	7.7
Avg. Stride Freq. [Hz]	2.2	2.4	2.3	2.4	2.4	2.4	2.3
Avg. Stride Length [m]	6.1	7.4	7.2	7.2	7.2	7.2	6.9





Report Created: Sat 17 February 2024 17:28 GMT+10

Ranking at each section and finish []

No data available at this section $\{a_i^*\}_{i=1,\dots,n-1}$

No data available NA



Page 14/16

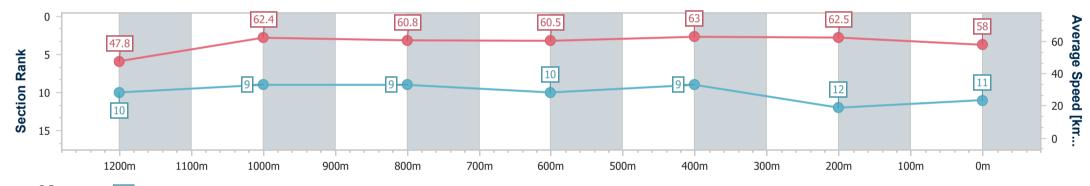
Horse/Jockey Name	Moonan Me
Final Rank	11
Fastest Section Time (Section)	0:11.48 (600m)
Top Speed [km/h] (Section)	64.4 (400m)
Race State	Finished

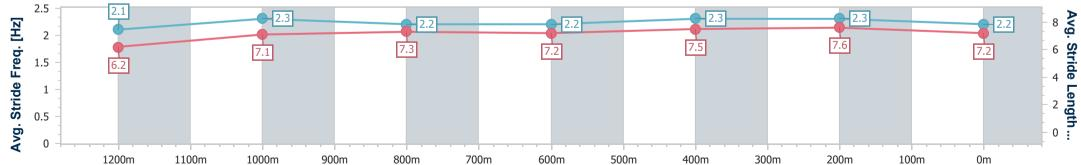




Track Rating: Soft 7, Weather: Fine, Rail Position: +5m Entire

Section	Overall	1200m	1000m	800m	600m	400m	200m			
Section Times	1:26.06 [11] (0:15.16)	1:10.90 [10] (0:11.51)	0:59.39 [9] (0:12.01)	0:47.38 [9] (0:11.99)	0:35.39 [10] (0:11.48)	0:23.91 [9] (0:11.48)	0:12.43 [12] (0:12.43)			
Average Speed [km/h]	47.8	62.4	60.8	60.5	63.0	62.5	58.0			
Top Speed [km/h]	60.7	63.9	61.1	61.5	64.3	64.4	61.5			
Avg. Dist. to Rail [m]	2.0	2.3	2.3	1.9	0.6	2.2	1.9			
Avg. Stride Freq. [Hz]	2.1	2.3	2.2	2.2	2.3	2.3	2.2			
Avg. Stride Length [m]	6.2	7.1	7.3	7.2	7.5	7.6	7.2			





Report Created: Sat 17 February 2024 17:28 GMT+10

[] Ranking at each section and finish

-:--- No data available at this section

NA No data available



Page 15/16

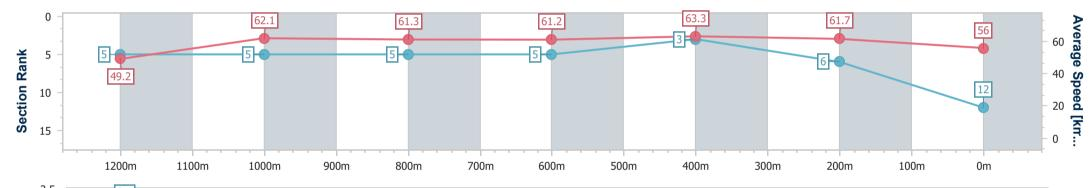
Horse/Jockey Name	Northern Decree
Final Rank	12
Fastest Section Time (Section)	0:11.50 (600m)
Top Speed [km/h] (Section)	64.1 (600m)
Race State	Finished

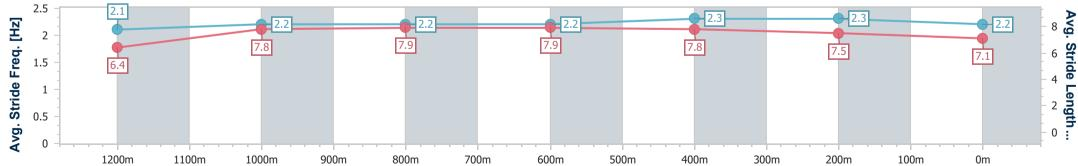




Track Rating: Soft 7, Weather: Fine, Rail Position: +5m Entire

Section	Overall	1200m	1000m	800m	600m	400m	200m
Section Times	1:26.24 [12] (0:14.68)	1:11.56 [5] (0:11.63)	0:59.93 [5] (0:11.97)	0:47.96 [5] (0:11.95)	0:36.01 [5] (0:11.50)	0:24.51 [3] (0:11.68)	0:12.83 [6] (0:12.83)
Average Speed [km/h]	49.2	62.1	61.3	61.2	63.3	61.7	56.0
Top Speed [km/h]	60.1	62.8	62.6	63.8	64.1	63.0	59.9
Avg. Dist. to Rail [m]	4.4	3.7	3.9	3.3	2.5	4.6	4.4
Avg. Stride Freq. [Hz]	2.1	2.2	2.2	2.2	2.3	2.3	2.2
Avg. Stride Length [m]	6.4	7.8	7.9	7.9	7.8	7.5	7.1





Report Created: Sat 17 February 2024 17:28 GMT+10

[] Ranking at each section and finish

-:--- No data available at this section

NA No data available



Page 16/16