

### Race 6: HARVEY NORMAN COMMERCIAL TOOWOOMBA Maiden Handicap - 1050m

18 May 2024 - 19:51



Track Rating: Soft 5, Weather: Fine, Rail Position: +1m Entire

Sectio Field 1						Overall 1:04.92 (0:05.06)	1000m 0:59.86 (0:11.32)	800m 0:48.54 (0:11.38)	600m 0:37.16 (0:12.07)	400m 0:25.09 (0:12.09)	200m 0:13.00 (0:13.00)		Last 600m 0:37.16	
Rank	TAB	Horse/Jockey	Barrier	Top Speed [km/h]	Fastest Section							Margin		Distance Travelled [m]
1	9	BEAU'S GIRL	12	67.0	0:05.21	1:04.92 [1]	0:59.71 [6]	0:48.45 [2]	0:37.09 [2]	0:25.09 [1]	0:13.00 [1]	1:04.92	0:37.09	
		Emily Lang		1000m	Overall	(0:05.21)	(0:11.26)	(0:11.36)	(0:12.00)	(0:12.09)	(0:13.00)			
2	10	CHOCKABLOCK	7	64.0	0:05.20	1:05.02 [2]	0:59.82 [5]	0:48.16 [6]	0:36.59 [7]	0:24.69 [5]	0:12.54 [4]	0.5L	0:36.59	-1
		Micheal Hellyer		1000m	Overall	(0:05.20)	(0:11.66)	(0:11.57)	(0:11.90)	(0:12.15)	(0:12.54)			
3	2	HARRY THE HORSE	10	64.6	0:05.42	1:05.15 [3]	0:59.73 [8]	0:47.74 [9]	0:36.34 [9]	0:24.44 [9]	0:12.36 [5]	1L	0:36.34	+0
		Jake Molloy		800m	Overall	(0:05.42)	(0:11.99)	(0:11.40)	(0:11.90)	(0:12.08)	(0:12.36)			
4	15	SUNCRAFT	9	64.8	0:05.36	1:05.18 [4]	0:59.82 [7]	0:48.06 [8]	0:36.48 [8]	0:24.50 [8]	0:12.30 [7]	1.2L	0:36.48	+3
		Cecily Eaton		1000m	Overall	(0:05.36)	(0:11.76)	(0:11.58)	(0:11.98)	(0:12.20)	(0:12.30)			
5	5	NEWSBEAT	6	66.0	0:05.07	1:05.38 [5]	1:00.31 [3]	0:49.00 [1]	0:37.51 [3]	0:25.35 [3]	0:13.11 [3]	2.2L	0:37.51	-2
		Georgina Cartwright		1000m	Overall	(0:05.07)	(0:11.31)	(0:11.49)	(0:12.16)	(0:12.24)	(0:13.11)			
6	1	DISCOTHEQUE	3	65.9	0:05.06	1:05.60 [6]	1:00.54 [1]	0:49.03 [3]	0:37.84 [1]	0:25.77 [1]	0:13.55 [2]	3.5L	0:37.84	-4
		Andrew Mallyon		1000m	Overall	(0:05.06)	(0:11.51)	(0:11.19)	(0:12.07)	(0:12.22)	(0:13.55)			
7	4	MUIRLEA MAGIC	4	64.1	0:05.07	1:05.68 [7]	1:00.61 [2]	0:48.98 [5]	0:37.42 [5]	0:25.30 [6]	0:12.81 [6]	3.9L	0:37.42	-1
		Madeleine Wishart		1000m	Overall	(0:05.07)	(0:11.63)	(0:11.56)	(0:12.12)	(0:12.49)	(0:12.81)			
8	6	TIME TO LAUNCH	2	66.0	0:06.28	1:05.91 [8]	0:59.63 [13]	0:47.64 [13]	0:36.39 [12]	0:24.70 [12]	0:12.61 [9]	5.2L	0:36.39	-1
		Stacey Callow		600m	Overall	(0:06.28)	(0:11.99)	(0:11.25)	(0:11.69)	(0:12.09)	(0:12.61)			
9	3	CURIOUS MAGIC	13	67.1	0:05.11	1:06.36 [9]	1:01.25 [4]	0:49.72 [4]	0:38.24 [4]	0:26.05 [4]	0:13.42 [8]	7.7L	0:38.24	+4
		Luke Tarrant		1000m	Overall	(0:05.11)	(0:11.53)	(0:11.48)	(0:12.19)	(0:12.63)	(0:13.42)			
10	14	KENRICK ROAD	5	64.1	0:05.50	1:06.51 [10]	1:01.01 [10]	0:48.46 [11]	0:36.91 [13]	0:24.95 [13]	0:12.70 [12]	8.5L	0:36.91	-6
		Tahlia Fenlon		800m	Overall	(0:05.50)	(0:12.55)	(0:11.55)	(0:11.96)	(0:12.25)	(0:12.70)			

Scratched: Salacia (#8), Sunfyre (#13)

Report Created: Sat 18 May 2024 20:03 GMT+10 (Note: Timing is based on position data)

[] Ranking at each section and finish .:-.- No data available at this section

No data available

NA

SCN Saddle cloth number

DNF Did not finishDNT Did not track



Page 1/15



### Race 6: HARVEY NORMAN COMMERCIAL TOOWOOMBA Maiden Handicap - 1050m

18 May 2024 - 19:51



Track Rating: Soft 5, Weather: Fine, Rail Position: +1m Entire

Section Field		5				Overall 1:04.92 (0:05.06)	1000m 0:59.86 (0:11.32)	800m 0:48.54 (0:11.38)	600m 0:37.16 (0:12.07)	400m 0:25.09 (0:12.09)	200m 0:13.00 (0:13.00)		Last 600m 0:37.16	
Rank	TAE	B Horse/Jockey	Barrier	Top Speed [km/h]	Fastest Section							Margin		Distance Travelled [m]
11	7	A SIP FOR SLIPPY	11	64.9	0:05.53	1:06.77 [11]	1:01.24 [11]	0:49.34 [10]	0:37.89 [10]	0:25.74 [10]	0:13.38 [10]	10L	0:37.89	+5
		Alisha Donald		1000m	Overall	(0:05.53)	(0:11.90)	(0:11.45)	(0:12.15)	(0:12.36)	(0:13.38)			
12	12	SHE'S ALL AMBERS	15	65.2	0:05.67	1:07.17 [12]	1:01.50 [12]	0:49.02 [12]	0:37.76 [11]	0:26.09 [11]	0:13.69 [11]	12.3L	0:37.76	-7
		Wayne O'Connell		800m	Overall	(0:05.67)	(0:12.48)	(0:11.26)	(0:11.67)	(0:12.40)	(0:13.69)			
13	11	RED HERRING	1	66.1	0:05.44	1:09.21 [13]	1:03.77 [9]	0:52.34 [7]	0:40.84 [6]	0:28.62 [7]	0:15.30 [13]	24.1L	0:40.84	-6
		Nozi Tomizawa		1000m	Overall	(0:05.44)	(0:11.43)	(0:11.50)	(0:12.22)	(0:13.32)	(0:15.30)			

Scratched: Salacia (#8), Sunfyre (#13)

Report Created: Sat 18 May 2024 20:03 GMT+10

Ranking at each section and finish No data available at this section

No data available NA

[]

SCN DNF

(Note: Timing is based on position data)

Saddle cloth number

Did not finish DNT





Page 2/15



Horse/Jockey Name	Beau's Girl
Final Rank	1
Fastest Section Time (Section)	0:05.21 (Overall)
Top Speed [km/h] (Section)	67.0 (1000m)
Race State	Finished



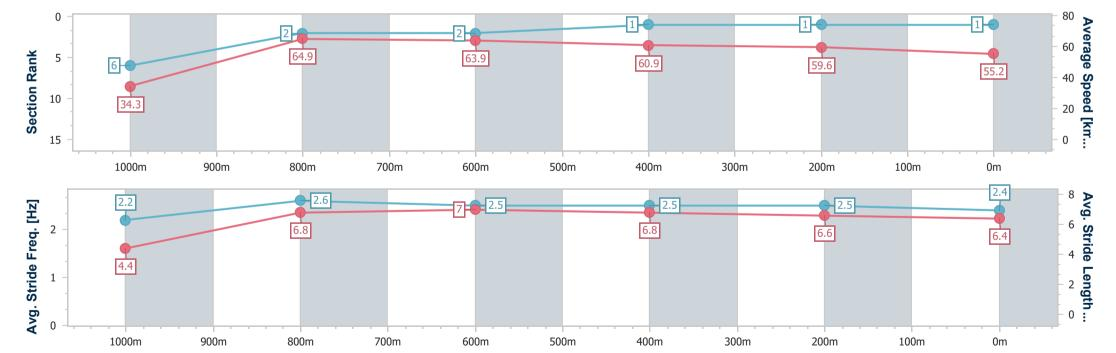
### Race 6: HARVEY NORMAN COMMERCIAL TOOWOOMBA Maiden Handicap - 1050m



18 May 2024 - 19:51

Track Rating: Soft 5, Weather: Fine, Rail Position: +1m Entire

	Section	Overall	1000m	800m	600m	400m	200m
	Section	Overall	1000111	000111	600111	400111	200111
S	Section Times	1:04.92 [1] (0:05.21)	0:59.71 [6] (0:11.26)	0:48.45 [2] (0:11.36)	0:37.09 [2] (0:12.00)	0:25.09 [1] (0:12.09)	0:13.00 [1] (0:13.00)
Avera	rage Speed [km/h]	34.3	64.9	63.9	60.9	59.6	55.2
То	pp Speed [km/h]	56.7	67.0	67.0	62.9	61.0	57.5
Avg.	. Dist. to Rail [m]	6.3	4.7	2.7	2.9	0.4	0.5
Avg.	. Stride Freq. [Hz]	2.2	2.6	2.5	2.5	2.5	2.4
Avg.	Stride Length [m]	4.4	6.8	7.0	6.8	6.6	6.4



Report Created: Sat 18 May 2024 20:03 GMT+10

[] Ranking at each section and finish

-:--- No data available at this section

NA No data available



Page 3/15



# Horse/Jockey Name Chockablock Final Rank 2 Fastest Section Time (Section) Top Speed [km/h] (Section) Race State Chockablock 2 64.0 (Overall) 64.0 (1000m) Finished



### Toowoomba QLD Professional

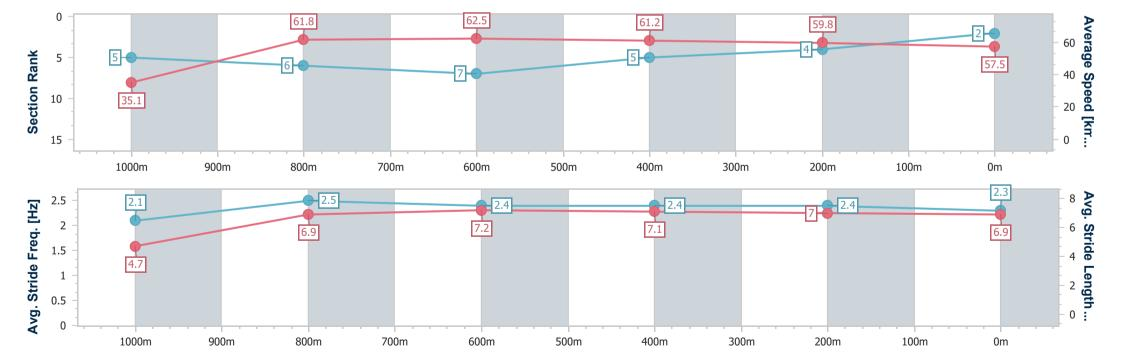
### Race 6: HARVEY NORMAN COMMERCIAL TOOWOOMBA Maiden Handicap - 1050m



18 May 2024 - 19:51

Track Rating: Soft 5, Weather: Fine, Rail Position: +1m Entire

Section	Overall	1000m	800m	600m	400m	200m			
Section Times	1:05.02 [2] (0:05.20)	0:59.82 [5] (0:11.66)	0:48.16 [6] (0:11.57)	0:36.59 [7] (0:11.90)	0:24.69 [5] (0:12.15)	0:12.54 [4] (0:12.54)			
Average Speed [km/h]	35.1	61.8	62.5	61.2	59.8	57.5			
Top Speed [km/h]	55.1	64.0	64.0	62.3	61.8	58.6			
Avg. Dist. to Rail [m]	0.7	1.4	1.1	2.6	2.6	2.1			
Avg. Stride Freq. [Hz]	2.1	2.5	2.4	2.4	2.4	2.3			
Avg. Stride Length [m]	4.7	6.9	7.2	7.1	7.0	6.9			



Report Created: Sat 18 May 2024 20:03 GMT+10

[] Ranking at each section and finish

-:--- No data available at this section

NA No data available



Page 4/15



# Horse/Jockey Name Harry The Horse Final Rank 3 Fastest Section Time (Section) 0:05.42 (Overall) Top Speed [km/h] (Section) 64.6 (800m) Race State Finished



### Toowoomba QLD Professional

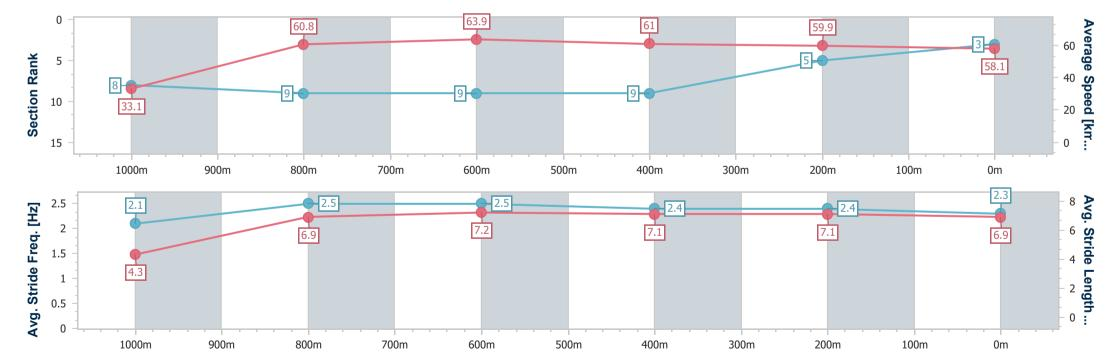
### Race 6: HARVEY NORMAN COMMERCIAL TOOWOOMBA Maiden Handicap - 1050m



18 May 2024 - 19:51

Track Rating: Soft 5, Weather: Fine, Rail Position: +1m Entire

Section	Overall	1000m	800m	600m	400m	200m		
Section Times	1:05.15 [3] (0:05.42)	0:59.73 [8] (0:11.99)	0:47.74 [9] (0:11.40)	0:36.34 [9] (0:11.90)	0:24.44 [9] (0:12.08)	0:12.36 [5] (0:12.36)		
Average Speed [km/h]	33.1	60.8	63.9	61.0	59.9	58.1		
Top Speed [km/h]	52.0	63.1	64.6	63.5	60.3	59.1		
Avg. Dist. to Rail [m]	5.9	5.9	2.7	1.9	1.4	4.2		
Avg. Stride Freq. [Hz]	2.1	2.5	2.5	2.4	2.4	2.3		
Avg. Stride Length [m]	4.3	6.9	7.2	7.1	7.1	6.9		



Report Created: Sat 18 May 2024 20:03 GMT+10

[] Ranking at each section and finish

-:--- No data available at this section

NA No data available



Page 5/15



# Horse/Jockey Name Final Rank Fastest Section Time (Section) Top Speed [km/h] (Section) Race State Suncraft 4 64.8 (Overall) 64.8 (1000m) Finished



### Toowoomba QLD Professional

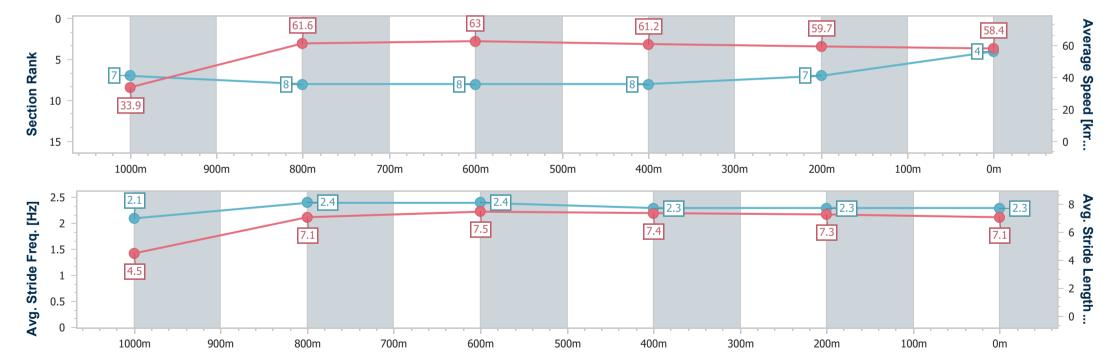
### Race 6: HARVEY NORMAN COMMERCIAL TOOWOOMBA Maiden Handicap - 1050m



18 May 2024 - 19:51

Track Rating: Soft 5, Weather: Fine, Rail Position: +1m Entire

Section	Overall	1000m	800m	600m	400m	200m			
Section Times	1:05.18 [4] (0:05.36)	0:59.82 [7] (0:11.76)	0:48.06 [8] (0:11.58)	0:36.48 [8] (0:11.98)	0:24.50 [8] (0:12.20)	0:12.30 [7] (0:12.30)			
Average Speed [km/h]	33.9	61.6	63.0	61.2	59.7	58.4			
Top Speed [km/h]	52.2	64.8	63.9	62.6	61.2	59.9			
Avg. Dist. to Rail [m]	4.2	3.5	3.4	3.4	3.2	5.9			
Avg. Stride Freq. [Hz]	2.1	2.4	2.4	2.3	2.3	2.3			
Avg. Stride Length [m]	4.5	7.1	7.5	7.4	7.3	7.1			



Report Created: Sat 18 May 2024 20:03 GMT+10

[] Ranking at each section and finish

-:--- No data available at this section

NA No data available



Page 6/15



Horse/Jockey Name	Newsbeat
Final Rank	5
Fastest Section Time (Section)	0:05.07 (Overall)
Top Speed [km/h] (Section)	66.0 (1000m)
Race State	Finished



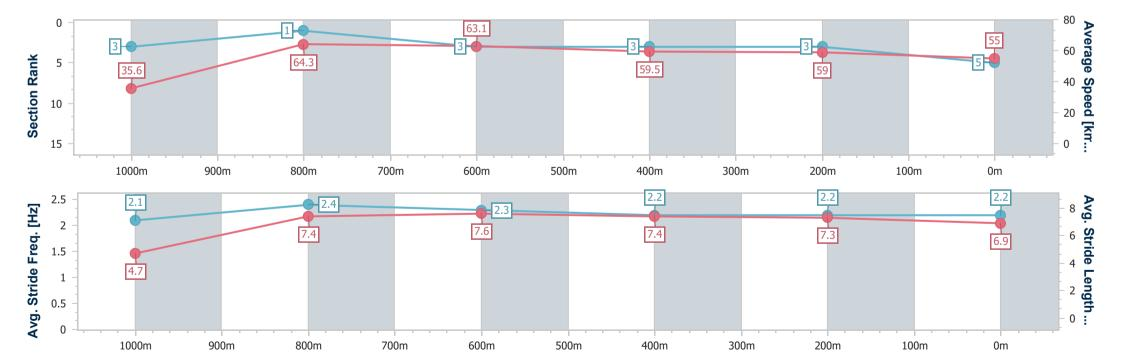
### Race 6: HARVEY NORMAN COMMERCIAL TOOWOOMBA Maiden Handicap - 1050m



18 May 2024 - 19:51

Track Rating: Soft 5, Weather: Fine, Rail Position: +1m Entire

Section	Overall	1000m	800m	600m	400m	200m			
Section Times	1:05.38 [5] (0:05.07)	1:00.31 [3] (0:11.31)	0:49.00 [1] (0:11.49)	0:37.51 [3] (0:12.16)	0:25.35 [3] (0:12.24)	0:13.11 [3] (0:13.11)			
Average Speed [km/h]	35.6	64.3	63.1	59.5	59.0	55.0			
Top Speed [km/h]	56.6	66.0	65.8	61.8	60.2	58.1			
Avg. Dist. to Rail [m]	1.6	2.8	2.4	1.4	0.9	1.1			
Avg. Stride Freq. [Hz]	2.1	2.4	2.3	2.2	2.2	2.2			
Avg. Stride Length [m]	4.7	7.4	7.6	7.4	7.3	6.9			



Report Created: Sat 18 May 2024 20:03 GMT+10

[] Ranking at each section and finish

-:--- No data available at this section

NA No data available



Page 7/15



### Horse/Jockey Name Final Rank Fastest Section Time (Section) Top Speed [km/h] (Section) Race State Discotheque 6 0:05.06 (Overall) Finished



### Toowoomba QLD Professional

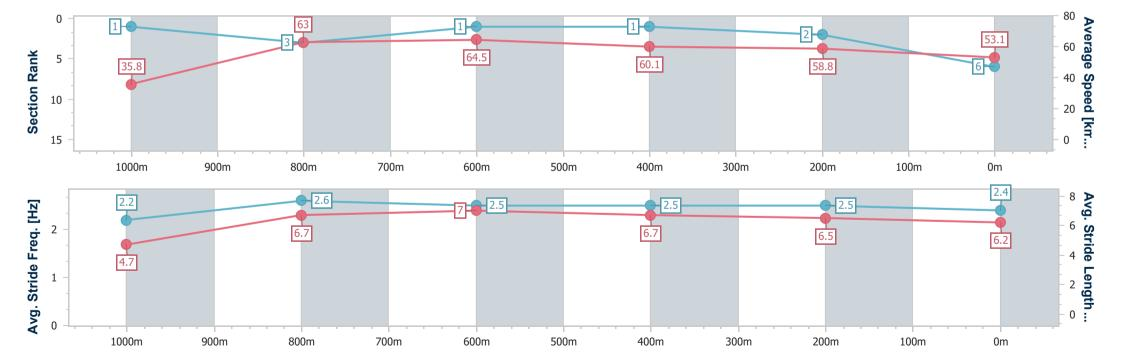
### Race 6: HARVEY NORMAN COMMERCIAL TOOWOOMBA Maiden Handicap - 1050m



18 May 2024 - 19:51

Track Rating: Soft 5, Weather: Fine, Rail Position: +1m Entire

Section	Overall	1000m	800m	600m	400m	200m
Section Times	1:05.60 [6] (0:05.06)	1:00.54 [1] (0:11.51)	0:49.03 [3] (0:11.19)	0:37.84 [1] (0:12.07)	0:25.77 [1] (0:12.22)	0:13.55 [2] (0:13.55)
Average Speed [km/h]	35.8	63.0	64.5	60.1	58.8	53.1
Top Speed [km/h]	54.4	65.9	65.9	63.3	60.8	57.2
Avg. Dist. to Rail [m]	1.4	1.6	1.1	1.3	0.5	0.8
Avg. Stride Freq. [Hz]	2.2	2.6	2.5	2.5	2.5	2.4
Avg. Stride Length [m]	4.7	6.7	7.0	6.7	6.5	6.2



Report Created: Sat 18 May 2024 20:03 GMT+10

[] Ranking at each section and finish

-:--- No data available at this section

NA No data available



Page 8/15



Horse/Jockey Name	Muirlea Magic
Final Rank	7
Fastest Section Time (Section)	0:05.07 (Overall)
Top Speed [km/h] (Section)	64.1 (1000m)
Race State	Finished



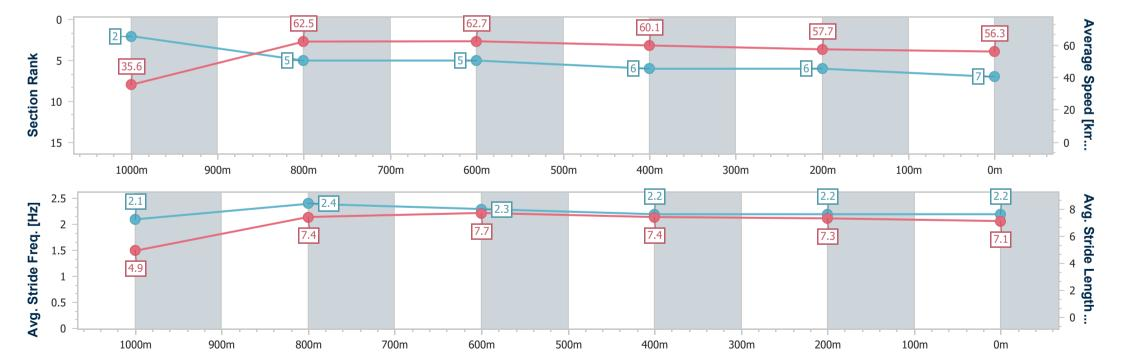
### Race 6: HARVEY NORMAN COMMERCIAL TOOWOOMBA Maiden Handicap - 1050m



18 May 2024 - 19:51

Track Rating: Soft 5, Weather: Fine, Rail Position: +1m Entire

Section	Overall	1000m	800m	600m	400m	200m
Section Times	1:05.68 [7] (0:05.07)	1:00.61 [2] (0:11.63)	0:48.98 [5] (0:11.56)	0:37.42 [5] (0:12.12)	0:25.30 [6] (0:12.49)	0:12.81 [6] (0:12.81)
Average Speed [km/h]	35.6	62.5	62.7	60.1	57.7	56.3
Top Speed [km/h]	53.7	64.1	63.9	61.8	58.5	57.6
Avg. Dist. to Rail [m]	0.7	3.4	1.8	1.8	0.6	0.8
Avg. Stride Freq. [Hz]	2.1	2.4	2.3	2.2	2.2	2.2
Avg. Stride Length [m]	4.9	7.4	7.7	7.4	7.3	7.1



Report Created: Sat 18 May 2024 20:03 GMT+10

[] Ranking at each section and finish

-:--- No data available at this section

NA No data available



Page 9/15



# Horse/Jockey Name Time To Launch Final Rank 8 Fastest Section Time (Section) Top Speed [km/h] (Section) 66.0 (600m) Race State Finished



### Toowoomba QLD Professional

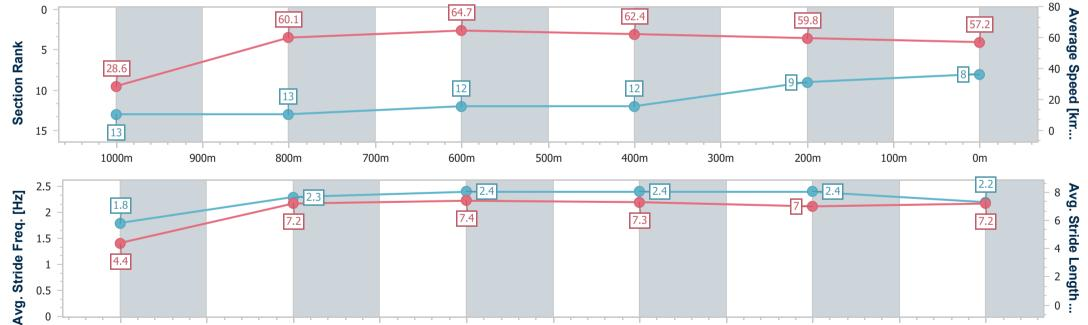
### Race 6: HARVEY NORMAN COMMERCIAL TOOWOOMBA Maiden Handicap - 1050m



18 May 2024 - 19:51

Track Rating: Soft 5, Weather: Fine, Rail Position: +1m Entire

Section	Overall	1000m	800m	600m	400m	200m				
Section Times	1:05.91 [8] (0:06.28)	0:59.63 [13] (0:11.99)	0:47.64 [13] (0:11.25)	0:36.39 [12] (0:11.69)	0:24.70 [12] (0:12.09)	0:12.61 [9] (0:12.61)				
Average Speed [km/h]	28.6	60.1	64.7	62.4	59.8	57.2				
Top Speed [km/h]	49.9	62.9	66.0	66.0	61.3	59.4				
Avg. Dist. to Rail [m]	2.7	0.8	3.0	2.6	1.0	2.6				
Avg. Stride Freq. [Hz]	1.8	2.3	2.4	2.4	2.4	2.2				
Avg. Stride Length [m]	4.4	7.2	7.4	7.3	7.0	7.2				



500m

400m

300m

200m

Report Created: Sat 18 May 2024 20:03 GMT+10

900m

800m

700m

600m

[] Ranking at each section and finish

-:--- No data available at this section

1000m

NA No data available



0m

100m



### Horse/Jockey Name Curious Magic Final Rank 9 Fastest Section Time (Section) Top Speed [km/h] (Section) 67.1 (1000m) Race State Finished



### Toowoomba QLD Professional

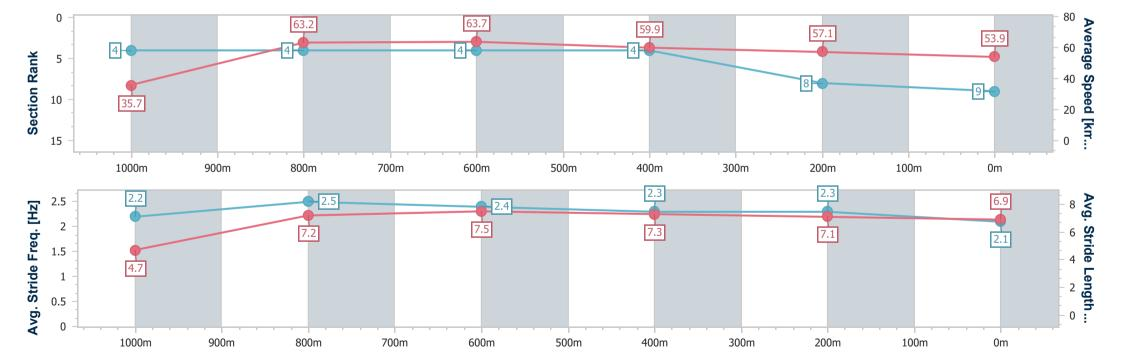
### Race 6: HARVEY NORMAN COMMERCIAL TOOWOOMBA Maiden Handicap - 1050m



18 May 2024 - 19:51

Track Rating: Soft 5, Weather: Fine, Rail Position: +1m Entire

Section	Overall	1000m	800m	600m	400m	200m
Section Times	1:06.36 [9] (0:05.11)	1:01.25 [4] (0:11.53)	0:49.72 [4] (0:11.48)	0:38.24 [4] (0:12.19)	0:26.05 [4] (0:12.63)	0:13.42 [8] (0:13.42)
Average Speed [km/h]	35.7	63.2	63.7	59.9	57.1	53.9
Top Speed [km/h]	55.1	67.1	66.6	61.4	59.3	56.7
Avg. Dist. to Rail [m]	8.8	6.6	3.7	2.7	1.4	0.9
Avg. Stride Freq. [Hz]	2.2	2.5	2.4	2.3	2.3	2.1
Avg. Stride Length [m]	4.7	7.2	7.5	7.3	7.1	6.9



Report Created: Sat 18 May 2024 20:03 GMT+10

[] Ranking at each section and finish

-:--- No data available at this section

NA No data available



Page 11/15



# Horse/Jockey Name Final Rank 10 Fastest Section Time (Section) Top Speed [km/h] (Section) Race State Kenrick Road 10 6:05.50 (Overall) 64.1 (800m) Finished



### Toowoomba QLD Professional

### Race 6: HARVEY NORMAN COMMERCIAL TOOWOOMBA Maiden Handicap - 1050m



18 May 2024 - 19:51

Track Rating: Soft 5, Weather: Fine, Rail Position: +1m Entire

Section	Overall	1000m	800m	600m	400m	200m						
Section Times	1:06.51 [10] (0:05.50)	1:01.01 [10] (0:12.55)	0:48.46 [11] (0:11.55)	0:36.91 [13] (0:11.96)	0:24.95 [13] (0:12.25)	0:12.70 [12] (0:12.70)						
Average Speed [km/h]	32.8	57.3	62.4	60.4	58.8	56.8						
Top Speed [km/h]	49.7	59.2	64.1	62.6	59.6	58.8						
Avg. Dist. to Rail [m]	0.4	0.8	0.3	0.8	0.6	0.9						
Avg. Stride Freq. [Hz]	1.9	2.2	2.2	2.2	2.2	2.1						
Avg. Stride Length [m]	4.8	7.4	7.8	7.7	7.6	7.5						
5 - 32.8 10 - 10		11			62.4		13		58.8		56.8	- 60 - 40 - 20 - 0
1000m  1.9  1.5  1.5  0.5	900m	800	2.2	700m	7.8	500m	400m	300m	200m 2.2 7.6	100m	0m 2.1 7.5	- 8 - 6 - 4 - 2

500m

400m

300m

200m

Report Created: Sat 18 May 2024 20:03 GMT+10

900m

800m

700m

600m

[] Ranking at each section and finish

-:--- No data available at this section

1000m

NA No data available



0m

100m



Horse/Jockey Name	A Sip For Slippy
Final Rank	11
Fastest Section Time (Section)	0:05.53 (Overall)
Top Speed [km/h] (Section)	64.9 (1000m)
Race State	Finished



### Race 6: HARVEY NORMAN COMMERCIAL TOOWOOMBA Maiden Handicap - 1050m



18 May 2024 - 19:51

Track Rating: Soft 5, Weather: Fine, Rail Position: +1m Entire

Section	Overall	1000m	800m	600m	400m	200m						
Section Times	1:06.77 [11 (0:05.53)	] 1:01.24 [11] (0:11.90)	0:49.34 [10] (0:11.45)	0:37.89 [10] (0:12.15)	0:25.74 [10] (0:12.36)	0:13.38 [10] (0:13.38)						
Average Speed [km/	1] 32.7	61.4	64.1	60.6	58.7	53.5						
Top Speed [km/h]	52.7	64.9	64.7	63.0	60.5	57.8						
Avg. Dist. to Rail [m	] 6.6	7.7	4.2	4.6	2.4	4.7						
Avg. Stride Freq. [H	2.2	2.4	2.4	2.4	2.3	2.2						
vg. Stride Length [	n] 4.3	7.0	7.4	7.1	7.1	6.7						
5 - 32.7 10 - 11 15 -					10		10		10		11	- 60 - 40 - 20
1000 2.5 - 2.5 1.5 - 4.3		m 800	2.4	700m	600m	500m	400m	300m	200m	100m	0m 2.2 6.7	- 8 - 6 - 4

500m

400m

300m

200m

Report Created: Sat 18 May 2024 20:03 GMT+10

900m

800m

700m

600m

1000m

[] Ranking at each section and finish

:--.-- No data available at this section

NA No data available



0m

100m



Horse/Jockey Name	She's All Ambers
Final Rank	12
Fastest Section Time (Section)	0:05.67 (Overall)
Top Speed [km/h] (Section)	65.2 (800m)
Pace State	Finished



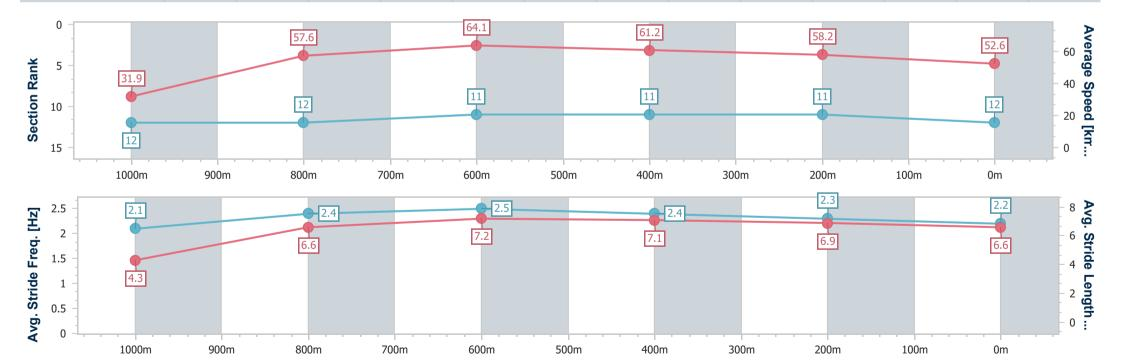
### Race 6: HARVEY NORMAN COMMERCIAL TOOWOOMBA Maiden Handicap - 1050m



18 May 2024 - 19:51

Track Rating: Soft 5, Weather: Fine, Rail Position: +1m Entire

Section	Overall	1000m	800m	600m	400m	200m
Section Times	1:07.17 [12] (0:05.67)	1:01.50 [12] (0:12.48)	0:49.02 [12] (0:11.26)	0:37.76 [11] (0:11.67)	0:26.09 [11] (0:12.40)	0:13.69 [11] (0:13.69)
Average Speed [km/h]	31.9	57.6	64.1	61.2	58.2	52.6
Top Speed [km/h]	48.8	61.7	65.2	65.2	60.1	56.4
Avg. Dist. to Rail [m]	8.8	2.3	0.4	0.8	0.5	0.9
Avg. Stride Freq. [Hz]	2.1	2.4	2.5	2.4	2.3	2.2
Avg. Stride Length [m]	4.3	6.6	7.2	7.1	6.9	6.6



Report Created: Sat 18 May 2024 20:03 GMT+10

[] Ranking at each section and finish

-:--- No data available at this section

NA No data available



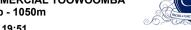
Page 14/15



Horse/Jockey Name	Red Herring
Final Rank	13
Fastest Section Time (Section)	0:05.44 (Overall)
Top Speed [km/h] (Section)	66.1 (1000m)
Race State	Finished



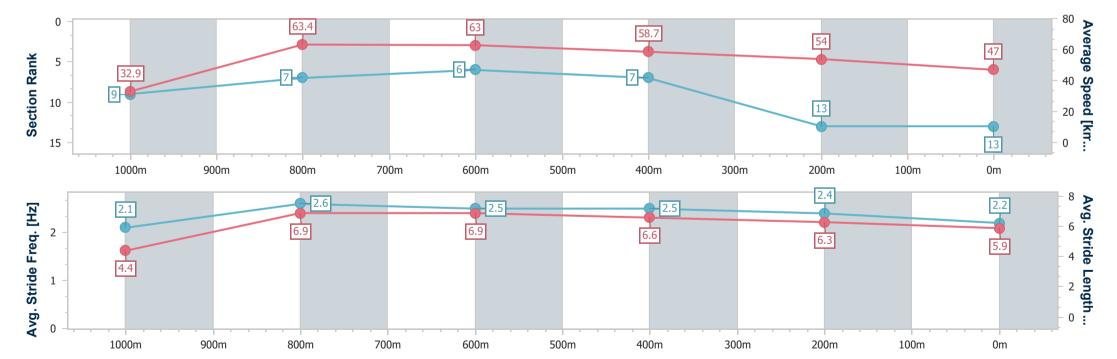
### Race 6: HARVEY NORMAN COMMERCIAL TOOWOOMBA Maiden Handicap - 1050m



18 May 2024 - 19:51

Track Rating: Soft 5, Weather: Fine, Rail Position: +1m Entire

Section	Overall	1000m	800m	600m	400m	200m			
Section Times	1:09.21 [13] (0:05.44)	1:03.77 [9] (0:11.43)	0:52.34 [7] (0:11.50)	0:40.84 [6] (0:12.22)	0:28.62 [7] (0:13.32)	0:15.30 [13] (0:15.30)			
Average Speed [km/h]	32.9	63.4	63.0	58.7	54.0	47.0			
Top Speed [km/h]	53.1	66.1	64.5	61.8	56.3	51.3			
Avg. Dist. to Rail [m]	2.5	1.5	1.0	0.4	0.6	0.4			
Avg. Stride Freq. [Hz]	2.1	2.6	2.5	2.5	2.4	2.2			
Avg. Stride Length [m]	4.4	6.9	6.9	6.6	6.3	5.9			



Report Created: Sat 18 May 2024 20:03 GMT+10

[] Ranking at each section and finish

-:--- No data available at this section

NA No data available



Page 15/15