

Ipswich QLD Professional Race 2: SUNTORY - 196 DOUBLE PEACH QTIS Two-Year-Old Maiden Plate - 1200m 22 May 2024 - 12:33



Track Rating: Good 4, Weather: Overcast, Rail Position: +6m Entire

Section Field		5				Overall 1:12.04 (0:13.58)	1000m 0:58.46 (0:10.62)	800m 0:47.84 (0:11.46)	600m 0:36.38 (0:11.90)	400m 0:24.48 (0:12.08)	200m 0:12.40 (0:12.40)		Last 600m 0:36.38	
Rank	TAE	3 Horse/Jockey	Barrier	Top Speed [km/h]	Fastest Section							Margin		Distance Travelled [m]
1	13	SIMPLY FUN	5	69.2	0:10.58	1:12.04 [1]	0:58.18 [4]	0:47.60 [4]	0:36.17 [3]	0:24.16 [4]	0:12.16 [4]	1:12.04	0:36.17	
		Cejay Graham		1000m	1000m	(0:13.86)	(0:10.58)	(0:11.43)	(0:12.01)	(0:12.00)	(0:12.16)			
2	7	WARRIOR HEAD	3	69.6	0:10.62	1:12.05 [2]	0:58.47 [1]	0:47.85 [1]	0:36.39 [1]	0:24.49 [1]	0:12.41 [1]	0.08L	0:36.39	-4
		Angela Jones		Overall	1000m	(0:13.58)	(0:10.62)	(0:11.46)	(0:11.90)	(0:12.08)	(0:12.41)			
3	9	LA COMETA	9	68.1	0:10.72	1:12.11 [3]	0:57.80 [11]	0:47.08 [10]	0:35.79 [10]	0:23.86 [9]	0:11.98 [6]	0.42L	0:35.79	+1
		Mark Du Plessis		1000m	1000m	(0:14.31)	(0:10.72)	(0:11.29)	(0:11.93)	(0:11.88)	(0:11.98)			
4	1	CLICK CLICK BOOM	6	69.8	0:10.68	1:12.17 [4]	0:58.53 [2]	0:47.85 [2]	0:36.42 [2]	0:24.40 [3]	0:12.39 [3]	0.78L	0:36.42	-1
		Justin Stanley		Overall	1000m	(0:13.64)	(0:10.68)	(0:11.43)	(0:12.02)	(0:12.01)	(0:12.39)			
5	5	MISTER TUDOR	2	69.8	0:10.63	1:12.43 [5]	0:58.54 [6]	0:47.91 [5]	0:36.36 [5]	0:24.47 [5]	0:12.41 [5]	2.33L	0:36.36	-2
		Georgina Cartwright		1000m	1000m	(0:13.89)	(0:10.63)	(0:11.55)	(0:11.89)	(0:12.06)	(0:12.41)			
6	12	WRITTEN LEGACY	11	69.3	0:10.57	1:12.45 [6]	0:58.27 [8]	0:47.70 [8]	0:36.22 [8]	0:24.30 [8]	0:12.27 [10]	2.43L	0:36.22	-1
		Jag Guthmann-Chester		1000m	1000m	(0:14.18)	(0:10.57)	(0:11.48)	(0:11.92)	(0:12.03)	(0:12.27)			
7	4	LI'L REX	4	68.5	0:10.71	1:12.55 [7]	0:58.83 [3]	0:48.12 [3]	0:36.66 [4]	0:24.79 [2]	0:12.79 [2]	3L	0:36.66	-5
		Samantha Collett		Overall	1000m	(0:13.72)	(0:10.71)	(0:11.46)	(0:11.87)	(0:12.00)	(0:12.79)			
8	10	MISHY	7	69.6	0:10.68	1:12.58 [8]	0:58.39 [9]	0:47.71 [9]	0:36.26 [9]	0:24.29 [11]	0:12.41 [9]	3.2L	0:36.26	-5
		Dale Smith		1000m	1000m	(0:14.19)	(0:10.68)	(0:11.45)	(0:11.97)	(0:11.88)	(0:12.41)			
9	2	CUTTING EDGE	8	69.7	0:10.54	1:12.83 [9]	0:58.70 [7]	0:48.16 [7]	0:36.73 [6]	0:24.80 [6]	0:12.66 [8]	4.67L	0:36.73	+0
		Ryan Maloney		1000m	1000m	(0:14.13)	(0:10.54)	(0:11.43)	(0:11.93)	(0:12.14)	(0:12.66)			
10	3	FIREFORCE	1	69.0	0:10.76	1:12.88 [10]	0:59.00 [5]	0:48.24 [6]	0:36.77 [7]	0:24.78 [7]	0:12.72 [7]	4.95L	0:36.77	-5
		Damien Thornton		1000m	1000m	(0:13.88)	(0:10.76)	(0:11.47)	(0:11.99)	(0:12.06)	(0:12.72)			

Scratched: San Jose Boy (#6), Bank Book (#8)

Report Created: Wed 22 May 2024 13:28 GMT+10 (Note: Timing is based on position data)

- [] Ranking at each section and finish
- -:--- No data available at this section

NA No data available

SCN Saddle cloth number

DNF Did not finish

DNT Did not track



Page 1/13



Ipswich QLD Professional Race 2: SUNTORY - 196 DOUBLE PEACH QTIS Two-Year-Old Maiden Plate - 1200m 22 May 2024 - 12:33



Track Rating: Good 4, Weather: Overcast, Rail Position: +6m Entire

Sectio Field	on Times					Overall 1:12.04 (0:13.58)	1000m 0:58.46 (0:10.62)	800m 0:47.84 (0:11.46)	600m 0:36.38 (0:11.90)	400m 0:24.48 (0:12.08)	200m 0:12.40 (0:12.40)		Last 600m 0:36.38	
Rank	TAB	Horse/Jockey	Barrier	Top Speed [km/h]	Fastest Section							Margin		Distance Travelled [m]
11	11	PRIVATE SHOWTIME	12	68.3	0:10.77	1:13.15 [11]	0:58.89 [10]	0:48.12 [11]	0:36.79 [11]	0:24.90 [10]	0:12.81 [11]	6.54L	0:36.79	+3
		Jake Bayliss		1000m	1000m	(0:14.26)	(0:10.77)	(0:11.33)	(0:11.89)	(0:12.09)	(0:12.81)			

Scratched: San Jose Boy (#6), Bank Book (#8)

Report Created: Wed 22 May 2024 13:28 GMT+10 (Note: Timing is based on position data)

- [] Ranking at each section and finish
- -:--.-- No data available at this section

NA No data available

SCNSaddle cloth numberDNFDid not finish

DNT Did not track



Page 2/13

Simply Fun
1
0:10.58 (1000m)
69.2 (1000m)
Finished



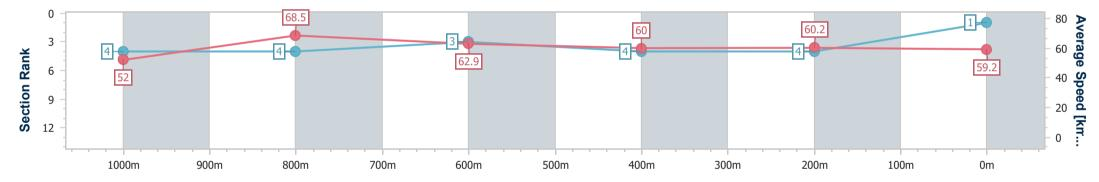
Ipswich QLD Professional

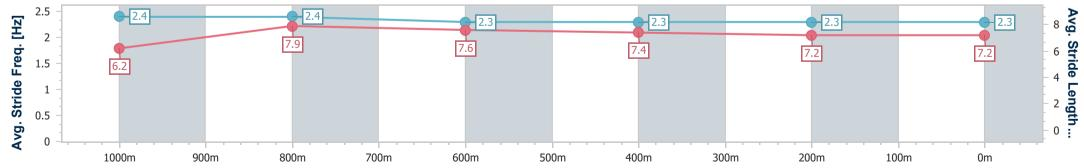
Race 2: SUNTORY - 196 DOUBLE PEACH QTIS Two-Year-Old Maiden Plate - 1200m



22 May 2024 - 12:33 Track Rating: Good 4, Weather: Overcast, Rail Position: +6m Entire

Section	Overall	1000m	800m	600m	400m	200m				
Section Times	1:12.04 [1] (0:13.86)	0:58.18 [4] (0:10.58)	0:47.60 [4] (0:11.43)	0:36.17 [3] (0:12.01)	0:24.16 [4] (0:12.00)	0:12.16 [4] (0:12.16)				
Average Speed [km/h]	52.0	68.5	62.9	60.0	60.2	59.2				
Top Speed [km/h]	68.8	69.2	65.7	62.0	60.9	60.4				
Avg. Dist. to Rail [m]	5.7	1.6	0.4	0.6	1.0	2.0				
Avg. Stride Freq. [Hz]	2.4	2.4	2.3	2.3	2.3	2.3				
Avg. Stride Length [m]	6.2	7.9	7.6	7.4	7.2	7.2				





Report Created: Wed 22 May 2024 13:28 GMT+10

[] Ranking at each section and finish

-:--- No data available at this section

NA No data available



Page 3/13

E

Т

Warrior Head
2
0:10.62 (1000m)
69.6 (Overall)
Finished



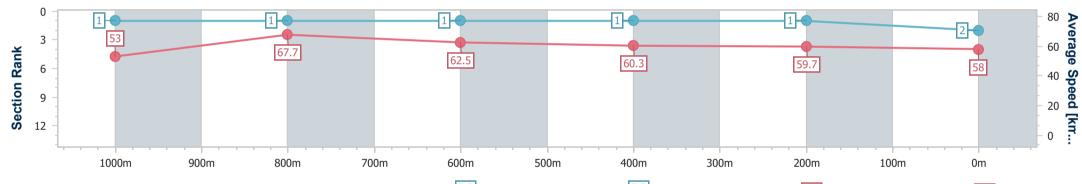


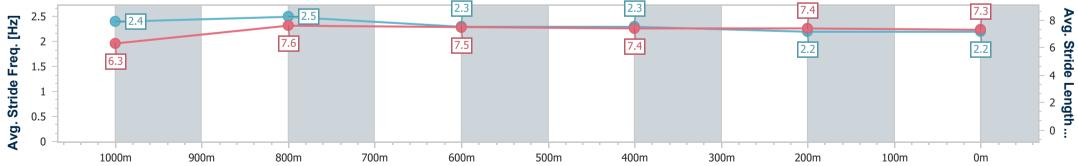
Race 2: SUNTORY - 196 DOUBLE PEACH QTIS Two-Year-Old Maiden Plate - 1200m



22 May 2024 - 12:33 Track Rating: Good 4, Weather: Overcast, Rail Position: +6m Entire

Section	Overall	1000m	800m	600m	400m	200m				
Section Times	1:12.05 [2] (0:13.58)	0:58.47 [1] (0:10.62)	0:47.85 [1] (0:11.46)	0:36.39 [1] (0:11.90)	0:24.49 [1] (0:12.08)	0:12.41 [1] (0:12.41)				
Average Speed [km/h]	53.0	67.7	62.5	60.3	59.7	58.0				
Top Speed [km/h]	69.6	69.5	64.4	61.5	60.8	60.8				
Avg. Dist. to Rail [m]	3.5	0.5	1.3	0.9	0.7	0.9				
Avg. Stride Freq. [Hz]	2.4	2.5	2.3	2.3	2.2	2.2				
Avg. Stride Length [m]	6.3	7.6	7.5	7.4	7.4	7.3				





Report Created: Wed 22 May 2024 13:28 GMT+10

[] Ranking at each section and finish

-:--- No data available at this section

NA No data available



Page 4/13

Horse/Jockey Name	La Cometa
Final Rank	3
Fastest Section Time (Section)	0:10.72 (1000m)
Top Speed [km/h] (Section)	68.1 (1000m)
Race State	Finished



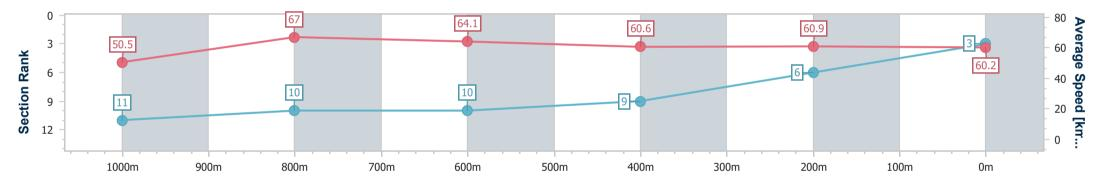
Race 2: SUNTORY - 196 DOUBLE PEACH QTIS Two-Year-Old Maiden Plate - 1200m

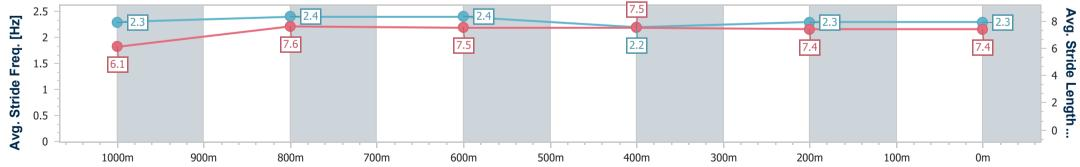


22 May 2024 - 12:33 Track Rating: Good 4, Weather: Overcast, Rail Position: +6m Entire

Section	Overall	1000m	800m	600m	400m	200m				
Section Times	1:12.11 [3] (0:14.31)	0:57.80 [11] (0:10.72)	0:47.08 [10] (0:11.29)	0:35.79 [10] (0:11.93)	0:23.86 [9] (0:11.88)	0:11.98 [6] (0:11.98)				
Average Speed [km/h]	50.5	67.0	64.1	60.6	60.9	60.2				
Top Speed [km/h]	65.8	68.1	67.5	61.2	61.9	62.2				
Avg. Dist. to Rail [m]	7.3	0.6	1.0	0.9	1.6	3.2				
Avg. Stride Freq. [Hz]	2.3	2.4	2.4	2.2	2.3	2.3				
Avg. Stride Length [m]	6.1	7.6	7.5	7.5	7.4	7.4				

RACING





Report Created: Wed 22 May 2024 13:28 GMT+10

Ranking at each section and finish []

No data available at this section -0----

No data available NA



Page 5/13

Horse/Jockey Name	Click Click Boom
Final Rank	4
Fastest Section Time (Section)	0:10.68 (1000m)
Top Speed [km/h] (Section)	69.8 (Overall)
Race State	Finished



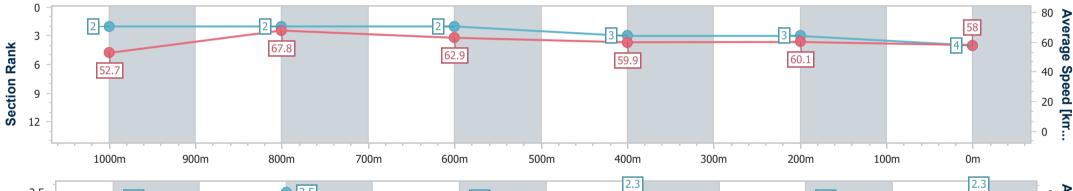
Race 2: SUNTORY - 196 DOUBLE PEACH QTIS Two-Year-Old Maiden Plate - 1200m 22 May 2024 - 12:33

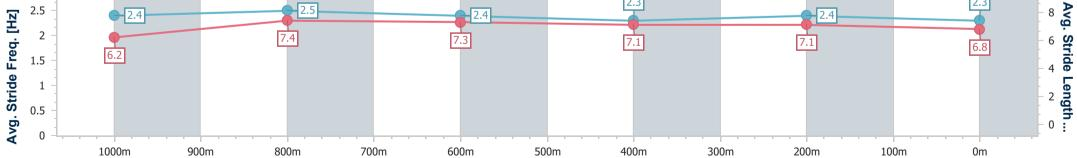


Track Rating: Good 4, Weather: Overcast, Rail Position: +6m Entire

Section	Overall	1000m	800m	600m	400m	200m				
Section Times	1:12.17 [4] (0:13.64)	0:58.53 [2] (0:10.68)	0:47.85 [2] (0:11.43)	0:36.42 [2] (0:12.02)	0:24.40 [3] (0:12.01)	0:12.39 [3] (0:12.39)				
Average Speed [km/h]	52.7	67.8	62.9	59.9	60.1	58.0				
Top Speed [km/h]	69.8	69.7	65.8	61.3	60.9	59.9				
Avg. Dist. to Rail [m]	5.3	1.4	0.3	0.4	0.5	0.5				
Avg. Stride Freq. [Hz]	2.4	2.5	2.4	2.3	2.4	2.3				
Avg. Stride Length [m]	6.2	7.4	7.3	7.1	7.1	6.8				

RACING





Report Created: Wed 22 May 2024 13:28 GMT+10

[] Ranking at each section and finish

-:--- No data available at this section

NA No data available



Page 6/13

Horse/Jockey Name	Mister Tudor
Final Rank	5
Fastest Section Time (Section)	0:10.63 (1000m)
Top Speed [km/h] (Section)	69.8 (1000m)
Race State	Finished



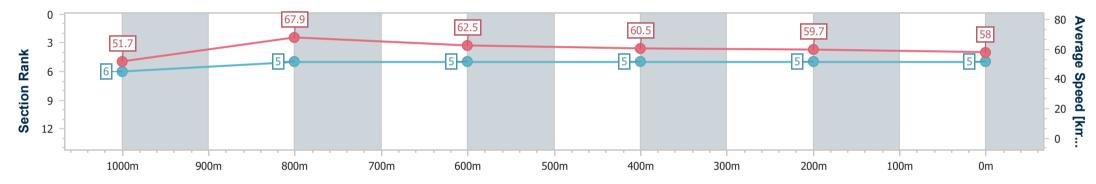
Race 2: SUNTORY - 196 DOUBLE PEACH QTIS Two-Year-Old Maiden Plate - 1200m 22 May 2024 - 12:33

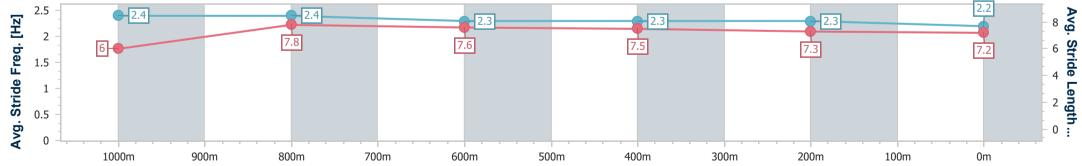


Track Rating: Good 4, Weather: Overcast, Rail Position: +6m Entire

Section	Overall	1000m	800m	600m	400m	200m				
Section Times	1:12.43 [5] (0:13.89)	0:58.54 [6] (0:10.63)	0:47.91 [5] (0:11.55)	0:36.36 [5] (0:11.89)	0:24.47 [5] (0:12.06)	0:12.41 [5] (0:12.41)				
Average Speed [km/h]	51.7	67.9	62.5	60.5	59.7	58.0				
Top Speed [km/h]	69.6	69.8	64.2	61.5	60.5	59.3				
Avg. Dist. to Rail [m]	3.3	0.7	0.3	0.2	0.3	1.0				
Avg. Stride Freq. [Hz]	2.4	2.4	2.3	2.3	2.3	2.2				
Avg. Stride Length [m]	6.0	7.8	7.6	7.5	7.3	7.2				

RACING





Report Created: Wed 22 May 2024 13:28 GMT+10

Ranking at each section and finish []

No data available at this section -0----

No data available NA



Page 7/13

|--|

Horse/Jockey Name	Written Legacy
Final Rank	6
Fastest Section Time (Section)	0:10.57 (1000m)
Top Speed [km/h] (Section)	69.3 (1000m)
Race State	Finished



Race 2: SUNTORY - 196 DOUBLE PEACH QTIS Two-Year-Old Maiden Plate - 1200m



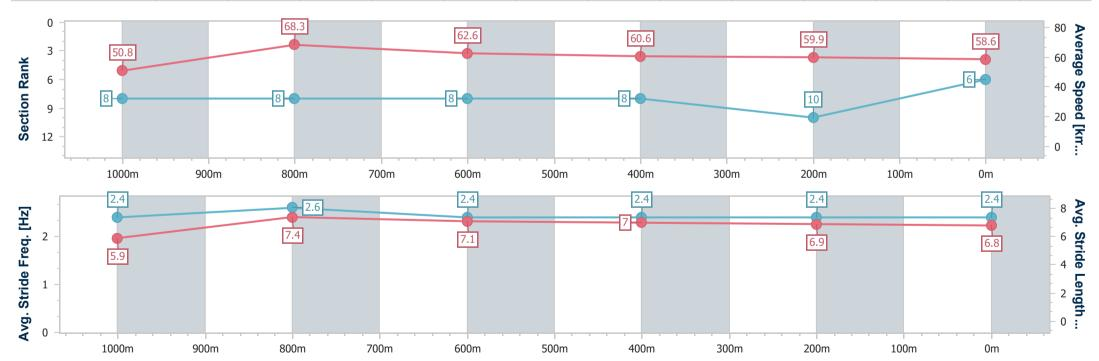
Page 8/13

data processed by

22 May 2024 - 12:33 Track Rating: Good 4, Weather: Overcast, Rail Position: +6m Entire

Section	Overall	1000m	800m	600m	400m	200m			
Section Times	1:12.45 [6] (0:14.18)	0:58.27 [8] (0:10.57)	0:47.70 [8] (0:11.48)	0:36.22 [8] (0:11.92)	0:24.30 [8] (0:12.03)	0:12.27 [10] (0:12.27)			
Average Speed [km/h]	50.8	68.3	62.6	60.6	59.9	58.6			
Top Speed [km/h]	69.3	69.3	66.4	60.9	61.2	60.7			
Avg. Dist. to Rail [m]	6.5	0.2	0.2	0.3	1.0	1.9			
Avg. Stride Freq. [Hz]	2.4	2.6	2.4	2.4	2.4	2.4			
Avg. Stride Length [m]	5.9	7.4	7.1	7.0	6.9	6.8			

RACING



Report Created: Wed 22 May 2024 13:28 GMT+10

Ranking at each section and finish []

No data available at this section -0----

No data available NA

Horse/Jockey Name	Li'l Rex
Final Rank	7
Fastest Section Time (Section)	0:10.71 (1000m)
Top Speed [km/h] (Section)	68.5 (Overall)
Race State	Finished



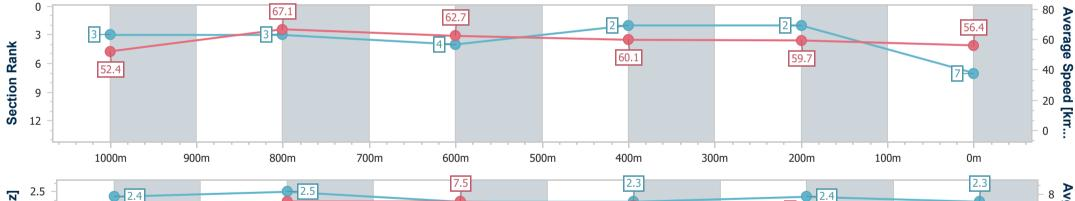
Race 2: SUNTORY - 196 DOUBLE PEACH QTIS Two-Year-Old Maiden Plate - 1200m 22 May 2024 - 12:33

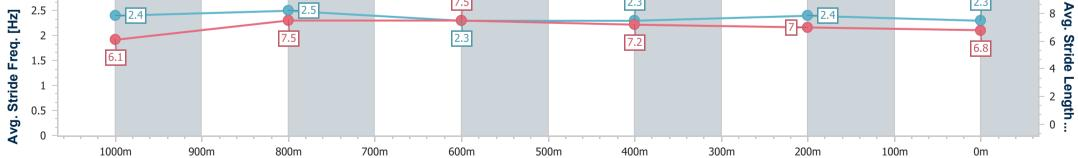


Track Rating: Good 4, Weather: Overcast, Rail Position: +6m Entire

Section	Overall	1000m	800m	600m	400m	200m				
Section Times	1:12.55 [7] (0:13.72)	0:58.83 [3] (0:10.71)	0:48.12 [3] (0:11.46)	0:36.66 [4] (0:11.87)	0:24.79 [2] (0:12.00)	0:12.79 [2] (0:12.79)				
Average Speed [km/h]	52.4	67.1	62.7	60.1	59.7	56.4				
Top Speed [km/h]	68.5	68.5	65.2	61.5	60.7	58.8				
Avg. Dist. to Rail [m]	4.2	0.3	1.2	1.6	1.4	1.2				
Avg. Stride Freq. [Hz]	2.4	2.5	2.3	2.3	2.4	2.3				
Avg. Stride Length [m]	6.1	7.5	7.5	7.2	7.0	6.8				

RACING





Report Created: Wed 22 May 2024 13:28 GMT+10

[] Ranking at each section and finish

-:--- No data available at this section

NA No data available



Page 9/13

Horse/Jockey Name	Mishy
Final Rank	8
Fastest Section Time (Section)	0:10.68 (1000m)
Top Speed [km/h] (Section)	69.6 (1000m)
Race State	Finished



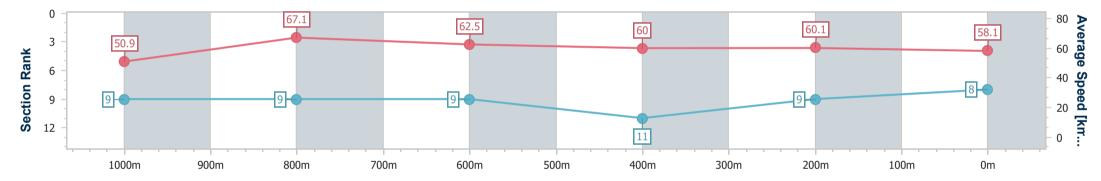
Race 2: SUNTORY - 196 DOUBLE PEACH QTIS Two-Year-Old Maiden Plate - 1200m 22 May 2024 - 12:33

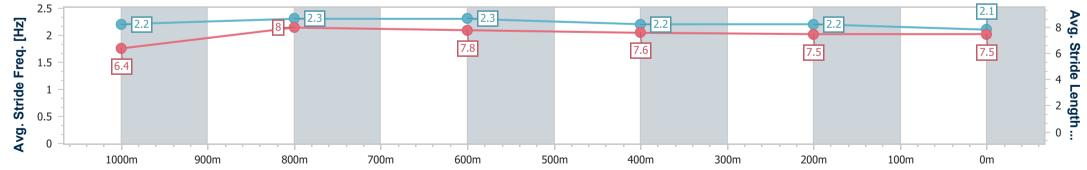


Track Rating: Good 4, Weather: Overcast, Rail Position: +6m Entire

Section	Overall	1000m	800m	600m	400m	200m				
Section Times	1:12.58 [8] (0:14.19)	0:58.39 [9] (0:10.68)	0:47.71 [9] (0:11.45)	0:36.26 [9] (0:11.97)	0:24.29 [11] (0:11.88)	0:12.41 [9] (0:12.41)				
Average Speed [km/h]	50.9	67.1	62.5	60.0	60.1	58.1				
Top Speed [km/h]	68.8	69.6	65.1	61.0	60.8	60.3				
Avg. Dist. to Rail [m]	4.9	0.6	1.3	1.2	0.6	0.3				
Avg. Stride Freq. [Hz]	2.2	2.3	2.3	2.2	2.2	2.1				
Avg. Stride Length [m]	6.4	8.0	7.8	7.6	7.5	7.5				

RACING





Report Created: Wed 22 May 2024 13:28 GMT+10

[] Ranking at each section and finish

-:--- No data available at this section

NA No data available



Page 10/13

Cutting Edge
9
0:10.54 (1000m)
69.7 (1000m)
Finished

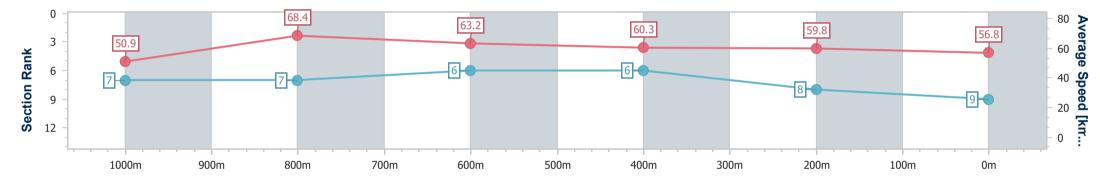


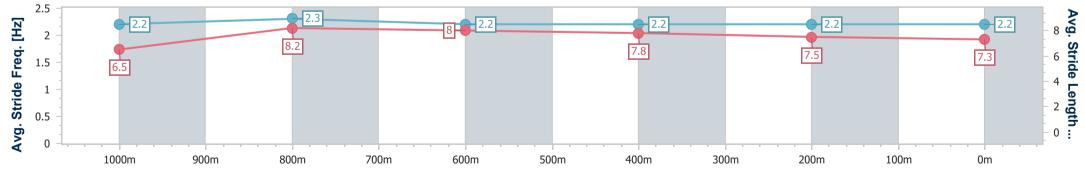
Ipswich QLD Professional Race 2: SUNTORY - 196 DOUBLE PEACH QTIS Two-Year-Old Maiden Plate - 1200m 22 May 2024 - 12:33



Track Rating: Good 4, Weather: Overcast, Rail Position: +6m Entire

Section	Overall	1000m	800m	600m	400m	200m				
Section Times	1:12.83 [9] (0:14.13)	0:58.70 [7] (0:10.54)	0:48.16 [7] (0:11.43)	0:36.73 [6] (0:11.93)	0:24.80 [6] (0:12.14)	0:12.66 [8] (0:12.66)				
Average Speed [km/h]	50.9	68.4	63.2	60.3	59.8	56.8				
Top Speed [km/h]	66.5	69.7	67.0	61.5	60.9	58.8				
Avg. Dist. to Rail [m]	7.1	0.8	0.4	0.4	2.4	4.2				
Avg. Stride Freq. [Hz]	2.2	2.3	2.2	2.2	2.2	2.2				
Avg. Stride Length [m]	6.5	8.2	8.0	7.8	7.5	7.3				





Report Created: Wed 22 May 2024 13:28 GMT+10

[] Ranking at each section and finish

-:--- No data available at this section

NA No data available



Page 11/13

Horse/Jockey Name	Fireforce
Final Rank	10
Fastest Section Time (Section)	0:10.76 (1000m)
Top Speed [km/h] (Section)	69.0 (1000m)
Race State	Finished



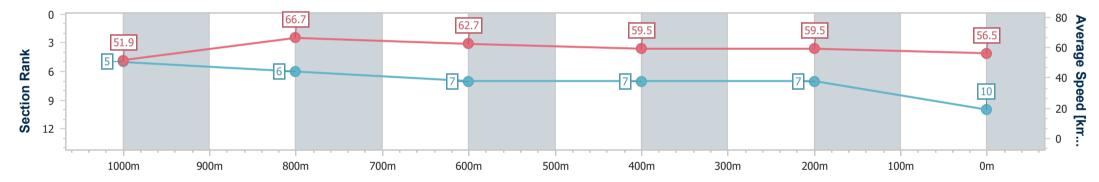
Race 2: SUNTORY - 196 DOUBLE PEACH QTIS Two-Year-Old Maiden Plate - 1200m 22 May 2024 - 12:33

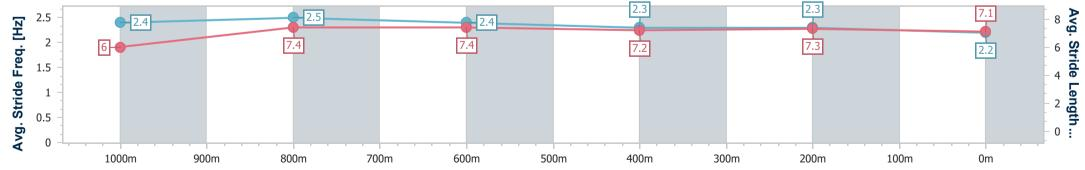


Track Rating: Good 4, Weather: Overcast, Rail Position: +6m Entire

Section	Overall	1000m	800m	600m	400m	200m				
Section Times	1:12.88 [10] (0:13.88)	0:59.00 [5] (0:10.76)	0:48.24 [6] (0:11.47)	0:36.77 [7] (0:11.99)	0:24.78 [7] (0:12.06)	0:12.72 [7] (0:12.72)				
Average Speed [km/h]	51.9	66.7	62.7	59.5	59.5	56.5				
Top Speed [km/h]	68.9	69.0	65.4	61.3	60.3	58.5				
Avg. Dist. to Rail [m]	1.9	0.7	1.3	1.3	1.5	1.1				
Avg. Stride Freq. [Hz]	2.4	2.5	2.4	2.3	2.3	2.2				
Avg. Stride Length [m]	6.0	7.4	7.4	7.2	7.3	7.1				

RACING





Report Created: Wed 22 May 2024 13:28 GMT+10

Ranking at each section and finish []

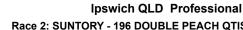
No data available at this section -0----

No data available NA



Page 12/13

Horse/Jockey Name	Private Showtime
Final Rank	11
Fastest Section Time (Section)	0:10.77 (1000m)
Top Speed [km/h] (Section)	68.3 (1000m)
Race State	Finished



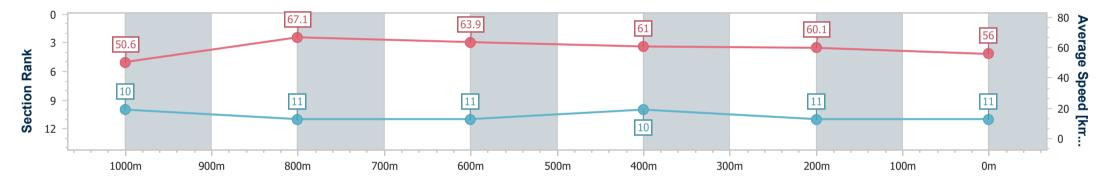
RACING

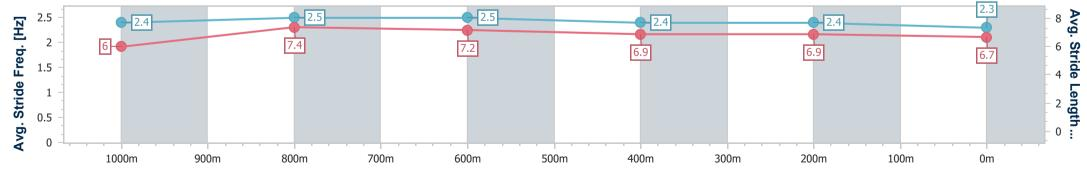
Race 2: SUNTORY - 196 DOUBLE PEACH QTIS Two-Year-Old Maiden Plate - 1200m 22 May 2024 - 12:33



Track Rating: Good 4, Weather: Overcast, Rail Position: +6m Entire

Section	Overall	1000m	800m	600m	400m	200m				
Section Times	1:13.15 [11] (0:14.26)	0:58.89 [10] (0:10.77)	0:48.12 [11] (0:11.33)	0:36.79 [11] (0:11.89)	0:24.90 [10] (0:12.09)	0:12.81 [11] (0:12.81)				
Average Speed [km/h]	50.6	67.1	63.9	61.0	60.1	56.0				
Top Speed [km/h]	65.6	68.3	67.1	61.5	61.6	58.6				
Avg. Dist. to Rail [m]	9.7	2.0	1.6	1.5	3.3	5.1				
Avg. Stride Freq. [Hz]	2.4	2.5	2.5	2.4	2.4	2.3				
Avg. Stride Length [m]	6.0	7.4	7.2	6.9	6.9	6.7				





Report Created: Wed 22 May 2024 13:28 GMT+10

Ranking at each section and finish []

No data available at this section -0----

No data available NA



Page 13/13