

Race 3: BROOKVALE UNION DARK 6% QTIS Three-Years-Old Maiden Plate - 1350m

22 May 2024 - 13:08



Track Rating: Good 4, Weather: Overcast, Rail Position: +6m Entire

Rank TAB Horse/Jockey Barrier Top Speed [km/h] Fastest Section Top Speed [km/h] Fastest Section Top Speed [km/h] Section Top Speed Top	
Justin Huxtable 1200m 1200m (0:11.35) (0:11.04) (0:11.82) (0:12.13) (0:11.86) (0:11.87)	Distance ravelled [m]
2 7 VICTORY MELODY Brooke Ainsworth 3 67.3 1200m 0:10.95 1200m 1:21.98 [2] (0:11.23) 1:10.75 [1] (0:10.95) 0:59.80 [1] (0:11.70) 0:36.03 [1] (0:11.99) 0:24.04 [1] (0:11.99) 0:36.03 (0:11.99) 0:36.03 (0:11.99) 0:36.03 (0:11.99) 0:36.03 (0:11.99) 0:36.03 (0:11.99) 0:36.03 (0:11.99) 0:36.03 (0:11.99) 0:35.62 (0:11.99) 0:35.62 (0:11.84) 0:35.62 (0:11.84) 0:35.62 (0:11.82) 0:35.62 (0:11.84) 0:35.62 (0:11.84) 0:35.62 (0:11.84) 0:35.58 (0:11.82) 0:35.58 (0:11.82) 0:35.58 (0:11.99) 0:35.58 (0:11.82) 0:35.58 (0:11.82) 0:35.58 (0:11.99) 0:35.58 (0:11.82) 0:35.58 (0:11.99) 0:35.58 (0:11.82) 0:35.58 (0:11.82) 0:35.58 (0:11.82) 0:35.58 (0:11.82) 0:35.55 (0:11.82) 0:35.55 (0:11.82) 0:35.55 (0:11.82) 0:35.55 (0:11.82) 0:35.55 (0:11.74) 0:35.55 (0:11.76) 0:35.55 (0:11.76)<	
Brooke Ainsworth 1200m 1200m (0:11.23) (0:10.95) (0:11.70) (0:12.07) (0:11.99) (0:11.84) 3 8 CRYPTIC SOUND 10 65.3 0:11.28 1:22.10 [3] 1:10.75 [3] 0:59.47 [3] 0:47.69 [3] 0:35.62 [3] 0:23.78 [3] 0:35.62 Cejay Graham Overall 1200m (0:11.35) (0:11.28) (0:11.78) (0:12.07) (0:11.84) (0:11.82) 4 9 MIDORI MOVER 4 64.8 0:11.31 1:22.12 [4] 1:10.61 [5] 0:59.30 [5] 0:47.65 [5] 0:35.58 [4] 0:23.76 [4] 0:35.58 Jim Byrne 1200m 1200m (0:11.51) (0:11.31) (0:11.65) (0:12.07) (0:11.82) (0:11.94) 5 11 WILLABELLE 1 65.2 0:11.12 1:22.17 [5] 1:10.70 [4] 0:59.58 [4] 0:47.90 [4] 0:35.76 [5] 0:24.68 [5] 0:36.16 Robbie Dolan 400m 1200m (0:11.47) (0:11.12) (0:11.68) (0:12.14) (0:11.88) (0:11.82) 6 2 CLUBHOUSE 5 64.6 0:11.27 1:22.30 [6] 1:10.56 [6] 0:59.29 [6] 0:47.61 [6] 0:35.55 [6] 0:23.79 [6] 0:35.55 Andrew Mallyon 1200m 1200m (0:11.74) (0:11.27) (0:11.68) (0:12.06) (0:11.76) (0:11.71)	
3 8 CRYPTIC SOUND 10 65.3 0:11.28 1:22.10 [3] 1:10.75 [3] 0:59.47 [3] 0:47.69 [3] 0:35.62 [3] 0:23.78 [3] 0:35.62 Cejay Graham Overall 1200m (0:11.35) (0:11.28) (0:11.78) (0:12.07) (0:11.84) (0:11.82) 4 9 MIDORI MOVER Jim Byrne 4 64.8 0:11.31 1:22.12 [4] 1:10.61 [5] 0:59.30 [5] 0:47.65 [5] 0:35.58 [4] 0:23.76 [4] 0:35.58 Jim Byrne 1200m 1200m (0:11.51) (0:11.31) (0:11.65) (0:12.07) (0:11.82) (0:11.94) 5 11 WILLABELLE 1 65.2 0:11.12 1:22.17 [5] 1:10.70 [4] 0:59.58 [4] 0:47.90 [4] 0:35.76 [5] 0:24.68 [5] 0:36.16 Robbie Dolan 400m 1200m (0:11.47) (0:11.12) (0:11.68) (0:12.14) (0:11.88) (0:11.82) 6 2 CLUBHOUSE And Wallyon 5 64.6 0:11.27 1:22.30 [6] 1:10.56 [6] <th>-2</th>	-2
Cejay Graham Overall 1200m (0:11.35) (0:11.28) (0:11.78) (0:12.07) (0:11.84) (0:11.82) 4 9 MIDORI MOVER Jim Byrne 4 64.8 0:11.31 1:22.12 [4] 1:10.61 [5] 0:59.30 [5] 0:47.65 [5] 0:35.58 [4] 0:23.76 [4] 0:35.58 5 11 WILLABELLE Robbie Dolan 1 65.2 0:11.12 1:22.17 [5] 1:10.70 [4] 0:59.58 [4] 0:47.90 [4] 0:35.76 [5] 0:24.68 [5] 0:36.16 Robbie Dolan 400m 1200m (0:11.47) (0:11.12) (0:11.68) (0:12.14) (0:11.88) (0:11.82) 6 2 CLUBHOUSE Andrew Mallyon 5 64.6 0:11.27 1:22.30 [6] 1:10.56 [6] 0:59.29 [6] 0:47.61 [6] 0:35.55 [6] 0:23.79 [6] 0:35.55	
4 9 MIDORI MOVER Jim Byrne 4 64.8 0:11.31 1:22.12 [4] 1:10.61 [5] 0:59.30 [5] 0:47.65 [5] 0:35.58 [4] 0:23.76 [4] 0:35.58 5 11 WILLABELLE Robbie Dolan 1 65.2 0:11.12 1:22.17 [5] 1:10.70 [4] 0:59.58 [4] 0:47.90 [4] 0:35.76 [5] 0:24.68 [5] 0:36.16 Robbie Dolan 400m 1200m (0:11.47) (0:11.12) (0:11.68) (0:12.14) (0:11.88) (0:11.82) 6 2 CLUBHOUSE Andrew Mallyon 5 64.6 0:11.27 1:22.30 [6] 1:10.56 [6] 0:59.29 [6] 0:47.61 [6] 0:35.55 [6] 0:23.79 [6] 0:35.55	-3
Jim Byrne 1200m 1200m (0:11.51) (0:11.31) (0:11.65) (0:12.07) (0:11.82) (0:11.94) 5 11 WILLABELLE 1 65.2 0:11.12 1:22.17 [5] 1:10.70 [4] 0:59.58 [4] 0:47.90 [4] 0:35.76 [5] 0:24.68 [5] 0:36.16 Robbie Dolan 400m 1200m (0:11.47) (0:11.12) (0:11.68) (0:12.14) (0:11.88) (0:11.82) 6 2 CLUBHOUSE 5 64.6 0:11.27 1:22.30 [6] 1:10.56 [6] 0:59.29 [6] 0:47.61 [6] 0:35.55 [6] 0:23.79 [6] 0:35.55 Andrew Mallyon 1200m 1200m (0:11.74) (0:11.27) (0:11.68) (0:12.06) (0:11.76) (0:11.71)	
5 11 WILLABELLE 1 65.2 0:11.12 1:22.17 [5] 1:10.70 [4] 0:59.58 [4] 0:47.90 [4] 0:35.76 [5] 0:24.68 [5] 0:36.16 Robbie Dolan 400m 1200m (0:11.47) (0:11.12) (0:11.68) (0:12.14) (0:11.88) (0:11.82) 6 2 CLUBHOUSE Andrew Mallyon 5 64.6 0:11.27 1:22.30 [6] 1:10.56 [6] 0:59.29 [6] 0:47.61 [6] 0:35.55 [6] 0:23.79 [6] 0:35.55 Andrew Mallyon 1200m 1200m (0:11.74) (0:11.27) (0:11.68) (0:12.06) (0:11.76) (0:11.71)	+1
Robbie Dolan 400m 1200m (0:11.47) (0:11.12) (0:11.68) (0:12.14) (0:11.88) (0:11.82) 6 2 CLUBHOUSE 5 64.6 0:11.27 1:22.30 [6] 1:10.56 [6] 0:59.29 [6] 0:47.61 [6] 0:35.55 [6] 0:23.79 [6] 0:35.55 Andrew Mallyon 1200m 1200m (0:11.74) (0:11.27) (0:11.68) (0:12.06) (0:11.76) (0:11.71)	
6 2 CLUBHOUSE 5 64.6 0:11.27 1:22.30 [6] 1:10.56 [6] 0:59.29 [6] 0:47.61 [6] 0:35.55 [6] 0:23.79 [6] 0:35.55 Andrew Mallyon 1200m 1200m (0:11.74) (0:11.27) (0:11.68) (0:12.06) (0:11.76) (0:11.71)	-2
Andrew Mallyon 1200m 1200m (0:11.74) (0:11.27) (0:11.68) (0:12.06) (0:11.76) (0:11.71)	
	-1
7 6 SUPERZOOM 7 64.6 0:11.32 1:22.81 [7] 1:10.84 [8] 0:59.52 [8] 0:47.85 [8] 0:35.79 [7] 0:24.02 [7] 0:35.79	
	+0
Michael Cahill 1200m 1200m (0:11.97) (0:11.32) (0:11.67) (0:12.06) (0:11.77) (0:11.90)	
8 3 DOUBLE GLAZED 8 65.5 0:11.26 1:22.83 [8] 1:10.88 [7] 0:59.62 [7] 0:47.89 [7] 0:35.74 [8] 0:23.91 [8] 0:35.74	-3
James Orman 1200m 1200m (0:11.95) (0:11.26) (0:11.73) (0:12.15) (0:11.83) (0:11.85)	
9 10 SHE'S A FERRARI 9 63.8 0:11.52 1:22.88 [9] 1:10.88 [9] 0:59.36 [9] 0:47.74 [9] 0:35.62 [9] 0:23.72 [9] 0:35.62	-2
Samantha Collett 1200m 1200m (0:12.00) (0:11.52) (0:11.62) (0:12.12) (0:11.90) (0:11.73)	

Scratched: Eastown (#4), Neo Diamond (#5)

Report Created: Wed 22 May 2024 14:46 GMT+10 (Note: Timing is based on position data)

[] Ranking at each section and finish .:-..- No data available at this section

NA No data available

SCN Saddle cloth number
DNF Did not finish
DNT Did not track





Race 3: BROOKVALE UNION DARK 6% QTIS Three-Years-Old Maiden Plate - 1350m



22 May 2024 - 13:08

Track Rating: Good 4, Weather: Overcast, Rail Position: +6m Entire

Section	200m	Last 600m
Field Times	0:12.18	0:35.94
	(0:12.18)	

						(0.12.10)			
Rank	TAE	3 Horse/Jockey	Barrier	Top Speed [km/h]	Fastest Section		Margin		Distance Travelled [m]
1	1	BETTER BE SLICK	11	67.2	0:11.04	0:11.82 [2]	1:21.89	0:35.55	
		Justin Huxtable		1200m	1200m	(0:11.82)			
2	7	VICTORY MELODY	3	67.3	0:10.95	0:12.20 [1]	0.58L	0:36.03	-2
		Brooke Ainsworth		1200m	1200m	(0:12.20)			
3	8	CRYPTIC SOUND	10	65.3	0:11.28	0:11.96 [4]	1.24L	0:35.62	-3
		Cejay Graham		Overall	1200m	(0:11.96)			
4	9	MIDORI MOVER	4	64.8	0:11.31	0:11.82 [6]	1.36L	0:35.58	+1
		Jim Byrne		1200m	1200m	(0:11.82)			
5	11	WILLABELLE	1	65.2	0:11.12	0:12.46 [3]	1.65L	0:36.16	-2
		Robbie Dolan		400m	1200m	(0:12.46)			
6	2	CLUBHOUSE	5	64.6	0:11.27	0:12.08 [5]	2.41L	0:35.55	-1
		Andrew Mallyon		1200m	1200m	(0:12.08)			
7	6	SUPERZOOM	7	64.6	0:11.32	0:12.12 [7]	5.46L	0:35.79	+0
		Michael Cahill		1200m	1200m	(0:12.12)			
8	3	DOUBLE GLAZED	8	65.5	0:11.26	0:12.06 [8]	5.53L	0:35.74	-3
		James Orman		1200m	1200m	(0:12.06)			
9	10	SHE'S A FERRARI	9	63.8	0:11.52	0:11.99 [9]	5.87L	0:35.62	-2
		Samantha Collett		1200m	1200m	(0:11.99)			

Scratched: Eastown (#4), Neo Diamond (#5)

Report Created: Wed 22 May 2024 14:46 GMT+10 (Note: Timing is based on position data)

[] Ranking at each section and finish .:-..- No data available at this section

NA

No data available at this see No data available SCN Saddle cloth number
DNF Did not finish
DNT Did not track





Horse/Jockey Name Better Be Slick Final Rank 1 Fastest Section Time (Section) Top Speed [km/h] (Section) Race State Better Be Slick 1 67.2 (1200m) Finished



Ipswich QLD Professional

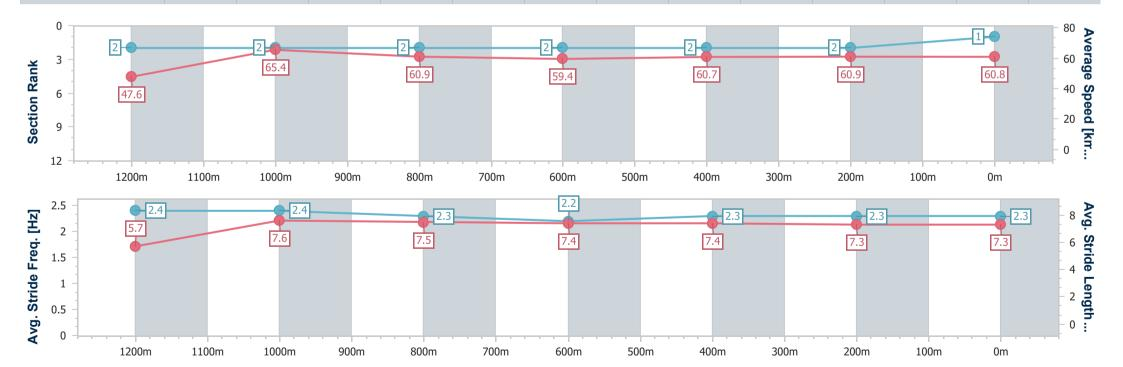
Race 3: BROOKVALE UNION DARK 6% QTIS Three-Years-Old Maiden Plate - 1350m



22 May 2024 - 13:08

Track Rating: Good 4, Weather: Overcast, Rail Position: +6m Entire

Section	Overall	1200m	1000m	800m	600m	400m	200m
Section Times	1:21.89 [1] (0:11.35)	1:10.54 [2] (0:11.04)	0:59.50 [2] (0:11.82)	0:47.68 [2] (0:12.13)	0:35.55 [2] (0:11.86)	0:23.69 [2] (0:11.87)	0:11.82 [2] (0:11.82)
Average Speed [km/h]	47.6	65.4	60.9	59.4	60.7	60.9	60.8
Top Speed [km/h]	66.6	67.2	62.5	60.4	61.0	61.9	62.2
Avg. Dist. to Rail [m]	7.3	2.2	0.7	0.1	0.4	0.4	0.8
Avg. Stride Freq. [Hz]	2.4	2.4	2.3	2.2	2.3	2.3	2.3
Avg. Stride Length [m]	5.7	7.6	7.5	7.4	7.4	7.3	7.3



Report Created: Wed 22 May 2024 14:46 GMT+10

[] Ranking at each section and finish

-:--- No data available at this section

NA No data available





Horse/Jockey Name	Victory Melody
Final Rank	2
Fastest Section Time (Section)	0:10.95 (1200m)
Top Speed [km/h] (Section)	67.3 (1200m)
Race State	Finished



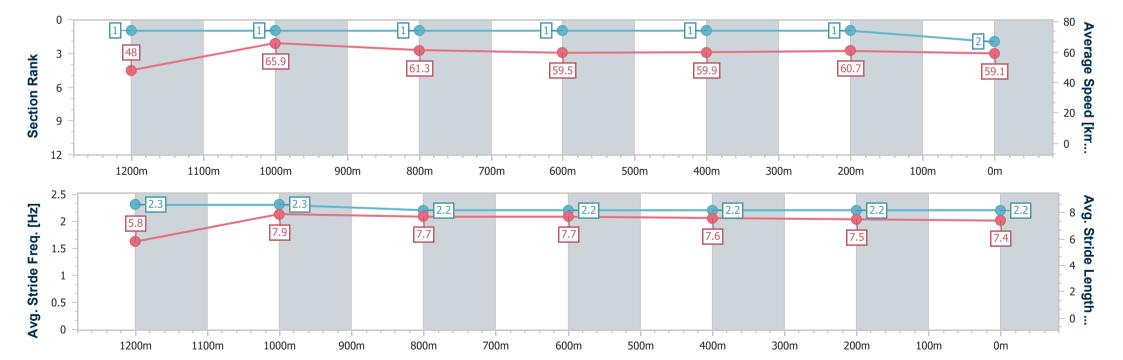
Race 3: BROOKVALE UNION DARK 6% QTIS Three-Years-Old Maiden Plate - 1350m



22 May 2024 - 13:08

Track Rating: Good 4, Weather: Overcast, Rail Position: +6m Entire

Section	Overall	1200m	1000m	800m	600m	400m	200m
Section Times	1:21.98 [2] (0:11.23)	1:10.75 [1] (0:10.95)	0:59.80 [1] (0:11.70)	0:48.10 [1] (0:12.07)	0:36.03 [1] (0:11.99)	0:24.04 [1] (0:11.84)	0:12.20 [1] (0:12.20)
Average Speed [km/h]	48.0	65.9	61.3	59.5	59.9	60.7	59.1
Top Speed [km/h]	65.6	67.3	63.4	60.0	60.2	61.8	61.5
Avg. Dist. to Rail [m]	0.8	0.8	0.5	0.8	0.5	0.7	0.5
Avg. Stride Freq. [Hz]	2.3	2.3	2.2	2.2	2.2	2.2	2.2
Avg. Stride Length [m]	5.8	7.9	7.7	7.7	7.6	7.5	7.4



Report Created: Wed 22 May 2024 14:46 GMT+10

[] Ranking at each section and finish

-:--- No data available at this section

NA No data available



Page 4/11



Horse/Jockey Name Cryptic Sound Final Rank 3 Fastest Section Time (Section) 0:11.28 (1200m) Top Speed [km/h] (Section) 65.3 (Overall) Race State Finished



Ipswich QLD Professional

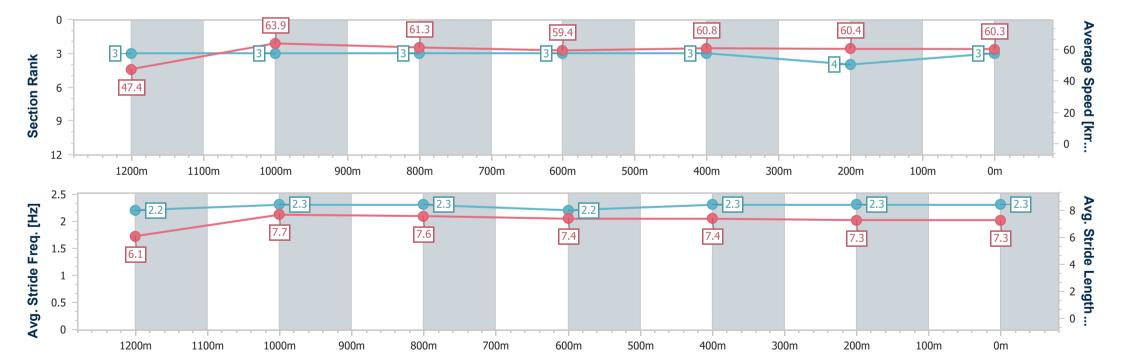
Race 3: BROOKVALE UNION DARK 6% QTIS Three-Years-Old Maiden Plate - 1350m



22 May 2024 - 13:08

Track Rating: Good 4, Weather: Overcast, Rail Position: +6m Entire

Section	Overall	1200m	1000m	800m	600m	400m	200m
Section Times	1:22.10 [3] (0:11.35)	1:10.75 [3] (0:11.28)	0:59.47 [3] (0:11.78)	0:47.69 [3] (0:12.07)	0:35.62 [3] (0:11.84)	0:23.78 [3] (0:11.82)	0:11.96 [4] (0:11.96)
Average Speed [km/h]	47.4	63.9	61.3	59.4	60.8	60.4	60.3
Top Speed [km/h]	65.3	64.8	62.7	60.2	61.7	62.0	61.9
Avg. Dist. to Rail [m]	5.9	1.0	0.2	0.2	0.7	1.8	1.8
Avg. Stride Freq. [Hz]	2.2	2.3	2.3	2.2	2.3	2.3	2.3
Avg. Stride Length [m]	6.1	7.7	7.6	7.4	7.4	7.3	7.3



Report Created: Wed 22 May 2024 14:46 GMT+10

[] Ranking at each section and finish

-:--.- No data available at this section

NA No data available



Page 5/11



Horse/Jockey Name Midori Mover Final Rank 4 Fastest Section Time (Section) 0:11.31 (1200m) Top Speed [km/h] (Section) 64.8 (1200m) Race State Finished



Ipswich QLD Professional

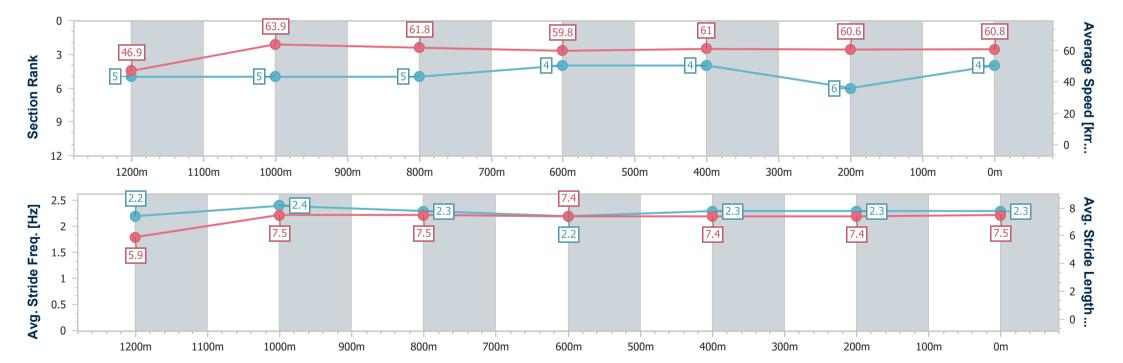
Race 3: BROOKVALE UNION DARK 6% QTIS Three-Years-Old Maiden Plate - 1350m



22 May 2024 - 13:08

Track Rating: Good 4, Weather: Overcast, Rail Position: +6m Entire

Section	Overall	1200m	1000m	800m	600m	400m	200m
Section Times	1:22.12 [4] (0:11.51)	1:10.61 [5] (0:11.31)	0:59.30 [5] (0:11.65)	0:47.65 [5] (0:12.07)	0:35.58 [4] (0:11.82)	0:23.76 [4] (0:11.94)	0:11.82 [6] (0:11.82)
Average Speed [km/h]	46.9	63.9	61.8	59.8	61.0	60.6	60.8
Top Speed [km/h]	62.9	64.8	63.4	60.0	61.6	62.0	62.1
Avg. Dist. to Rail [m]	1.9	1.3	0.9	0.5	0.8	1.4	3.8
Avg. Stride Freq. [Hz]	2.2	2.4	2.3	2.2	2.3	2.3	2.3
Avg. Stride Length [m]	5.9	7.5	7.5	7.4	7.4	7.4	7.5



Report Created: Wed 22 May 2024 14:46 GMT+10

[] Ranking at each section and finish

-:--- No data available at this section

NA No data available



Page 6/11



Horse/Jockey Name Willabelle Final Rank 5 Fastest Section Time (Section) Top Speed [km/h] (Section) Race State Willabelle 5 65.2 (400m) Finished



Ipswich QLD Professional

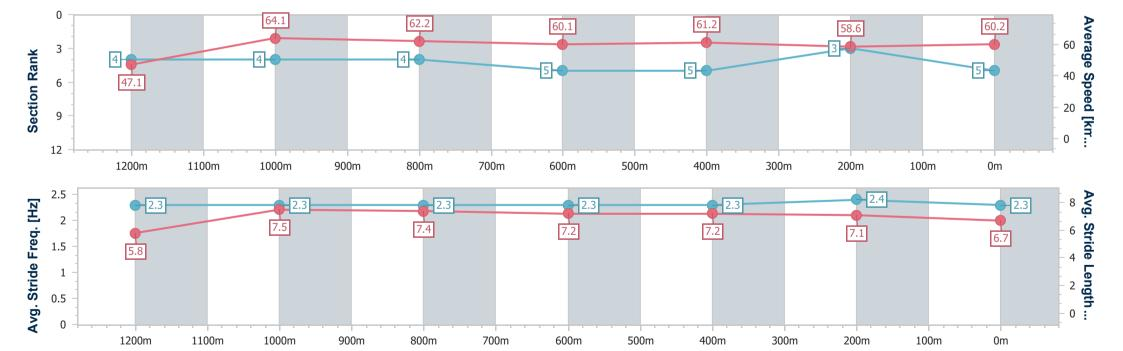
Race 3: BROOKVALE UNION DARK 6% QTIS Three-Years-Old Maiden Plate - 1350m



22 May 2024 - 13:08

Track Rating: Good 4, Weather: Overcast, Rail Position: +6m Entire

Section	Overall	1200m	1000m	800m	600m	400m	200m
Section Times	1:22.17 [5] (0:11.47)	1:10.70 [4] (0:11.12)	0:59.58 [4] (0:11.68)	0:47.90 [4] (0:12.14)	0:35.76 [5] (0:11.88)	0:24.68 [5] (0:11.82)	0:12.46 [3] (0:12.46)
Average Speed [km/h]	47.1	64.1	62.2	60.1	61.2	58.6	60.2
Top Speed [km/h]	62.8	64.1	62.8	60.3	61.1	65.2	63.7
Avg. Dist. to Rail [m]	0.8	0.4	0.3	0.7	1.0	1.1	3.4
Avg. Stride Freq. [Hz]	2.3	2.3	2.3	2.3	2.3	2.4	2.3
Avg. Stride Length [m]	5.8	7.5	7.4	7.2	7.2	7.1	6.7



Report Created: Wed 22 May 2024 14:46 GMT+10

[] Ranking at each section and finish

-:--- No data available at this section

NA No data available







Ipswich QLD Professional

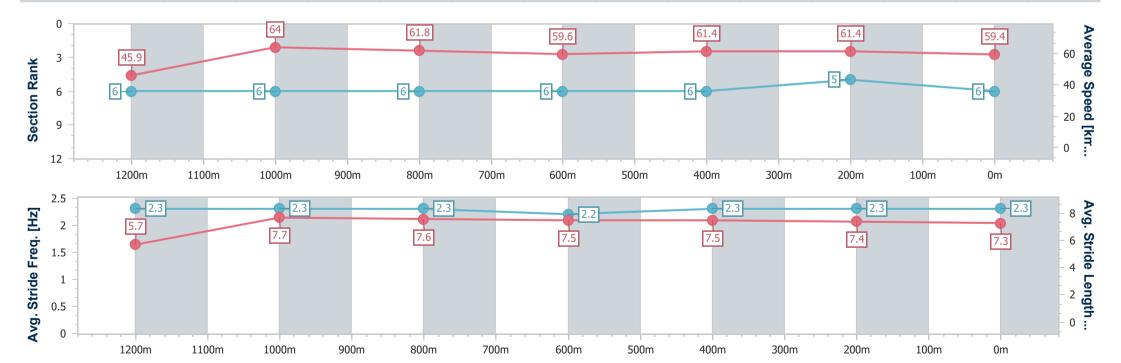
Race 3: BROOKVALE UNION DARK 6% QTIS Three-Years-Old Maiden Plate - 1350m



22 May 2024 - 13:08

Track Rating: Good 4, Weather: Overcast, Rail Position: +6m Entire

Section	Overall	1200m	1000m	800m	600m	400m	200m
Section Times	1:22.30 [6] (0:11.74)	1:10.56 [6] (0:11.27)	0:59.29 [6] (0:11.68)	0:47.61 [6] (0:12.06)	0:35.55 [6] (0:11.76)	0:23.79 [6] (0:11.71)	0:12.08 [5] (0:12.08)
Average Speed [km/h]	45.9	64.0	61.8	59.6	61.4	61.4	59.4
Top Speed [km/h]	62.6	64.6	63.3	60.2	62.1	62.2	61.9
Avg. Dist. to Rail [m]	2.4	1.3	0.6	0.2	0.2	0.8	2.2
Avg. Stride Freq. [Hz]	2.3	2.3	2.3	2.2	2.3	2.3	2.3
Avg. Stride Length [m]	5.7	7.7	7.6	7.5	7.5	7.4	7.3



Report Created: Wed 22 May 2024 14:46 GMT+10

[] Ranking at each section and finish

-:--- No data available at this section

NA No data available



Page 8/11



Horse/Jockey Name Final Rank 7 Fastest Section Time (Section) Top Speed [km/h] (Section) Race State Superzoom 7 64.6 (1200m) Finished



Ipswich QLD Professional

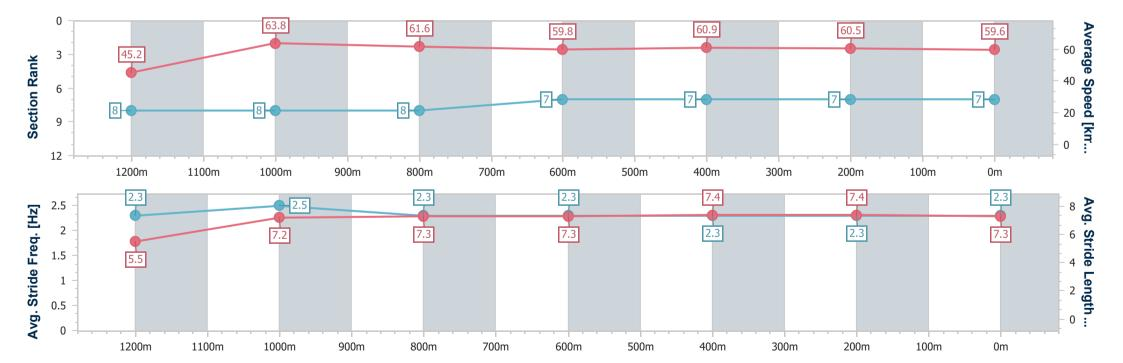
Race 3: BROOKVALE UNION DARK 6% QTIS Three-Years-Old Maiden Plate - 1350m



22 May 2024 - 13:08

Track Rating: Good 4, Weather: Overcast, Rail Position: +6m Entire

Section	Overall	1200m	1000m	800m	600m	400m	200m
Section Times	1:22.81 [7] (0:11.97)	1:10.84 [8] (0:11.32)	0:59.52 [8] (0:11.67)	0:47.85 [8] (0:12.06)	0:35.79 [7] (0:11.77)	0:24.02 [7] (0:11.90)	0:12.12 [7] (0:12.12)
Average Speed [km/h]	45.2	63.8	61.6	59.8	60.9	60.5	59.6
Top Speed [km/h]	63.3	64.6	63.6	60.3	61.7	61.2	60.2
Avg. Dist. to Rail [m]	3.7	0.9	0.7	0.3	0.3	0.9	2.1
Avg. Stride Freq. [Hz]	2.3	2.5	2.3	2.3	2.3	2.3	2.3
Avg. Stride Length [m]	5.5	7.2	7.3	7.3	7.4	7.4	7.3



Report Created: Wed 22 May 2024 14:46 GMT+10

[] Ranking at each section and finish

-:--- No data available at this section

NA No data available



Page 9/11



Horse/Jockey Name	Double Glazed
Final Rank	8
Fastest Section Time (Section)	0:11.26 (1200m)
Top Speed [km/h] (Section)	65.5 (1200m)
Race State	Finished



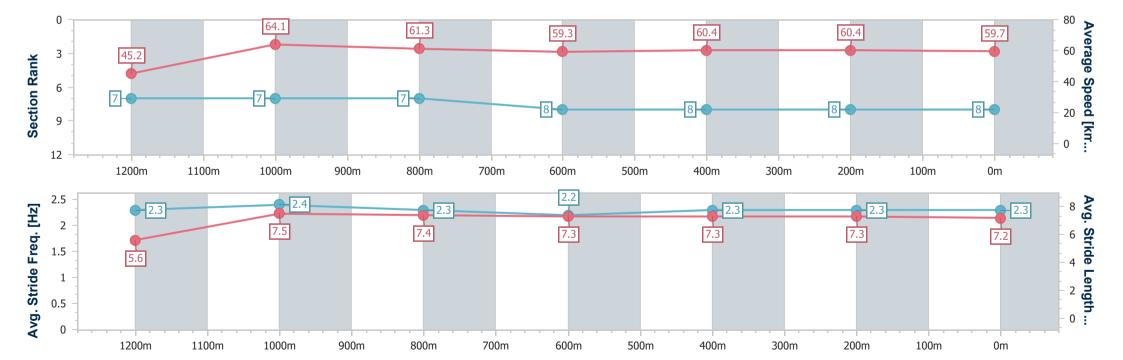
Race 3: BROOKVALE UNION DARK 6% QTIS Three-Years-Old Maiden Plate - 1350m



22 May 2024 - 13:08

Track Rating: Good 4, Weather: Overcast, Rail Position: +6m Entire

Section	Overall	1200m	1000m	800m	600m	400m	200m
Section Times	1:22.83 [8] (0:11.95)	1:10.88 [7] (0:11.26)	0:59.62 [7] (0:11.73)	0:47.89 [7] (0:12.15)	0:35.74 [8] (0:11.83)	0:23.91 [8] (0:11.85)	0:12.06 [8] (0:12.06)
Average Speed [km/h]	45.2	64.1	61.3	59.3	60.4	60.4	59.7
Top Speed [km/h]	64.9	65.5	62.9	59.9	61.2	61.1	60.4
Avg. Dist. to Rail [m]	3.2	0.6	0.3	0.4	1.1	0.9	1.3
Avg. Stride Freq. [Hz]	2.3	2.4	2.3	2.2	2.3	2.3	2.3
Avg. Stride Length [m]	5.6	7.5	7.4	7.3	7.3	7.3	7.2



Report Created: Wed 22 May 2024 14:46 GMT+10

[] Ranking at each section and finish

-:--- No data available at this section

NA No data available



Page 10/11



Horse/Jockey Name She's A Ferrari Final Rank 9 Fastest Section Time (Section) Top Speed [km/h] (Section) 63.8 (1200m) Race State Finished



Ipswich QLD Professional

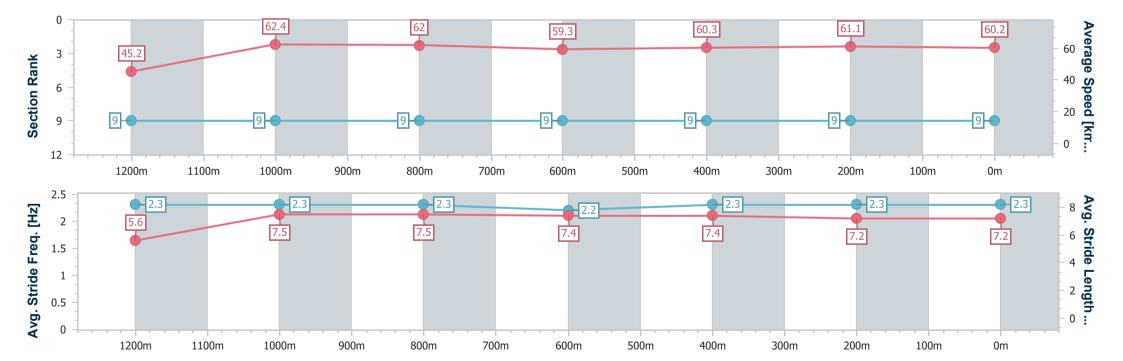
Race 3: BROOKVALE UNION DARK 6% QTIS Three-Years-Old Maiden Plate - 1350m



22 May 2024 - 13:08

Track Rating: Good 4, Weather: Overcast, Rail Position: +6m Entire

Section	Overall	1200m	1000m	800m	600m	400m	200m
Section Times	1:22.88 [9] (0:12.00)	1:10.88 [9] (0:11.52)	0:59.36 [9] (0:11.62)	0:47.74 [9] (0:12.12)	0:35.62 [9] (0:11.90)	0:23.72 [9] (0:11.73)	0:11.99 [9] (0:11.99)
Average Speed [km/h]	45.2	62.4	62.0	59.3	60.3	61.1	60.2
Top Speed [km/h]	61.9	63.8	63.0	60.1	61.7	61.7	61.5
Avg. Dist. to Rail [m]	4.7	1.0	0.6	0.8	0.7	1.2	3.9
Avg. Stride Freq. [Hz]	2.3	2.3	2.3	2.2	2.3	2.3	2.3
Avg. Stride Length [m]	5.6	7.5	7.5	7.4	7.4	7.2	7.2



Report Created: Wed 22 May 2024 14:46 GMT+10

[] Ranking at each section and finish

-:--- No data available at this section

NA No data available



Page 11/11