

Ipswich QLD Professional

Race 8: IMPERIAL RACING BENCHMARK 62 Handicap - 1350m

30 May 2024 - 16:08



Track Rating: Soft 6, Weather: Fine, Rail Position: +9m Entire

Section Field		5				Overall 1:22.32 (0:11.12)	1200m 1:11.20 (0:11.05)	1000m 1:00.15 (0:11.80)	800m 0:48.35 (0:11.89)	600m 0:36.46 (0:12.19)	400m 0:24.27 (0:11.84)	Last 600m 0:36.46	
Rank	TAB	B Horse/Jockey	Barrier	Top Speed [km/h]	Fastest Section								Distance Travelled [m]
1	3	CASROCK	3	65.0	0:11.24	1:22.32 [1]	1:11.07 [3]	0:59.83 [4]	0:48.06 [4]	0:36.14 [4]	0:24.24 [3]	0:36.14	
		Cejay Graham		1200m	1200m	(0:11.25)	(0:11.24)	(0:11.77)	(0:11.92)	(0:11.90)	(0:11.85)		
2	2	FREDDIE	6	65.2	0:11.12	1:22.54 [2]	1:11.42 [1]	1:00.18 [2]	0:48.43 [2]	0:36.53 [2]	0:24.49 [1]	0:36.53	-3
		Damien Thornton		1200m	Overall	(0:11.12)	(0:11.24)	(0:11.75)	(0:11.90)	(0:12.04)	(0:11.84)		
3	8	A CERTAIN MAYBE	1	66.9	0:11.08	1:22.65 [3]	1:11.32 [4]	1:00.24 [3]	0:48.42 [3]	0:36.47 [3]	0:24.36 [4]	0:36.47	-5
		Jai Williams		1200m	1200m	(0:11.33)	(0:11.08)	(0:11.82)	(0:11.95)	(0:12.11)	(0:11.95)		
4	16	STORMTROOPER	5	67.3	0:11.02	1:22.68 [4]	1:11.53 [2]	1:00.51 [1]	0:48.71 [1]	0:36.82 [1]	0:24.60 [2]	0:36.82	-7
		Sean Cormack		1200m	1200m	(0:11.15)	(0:11.02)	(0:11.80)	(0:11.89)	(0:12.22)	(0:12.11)		
5	7	BETTER YET	10	63.4	0:11.50	1:22.95 [5]	1:11.33 [7]	0:59.83 [8]	0:48.05 [9]	0:36.16 [9]	0:24.37 [9]	0:36.16	-2
		Nikita Beriman		1200m	1200m	(0:11.62)	(0:11.50)	(0:11.78)	(0:11.89)	(0:11.79)	(0:11.98)		
6	15	THE MAXINATOR	16	63.2	0:11.52	1:22.96 [6]	1:11.02 [11]	0:59.50 [11]	0:47.76 [11]	0:36.10 [10]	0:24.25 [10]	0:36.10	+0
		Anthony Allen		1000m	1200m	(0:11.94)	(0:11.52)	(0:11.74)	(0:11.66)	(0:11.85)	(0:12.06)		
7	14	DON QUIXOTE	17	63.7	0:11.52	1:23.01 [7]	1:11.13 [10]	0:59.61 [10]	0:47.86 [10]	0:36.04 [11]	0:24.15 [11]	0:36.04	+0
		Jake Bayliss		1200m	1200m	(0:11.88)	(0:11.52)	(0:11.75)	(0:11.82)	(0:11.89)	(0:11.92)		
8	4	ENUNCIATION	8	65.2	0:11.23	1:23.19 [8]	1:11.55 [8]	1:00.32 [6]	0:48.63 [5]	0:36.74 [5]	0:24.80 [6]	0:36.74	-3
		James Orman		1200m	1200m	(0:11.64)	(0:11.23)	(0:11.69)	(0:11.89)	(0:11.94)	(0:12.19)		
9	6	ROCKIN' ARTIE	9	65.4	0:11.32	1:23.30 [9]	1:11.90 [5]	1:00.58 [5]	0:48.73 [6]	0:36.76 [7]	0:24.94 [5]	0:36.76	-1
		Bailey Wheeler		1200m	1200m	(0:11.40)	(0:11.32)	(0:11.85)	(0:11.97)	(0:11.82)	(0:12.18)		
10	1	DIVINE COURAGE	2	64.4	0:11.39	1:23.34 [10]	1:11.48 [9]	1:00.09 [9]	0:48.47 [8]	0:36.67 [8]	0:24.77 [8]	0:36.67	-6
		Jag Guthmann-Chester		1000m	1200m	(0:11.86)	(0:11.39)	(0:11.62)	(0:11.80)	(0:11.90)	(0:12.14)		

Scratched: Prosperina (#11), Kissed By Evie (#10), Spirit Of Milan (#9), New Level (#5), Prince Of Sooview (#12), Better Strings (#17)

Report Created: Thu 30 May 2024 16:23 GMT+10 (Note: Timing is based on position data)

[] Ranking at each section and finish .:-..- No data available at this section

NA No data available

SCN Saddle cloth number
DNF Did not finish
DNT Did not track



Page 1/15



Ipswich QLD Professional

Race 8: IMPERIAL RACING BENCHMARK 62 Handicap - 1350m



30 May 2024 - 16:08

Track Rating: Soft 6, Weather: Fine, Rail Position: +9m Entire

Section Field		S				Overall 1:22.32 (0:11.12)	1200m 1:11.20 (0:11.05)	1000m 1:00.15 (0:11.80)	800m 0:48.35 (0:11.89)	600m 0:36.46 (0:12.19)	400m 0:24.27 (0:11.84)	Last 600m 0:36.46	
Rank	TAE	3 Horse/Jockey	Barrier	Top Speed [km/h]	Fastest Section								Distance Travelled [m]
11	13	MARCADA	12	64.4	0:11.38	1:23.37 [11]	1:11.79 [6]	1:00.41 [7]	0:48.76 [7]	0:36.86 [6]	0:24.85 [7]	0:36.86	+1
		Justin Stanley		1200m	1200m	(0:11.58)	(0:11.38)	(0:11.65)	(0:11.90)	(0:12.01)	(0:12.33)		

Scratched: Prosperina (#11), Kissed By Evie (#10), Spirit Of Milan (#9), New Level (#5), Prince Of Sooview (#12), Better Strings (#17)



Page 2/15

No data available

NA



Ipswich QLD Professional

Race 8: IMPERIAL RACING BENCHMARK 62 Handicap - 1350m



30 May 2024 - 16:08

Track Rating: Soft 6, Weather: Fine, Rail Position: +9m Entire

Section Field		5				200m 0:12.43 (0:12.43)			Last 600m 0:36.46	
Rank	TAE	B Horse/Jockey	Barrier	Top Speed [km/h]	Fastest Section		Margin			Distance Travelled [m]
1	3	CASROCK	3	65.0	0:11.24	0:12.39 [2]	1:22.32		0:36.14	
		Cejay Graham		1200m	1200m	(0:12.39)				
2	2	FREDDIE	6	65.2	0:11.12	0:12.65 [1]	1.26L		0:36.53	-3
		Damien Thornton		1200m	Overall	(0:12.65)				
3	8	A CERTAIN MAYBE	1	66.9	0:11.08	0:12.41 [4]	1.91L		0:36.47	-5
		Jai Williams		1200m	1200m	(0:12.41)				
4	16	STORMTROOPER	5	67.3	0:11.02	0:12.49 [3]	2.07L		0:36.82	-7
		Sean Cormack		1200m	1200m	(0:12.49)				
5	7	BETTER YET	10	63.4	0:11.50	0:12.39 [6]	3.7L		0:36.16	-2
		Nikita Beriman		1200m	1200m	(0:12.39)				
6	15	THE MAXINATOR	16	63.2	0:11.52	0:12.19 [9]	3.72L		0:36.10	+0
		Anthony Allen		1000m	1200m	(0:12.19)				
7	14	DON QUIXOTE	17	63.7	0:11.52	0:12.23 [10]	4.05L		0:36.04	+0
		Jake Bayliss		1200m	1200m	(0:12.23)				
8	4	ENUNCIATION	8	65.2	0:11.23	0:12.61 [7]	5.07L		0:36.74	-3
		James Orman		1200m	1200m	(0:12.61)				
9	6	ROCKIN' ARTIE	9	65.4	0:11.32	0:12.76 [5]	5.72L		0:36.76	-1
		Bailey Wheeler		1200m	1200m	(0:12.76)				
10	1	DIVINE COURAGE	2	64.4	0:11.39	0:12.63 [8]	5.94L		0:36.67	-6
		Jag Guthmann-Chester		1000m	1200m	(0:12.63)				

Scratched: Prosperina (#11), Kissed By Evie (#10), Spirit Of Milan (#9), New Level (#5), Prince Of Sooview (#12), Better Strings (#17)

Report Created: Thu 30 May 2024 16:23 GMT+10 (Note: Timing is based on position data)

[] Ranking at each section and finish .:-..- No data available at this section

NA

No data available at tris s

SCN Saddle cloth number
DNF Did not finish
DNT Did not track



Page 3/15



Justin Stanley

Ipswich QLD Professional

Race 8: IMPERIAL RACING BENCHMARK 62 Handicap - 1350m

Ipswichturfcl

30 May 2024 - 16:08

Track Rating: Soft 6, Weather: Fine, Rail Position: +9m Entire

Section	200m	Last 600m
Field Times	0:12.43 (0:12.43)	0:36.46
Rank TAB Horse/Jockey	Barrier Top Speed Fastest Margin [km/h] Section	Distance Travelled [m]
11 13 MARCADA	12 64.4 0:11.38 0:12.52 [11] 6.17	0:36.86 +1

Scratched: Prosperina (#11), Kissed By Evie (#10), Spirit Of Milan (#9), New Level (#5), Prince Of Sooview (#12), Better Strings (#17)

1200m

(0:12.52)

1200m



Page 4/15

No data available

NA

(Note: Timing is based on position data)



Horse/Jockey Name Casrock Final Rank 1 Fastest Section Time (Section) 0:11.24 (1200m) Top Speed [km/h] (Section) 65.0 (1200m) Race State Finished



Ipswich QLD Professional

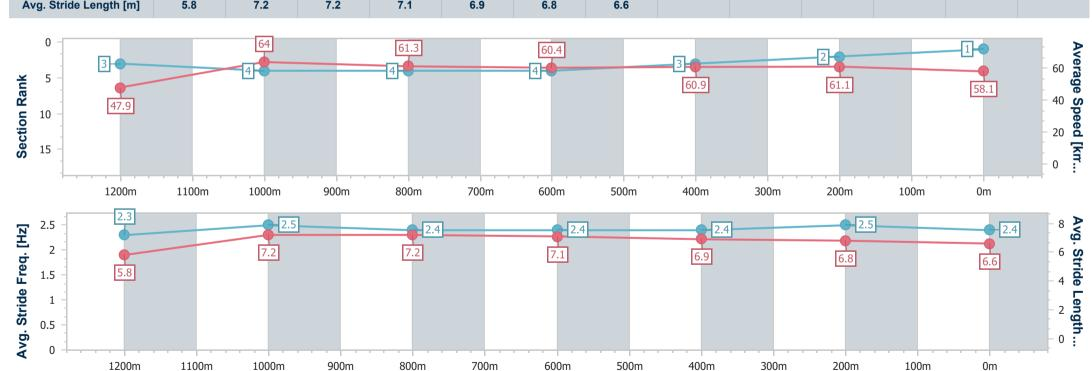
Race 8: IMPERIAL RACING BENCHMARK 62 Handicap - 1350m



30 May 2024 - 16:08

Track Rating: Soft 6, Weather: Fine, Rail Position: +9m Entire

Section	Overall	1200m	1000m	800m	600m	400m	200m
Section Times	1:22.32 [1] (0:11.25)	1:11.07 [3] (0:11.24)	0:59.83 [4] (0:11.77)	0:48.06 [4] (0:11.92)	0:36.14 [4] (0:11.90)	0:24.24 [3] (0:11.85)	0:12.39 [2] (0:12.39)
Average Speed [km/h]	47.9	64.0	61.3	60.4	60.9	61.1	58.1
Top Speed [km/h]	62.8	65.0	62.8	61.3	62.7	61.7	60.4
Avg. Dist. to Rail [m]	1.2	0.6	0.3	0.4	1.5	1.6	2.4
Avg. Stride Freq. [Hz]	2.3	2.5	2.4	2.4	2.4	2.5	2.4
Avg. Stride Length [m]	5.8	7.2	7.2	7.1	6.9	6.8	6.6



Report Created: Thu 30 May 2024 16:23 GMT+10

[] Ranking at each section and finish

-:--- No data available at this section





Horse/Jockey Name Freddie Final Rank 2 Fastest Section Time (Section) 0:11.12 (Overall) Top Speed [km/h] (Section) 65.2 (1200m) Race State Finished



Ipswich QLD Professional

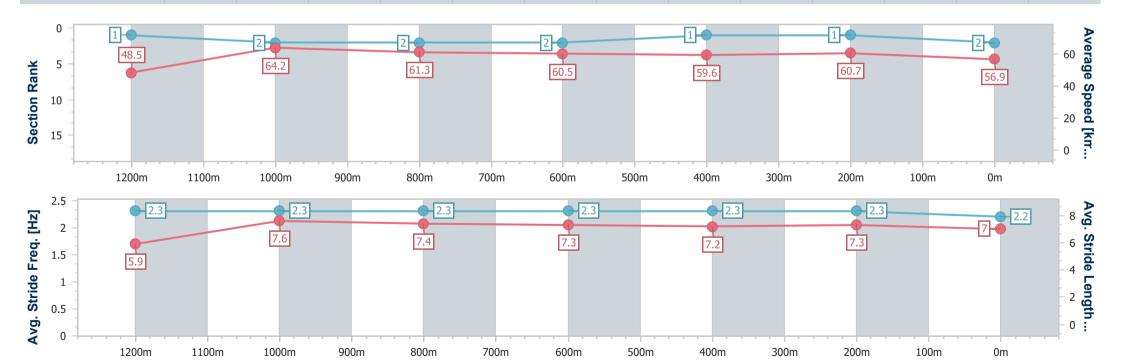
Race 8: IMPERIAL RACING BENCHMARK 62 Handicap - 1350m



30 May 2024 - 16:08

Track Rating: Soft 6, Weather: Fine, Rail Position: +9m Entire

Section	Overall	1200m	1000m	800m	600m	400m	200m
Section Times	1:22.54 [2] (0:11.12)	1:11.42 [1] (0:11.24)	1:00.18 [2] (0:11.75)	0:48.43 [2] (0:11.90)	0:36.53 [2] (0:12.04)	0:24.49 [1] (0:11.84)	0:12.65 [1] (0:12.65)
Average Speed [km/h]	48.5	64.2	61.3	60.5	59.6	60.7	56.9
Top Speed [km/h]	64.1	65.2	62.6	61.1	60.6	61.8	60.0
Avg. Dist. to Rail [m]	2.6	1.0	0.4	0.3	0.6	0.5	0.7
Avg. Stride Freq. [Hz]	2.3	2.3	2.3	2.3	2.3	2.3	2.2
Avg. Stride Length [m]	5.9	7.6	7.4	7.3	7.2	7.3	7.0



Report Created: Thu 30 May 2024 16:23 GMT+10

[] Ranking at each section and finish

-:--- No data available at this section





Horse/Jockey Name A Certain Maybe Final Rank 3 Fastest Section Time (Section) 0:11.08 (1200m) Top Speed [km/h] (Section) 66.9 (1200m) Race State Finished



Ipswich QLD Professional

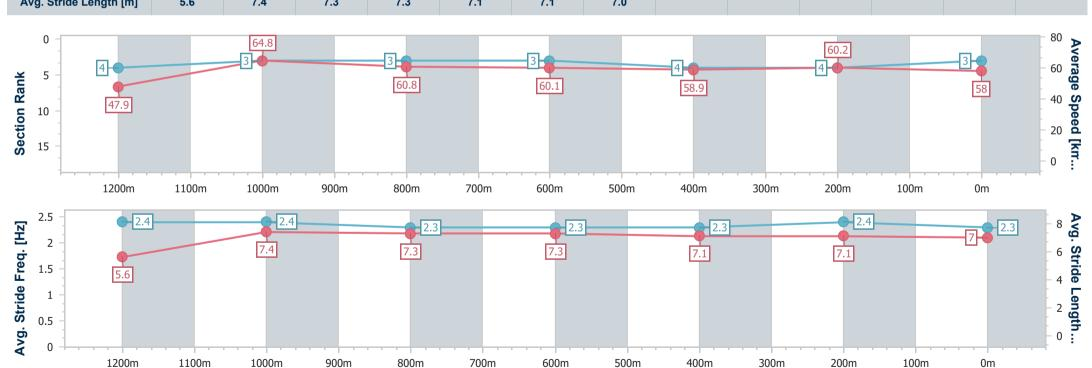
Race 8: IMPERIAL RACING BENCHMARK 62 Handicap - 1350m



30 May 2024 - 16:08

Track Rating: Soft 6, Weather: Fine, Rail Position: +9m Entire

Section	Overall	1200m	1000m	800m	600m	400m	200m
Section Times	1:22.65 [3] (0:11.33)	1:11.32 [4] (0:11.08)	1:00.24 [3] (0:11.82)	0:48.42 [3] (0:11.95)	0:36.47 [3] (0:12.11)	0:24.36 [4] (0:11.95)	0:12.41 [4] (0:12.41)
Average Speed [km/h]	47.9	64.8	60.8	60.1	58.9	60.2	58.0
Top Speed [km/h]	64.2	66.9	63.1	60.8	60.9	60.6	59.9
Avg. Dist. to Rail [m]	2.5	1.0	0.5	1.3	1.7	1.3	2.2
Avg. Stride Freq. [Hz]	2.4	2.4	2.3	2.3	2.3	2.4	2.3
Avg. Stride Length [m]	5.6	7.4	7.3	7.3	7.1	7.1	7.0



Report Created: Thu 30 May 2024 16:23 GMT+10

[] Ranking at each section and finish

-:--- No data available at this section





Horse/Jockey Name Stormtrooper Final Rank 4 Fastest Section Time (Section) 0:11.02 (1200m) Top Speed [km/h] (Section) 67.3 (1200m) Race State Finished



Ipswich QLD Professional

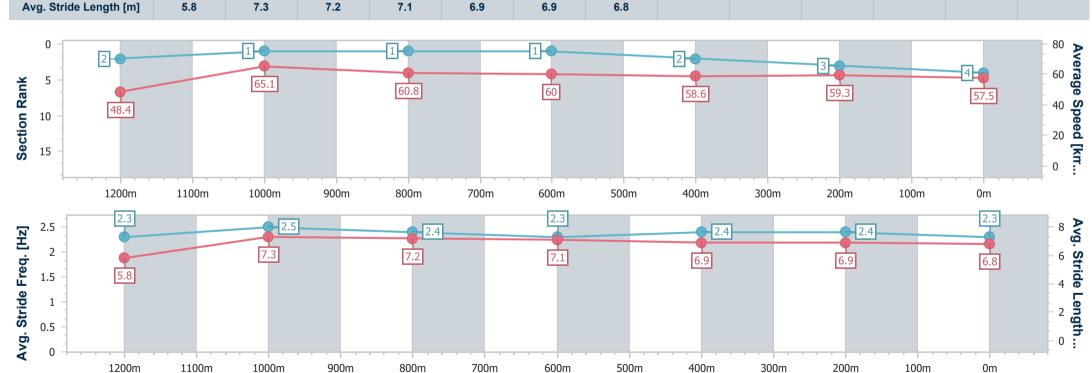
Race 8: IMPERIAL RACING BENCHMARK 62 Handicap - 1350m



30 May 2024 - 16:08

Track Rating: Soft 6, Weather: Fine, Rail Position: +9m Entire

Section	Overall	1200m	1000m	800m	600m	400m	200m
Section Times	1:22.68 [4] (0:11.15)	1:11.53 [2] (0:11.02)	1:00.51 [1] (0:11.80)	0:48.71 [1] (0:11.89)	0:36.82 [1] (0:12.22)	0:24.60 [2] (0:12.11)	0:12.49 [3] (0:12.49)
Average Speed [km/h]	48.4	65.1	60.8	60.0	58.6	59.3	57.5
Top Speed [km/h]	66.6	67.3	62.0	61.4	60.5	59.8	59.4
Avg. Dist. to Rail [m]	1.3	0.8	1.9	1.5	1.2	1.4	0.8
Avg. Stride Freq. [Hz]	2.3	2.5	2.4	2.3	2.4	2.4	2.3
Avg. Stride Length [m]	5.8	7.3	7.2	7.1	6.9	6.9	6.8



Report Created: Thu 30 May 2024 16:23 GMT+10

[] Ranking at each section and finish

-:--- No data available at this section

NA No data available



Page 8/15



Horse/Jockey Name Final Rank 5 Fastest Section Time (Section) Top Speed [km/h] (Section) Race State Better Yet 5 0:11.50 (1200m) Finished



Ipswich QLD Professional

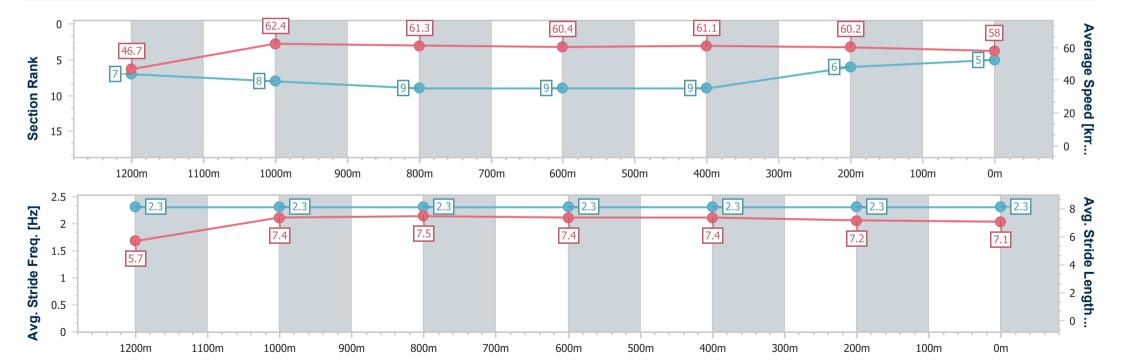
Race 8: IMPERIAL RACING BENCHMARK 62 Handicap - 1350m



30 May 2024 - 16:08

Track Rating: Soft 6, Weather: Fine, Rail Position: +9m Entire

Section	Overall	1200m	1000m	800m	600m	400m	200m
Section Times	1:22.95 [5] (0:11.62)	1:11.33 [7] (0:11.50)	0:59.83 [8] (0:11.78)	0:48.05 [9] (0:11.89)	0:36.16 [9] (0:11.79)	0:24.37 [9] (0:11.98)	0:12.39 [6] (0:12.39)
Average Speed [km/h]	46.7	62.4	61.3	60.4	61.1	60.2	58.0
Top Speed [km/h]	61.3	63.4	62.9	61.4	61.8	61.1	61.2
Avg. Dist. to Rail [m]	3.8	0.5	0.4	0.2	0.3	0.4	0.4
Avg. Stride Freq. [Hz]	2.3	2.3	2.3	2.3	2.3	2.3	2.3
Avg. Stride Length [m]	5.7	7.4	7.5	7.4	7.4	7.2	7.1



Report Created: Thu 30 May 2024 16:23 GMT+10

[] Ranking at each section and finish

-:--- No data available at this section

NA No data available



Page 9/15



Horse/Jockey Name The Maxinator Final Rank 6 Fastest Section Time (Section) Top Speed [km/h] (Section) Race State The Maxinator 6 63.2 (1200m) Finished



Ipswich QLD Professional

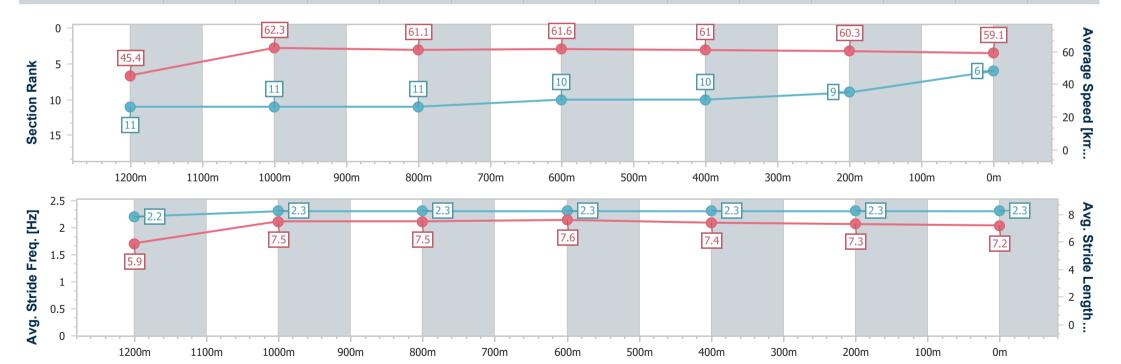
Race 8: IMPERIAL RACING BENCHMARK 62 Handicap - 1350m



30 May 2024 - 16:08

Track Rating: Soft 6, Weather: Fine, Rail Position: +9m Entire

Section	Overall	1200m	1000m	800m	600m	400m	200m
Section Times	1:22.96 [6] (0:11.94)	1:11.02 [11] (0:11.52)	0:59.50 [11] (0:11.74)	0:47.76 [11] (0:11.66)	0:36.10 [10] (0:11.85)	0:24.25 [10] (0:12.06)	0:12.19 [9] (0:12.19)
Average Speed [km/h]	45.4	62.3	61.1	61.6	61.0	60.3	59.1
Top Speed [km/h]	61.4	63.1	63.2	62.6	62.4	61.1	61.0
Avg. Dist. to Rail [m]	4.3	0.6	0.6	0.6	0.8	3.2	4.4
Avg. Stride Freq. [Hz]	2.2	2.3	2.3	2.3	2.3	2.3	2.3
Avg. Stride Length [m]	5.9	7.5	7.5	7.6	7.4	7.3	7.2



Report Created: Thu 30 May 2024 16:23 GMT+10

[] Ranking at each section and finish

-:--- No data available at this section

NA No data available



Page 10/15



Horse/Jockey Name Don Quixote Final Rank 7 Fastest Section Time (Section) 0:11.52 (1200m) Top Speed [km/h] (Section) 63.7 (1200m) Race State Finished



Ipswich QLD Professional

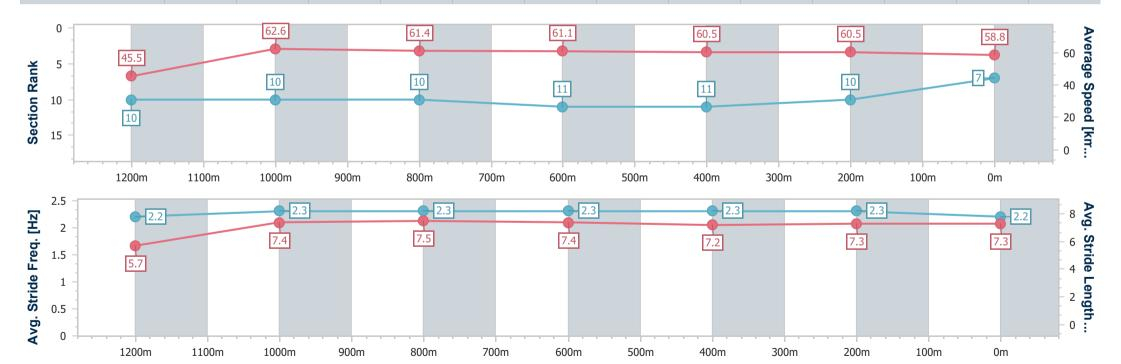
Race 8: IMPERIAL RACING BENCHMARK 62 Handicap - 1350m



30 May 2024 - 16:08

Track Rating: Soft 6, Weather: Fine, Rail Position: +9m Entire

Section	Overall	1200m	1000m	800m	600m	400m	200m
Section Times	1:23.01 [7] (0:11.88)	1:11.13 [10] (0:11.52)	0:59.61 [10] (0:11.75)	0:47.86 [10] (0:11.82)	0:36.04 [11] (0:11.89)	0:24.15 [11] (0:11.92)	0:12.23 [10] (0:12.23)
Average Speed [km/h]	45.5	62.6	61.4	61.1	60.5	60.5	58.8
Top Speed [km/h]	61.2	63.7	63.1	62.1	62.0	61.0	60.0
Avg. Dist. to Rail [m]	6.2	1.3	0.6	0.9	0.9	0.4	0.7
Avg. Stride Freq. [Hz]	2.2	2.3	2.3	2.3	2.3	2.3	2.2
Avg. Stride Length [m]	5.7	7.4	7.5	7.4	7.2	7.3	7.3



Report Created: Thu 30 May 2024 16:23 GMT+10

[] Ranking at each section and finish

-:--- No data available at this section





Horse/Jockey Name Enunciation Final Rank 8 Fastest Section Time (Section) 0:11.23 (1200m) Top Speed [km/h] (Section) 65.2 (1200m) Race State Finished



Ipswich QLD Professional

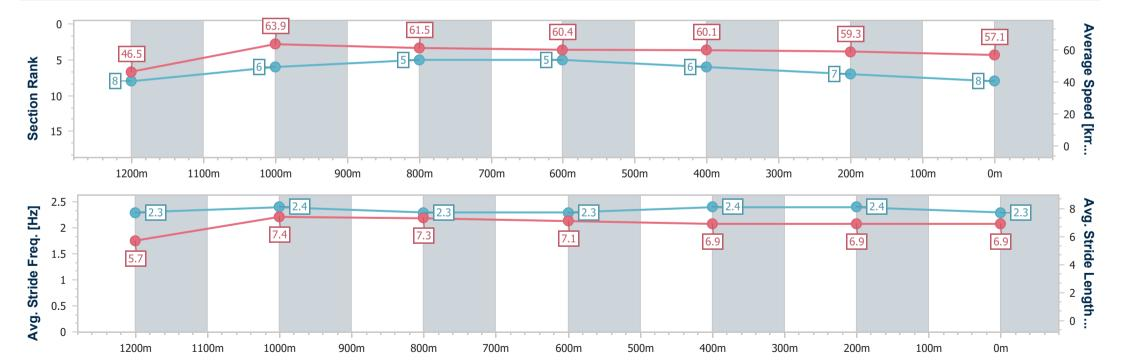
Race 8: IMPERIAL RACING BENCHMARK 62 Handicap - 1350m



30 May 2024 - 16:08

Track Rating: Soft 6, Weather: Fine, Rail Position: +9m Entire

Section	Overall	1200m	1000m	800m	600m	400m	200m
Section Times	1:23.19 [8] (0:11.64)	1:11.55 [8] (0:11.23)	1:00.32 [6] (0:11.69)	0:48.63 [5] (0:11.89)	0:36.74 [5] (0:11.94)	0:24.80 [6] (0:12.19)	0:12.61 [7] (0:12.61)
Average Speed [km/h]	46.5	63.9	61.5	60.4	60.1	59.3	57.1
Top Speed [km/h]	64.1	65.2	64.1	61.1	61.3	60.0	59.4
Avg. Dist. to Rail [m]	1.8	0.5	1.2	1.3	0.4	1.4	2.3
Avg. Stride Freq. [Hz]	2.3	2.4	2.3	2.3	2.4	2.4	2.3
Avg. Stride Length [m]	5.7	7.4	7.3	7.1	6.9	6.9	6.9



Report Created: Thu 30 May 2024 16:23 GMT+10

[] Ranking at each section and finish

-:--- No data available at this section





Horse/Jockey Name Rockin' Artie Final Rank 9 Fastest Section Time (Section) 0:11.32 (1200m) Top Speed [km/h] (Section) 65.4 (1200m) Race State Finished



Ipswich QLD Professional

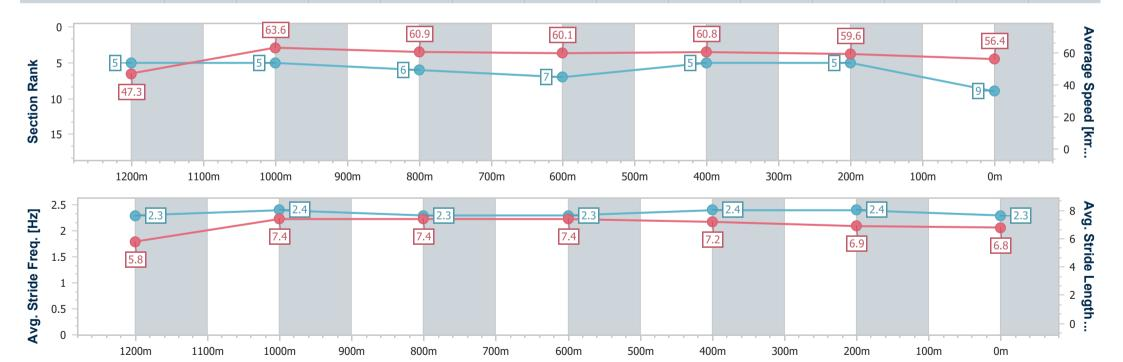
Race 8: IMPERIAL RACING BENCHMARK 62 Handicap - 1350m



30 May 2024 - 16:08

Track Rating: Soft 6, Weather: Fine, Rail Position: +9m Entire

Section	Overall	1200m	1000m	800m	600m	400m	200m
Section Times	1:23.30 [9] (0:11.40)	1:11.90 [5] (0:11.32)	1:00.58 [5] (0:11.85)	0:48.73 [6] (0:11.97)	0:36.76 [7] (0:11.82)	0:24.94 [5] (0:12.18)	0:12.76 [5] (0:12.76)
Average Speed [km/h]	47.3	63.6	60.9	60.1	60.8	59.6	56.4
Top Speed [km/h]	62.8	65.4	63.5	61.3	62.2	61.1	58.6
Avg. Dist. to Rail [m]	2.9	0.6	0.4	0.3	0.2	2.9	4.3
Avg. Stride Freq. [Hz]	2.3	2.4	2.3	2.3	2.4	2.4	2.3
Avg. Stride Length [m]	5.8	7.4	7.4	7.4	7.2	6.9	6.8



Report Created: Thu 30 May 2024 16:23 GMT+10

[] Ranking at each section and finish

-:--- No data available at this section





Horse/Jockey Name Divine Courage Final Rank 10 Fastest Section Time (Section) Top Speed [km/h] (Section) Race State Divine Courage 64.4 (1000m) Finished



Ipswich QLD Professional

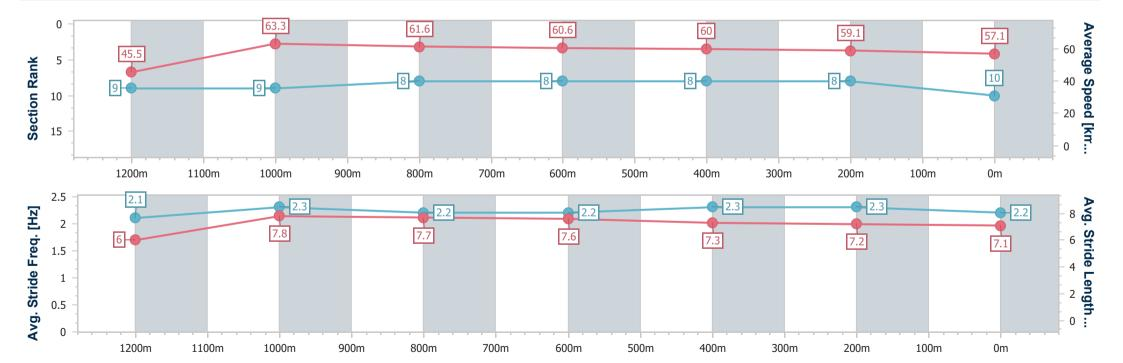
Race 8: IMPERIAL RACING BENCHMARK 62 Handicap - 1350m



30 May 2024 - 16:08

Track Rating: Soft 6, Weather: Fine, Rail Position: +9m Entire

Section	Overall	1200m	1000m	800m	600m	400m	200m
Section Times	1:23.34 [10] (0:11.86)	1:11.48 [9] (0:11.39)	1:00.09 [9] (0:11.62)	0:48.47 [8] (0:11.80)	0:36.67 [8] (0:11.90)	0:24.77 [8] (0:12.14)	0:12.63 [8] (0:12.63)
Average Speed [km/h]	45.5	63.3	61.6	60.6	60.0	59.1	57.1
Top Speed [km/h]	61.0	64.4	64.4	61.0	61.5	59.6	59.2
Avg. Dist. to Rail [m]	1.2	0.7	1.7	2.0	1.3	0.8	1.1
Avg. Stride Freq. [Hz]	2.1	2.3	2.2	2.2	2.3	2.3	2.2
Avg. Stride Length [m]	6.0	7.8	7.7	7.6	7.3	7.2	7.1



Report Created: Thu 30 May 2024 16:23 GMT+10

[] Ranking at each section and finish

-:--- No data available at this section

NA No data available



Page 14/15



Horse/Jockey Name Marcada Final Rank 11 Fastest Section Time (Section) 0:11.38 (1200m) Top Speed [km/h] (Section) 64.4 (1200m) Race State Finished



Ipswich QLD Professional

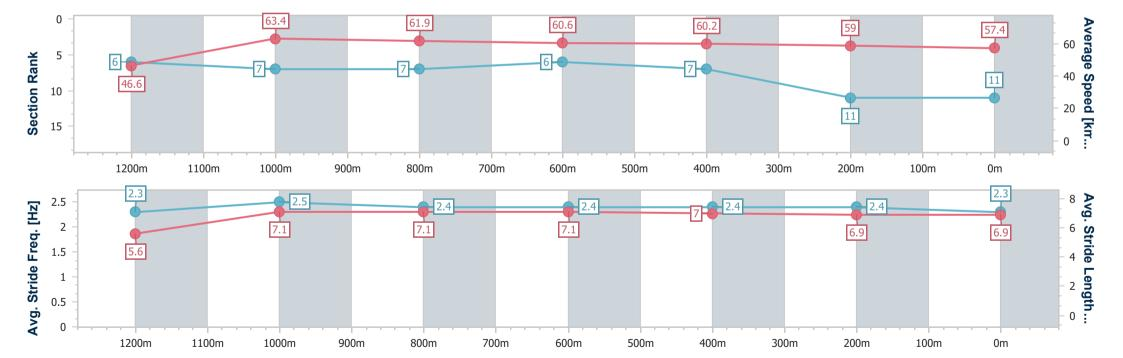
Race 8: IMPERIAL RACING BENCHMARK 62 Handicap - 1350m



30 May 2024 - 16:08

Track Rating: Soft 6, Weather: Fine, Rail Position: +9m Entire

Section	Overall	1200m	1000m	800m	600m	400m	200m
Section Times	1:23.37 [11] (0:11.58)	1:11.79 [6] (0:11.38)	1:00.41 [7] (0:11.65)	0:48.76 [7] (0:11.90)	0:36.86 [6] (0:12.01)	0:24.85 [7] (0:12.33)	0:12.52 [11] (0:12.52)
Average Speed [km/h]	46.6	63.4	61.9	60.6	60.2	59.0	57.4
Top Speed [km/h]	62.9	64.4	64.3	61.8	61.7	59.7	59.1
Avg. Dist. to Rail [m]	4.8	0.7	0.7	0.6	1.2	2.5	3.9
Avg. Stride Freq. [Hz]	2.3	2.5	2.4	2.4	2.4	2.4	2.3
Avg. Stride Length [m]	5.6	7.1	7.1	7.1	7.0	6.9	6.9



Report Created: Thu 30 May 2024 16:23 GMT+10

[] Ranking at each section and finish

-:--- No data available at this section

NA No data available



Page 15/15