

Race 6: Cairns Hardware BENCHMARK 55 Handicap - 1400m

01 June 2024 - 16:22



Track Rating: Heavy 10, Weather: Overcast, Rail Position: +1.5m 1000m-930m, +0m Remainder

Section Field		5				Overall 1:26.46 (0:13.93)	1200m 1:12.53 (0:10.66)	1000m 1:01.87 (0:11.29)	800m 0:50.58 (0:11.65)	600m 0:38.93 (0:12.44)	400m 0:26.49 (0:12.72)	Last 600m 0:38.93	
Rank	TAB	B Horse/Jockey	Barrier	Top Speed [km/h]	Fastest Section								Distance Travelled [m]
1	6	LADY OF FORTUNE	10	69.7	0:10.65	1:26.46 [1]	1:12.20 [6]	1:01.55 [8]	0:50.02 [8]	0:38.39 [6]	0:26.05 [5]	0:38.39	
		Tyler Leslight		Overall	1200m	(0:14.26)	(0:10.65)	(0:11.53)	(0:11.63)	(0:12.34)	(0:12.68)		
2	7	LORD POWER	4	69.9	0:10.35	1:26.53 [2]	1:12.09 [8]	1:01.74 [5]	0:50.65 [1]	0:38.87 [2]	0:26.56 [1]	0:38.87	-19
		s Jenna		Overall	1200m	(0:14.44)	(0:10.35)	(0:11.09)	(0:11.78)	(0:12.31)	(0:12.72)		
3	1	BURNS TO EMBRACE	1	70.8	0:10.53	1:26.91 [3]	1:12.75 [3]	1:02.22 [3]	0:50.71 [3]	0:39.07 [4]	0:26.87 [2]	0:39.07	-17
		Jason Taylor		Overall	1200m	(0:14.16)	(0:10.53)	(0:11.51)	(0:11.64)	(0:12.20)	(0:12.79)		
4	9	ACCTORIES	9	71.3	0:10.37	1:27.06 [4]	1:12.08 [9]	1:01.71 [9]	0:50.36 [9]	0:38.69 [9]	0:26.44 [7]	0:38.69	-10
		Gabrielle Semmens		1200m	1200m	(0:14.98)	(0:10.37)	(0:11.35)	(0:11.67)	(0:12.25)	(0:12.77)		
5	8	LITTLE RED PEPPER	2	69.7	0:10.63	1:27.55 [5]	1:13.45 [2]	1:02.82 [4]	0:51.15 [7]	0:39.35 [8]	0:26.89 [8]	0:39.35	-12
		Rebecca Wilson		Overall	1200m	(0:14.10)	(0:10.63)	(0:11.67)	(0:11.80)	(0:12.46)	(0:13.17)		
6	2	SPECIALTIE	7	70.1	0:10.53	1:27.58 [6]	1:13.25 [7]	1:02.72 [7]	0:51.33 [4]	0:39.79 [3]	0:27.37 [4]	0:39.79	-2
		Ashley Butler		1200m	1200m	(0:14.33)	(0:10.53)	(0:11.39)	(0:11.54)	(0:12.42)	(0:13.21)		
7	3	FERUS	8	70.2	0:10.39	1:27.75 [7]	1:13.53 [5]	1:03.14 [2]	0:51.77 [2]	0:40.22 [1]	0:27.57 [3]	0:40.22	-4
		Erin Molloy		Overall	1200m	(0:14.22)	(0:10.39)	(0:11.37)	(0:11.55)	(0:12.65)	(0:13.33)		
8	4	BORLOTTI BEANS	3	70.1	0:10.61	1:27.81 [8]	1:13.61 [4]	1:03.00 [6]	0:51.47 [6]	0:39.74 [5]	0:27.23 [6]	0:39.74	-13
		Masayuki Abe		1200m	1200m	(0:14.20)	(0:10.61)	(0:11.53)	(0:11.73)	(0:12.51)	(0:13.03)		
9	10	MISHANI MENACE	6	69.7	0:10.66	1:27.89 [9]	1:13.96 [1]	1:03.30 [1]	0:51.62 [5]	0:39.76 [7]	0:27.05 [9]	0:39.76	-5
		Zac Sprie		1200m	1200m	(0:13.93)	(0:10.66)	(0:11.68)	(0:11.86)	(0:12.71)	(0:13.20)		

Scratched: Lucky Jim (#5)

Report Created: Sat 1 June 2024 16:37 GMT+10 (Note: Timing is based on position data)

[] Ranking at each section and finish .:-..- No data available at this section

NA No data available

SCN Saddle cloth number
DNF Did not finish
DNT Did not track





Race 6: Cairns Hardware BENCHMARK 55 Handicap - 1400m

01 June 2024 - 16:22



Track Rating: Heavy 10, Weather: Overcast, Rail Position: +1.5m 1000m-930m, +0m Remainder

Section	200m	Last 600m
Field Times	0:13.77 (0:13.77)	0:38.93
	(0.13.77)	

						(0:13.77)				
Rank	TAB	Horse/Jockey	Barrier	Top Speed [km/h]	Fastest Section		Margin			Distance Travelled [m]
1	6	LADY OF FORTUNE	10	69.7	0:10.65	0:13.37 [3]	1:26.46		0:38.39	
		Tyler Leslight		Overall	1200m	(0:13.37)				
2	7	LORD POWER	4	69.9	0:10.35	0:13.84 [1]	0.41L		0:38.87	-19
		s Jenna		Overall	1200m	(0:13.84)				
3	1	BURNS TO EMBRACE	1	70.8	0:10.53	0:14.08 [2]	2.62L		0:39.07	-17
		Jason Taylor		Overall	1200m	(0:14.08)				
4	9	ACCTORIES	9	71.3	0:10.37	0:13.67 [4]	3.52L		0:38.69	-10
		Gabrielle Semmens		1200m	1200m	(0:13.67)				
5	8	LITTLE RED PEPPER	2	69.7	0:10.63	0:13.72 [8]	6.37L		0:39.35	-12
		Rebecca Wilson		Overall	1200m	(0:13.72)				
6	2	SPECIALTIE	7	70.1	0:10.53	0:14.16 [5]	6.55L		0:39.79	-2
		Ashley Butler		1200m	1200m	(0:14.16)				
7	3	FERUS	8	70.2	0:10.39	0:14.24 [6]	7.55L		0:40.22	-4
		Erin Molloy		Overall	1200m	(0:14.24)				
8	4	BORLOTTI BEANS	3	70.1	0:10.61	0:14.20 [7]	7.93L		0:39.74	-13
		Masayuki Abe		1200m	1200m	(0:14.20)				
9	10	MISHANI MENACE	6	69.7	0:10.66	0:13.85 [9]	8.43L		0:39.76	-5
		Zac Sprie		1200m	1200m	(0:13.85)				

Scratched: Lucky Jim (#5)

[]

Report Created: Sat 1 June 2024 16:37 GMT+10 (Note: Timing is based on position data)

Ranking at each section and finish No data available at this section

NA No data available

SCN Saddle cloth number
DNF Did not finish
DNT Did not track





Horse/Jockey Name	Lady Of Fortune
Final Rank	1
Fastest Section Time (Section)	0:10.65 (1200m)
Top Speed [km/h] (Section)	69.7 (Overall)
Race State	Finished



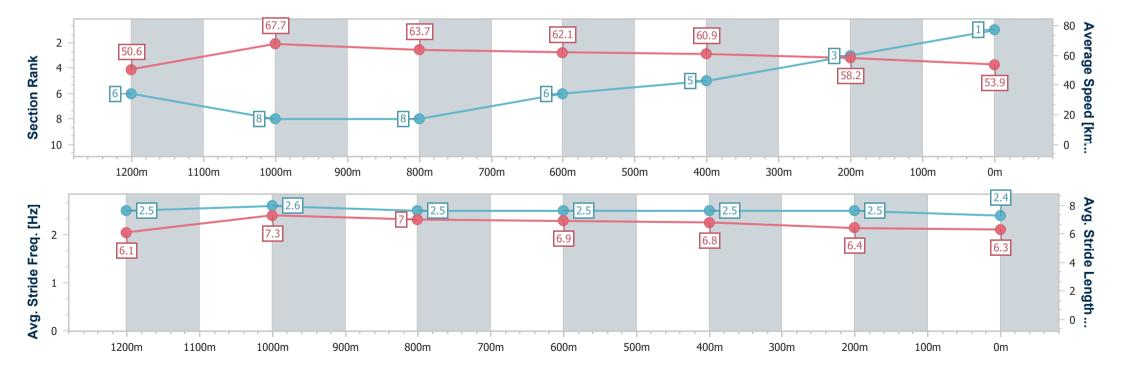
Race 6: Cairns Hardware BENCHMARK 55 Handicap - 1400m



01 June 2024 - 16:22

Track Rating: Heavy 10, Weather: Overcast, Rail Position: +1.5m 1000m-930m, +0m Remainder

Section	Overall	1200m	1000m	800m	600m	400m	200m	
Section Times	1:26.46 [1] (0:14.26)	1:12.20 [6] (0:10.65)	1:01.55 [8] (0:11.53)	0:50.02 [8] (0:11.63)	0:38.39 [6] (0:12.34)	0:26.05 [5] (0:12.68)	0:13.37 [3] (0:13.37)	
Average Speed [km/h]	50.6	67.7	63.7	62.1	60.9	58.2	53.9	
Top Speed [km/h]	69.7	69.2	66.6	63.5	62.4	60.1	57.1	
Avg. Dist. to Rail [m]	4.7	1.0	4.4	7.8	7.1	10.4	9.8	
Avg. Stride Freq. [Hz]	2.5	2.6	2.5	2.5	2.5	2.5	2.4	
Avg. Stride Length [m]	6.1	7.3	7.0	6.9	6.8	6.4	6.3	



Report Created: Sat 1 June 2024 16:37 GMT+10

[] Ranking at each section and finish

-:--- No data available at this section

NA No data available





Horse/Jockey Name	Lord Power
Final Rank	2
Fastest Section Time (Section)	0:10.35 (1200m)
Top Speed [km/h] (Section)	69.9 (Overall)
Race State	Finished



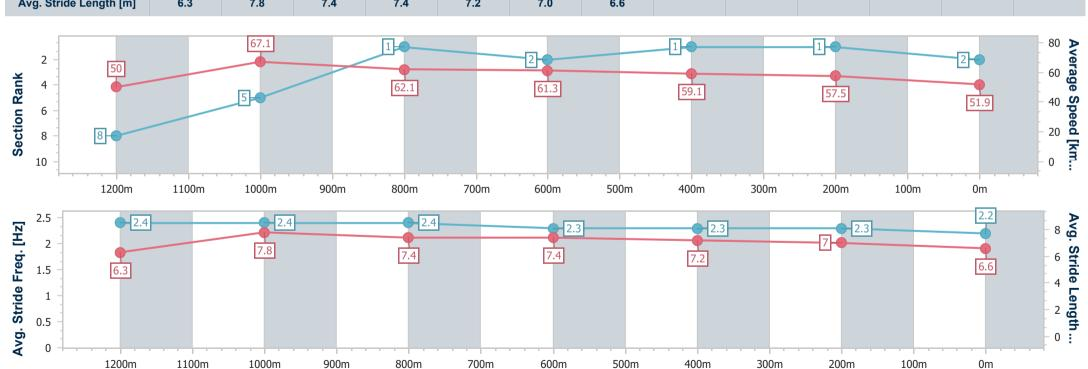
Race 6: Cairns Hardware BENCHMARK 55 Handicap - 1400m



01 June 2024 - 16:22

Track Rating: Heavy 10, Weather: Overcast, Rail Position: +1.5m 1000m-930m, +0m Remainder

Section	Overall	1200m	1000m	800m	600m	400m	200m	
Section Times	1:26.53 [2] (0:14.44)	1:12.09 [8] (0:10.35)	1:01.74 [5] (0:11.09)	0:50.65 [1] (0:11.78)	0:38.87 [2] (0:12.31)	0:26.56 [1] (0:12.72)	0:13.84 [1] (0:13.84)	
Average Speed [km/h]	50.0	67.1	62.1	61.3	59.1	57.5	51.9	
Top Speed [km/h]	69.9	69.4	64.7	62.0	60.7	58.8	55.0	
Avg. Dist. to Rail [m]	4.7	7.4	5.9	0.2	1.8	6.3	6.3	
Avg. Stride Freq. [Hz]	2.4	2.4	2.4	2.3	2.3	2.3	2.2	
Avg. Stride Length [m]	6.3	7.8	7.4	7.4	7.2	7.0	6.6	



Report Created: Sat 1 June 2024 16:37 GMT+10

[] Ranking at each section and finish

-:--- No data available at this section

NA No data available



Page 4/11



Horse/Jockey Name	Burns To Embrace
Final Rank	3
Fastest Section Time (Section)	0:10.53 (1200m)
Top Speed [km/h] (Section)	70.8 (Overall)
Race State	Finished



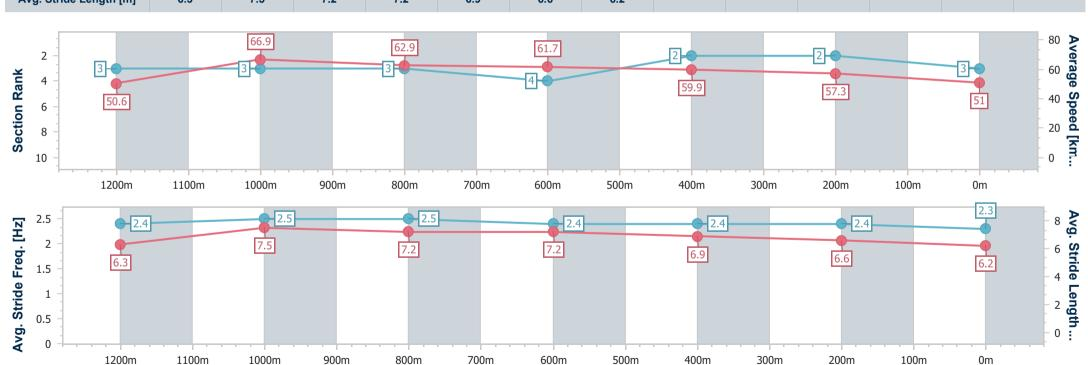
Race 6: Cairns Hardware BENCHMARK 55 Handicap - 1400m



01 June 2024 - 16:22

Track Rating: Heavy 10, Weather: Overcast, Rail Position: +1.5m 1000m-930m, +0m Remainder

Section	Overall	1200m	1000m	800m	600m	400m	200m	
Section Times	1:26.91 [3] (0:14.16)	1:12.75 [3] (0:10.53)	1:02.22 [3] (0:11.51)	0:50.71 [3] (0:11.64)	0:39.07 [4] (0:12.20)	0:26.87 [2] (0:12.79)	0:14.08 [2] (0:14.08)	
Average Speed [km/h]	50.6	66.9	62.9	61.7	59.9	57.3	51.0	
Top Speed [km/h]	70.8	70.2	65.1	63.5	61.8	58.9	54.6	
Avg. Dist. to Rail [m]	7.6	6.6	1.7	2.3	1.9	7.0	7.3	
Avg. Stride Freq. [Hz]	2.4	2.5	2.5	2.4	2.4	2.4	2.3	
Avg. Stride Length [m]	6.3	7.5	7.2	7.2	6.9	6.6	6.2	



Report Created: Sat 1 June 2024 16:37 GMT+10

[] Ranking at each section and finish

-:--- No data available at this section

NA No data available



Page 5/11



Horse/Jockey Name	Acctories
Final Rank	4
Fastest Section Time (Section)	0:10.37 (1200m)
Top Speed [km/h] (Section)	71.3 (1200m)
Race State	Finished



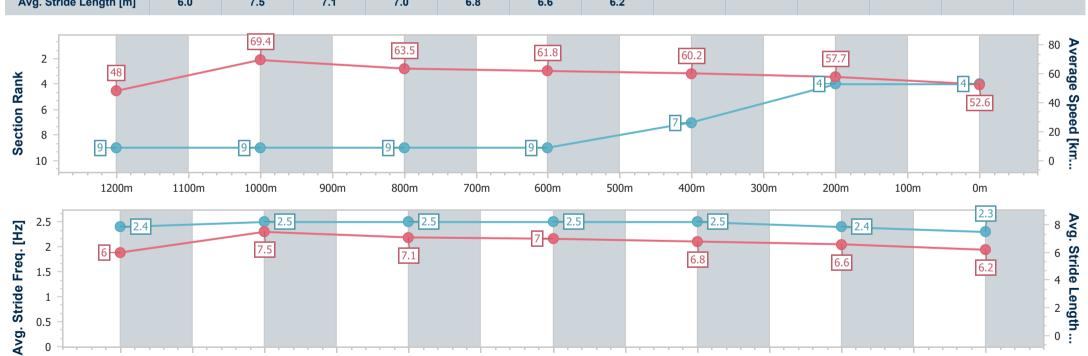
Race 6: Cairns Hardware BENCHMARK 55 Handicap - 1400m



01 June 2024 - 16:22

Track Rating: Heavy 10, Weather: Overcast, Rail Position: +1.5m 1000m-930m, +0m Remainder

Section	Overall	1200m	1000m	800m	600m	400m	200m
Section Times	1:27.06 [4] (0:14.98)	1:12.08 [9] (0:10.37)	1:01.71 [9] (0:11.35)	0:50.36 [9] (0:11.67)	0:38.69 [9] (0:12.25)	0:26.44 [7] (0:12.77)	0:13.67 [4] (0:13.67)
Average Speed [km/h]	48.0	69.4	63.5	61.8	60.2	57.7	52.6
Top Speed [km/h]	68.7	71.3	67.7	63.0	62.6	58.7	54.3
Avg. Dist. to Rail [m]	4.7	2.2	1.9	5.5	4.1	8.3	8.2
Avg. Stride Freq. [Hz]	2.4	2.5	2.5	2.5	2.5	2.4	2.3
Avg. Stride Length [m]	6.0	7.5	7.1	7.0	6.8	6.6	6.2



600m

500m

400m

300m

200m

Report Created: Sat 1 June 2024 16:37 GMT+10

1100m

1000m

900m

800m

700m

[] Ranking at each section and finish

-:--- No data available at this section

1200m

NA No data available



0m

100m



Horse/Jockey Name	Little Red Pepper
Final Rank	5
Fastest Section Time (Section)	0:10.63 (1200m)
Top Speed [km/h] (Section)	69.7 (Overall)
Race State	Finished



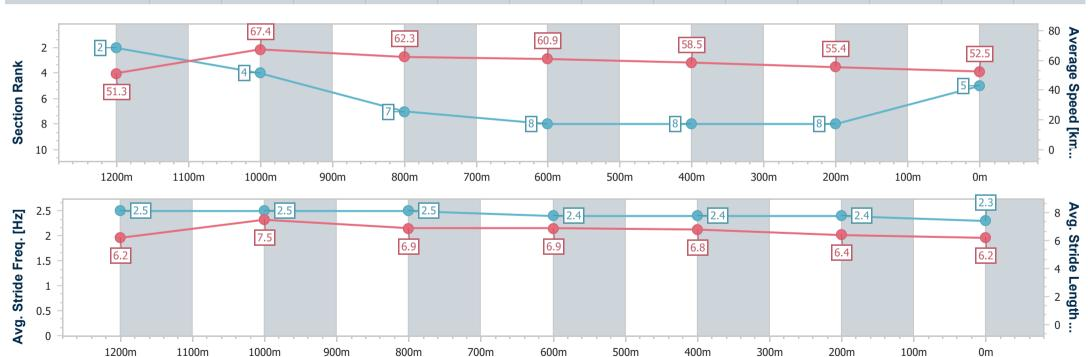
Race 6: Cairns Hardware BENCHMARK 55 Handicap - 1400m



01 June 2024 - 16:22

Track Rating: Heavy 10, Weather: Overcast, Rail Position: +1.5m 1000m-930m, +0m Remainder

Section	Overall	1200m	1000m	800m	600m	400m	200m
Section Times	1:27.55 [5] (0:14.10)	1:13.45 [2] (0:10.63)	1:02.82 [4] (0:11.67)	0:51.15 [7] (0:11.80)	0:39.35 [8] (0:12.46)	0:26.89 [8] (0:13.17)	0:13.72 [8] (0:13.72)
Average Speed [km/h]	51.3	67.4	62.3	60.9	58.5	55.4	52.5
Top Speed [km/h]	69.7	69.0	66.5	63.3	60.8	57.2	54.0
Avg. Dist. to Rail [m]	1.4	0.9	2.3	3.3	1.6	7.1	11.4
Avg. Stride Freq. [Hz]	2.5	2.5	2.5	2.4	2.4	2.4	2.3
Avg. Stride Length [m]	6.2	7.5	6.9	6.9	6.8	6.4	6.2



Report Created: Sat 1 June 2024 16:37 GMT+10

[] Ranking at each section and finish

-:--- No data available at this section

NA No data available



Page 7/11



Horse/Jockey Name	Specialtie
Final Rank	6
Fastest Section Time (Section)	0:10.53 (1200m)
Top Speed [km/h] (Section)	70.1 (1200m)
Race State	Finished



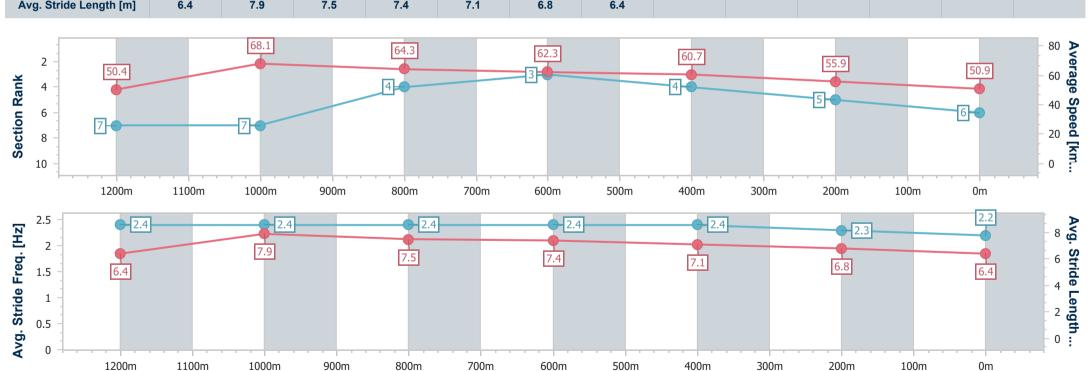
Race 6: Cairns Hardware BENCHMARK 55 Handicap - 1400m



01 June 2024 - 16:22

Track Rating: Heavy 10, Weather: Overcast, Rail Position: +1.5m 1000m-930m, +0m Remainder

Section	Overall	1200m	1000m	800m	600m	400m	200m	
Section Times	1:27.58 [6] (0:14.33)	1:13.25 [7] (0:10.53)	1:02.72 [7] (0:11.39)	0:51.33 [4] (0:11.54)	0:39.79 [3] (0:12.42)	0:27.37 [4] (0:13.21)	0:14.16 [5] (0:14.16)	
Average Speed [km/h]	50.4	68.1	64.3	62.3	60.7	55.9	50.9	
Top Speed [km/h]	69.8	70.1	66.6	63.7	61.9	59.4	54.2	
Avg. Dist. to Rail [m]	3.5	1.0	2.9	7.1	7.8	8.6	8.2	
Avg. Stride Freq. [Hz]	2.4	2.4	2.4	2.4	2.4	2.3	2.2	
Avg. Stride Length [m]	6.4	7.9	7.5	7.4	7.1	6.8	6.4	



Report Created: Sat 1 June 2024 16:37 GMT+10

[] Ranking at each section and finish

-:--- No data available at this section

NA No data available



Page 8/11



Horse/Jockey Name	Ferus
Final Rank	7
Fastest Section Time (Section)	0:10.39 (1200m)
Top Speed [km/h] (Section)	70.2 (Overall)
Race State	Finished



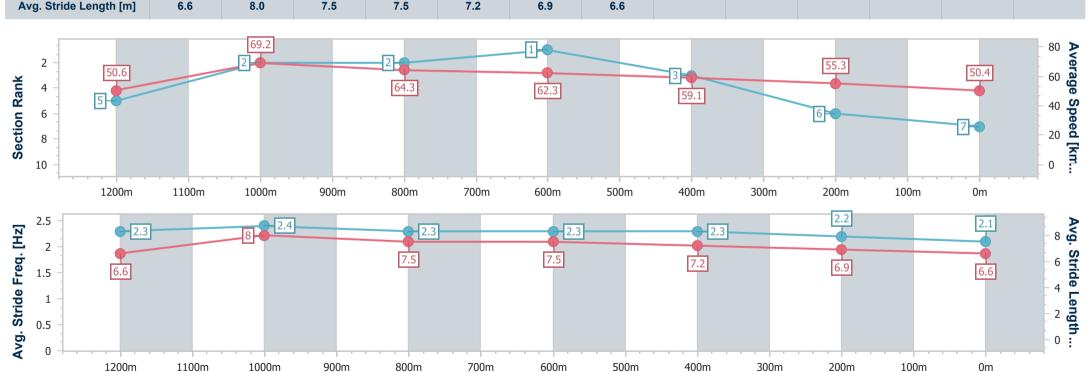
Race 6: Cairns Hardware BENCHMARK 55 Handicap - 1400m



01 June 2024 - 16:22

Track Rating: Heavy 10, Weather: Overcast, Rail Position: +1.5m 1000m-930m, +0m Remainder

Section	Overall	1200m	1000m	800m	600m	400m	200m
Section Times	1:27.75 [7] (0:14.22)	1:13.53 [5] (0:10.39)	1:03.14 [2] (0:11.37)	0:51.77 [2] (0:11.55)	0:40.22 [1] (0:12.65)	0:27.57 [3] (0:13.33)	0:14.24 [6] (0:14.24)
Average Speed [km/h]	50.6	69.2	64.3	62.3	59.1	55.3	50.4
Top Speed [km/h]	70.2	70.1	66.4	64.2	60.7	57.6	52.8
Avg. Dist. to Rail [m]	3.1	1.3	3.3	6.7	6.3	7.7	7.1
Avg. Stride Freq. [Hz]	2.3	2.4	2.3	2.3	2.3	2.2	2.1
Avg. Stride Length [m]	6.6	8.0	7.5	7.5	7.2	6.9	6.6



Report Created: Sat 1 June 2024 16:37 GMT+10

[] Ranking at each section and finish

-:--- No data available at this section

NA No data available



Page 9/11



Horse/Jockey Name	Borlotti Beans
Final Rank	8
Fastest Section Time (Section)	0:10.61 (1200m)
Top Speed [km/h] (Section)	70.1 (1200m)
Race State	Finished



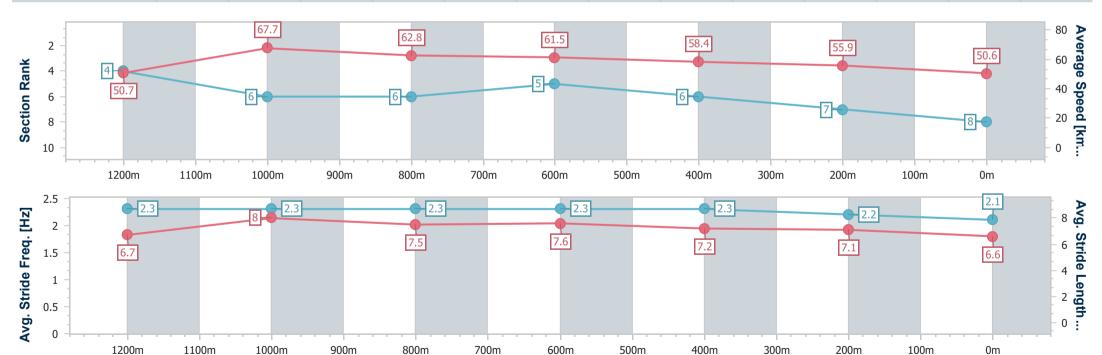
Race 6: Cairns Hardware BENCHMARK 55 Handicap - 1400m



01 June 2024 - 16:22

Track Rating: Heavy 10, Weather: Overcast, Rail Position: +1.5m 1000m-930m, +0m Remainder

Section	Overall	1200m	1000m	800m	600m	400m	200m
Occion	Overan	1200111	1000111	000111	000111	400111	200111
Section Times	1:27.81 [8] (0:14.20)	1:13.61 [4] (0:10.61)	1:03.00 [6] (0:11.53)	0:51.47 [6] (0:11.73)	0:39.74 [5] (0:12.51)	0:27.23 [6] (0:13.03)	0:14.20 [7] (0:14.20)
Average Speed [km/h]	50.7	67.7	62.8	61.5	58.4	55.9	50.6
Top Speed [km/h]	69.2	70.1	65.3	62.5	60.6	58.3	54.2
Avg. Dist. to Rail [m]	2.1	1.1	1.9	2.8	2.6	5.3	6.5
Avg. Stride Freq. [Hz]	2.3	2.3	2.3	2.3	2.3	2.2	2.1
Avg. Stride Length [m]	6.7	8.0	7.5	7.6	7.2	7.1	6.6



Report Created: Sat 1 June 2024 16:37 GMT+10

[] Ranking at each section and finish

-:--- No data available at this section

NA No data available



Page 10/11



Horse/Jockey Name	Mishani Menace
Final Rank	9
Fastest Section Time (Section)	0:10.66 (1200m)
Top Speed [km/h] (Section)	69.7 (1200m)
Race State	Finished



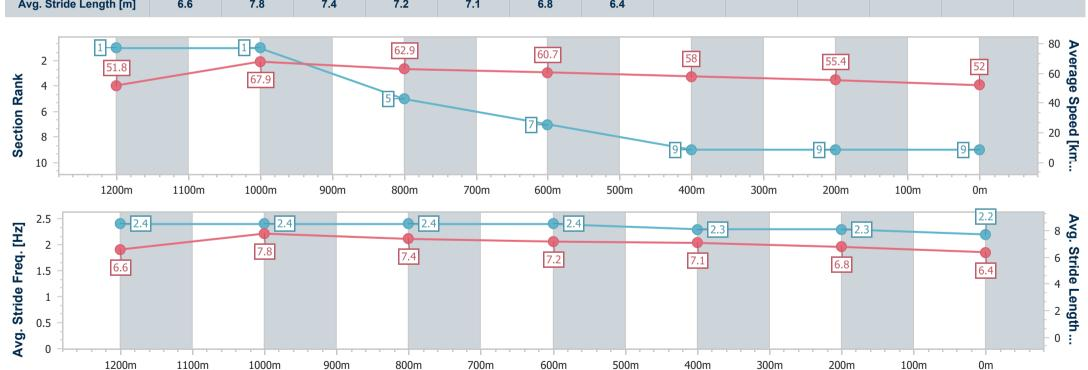
Race 6: Cairns Hardware BENCHMARK 55 Handicap - 1400m



01 June 2024 - 16:22

Track Rating: Heavy 10, Weather: Overcast, Rail Position: +1.5m 1000m-930m, +0m Remainder

Section	Overall	1200m	1000m	800m	600m	400m	200m
Section Times	1:27.89 [9] (0:13.93)	1:13.96 [1] (0:10.66)	1:03.30 [1] (0:11.68)	0:51.62 [5] (0:11.86)	0:39.76 [7] (0:12.71)	0:27.05 [9] (0:13.20)	0:13.85 [9] (0:13.85)
Average Speed [km/h]	51.8	67.9	62.9	60.7	58.0	55.4	52.0
Top Speed [km/h]	69.3	69.7	66.6	62.2	60.1	57.2	54.3
Avg. Dist. to Rail [m]	5.1	2.1	4.1	6.1	4.0	4.3	2.4
Avg. Stride Freq. [Hz]	2.4	2.4	2.4	2.4	2.3	2.3	2.2
Avg. Stride Length [m]	6.6	7.8	7.4	7.2	7.1	6.8	6.4



Report Created: Sat 1 June 2024 16:37 GMT+10

[] Ranking at each section and finish

-:--- No data available at this section

NA No data available



Page 11/11