

Ipswich QLD Professional

Race 4: SEVEN NEWS QTIS Three-Year-Old Maiden Handicap - 1350m



07 June 2024 - 13:42

Track Rating: Soft 5, Weather: Fine, Rail Position: +10.5m Entire

Rate Rate Fase Rate	Section Field		s				Overall 1:22.54 (0:11.48)	1200m 1:11.06 (0:10.80)	1000m 1:00.26 (0:11.59)	800m 0:48.67 (0:12.25)	600m 0:36.42 (0:12.30)	400m 0:24.12 (0:12.14)	Last 600m 0:36.42	
Damien Thornton 1200m 1200m (0:11.89) (0:11.34) (0:11.67) (0:12.10) (0:11.77) (0:11.79)	Rank	TAB	3 Horse/Jockey	Barrier										
2 1 VICTORY COMMAND	1	7	MISS MIRIAM	7	64.1	0:11.34	1:22.54 [1]	1:10.65 [7]	0:59.31 [8]	0:47.64 [8]	0:35.54 [8]	0:23.77 [6]	0:35.54	
Robbie Dolan			Damien Thornton		1200m	1200m	(0:11.89)	(0:11.34)	(0:11.67)	(0:12.10)	(0:11.77)	(0:11.79)		
3 2 GOING DUTCH James Orman 1200m 12	2	1	VICTORY COMMAND	9	66.2	0:11.08	1:22.76 [2]	1:10.63 [8]	0:59.55 [7]	0:48.02 [7]	0:35.93 [6]	0:24.06 [4]	0:35.93	-7
James Orman 1200m 1200m 1200m (0:11.48) (0:10.85) (0:11.54) (0:12.26) (0:12.29) (0:12.26)			Robbie Dolan		Overall	1200m	(0:12.13)	(0:11.08)	(0:11.53)	(0:12.09)	(0:11.87)	(0:12.08)		
4 8 CRYPTIC SOUND Cejay Graham 1200m 1200m 1200m (0:11.55) (0:11.08) (0:11.72) (0:12.26) (0:12.23) (0:12.27) 5 5 BEAN SHAMELESS 4 65.8 0:11.13 1:23.98 [5] 1:12.19 [6] 1:01.06 [6] 0:49.34 [6] 0:37.11 [7] 0:25.03 [7] 0:37.11 -2 Brendan Ward 1200m 1200m 1200m (0:11.79) (0:11.13) (0:11.72) (0:12.23) (0:12.23) (0:12.08) (0:12.31) (0:12.31) 6 6 INTEGRITY LANE 10 68.7 0:10.76 1:24.39 [6] 1:12.87 [2] 1:02.11 [1] 0:50.50 [2] 0:38.27 [1] 0:25.96 [2] 0:38.27 [1] Samantha Collett 1200m 1200m (0:11.52) (0:10.76) (0:11.54) (0:11.74) (0:11.74) (0:12.23) (0:12.23) (0:12.31) (0:12.71) 7 10 THE QUICKENING 5 67.4 0:10.94 1:25.86 [7] 1:14.34 [3] 1:03.40 [3] 0:51.66 [4] 0:39.49 [4] 0:26.88 [8] 0:39.49 +0 Bailey Wheeler 1200m 1200m (0:11.52) (0:10.94) (0:11.74) (0:11.74) (0:12.17) (0:12.21) (0:12.22) (0:12.28) 9 9 THE GARF 6 64.3 0:11.25 1:27.04 [9] 1:14.78 [9] 1:03.53 [9] 0:52.06 [9] 0:39.96 [9] 0:27.38 [9] 0:39.96 -5	3	2	GOING DUTCH	1	67.5	0:10.85	1:23.47 [3]	1:11.99 [1]	1:01.14 [2]	0:49.60 [1]	0:37.34 [2]	0:25.05 [1]	0:37.34	-6
Cejay Graham 1200m 1200m (0:11.55) (0:11.08) (0:11.72) (0:12.26) (0:12.13) (0:12.27) 5 5 BEAN SHAMELESS 4 65.8 0:11.13 1:23.98 [5] 1:12.19 [6] 1:01.06 [6] 0:49.34 [6] 0:37.11 [7] 0:25.03 [7] 0:37.11 -2 Brendan Ward 1200m 1200m (0:11.79) (0:11.13) (0:11.72) (0:12.23) (0:12.08) (0:12.31) 6 6 INTEGRITY LANE Samantha Collett 10 68.7 0:10.76 1:24.39 [6] 1:12.87 [2] 1:02.11 [1] 0:50.50 [2] 0:38.27 [1] 0:25.96 [2] 0:38.27 -1 5 67.4 0:10.94 (0:11.52) (0:10.76) (0:11.61) (0:12.23) (0:12.31) (0:12.71) 7 10 THE QUICKENING 5 67.4 0:10.94 1:25.86 [7] 1:14.34 [3] 1:03.40 [3] 0:51.66 [4] 0:39.49 [4] 0:26.88 [8] 0:39.49 +0 8 3 IT IS WHAT IT IS 2 66.9 0:10.94<			James Orman		1200m	1200m	(0:11.48)	(0:10.85)	(0:11.54)	(0:12.26)	(0:12.29)	(0:12.26)		
5 5 BEAN SHAMELESS 4 65.8 0:11.13 1:23.98 [5] 1:12.19 [6] 1:01.06 [6] 0:49.34 [6] 0:37.11 [7] 0:25.03 [7] 0:37.11 -2 Brendan Ward 1200m 1200m (0:11.79) (0:11.13) (0:11.72) (0:12.23) (0:12.08) (0:12.08) (0:12.31) 6 6 INTEGRITY LANE 10 68.7 0:10.76 1:24.39 [6] 1:12.87 [2] 1:02.11 [1] 0:50.50 [2] 0:38.27 [1] 0:25.96 [2] 0:38.27 -1 Samantha Collett 1200m 1200m (0:11.52) (0:10.76) (0:11.61) (0:12.23) (0:12.31) (0:12.71) 7 10 THE QUICKENING 5 67.4 0:10.94 1:25.86 [7] 1:14.34 [3] 1:03.40 [3] 0:51.66 [4] 0:39.49 [4] 0:26.88 [8] 0:39.49 +0 Bailey Wheeler 1200m 1200m (0:11.52) (0:10.94) (0:11.74) (0:12.17) (0:12.61) (0:13.11) 8 3 IT IS WHAT IT IS 2 66.9 0:10.94 1:26.47 [8] 1:14.72 [5] 1:03.78 [5] 0:52.29 [3] 0:40.10 [3] 0:27.88 [3] 0:40.10 -5 Kyle Wilson-Taylor 1200m 1200m (0:11.75) (0:10.94) (0:11.49) (0:12.19) (0:12.22) (0:12.98) 9 9 THE GARF 6 64.3 0:11.25 1:27.04 [9] 1:14.78 [9] 1:03.53 [9] 0:52.06 [9] 0:39.96 [9] 0:27.38 [9] 0:39.96 -5	4	8	CRYPTIC SOUND	3	66.4	0:11.08	1:23.70 [4]	1:12.15 [4]	1:01.07 [4]	0:49.35 [5]	0:37.09 [5]	0:24.96 [5]	0:37.09	+3
Brendan Ward 1200m 1200m (0:11.79) (0:11.13) (0:11.72) (0:12.23) (0:12.08) (0:12.31) 6 6 INTEGRITY LANE 10 68.7 0:10.76 1:24.39 [6] 1:12.87 [2] 1:02.11 [1] 0:50.50 [2] 0:38.27 [1] 0:25.96 [2] 0:38.27 -1 Samantha Collett 1200m 1200m (0:11.52) (0:10.76) (0:11.61) (0:12.23) (0:12.31) (0:12.71) 7 10 THE QUICKENING 5 67.4 0:10.94 1:25.86 [7] 1:14.34 [3] 1:03.40 [3] 0:51.66 [4] 0:39.49 [4] 0:26.88 [8] 0:39.49 +0 Bailey Wheeler 1200m 1200m (0:11.52) (0:10.94) (0:11.74) (0:12.17) (0:12.61) (0:13.11) 8 3 IT IS WHAT IT IS 2 66.9 0:10.94 1:26.47 [8] 1:14.72 [5] 1:03.78 [5] 0:52.29 [3] 0:40.10 [3] 0:27.88 [3] 0:40.10 -5 Kyle Wilson-Taylor 1200m 1200m (0:11.75) (0:10.94) (0:11.49) (0:12.19) (0:12.22) (0:12.98) 9 9 THE GARF 6 64.3 0:11.25 1:27.04 [9] 1:14.78 [9] 1:03.53 [9] 0:52.06 [9] 0:39.96 [9] 0:27.38 [9] 0:39.96 -5			Cejay Graham		1200m	1200m	(0:11.55)	(0:11.08)	(0:11.72)	(0:12.26)	(0:12.13)	(0:12.27)		
6 6 INTEGRITY LANE Samantha Collett 1200m	5	5	BEAN SHAMELESS	4	65.8	0:11.13	1:23.98 [5]	1:12.19 [6]	1:01.06 [6]	0:49.34 [6]	0:37.11 [7]	0:25.03 [7]	0:37.11	-2
Samantha Collett 1200m 1200m (0:11.52) (0:10.76) (0:11.61) (0:12.23) (0:12.31) (0:12.71) 7 10 THE QUICKENING 5 67.4 0:10.94 1:25.86 [7] 1:14.34 [3] 1:03.40 [3] 0:51.66 [4] 0:39.49 [4] 0:26.88 [8] 0:39.49 +0 Bailey Wheeler 1200m 1200m (0:11.52) (0:10.94) (0:11.74) (0:12.17) (0:12.61) (0:13.11) 8 3 IT IS WHAT IT IS 2 66.9 0:10.94 1:26.47 [8] 1:14.72 [5] 1:03.78 [5] 0:52.29 [3] 0:40.10 [3] 0:27.88 [3] 0:40.10 -5 Kyle Wilson-Taylor 1200m 1200m (0:11.75) (0:10.94) (0:11.49) (0:12.19) (0:12.22) (0:12.98) 9 9 THE GARF 6 64.3 0:11.25 1:27.04 [9] 1:14.78 [9] 1:03.53 [9] 0:52.06 [9] 0:39.96 [9] 0:27.38 [9] 0:39.96 -5			Brendan Ward		1200m	1200m	(0:11.79)	(0:11.13)	(0:11.72)	(0:12.23)	(0:12.08)	(0:12.31)		
7 10 THE QUICKENING 5 67.4 0:10.94 1:25.86 [7] 1:14.34 [3] 1:03.40 [3] 0:51.66 [4] 0:39.49 [4] 0:26.88 [8] 0:39.49 +0 Bailey Wheeler 1200m 1200m (0:11.52) (0:10.94) (0:11.74) (0:12.17) (0:12.61) (0:13.11) 8 3 IT IS WHAT IT IS 2 66.9 0:10.94 1:26.47 [8] 1:14.72 [5] 1:03.78 [5] 0:52.29 [3] 0:40.10 [3] 0:27.88 [3] 0:40.10 -5 Kyle Wilson-Taylor 1200m 1200m (0:11.75) (0:10.94) (0:11.49) (0:12.19) (0:12.22) (0:12.98) 9 9 THE GARF 6 64.3 0:11.25 1:27.04 [9] 1:14.78 [9] 1:03.53 [9] 0:52.06 [9] 0:39.96 [9] 0:27.38 [9] 0:39.96 -5	6	6	INTEGRITY LANE	10	68.7	0:10.76	1:24.39 [6]	1:12.87 [2]	1:02.11 [1]	0:50.50 [2]	0:38.27 [1]	0:25.96 [2]	0:38.27	-1
Bailey Wheeler 1200m 1200m (0:11.52) (0:10.94) (0:11.74) (0:12.17) (0:12.61) (0:13.11) 8 3 IT IS WHAT IT IS 2 66.9 0:10.94 1:26.47 [8] 1:14.72 [5] 1:03.78 [5] 0:52.29 [3] 0:40.10 [3] 0:27.88 [3] 0:40.10 -5 Kyle Wilson-Taylor 1200m 1200m (0:11.75) (0:10.94) (0:11.49) (0:12.19) (0:12.22) (0:12.98) 9 9 THE GARF 6 64.3 0:11.25 1:27.04 [9] 1:14.78 [9] 1:03.53 [9] 0:52.06 [9] 0:39.96 [9] 0:27.38 [9] 0:39.96 -5			Samantha Collett		1200m	1200m	(0:11.52)	(0:10.76)	(0:11.61)	(0:12.23)	(0:12.31)	(0:12.71)		
8 3 IT IS WHAT IT IS 2 66.9 0:10.94 1:26.47 [8] 1:14.72 [5] 1:03.78 [5] 0:52.29 [3] 0:40.10 [3] 0:27.88 [3] 0:40.10 -5 Kyle Wilson-Taylor 1200m 1200m (0:11.75) (0:10.94) (0:11.49) (0:12.19) (0:12.22) (0:12.98) 9 9 THE GARF 6 64.3 0:11.25 1:27.04 [9] 1:14.78 [9] 1:03.53 [9] 0:52.06 [9] 0:39.96 [9] 0:27.38 [9] 0:39.96 -5	7	10	THE QUICKENING	5	67.4	0:10.94	1:25.86 [7]	1:14.34 [3]	1:03.40 [3]	0:51.66 [4]	0:39.49 [4]	0:26.88 [8]	0:39.49	+0
Kyle Wilson-Taylor 1200m 1200m (0:11.75) (0:10.94) (0:11.49) (0:12.19) (0:12.22) (0:12.98) 9 9 THE GARF 6 64.3 0:11.25 1:27.04 [9] 1:14.78 [9] 1:03.53 [9] 0:52.06 [9] 0:39.96 [9] 0:27.38 [9] 0:39.96 -5			Bailey Wheeler		1200m	1200m	(0:11.52)	(0:10.94)	(0:11.74)	(0:12.17)	(0:12.61)	(0:13.11)		
9 9 THE GARF 6 64.3 0:11.25 1:27.04 [9] 1:14.78 [9] 0:52.06 [9] 0:39.96 [9] 0:27.38 [9] 0:39.96 -5	8	3	IT IS WHAT IT IS	2	66.9	0:10.94	1:26.47 [8]	1:14.72 [5]	1:03.78 [5]	0:52.29 [3]	0:40.10 [3]	0:27.88 [3]	0:40.10	-5
			Kyle Wilson-Taylor		1200m	1200m	(0:11.75)	(0:10.94)	(0:11.49)	(0:12.19)	(0:12.22)	(0:12.98)		
Nozi Tomizawa 1200m 1200m (0:12.26) (0:11.25) (0:11.47) (0:12.10) (0:12.58) (0:13.78)	9	9	THE GARF	6	64.3	0:11.25	1:27.04 [9]	1:14.78 [9]	1:03.53 [9]	0:52.06 [9]	0:39.96 [9]	0:27.38 [9]	0:39.96	-5
			Nozi Tomizawa		1200m	1200m	(0:12.26)	(0:11.25)	(0:11.47)	(0:12.10)	(0:12.58)	(0:13.78)		

Scratched: Cyberwars (#11), Neo Diamond (#4)

Report Created: Fri 7 June 2024 13:56 GMT+10

Ranking at each section and finish

No data available at this section

NA No data available

[]

SCN Saddle cloth number
DNF Did not finish

(Note: Timing is based on position data)

DNF Did not finishDNT Did not track





Ipswich QLD Professional

Race 4: SEVEN NEWS QTIS Three-Year-Old Maiden Handicap - 1350m



07 June 2024 - 13:42

Track Rating: Soft 5, Weather: Fine, Rail Position: +10.5m Entire

Section Field		s				200m 0:11.98 (0:11.98)			Last 600r 0:36.42	n
Rank	TAE	3 Horse/Jockey	Barrier	Top Speed [km/h]	Fastest Section		Margin			Distance Travelled [m]
1	7	MISS MIRIAM	7	64.1	0:11.34	0:11.98 [1]	1:22.54		0:35.54	
		Damien Thornton		1200m	1200m	(0:11.98)				
2	1	VICTORY COMMAND	9	66.2	0:11.08	0:11.98 [3]	1.27L		0:35.93	-7
		Robbie Dolan		Overall	1200m	(0:11.98)				
3	2	GOING DUTCH	1	67.5	0:10.85	0:12.79 [2]	5.45L		0:37.34	-6
		James Orman		1200m	1200m	(0:12.79)				
4	8	CRYPTIC SOUND	3	66.4	0:11.08	0:12.69 [4]	6.81L		0:37.09	+3
		Cejay Graham		1200m	1200m	(0:12.69)				
5	5	BEAN SHAMELESS	4	65.8	0:11.13	0:12.72 [6]	8.47L		0:37.11	-2
		Brendan Ward		1200m	1200m	(0:12.72)				
6	6	INTEGRITY LANE	10	68.7	0:10.76	0:13.25 [5]	10.87L		0:38.27	-1
		Samantha Collett		1200m	1200m	(0:13.25)				
7	10	THE QUICKENING	5	67.4	0:10.94	0:13.77 [8]	19.53L		0:39.49	+0
		Bailey Wheeler		1200m	1200m	(0:13.77)				
8	3	IT IS WHAT IT IS	2	66.9	0:10.94	0:14.90 [7]	23.13L		0:40.10	-5
		Kyle Wilson-Taylor		1200m	1200m	(0:14.90)				
9	9	THE GARF	6	64.3	0:11.25	0:13.60 [9]	26.46L		0:39.96	-5
		Nozi Tomizawa		1200m	1200m	(0:13.60)				

Scratched: Cyberwars (#11), Neo Diamond (#4)

Report Created: Fri 7 June 2024 13:56 GMT+10

Ranking at each section and finish No data available at this section

NA No data available

[]

SCN Saddle cloth number
DNF Did not finish
DNT Did not track

(Note: Timing is based on position data)





Horse/Jockey Name	Miss Miriam
Final Rank	1
Fastest Section Time (Section)	0:11.34 (1200m)
Top Speed [km/h] (Section)	64.1 (1200m)
Race State	Finished



Ipswich QLD Professional

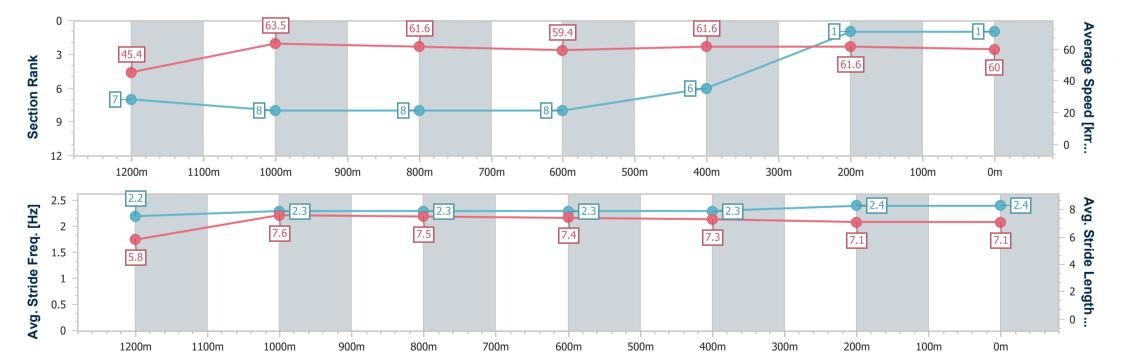
Race 4: SEVEN NEWS QTIS Three-Year-Old Maiden Handicap - 1350m



07 June 2024 - 13:42

Track Rating: Soft 5, Weather: Fine, Rail Position: +10.5m Entire

Section	Overall	1200m	1000m	800m	600m	400m	200m	
Section Times	1:22.54 [1] (0:11.89)	1:10.65 [7] (0:11.34)	0:59.31 [8] (0:11.67)	0:47.64 [8] (0:12.10)	0:35.54 [8] (0:11.77)	0:23.77 [6] (0:11.79)	0:11.98 [1] (0:11.98)	
Average Speed [km/h]	45.4	63.5	61.6	59.4	61.6	61.6	60.0	
Top Speed [km/h]	63.3	64.1	64.1	62.1	62.7	62.2	61.9	
Avg. Dist. to Rail [m]	3.4	0.7	0.5	0.7	1.1	2.0	1.0	
Avg. Stride Freq. [Hz]	2.2	2.3	2.3	2.3	2.3	2.4	2.4	
Avg. Stride Length [m]	5.8	7.6	7.5	7.4	7.3	7.1	7.1	



Report Created: Fri 7 June 2024 13:56 GMT+10

[] Ranking at each section and finish

-:--- No data available at this section

NA No data available



Page 3/11



Horse/Jockey Name Victory Command Final Rank 2 Fastest Section Time (Section) Top Speed [km/h] (Section) Race State Victory Command 6.2 (Overall) Finished



Ipswich QLD Professional

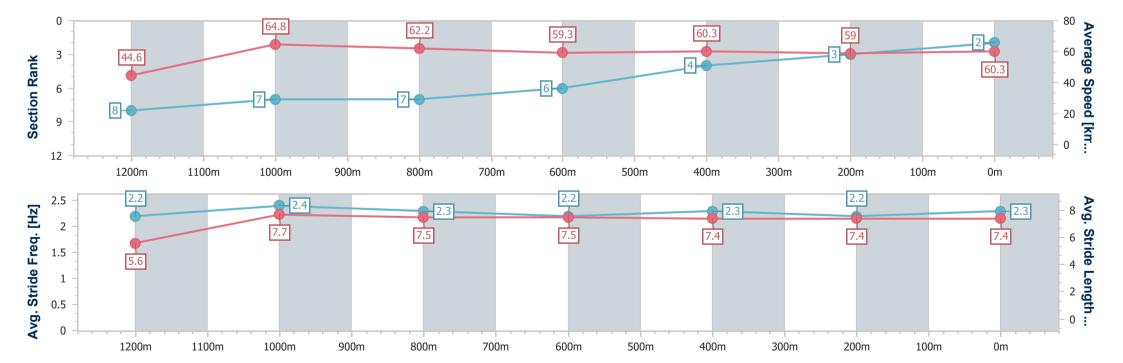
Race 4: SEVEN NEWS QTIS Three-Year-Old Maiden Handicap - 1350m



07 June 2024 - 13:42

Track Rating: Soft 5, Weather: Fine, Rail Position: +10.5m Entire

Section	Overall	1200m	1000m	800m	600m	400m	200m	
Section Times	1:22.76 [2] (0:12.13)	1:10.63 [8] (0:11.08)	0:59.55 [7] (0:11.53)	0:48.02 [7] (0:12.09)	0:35.93 [6] (0:11.87)	0:24.06 [4] (0:12.08)	0:11.98 [3] (0:11.98)	
Average Speed [km/h]	44.6	64.8	62.2	59.3	60.3	59.0	60.3	
Top Speed [km/h]	66.2	66.0	64.1	60.5	61.6	60.1	61.4	
Avg. Dist. to Rail [m]	3.2	1.1	1.0	1.5	1.4	1.7	1.2	
Avg. Stride Freq. [Hz]	2.2	2.4	2.3	2.2	2.3	2.2	2.3	
Avg. Stride Length [m]	5.6	7.7	7.5	7.5	7.4	7.4	7.4	



Report Created: Fri 7 June 2024 13:56 GMT+10

[] Ranking at each section and finish

-:--- No data available at this section





Horse/Jockey Name Going Dutch Final Rank 3 Fastest Section Time (Section) Top Speed [km/h] (Section) Race State Going Dutch 67.5 (1200m) Finished



Ipswich QLD Professional

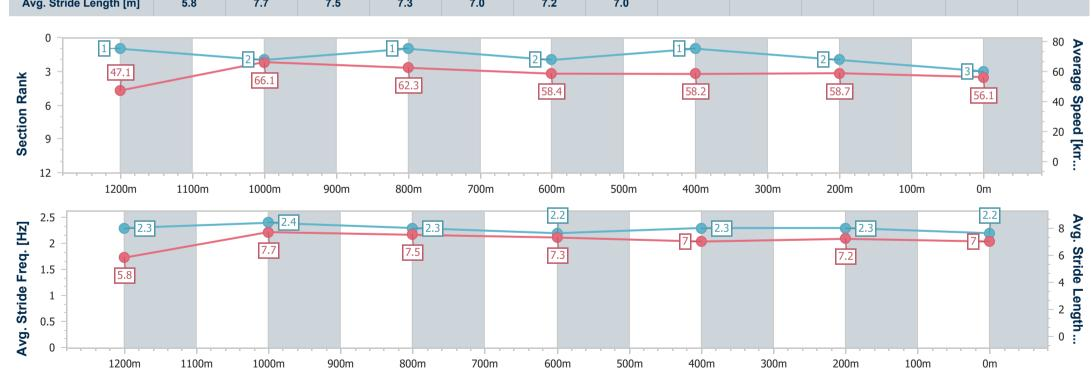
Race 4: SEVEN NEWS QTIS Three-Year-Old Maiden Handicap - 1350m



07 June 2024 - 13:42

Track Rating: Soft 5, Weather: Fine, Rail Position: +10.5m Entire

Section	Overall	1200m	1000m	800m	600m	400m	200m
Section Times	1:23.47 [3] (0:11.48)	1:11.99 [1] (0:10.85)	1:01.14 [2] (0:11.54)	0:49.60 [1] (0:12.26)	0:37.34 [2] (0:12.29)	0:25.05 [1] (0:12.26)	0:12.79 [2] (0:12.79)
Average Speed [km/h]	47.1	66.1	62.3	58.4	58.2	58.7	56.1
Top Speed [km/h]	65.0	67.5	65.9	60.4	59.7	59.8	58.0
Avg. Dist. to Rail [m]	3.3	2.1	1.1	1.1	0.9	1.1	1.5
Avg. Stride Freq. [Hz]	2.3	2.4	2.3	2.2	2.3	2.3	2.2
Avg. Stride Length [m]	5.8	7.7	7.5	7.3	7.0	7.2	7.0



Report Created: Fri 7 June 2024 13:56 GMT+10

[] Ranking at each section and finish

-:--- No data available at this section





Horse/Jockey Name Cryptic Sound Final Rank 4 Fastest Section Time (Section) 0:11.08 (1200m) Top Speed [km/h] (Section) 66.4 (1200m) Race State Finished



Ipswich QLD Professional

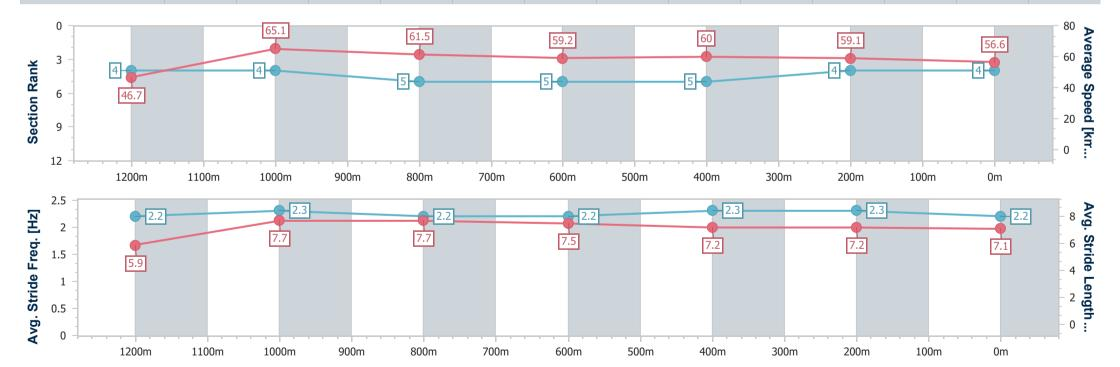
Race 4: SEVEN NEWS QTIS Three-Year-Old Maiden Handicap - 1350m



07 June 2024 - 13:42

Track Rating: Soft 5, Weather: Fine, Rail Position: +10.5m Entire

Section	Overall	1200m	1000m	800m	600m	400m	200m
Section Times	1:23.70 [4] (0:11.55)	1:12.15 [4] (0:11.08)	1:01.07 [4] (0:11.72)	0:49.35 [5] (0:12.26)	0:37.09 [5] (0:12.13)	0:24.96 [5] (0:12.27)	0:12.69 [4] (0:12.69)
Average Speed [km/h]	46.7	65.1	61.5	59.2	60.0	59.1	56.6
Top Speed [km/h]	65.1	66.4	63.8	60.1	61.2	60.1	57.5
Avg. Dist. to Rail [m]	1.9	0.8	1.0	1.1	2.7	1.4	1.2
Avg. Stride Freq. [Hz]	2.2	2.3	2.2	2.2	2.3	2.3	2.2
Avg. Stride Length [m]	5.9	7.7	7.7	7.5	7.2	7.2	7.1



Report Created: Fri 7 June 2024 13:56 GMT+10

[] Ranking at each section and finish

-:--- No data available at this section

NA No data available



Page 6/11



Horse/Jockey Name Bean Shameless Final Rank 5 Fastest Section Time (Section) Top Speed [km/h] (Section) Race State Bean Shameless 5 6:1200m) Finished



Ipswich QLD Professional

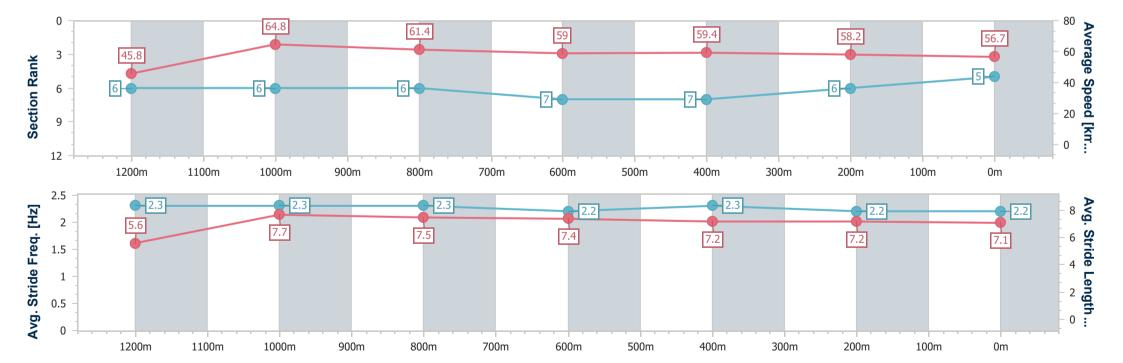
Race 4: SEVEN NEWS QTIS Three-Year-Old Maiden Handicap - 1350m



07 June 2024 - 13:42

Track Rating: Soft 5, Weather: Fine, Rail Position: +10.5m Entire

Section	Overall	1200m	1000m	800m	600m	400m	200m
Section Times	1:23.98 [5] (0:11.79)	1:12.19 [6] (0:11.13)	1:01.06 [6] (0:11.72)	0:49.34 [6] (0:12.23)	0:37.11 [7] (0:12.08)	0:25.03 [7] (0:12.31)	0:12.72 [6] (0:12.72)
Average Speed [km/h]	45.8	64.8	61.4	59.0	59.4	58.2	56.7
Top Speed [km/h]	65.0	65.8	63.9	60.3	60.0	59.0	57.5
Avg. Dist. to Rail [m]	1.8	0.5	0.5	0.3	0.9	1.7	2.0
Avg. Stride Freq. [Hz]	2.3	2.3	2.3	2.2	2.3	2.2	2.2
Avg. Stride Length [m]	5.6	7.7	7.5	7.4	7.2	7.2	7.1



Report Created: Fri 7 June 2024 13:56 GMT+10

[] Ranking at each section and finish

-:--- No data available at this section

NA No data available



Page 7/11



Horse/Jockey Name Integrity Lane Final Rank 6 Fastest Section Time (Section) 0:10.76 (1200m) Top Speed [km/h] (Section) 68.7 (1200m) Race State Finished



Ipswich QLD Professional

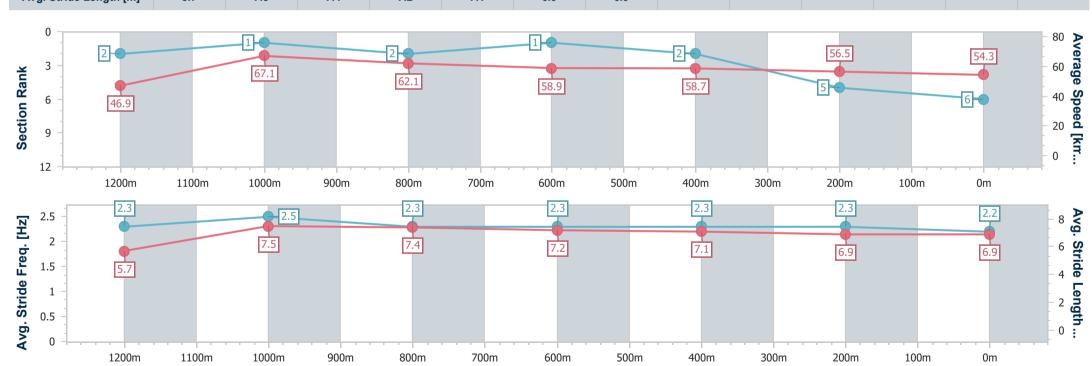
Race 4: SEVEN NEWS QTIS Three-Year-Old Maiden Handicap - 1350m



07 June 2024 - 13:42

Track Rating: Soft 5, Weather: Fine, Rail Position: +10.5m Entire

Section	Overall	1200m	1000m	800m	600m	400m	200m
Section Times	1:24.39 [6] (0:11.52)	1:12.87 [2] (0:10.76)	1:02.11 [1] (0:11.61)	0:50.50 [2] (0:12.23)	0:38.27 [1] (0:12.31)	0:25.96 [2] (0:12.71)	0:13.25 [5] (0:13.25)
Average Speed [km/h]	46.9	67.1	62.1	58.9	58.7	56.5	54.3
Top Speed [km/h]	66.4	68.7	64.9	59.8	59.7	57.6	55.3
Avg. Dist. to Rail [m]	4.4	2.1	1.2	0.4	0.5	0.7	0.6
Avg. Stride Freq. [Hz]	2.3	2.5	2.3	2.3	2.3	2.3	2.2
Avg. Stride Length [m]	5.7	7.5	7.4	7.2	7.1	6.9	6.9



Report Created: Fri 7 June 2024 13:56 GMT+10

[] Ranking at each section and finish

-:--- No data available at this section





Horse/Jockey Name The Quickening Final Rank 7 Fastest Section Time (Section) Top Speed [km/h] (Section) Race State The Quickening 7 67.4 (1200m) Finished



Ipswich QLD Professional

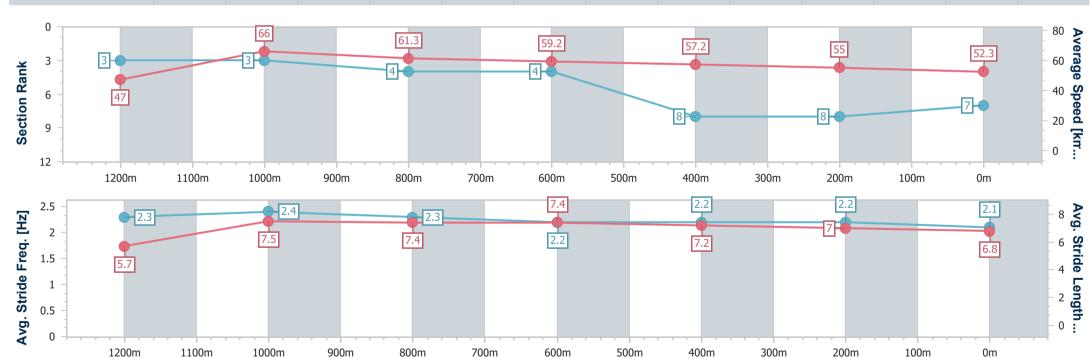
Race 4: SEVEN NEWS QTIS Three-Year-Old Maiden Handicap - 1350m



07 June 2024 - 13:42

Track Rating: Soft 5, Weather: Fine, Rail Position: +10.5m Entire

Section	Overall	1200m	1000m	800m	600m	400m	200m
Section Times	1:25.86 [7] (0:11.52)	1:14.34 [3] (0:10.94)	1:03.40 [3] (0:11.74)	0:51.66 [4] (0:12.17)	0:39.49 [4] (0:12.61)	0:26.88 [8] (0:13.11)	0:13.77 [8] (0:13.77)
Average Speed [km/h]	47.0	66.0	61.3	59.2	57.2	55.0	52.3
Top Speed [km/h]	65.8	67.4	63.7	60.3	58.9	56.1	54.9
Avg. Dist. to Rail [m]	2.0	1.4	1.2	0.2	0.5	1.1	1.3
Avg. Stride Freq. [Hz]	2.3	2.4	2.3	2.2	2.2	2.2	2.1
Avg. Stride Length [m]	5.7	7.5	7.4	7.4	7.2	7.0	6.8



Report Created: Fri 7 June 2024 13:56 GMT+10

[] Ranking at each section and finish

-:--- No data available at this section





Horse/Jockey Name It Is What It Is Final Rank 8 Fastest Section Time (Section) Top Speed [km/h] (Section) Race State It Is What It Is 0:10.94 (1200m) Finished



Ipswich QLD Professional

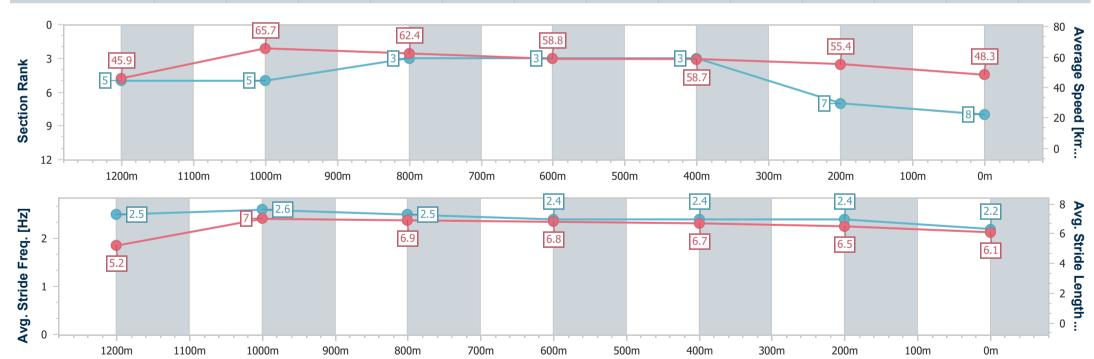
Race 4: SEVEN NEWS QTIS Three-Year-Old Maiden Handicap - 1350m



07 June 2024 - 13:42

Track Rating: Soft 5, Weather: Fine, Rail Position: +10.5m Entire

Saction	Overall	1200m	1000m	800m	600m	400m	200m
Section	Overall	1200M	1000m	ouum	600M	400m	200m
Section Times	1:26.47 [8] (0:11.75)	1:14.72 [5] (0:10.94)	1:03.78 [5] (0:11.49)	0:52.29 [3] (0:12.19)	0:40.10 [3] (0:12.22)	0:27.88 [3] (0:12.98)	0:14.90 [7] (0:14.90)
Average Speed [km/h]	45.9	65.7	62.4	58.8	58.7	55.4	48.3
Top Speed [km/h]	65.8	66.9	65.3	60.5	59.7	57.6	53.5
Avg. Dist. to Rail [m]	2.7	1.5	1.3	1.6	0.6	0.4	1.3
Avg. Stride Freq. [Hz]	2.5	2.6	2.5	2.4	2.4	2.4	2.2
Avg. Stride Length [m]	5.2	7.0	6.9	6.8	6.7	6.5	6.1



Report Created: Fri 7 June 2024 13:56 GMT+10

[] Ranking at each section and finish

-:--- No data available at this section





Horse/Jockey Name The Garf Final Rank 9 Fastest Section Time (Section) Top Speed [km/h] (Section) Race State The Garf 64.3 (1200m) Finished



Ipswich QLD Professional

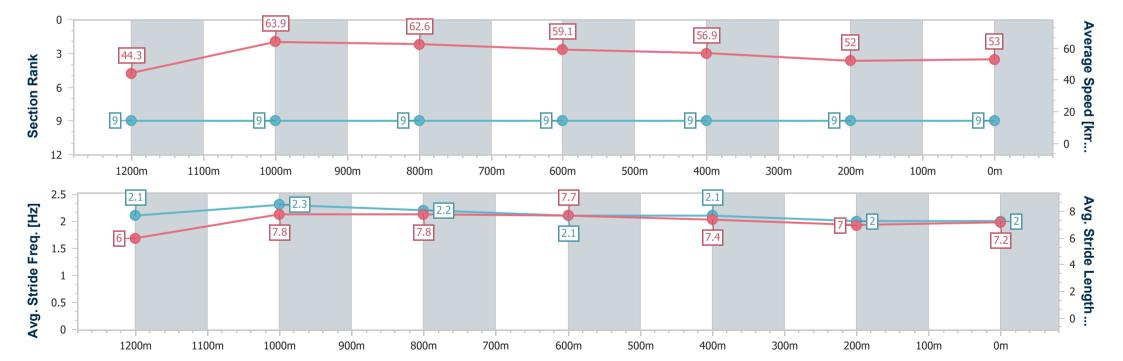
Race 4: SEVEN NEWS QTIS Three-Year-Old Maiden Handicap - 1350m



07 June 2024 - 13:42

Track Rating: Soft 5, Weather: Fine, Rail Position: +10.5m Entire

Section	Overall	1200m	1000m	800m	600m	400m	200m
Section Times	1:27.04 [9] (0:12.26)	1:14.78 [9] (0:11.25)	1:03.53 [9] (0:11.47)	0:52.06 [9] (0:12.10)	0:39.96 [9] (0:12.58)	0:27.38 [9] (0:13.78)	0:13.60 [9] (0:13.60)
Average Speed [km/h]	44.3	63.9	62.6	59.1	56.9	52.0	53.0
Top Speed [km/h]	63.3	64.3	64.0	60.6	59.1	53.9	53.8
Avg. Dist. to Rail [m]	2.6	0.8	0.8	1.3	0.9	1.2	0.2
Avg. Stride Freq. [Hz]	2.1	2.3	2.2	2.1	2.1	2.0	2.0
Avg. Stride Length [m]	6.0	7.8	7.8	7.7	7.4	7.0	7.2



Report Created: Fri 7 June 2024 13:56 GMT+10

[] Ranking at each section and finish

-:--- No data available at this section

NA No data available



Page 11/11