

Race 1: MITTYS BENCHMARK 90 Handicap - 1810m

08 June 2024 - 11:44



Track Rating: Good 4, Weather: Fine, Rail Position: +2.5m Entire

Section Field						Overall 1:49.14 (0:14.77)	1600m 1:34.37 (0:11.27)	1400m 1:23.10 (0:11.57)	1200m 1:11.53 (0:11.69)	1000m 0:59.84 (0:11.49)	800m 0:48.35 (0:11.69)	600m 0:36.66 (0:11.90)	Last 600m 0:36.66	
Rank	TAB	Horse/Jockey	Barrier	Top Speed [km/h]	Fastest Section									Distance Travelled [m]
1	7	PRINCESS RHAENYS	6	65.0	0:11.39	1:49.14 [1]	1:34.02 [6]	1:22.45 [6]	1:10.74 [6]	0:58.85 [6]	0:46.91 [6]	0:35.20 [7]	0:35.20	
		James McDonald		600m	600m	(0:15.12)	(0:11.57)	(0:11.71)	(0:11.89)	(0:11.94)	(0:11.71)	(0:11.39)		
2	11	BROOKHAVEN	3	65.5	0:11.39	1:49.24 [2]	1:34.22 [5]	1:22.62 [5]	1:11.00 [4]	0:59.03 [5]	0:47.25 [5]	0:35.41 [5]	0:35.41	-2
		Damien Thornton		600m	600m	(0:15.02)	(0:11.60)	(0:11.62)	(0:11.97)	(0:11.78)	(0:11.84)	(0:11.39)		
3	10	AGE OF SAIL	7	64.3	0:11.52	1:49.58 [3]	1:34.14 [10]	1:22.46 [11]	1:10.62 [11]	0:58.65 [11]	0:46.92 [11]	0:35.25 [11]	0:35.25	-10
		Craig Williams		400m	600m	(0:15.44)	(0:11.68)	(0:11.84)	(0:11.97)	(0:11.73)	(0:11.67)	(0:11.52)		
4	13	EVOCATOR	2	64.6	0:11.42	1:49.75 [4]	1:34.53 [8]	1:22.98 [8]	1:11.15 [8]	0:59.19 [8]	0:47.48 [7]	0:35.82 [6]	0:35.82	-13
		Robbie Dolan		400m	400m	(0:15.22)	(0:11.55)	(0:11.83)	(0:11.96)	(0:11.71)	(0:11.66)	(0:11.53)		
5	2	SNEAK PREVIEW	13	66.0	0:11.46	1:49.78 [5]	1:33.97 [13]	1:22.16 [13]	1:10.48 [13]	0:58.55 [13]	0:46.85 [13]	0:35.19 [12]	0:35.19	-4
		Cejay Graham		600m	600m	(0:15.81)	(0:11.81)	(0:11.68)	(0:11.93)	(0:11.70)	(0:11.66)	(0:11.46)		
6	14	SUNSET SOIREE	10	66.5	0:11.40	1:49.85 [6]	1:34.23 [12]	1:22.50 [12]	1:10.69 [12]	0:58.75 [12]	0:47.08 [12]	0:35.20 [13]	0:35.20	-4
		Angela Jones		600m	400m	(0:15.62)	(0:11.73)	(0:11.81)	(0:11.94)	(0:11.67)	(0:11.88)	(0:11.42)		
7	5	NIKAU SPUR	9	64.3	0:11.47	1:49.86 [7]	1:34.32 [11]	1:22.79 [10]	1:10.94 [10]	0:58.99 [10]	0:47.28 [10]	0:35.66 [9]	0:35.66	-12
		Andrew Mallyon		400m	600m	(0:15.54)	(0:11.53)	(0:11.85)	(0:11.95)	(0:11.71)	(0:11.62)	(0:11.47)		
8	8	WARP SPEED	1	63.1	0:11.60	1:49.92 [8]	1:35.08 [3]	1:23.48 [4]	1:11.65 [5]	0:59.73 [4]	0:47.94 [4]	0:36.24 [4]	0:36.24	-14
		Michael Cahill		1600m	1600m	(0:14.84)	(0:11.60)	(0:11.83)	(0:11.92)	(0:11.79)	(0:11.70)	(0:11.66)		
9	3	WAPITI	14	63.9	0:11.59	1:50.09 [9]	1:34.73 [9]	1:23.07 [9]	1:11.25 [9]	0:59.23 [9]	0:47.53 [9]	0:35.86 [10]	0:35.86	-1
		Nikita Beriman		1000m	600m	(0:15.36)	(0:11.66)	(0:11.82)	(0:12.02)	(0:11.70)	(0:11.67)	(0:11.59)		
10	9	LINTHORPE LAD	11	65.7	0:11.20	1:50.17 [10]	1:35.33 [4]	1:24.13 [1]	1:12.56 [1]	1:00.87 [1]	0:49.38 [1]	0:37.69 [1]	0:37.69	-12
		Melea Castle		1600m	1600m	(0:14.84)	(0:11.20)	(0:11.57)	(0:11.69)	(0:11.49)	(0:11.69)	(0:11.90)		

Scratched: Torrens (#1)

NA

Report Created: Sat 8 June 2024 12:09 GMT+10 (Note: Timing is based on position data)

[] Ranking at each section and finish .:-..- No data available at this section

No data available

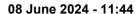
section

SCN Saddle cloth number
DNF Did not finish
DNT Did not track





Race 1: MITTYS BENCHMARK 90 Handicap - 1810m





Track Rating: Good 4, Weather: Fine, Rail Position: +2.5m Entire

Section Field		5				Overall 1:49.14 (0:14.77)	1600m 1:34.37 (0:11.27)	1400m 1:23.10 (0:11.57)	1200m 1:11.53 (0:11.69)	1000m 0:59.84 (0:11.49)	800m 0:48.35 (0:11.69)	600m 0:36.66 (0:11.90)	Last 600m 0:36.66	
Rank	TAB	B Horse/Jockey	Barrier	Top Speed [km/h]	Fastest Section									Distance Travelled [m]
11	12	THOUGHT OF THAT	5	63.3	0:11.58	1:50.54 [11]	1:35.36 [7]	1:23.78 [7]	1:11.99 [7]	0:59.99 [7]	0:48.17 [8]	0:36.54 [8]	0:36.54	-7
		Georgina Cartwright		800m	1600m	(0:15.18)	(0:11.58)	(0:11.79)	(0:12.00)	(0:11.82)	(0:11.63)	(0:11.79)		
12	4	AVENUE OF STARS	12	65.4	0:11.26	1:50.97 [12]	1:36.18 [2]	1:24.92 [2]	1:13.23 [2]	1:01.42 [2]	0:49.68 [2]	0:37.64 [2]	0:37.64	-9
		Anthony Allen		1600m	1600m	(0:14.79)	(0:11.26)	(0:11.69)	(0:11.81)	(0:11.74)	(0:12.04)	(0:11.92)		
13	6	MILITARY GAMBLER	8	63.7	0:11.62	1:53.73 [13]	1:38.96 [1]	1:27.34 [3]	1:15.58 [3]	1:03.64 [3]	0:51.79 [3]	0:40.09 [3]	0:40.09	-10
		Jake Bayliss		Overall	1600m	(0:14.77)	(0:11.62)	(0:11.76)	(0:11.94)	(0:11.85)	(0:11.70)	(0:11.72)		

Scratched: Torrens (#1)

Report Created: Sat 8 June 2024 12:09 GMT+10

[] Ranking at each section and finish .:-..- No data available at this section

No data available at this

NA


SCN Saddle cloth number
DNF Did not finish
DNT Did not track

(Note: Timing is based on position data)





Race 1: MITTYS BENCHMARK 90 Handicap - 1810m





Track Rating: Good 4, Weather: Fine, Rail Position: +2.5m Entire

Section	400m	200m	Last 600m
Field Times	0:24.76	0:12.47	0:36.66
	(0:12.29)	(0:12.47)	

						(/	,			
Rank	TAB	B Horse/Jockey	Barrier	Top Speed [km/h]	Fastest Section			Margin		Distance Travelled [m]
1	7	PRINCESS RHAENYS	6	65.0	0:11.39	0:23.81 [4]	0:12.34 [3]	1:49.14	0:35.20	
		James McDonald		600m	600m	(0:11.47)	(0:12.34)			
2	11	BROOKHAVEN	3	65.5	0:11.39	0:24.02 [2]	0:12.57 [1]	0.61L	0:35.41	-2
		Damien Thornton		600m	600m	(0:11.45)	(0:12.57)			
3	10	AGE OF SAIL	7	64.3	0:11.52	0:23.73 [11]	0:12.19 [7]	2.59L	0:35.25	-10
		Craig Williams		400m	600m	(0:11.54)	(0:12.19)			
4	13	EVOCATOR	2	64.6	0:11.42	0:24.29 [7]	0:12.87 [4]	3.61L	0:35.82	-13
		Robbie Dolan		400m	400m	(0:11.42)	(0:12.87)			
5	2	SNEAK PREVIEW	13	66.0	0:11.46	0:23.73 [12]	0:12.18 [11]	3.8L	0:35.19	-4
		Cejay Graham		600m	600m	(0:11.55)	(0:12.18)			
6	14	SUNSET SOIREE	10	66.5	0:11.40	0:23.78 [13]	0:12.38 [9]	4.2L	0:35.20	-4
		Angela Jones		600m	400m	(0:11.40)	(0:12.38)			
7	5	NIKAU SPUR	9	64.3	0:11.47	0:24.19 [8]	0:12.53 [6]	4.25L	0:35.66	-12
		Andrew Mallyon		400m	600m	(0:11.66)	(0:12.53)			
8	8	WARP SPEED	1	63.1	0:11.60	0:24.58 [5]	0:12.79 [5]	4.62L	0:36.24	-14
		Michael Cahill		1600m	1600m	(0:11.79)	(0:12.79)			
9	3	WAPITI	14	63.9	0:11.59	0:24.27 [10]	0:12.52 [10]	5.63L	0:35.86	-1
		Nikita Beriman		1000m	600m	(0:11.75)	(0:12.52)			
10	9	LINTHORPE LAD	11	65.7	0:11.20	0:25.79 [1]	0:13.40 [2]	6.1L	0:37.69	-12
		Melea Castle		1600m	1600m	(0:12.39)	(0:13.40)			

Scratched: Torrens (#1)

NA

Report Created: Sat 8 June 2024 12:09 GMT+10 (Note: Timing is based on position data)

[] Ranking at each section and finish
-:---- No data available at this section

No data available at this sec No data available SCN Saddle cloth number
DNF Did not finish
DNT Did not track





Race 1: MITTYS BENCHMARK 90 Handicap - 1810m

08 June 2024 - 11:44



Track Rating: Good 4, Weather: Fine, Rail Position: +2.5m Entire

Section Field		5				400m 0:24.76 (0:12.29)	200m 0:12.47 (0:12.47)		Last 600 0:36.66	
Rank	TAB	B Horse/Jockey	Barrier	Top Speed [km/h]	Fastest Section			Margin		Distance Travelled [m]
11	12	THOUGHT OF THAT	5	63.3	0:11.58	0:24.75 [9]	0:12.93 [12]	8.22L	0:36.54	-7
		Georgina Cartwright		800m	1600m	(0:11.82)	(0:12.93)			
12	4	AVENUE OF STARS	12	65.4	0:11.26	0:25.72 [3]	0:13.51 [8]	10.8L	0:37.64	-9
		Anthony Allen		1600m	1600m	(0:12.21)	(0:13.51)			
13	6	MILITARY GAMBLER	8	63.7	0:11.62	0:28.37 [6]	0:15.78 [13]	27.03L	0:40.09	-10
		Jake Bayliss		Overall	1600m	(0:12.59)	(0:15.78)			

Scratched: Torrens (#1)

Report Created: Sat 8 June 2024 12:09 GMT+10

[]

NA

Ranking at each section and finish
No data available at this section

No data available at this s

SCN Saddle cloth number
DNF Did not finish
DNT Did not track

(Note: Timing is based on position data)





Horse/Jockey Name Princess Rhaenys **Final Rank** 1 **Fastest Section Time (Section)** 0:11.39 (600m) Top Speed [km/h] (Section) 65.0 (600m) Race State Finished



Eagle Farm QLD Professional

Race 1: MITTYS BENCHMARK 90 Handicap - 1810m

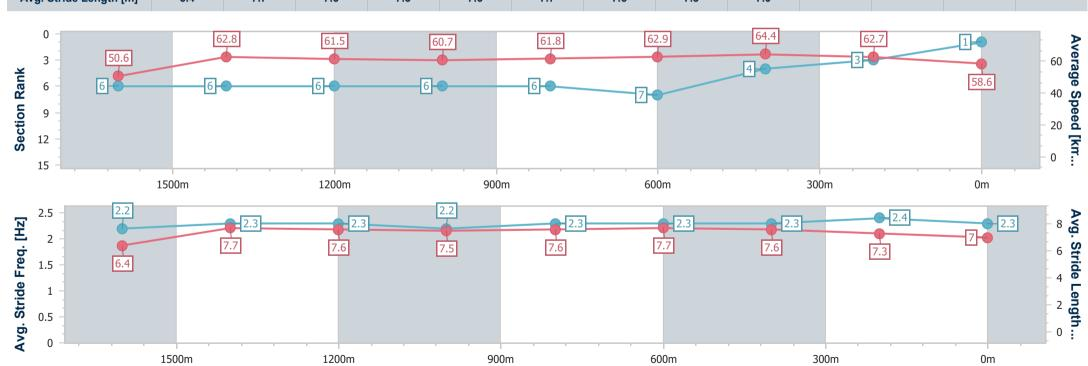


08 June 2024 - 11:44

Track Rating: Good 4, Weather: Fine, Rail Position: +2.5m Entire

	BRISBAN	E
•	RACING CLU	JB

Section	Overall	1600m	1400m	1200m	1000m	800m	600m	400m	200m		
Section Times	1:49.14 [1] (0:15.12)	1:34.02 [6] (0:11.57)	1:22.45 [6] (0:11.71)	1:10.74 [6] (0:11.89)	0:58.85 [6] (0:11.94)	0:46.91 [6] (0:11.71)	0:35.20 [7] (0:11.39)	0:23.81 [4] (0:11.47)	0:12.34 [3] (0:12.34)		
Average Speed [km/h]	50.6	62.8	61.5	60.7	61.8	62.9	64.4	62.7	58.6		
Top Speed [km/h]	63.2	63.8	61.9	61.4	62.6	64.7	65.0	64.6	61.1		
Avg. Dist. to Rail [m]	4.1	2.8	2.4	2.7	4.8	5.3	3.6	3.6	2.7		
Avg. Stride Freq. [Hz]	2.2	2.3	2.3	2.2	2.3	2.3	2.3	2.4	2.3		
Avg. Stride Length [m]	6.4	7.7	7.6	7.5	7.6	7.7	7.6	7.3	7.0		



Report Created: Sat 8 June 2024 12:09 GMT+10

[] Ranking at each section and finish

No data available at this section -0----

NA No data available



Page 5/17



Horse/Jockey Name Final Rank 2 Fastest Section Time (Section) Top Speed [km/h] (Section) Race State Brookhaven 2 0:11.39 (600m) Finished



Eagle Farm QLD Professional

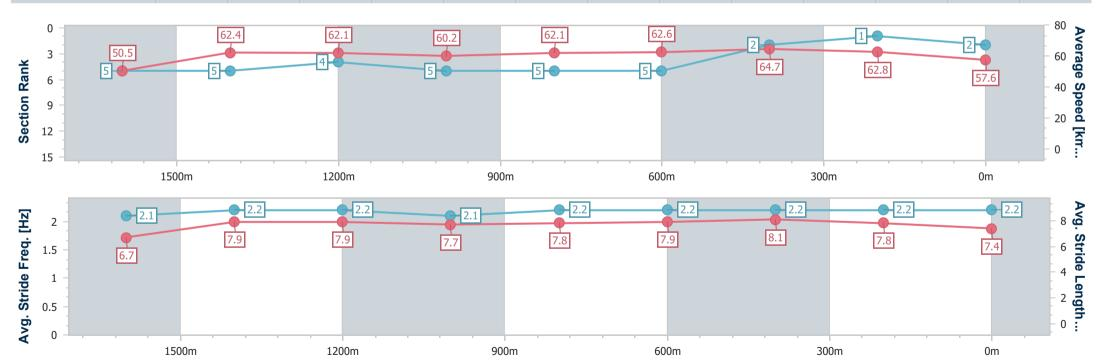
Race 1: MITTYS BENCHMARK 90 Handicap - 1810m



08 June 2024 - 11:44

Track Rating: Good 4, Weather: Fine, Rail Position: +2.5m Entire

Section	Overall	1600m	1400m	1200m	1000m	800m	600m	400m	200m		
Section Times	1:49.24 [2] (0:15.02)	1:34.22 [5] (0:11.60)	1:22.62 [5] (0:11.62)	1:11.00 [4] (0:11.97)	0:59.03 [5] (0:11.78)	0:47.25 [5] (0:11.84)	0:35.41 [5] (0:11.39)	0:24.02 [2] (0:11.45)	0:12.57 [1] (0:12.57)		
Average Speed [km/h]	50.5	62.4	62.1	60.2	62.1	62.6	64.7	62.8	57.6		
Top Speed [km/h]	62.6	63.8	63.2	62.4	63.0	64.2	65.5	64.7	59.4		
Avg. Dist. to Rail [m]	2.1	2.9	2.2	0.6	3.0	6.4	4.2	3.5	2.2		
Avg. Stride Freq. [Hz]	2.1	2.2	2.2	2.1	2.2	2.2	2.2	2.2	2.2		
Avg. Stride Length [m]	6.7	7.9	7.9	7.7	7.8	7.9	8.1	7.8	7.4		



Report Created: Sat 8 June 2024 12:09 GMT+10

[] Ranking at each section and finish

-:--- No data available at this section

NA No data available



Page 6/17



Horse/Jockey Name Age Of Sail 3 **Final Rank Fastest Section Time (Section)** 0:11.52 (600m) Top Speed [km/h] (Section) 64.3 (400m) Race State Finished



Eagle Farm QLD Professional

Race 1: MITTYS BENCHMARK 90 Handicap - 1810m

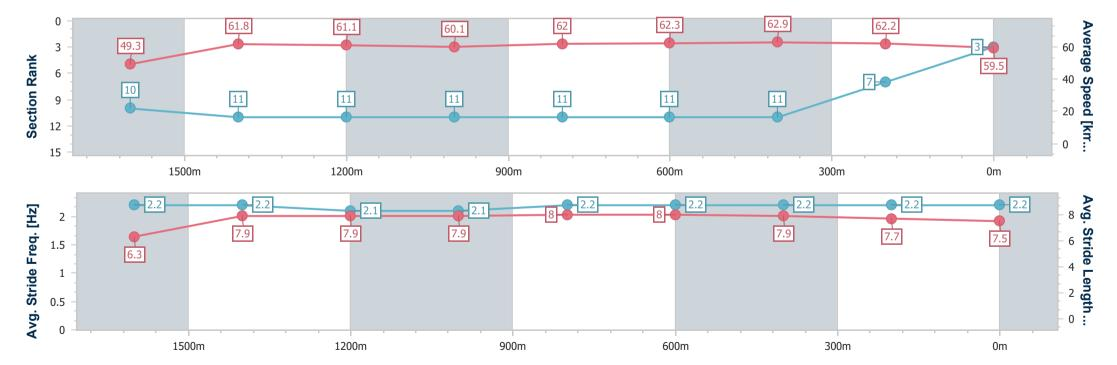


08 June 2024 - 11:44

Track Rating: Good 4, Weather: Fine, Rail Position: +2.5m Entire

BRISBANE	
RACING CLUB	

Section	Overall	1600m	1400m	1200m	1000m	800m	600m	400m	200m		
Section Times	1:49.58 [3] (0:15.44)	1:34.14 [10] (0:11.68)	1:22.46 [11] (0:11.84)	1:10.62 [11] (0:11.97)	0:58.65 [11] (0:11.73)	0:46.92 [11] (0:11.67)	0:35.25 [11] (0:11.52)	0:23.73 [11] (0:11.54)	0:12.19 [7] (0:12.19)		
Average Speed [km/h]	49.3	61.8	61.1	60.1	62.0	62.3	62.9	62.2	59.5		
Top Speed [km/h]	62.3	62.8	61.8	61.2	63.1	63.1	64.1	64.3	61.1		
Avg. Dist. to Rail [m]	3.9	1.1	1.8	2.6	2.3	2.0	0.8	3.3	3.5		
Avg. Stride Freq. [Hz]	2.2	2.2	2.1	2.1	2.2	2.2	2.2	2.2	2.2		
Avg. Stride Length [m]	6.3	7.9	7.9	7.9	8.0	8.0	7.9	7.7	7.5		



Report Created: Sat 8 June 2024 12:09 GMT+10

[] Ranking at each section and finish

No data available at this section -0----

No data available NA



Page 7/17



Horse/Jockey Name Evocator **Final Rank Fastest Section Time (Section)** 0:11.42 (400m) Top Speed [km/h] (Section) 64.6 (400m) Race State Finished



Eagle Farm QLD Professional

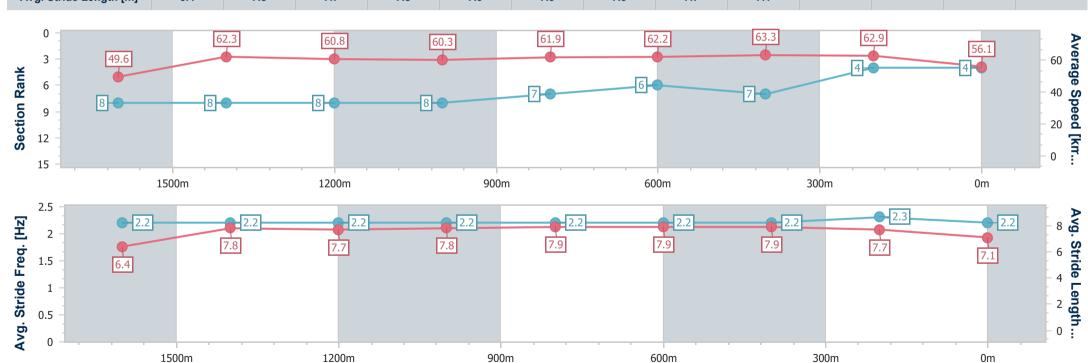
Race 1: MITTYS BENCHMARK 90 Handicap - 1810m



08 June 2024 - 11:44

Track Rating: Good 4, Weather: Fine, Rail Position: +2.5m Entire

Section	Overall	1600m	1400m	1200m	1000m	800m	600m	400m	200m		
Section Times	1:49.75 [4] (0:15.22)	1:34.53 [8] (0:11.55)	1:22.98 [8] (0:11.83)	1:11.15 [8] (0:11.96)	0:59.19 [8] (0:11.71)	0:47.48 [7] (0:11.66)	0:35.82 [6] (0:11.53)	0:24.29 [7] (0:11.42)	0:12.87 [4] (0:12.87)		
Average Speed [km/h]	49.6	62.3	60.8	60.3	61.9	62.2	63.3	62.9	56.1		
Top Speed [km/h]	62.7	62.9	62.0	60.7	62.7	63.0	64.3	64.6	60.0		
Avg. Dist. to Rail [m]	1.7	0.4	0.5	0.2	1.5	2.3	2.2	1.2	1.5		
Avg. Stride Freq. [Hz]	2.2	2.2	2.2	2.2	2.2	2.2	2.2	2.3	2.2		
Avg. Stride Length [m]	6.4	7.8	7.7	7.8	7.9	7.9	7.9	7.7	7.1		



Report Created: Sat 8 June 2024 12:09 GMT+10

[] Ranking at each section and finish

No data available at this section -0----No data available

NA





Horse/Jockey Name

Final Rank

5

Fastest Section Time (Section)

Top Speed [km/h] (Section)

Race State

Sneak Preview

5

0:11.46 (600m)

Finished



Eagle Farm QLD Professional

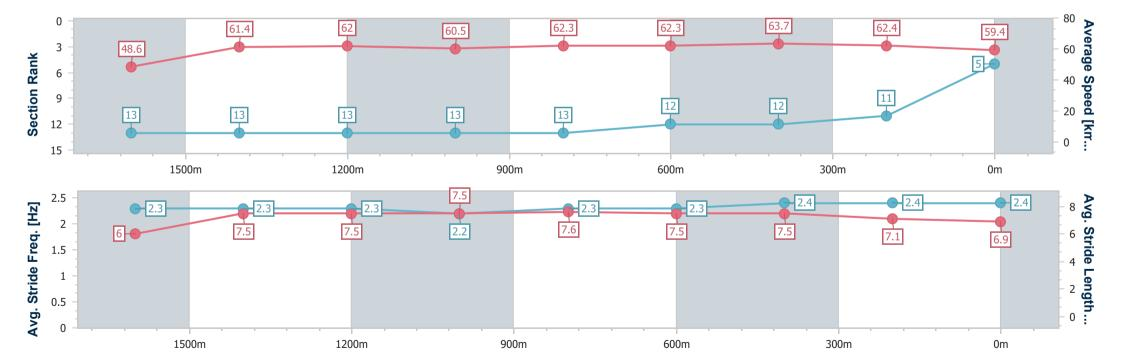
Race 1: MITTYS BENCHMARK 90 Handicap - 1810m



08 June 2024 - 11:44

Track Rating: Good 4, Weather: Fine, Rail Position: +2.5m Entire

Section	Overall	1600m	1400m	1200m	1000m	800m	600m	400m	200m		
Section Times	1:49.78 [5] (0:15.81)	1:33.97 [13] (0:11.81)	1:22.16 [13] (0:11.68)	1:10.48 [13] (0:11.93)	0:58.55 [13] (0:11.70)	0:46.85 [13] (0:11.66)	0:35.19 [12] (0:11.46)	0:23.73 [12] (0:11.55)	0:12.18 [11] (0:12.18)		
Average Speed [km/h]	48.6	61.4	62.0	60.5	62.3	62.3	63.7	62.4	59.4		
Top Speed [km/h]	60.4	62.4	62.6	61.5	63.9	64.1	66.0	63.9	62.6		
Avg. Dist. to Rail [m]	7.9	2.5	2.1	2.6	2.3	2.1	3.5	6.9	6.8		
Avg. Stride Freq. [Hz]	2.3	2.3	2.3	2.2	2.3	2.3	2.4	2.4	2.4		
Avg. Stride Length [m]	6.0	7.5	7.5	7.5	7.6	7.5	7.5	7.1	6.9		



Report Created: Sat 8 June 2024 12:09 GMT+10

[] Ranking at each section and finish

-:--- No data available at this section

NA No data available



Page 9/17



Horse/Jockey Name	Sunset Soiree
Final Rank	6
Fastest Section Time (Section)	0:11.40 (400m)
Top Speed [km/h] (Section)	66.5 (600m)
Race State	Finished



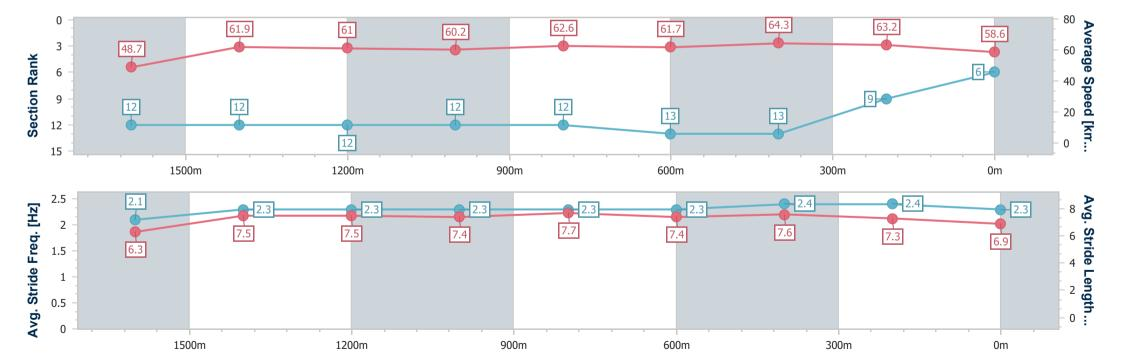
Race 1: MITTYS BENCHMARK 90 Handicap - 1810m



08 June 2024 - 11:44

Track Rating: Good 4, Weather: Fine, Rail Position: +2.5m Entire

Section	Overall	1600m	1400m	1200m	1000m	800m	600m	400m	200m		
Section Times	1:49.85 [6] (0:15.62)	1:34.23 [12] (0:11.73)	1:22.50 [12] (0:11.81)	1:10.69 [12] (0:11.94)	0:58.75 [12] (0:11.67)	0:47.08 [12] (0:11.88)	0:35.20 [13] (0:11.42)	0:23.78 [13] (0:11.40)	0:12.38 [9] (0:12.38)		
Average Speed [km/h]	48.7	61.9	61.0	60.2	62.6	61.7	64.3	63.2	58.6		
Top Speed [km/h]	61.7	63.2	61.7	61.4	63.3	64.1	66.5	64.9	62.1		
Avg. Dist. to Rail [m]	4.7	1.2	1.1	1.5	2.4	4.4	3.9	6.5	6.1		
Avg. Stride Freq. [Hz]	2.1	2.3	2.3	2.3	2.3	2.3	2.4	2.4	2.3		
Avg. Stride Length [m]	6.3	7.5	7.5	7.4	7.7	7.4	7.6	7.3	6.9		



Report Created: Sat 8 June 2024 12:09 GMT+10

[] Ranking at each section and finish No data available at this section

No data available NA

-0----





Horse/Jockey Name Final Rank Fastest Section Time (Section) Top Speed [km/h] (Section) Race State Nikau Spur 7 6.11.47 (600m) 64.3 (400m) Finished



Eagle Farm QLD Professional

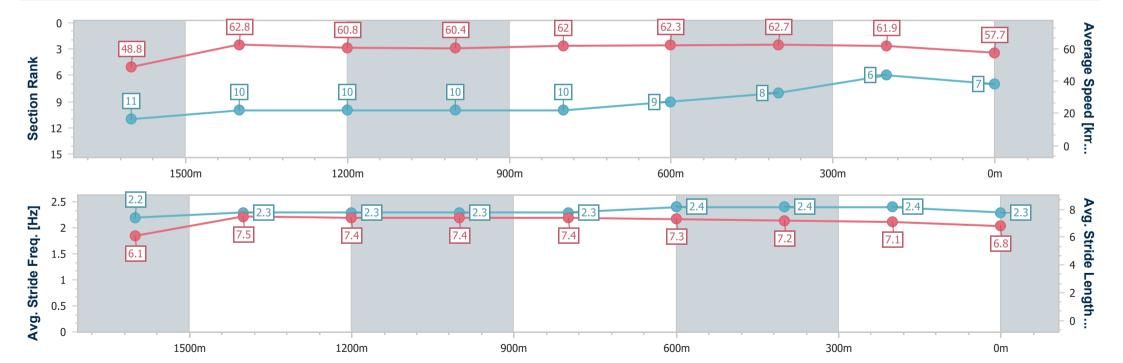
Race 1: MITTYS BENCHMARK 90 Handicap - 1810m



08 June 2024 - 11:44

Track Rating: Good 4, Weather: Fine, Rail Position: +2.5m Entire

Section	Overall	1600m	1400m	1200m	1000m	800m	600m	400m	200m		
Section Times	1:49.86 [7] (0:15.54)	1:34.32 [11] (0:11.53)	1:22.79 [10] (0:11.85)	1:10.94 [10] (0:11.95)	0:58.99 [10] (0:11.71)	0:47.28 [10] (0:11.62)	0:35.66 [9] (0:11.47)	0:24.19 [8] (0:11.66)	0:12.53 [6] (0:12.53)		
Average Speed [km/h]	48.8	62.8	60.8	60.4	62.0	62.3	62.7	61.9	57.7		
Top Speed [km/h]	62.7	64.0	62.1	60.7	62.9	63.3	63.4	64.3	59.3		
Avg. Dist. to Rail [m]	4.3	1.0	1.2	2.0	1.7	1.5	0.4	4.3	4.7		
Avg. Stride Freq. [Hz]	2.2	2.3	2.3	2.3	2.3	2.4	2.4	2.4	2.3		
Avg. Stride Length [m]	6.1	7.5	7.4	7.4	7.4	7.3	7.2	7.1	6.8		



Report Created: Sat 8 June 2024 12:09 GMT+10

[] Ranking at each section and finish

-:--.- No data available at this section

NA No data available



Page 11/17



Horse/Jockey Name	Warp Speed
Final Rank	8
Fastest Section Time (Section)	0:11.60 (1600m)
Top Speed [km/h] (Section)	63.1 (1600m)
Race State	Finished



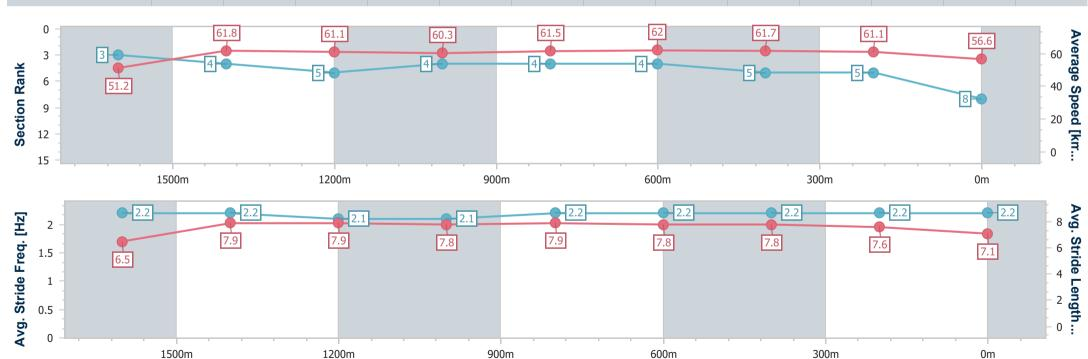
Race 1: MITTYS BENCHMARK 90 Handicap - 1810m



08 June 2024 - 11:44

Track Rating: Good 4, Weather: Fine, Rail Position: +2.5m Entire

Section	Overall	1600m	1400m	1200m	1000m	800m	600m	400m	200m		
Section Times	1:49.92 [8] (0:14.84)	1:35.08 [3] (0:11.60)	1:23.48 [4] (0:11.83)	1:11.65 [5] (0:11.92)	0:59.73 [4] (0:11.79)	0:47.94 [4] (0:11.70)	0:36.24 [4] (0:11.66)	0:24.58 [5] (0:11.79)	0:12.79 [5] (0:12.79)		
Average Speed [km/h]	51.2	61.8	61.1	60.3	61.5	62.0	61.7	61.1	56.6		
Top Speed [km/h]	63.1	63.1	62.0	60.9	62.2	62.5	62.8	62.5	58.7		
Avg. Dist. to Rail [m]	1.5	0.2	0.5	0.7	1.1	1.4	0.5	0.2	1.5		
Avg. Stride Freq. [Hz]	2.2	2.2	2.1	2.1	2.2	2.2	2.2	2.2	2.2		
Avg. Stride Length [m]	6.5	7.9	7.9	7.8	7.9	7.8	7.8	7.6	7.1		



Report Created: Sat 8 June 2024 12:09 GMT+10

[] Ranking at each section and finish

No data available at this section

NA No data available

-0----



Page 12/17



Horse/Jockey Name	Wapiti
Final Rank	9
Fastest Section Time (Section)	0:11.59 (600m)
Top Speed [km/h] (Section)	63.9 (1000m)
Pace State	Finished



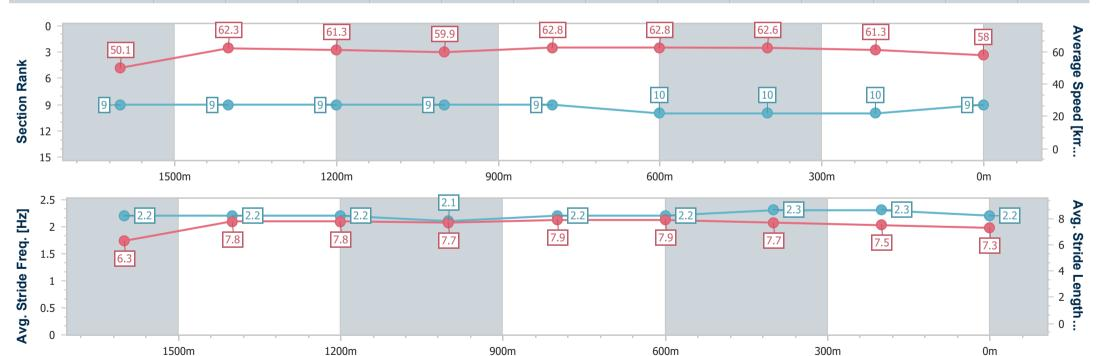
Race 1: MITTYS BENCHMARK 90 Handicap - 1810m



Track Rating: Good

08 June 2024 - 11:44	BRISBANE
4, Weather: Fine, Rail Position: +2.5m Entire	RACING CLUB

Section	Overall	1600m	1400m	1200m	1000m	800m	600m	400m	200m		
Section Times	1:50.09 [9] (0:15.36)	1:34.73 [9] (0:11.66)	1:23.07 [9] (0:11.82)	1:11.25 [9] (0:12.02)	0:59.23 [9] (0:11.70)	0:47.53 [9] (0:11.67)	0:35.86 [10] (0:11.59)	0:24.27 [10] (0:11.75)	0:12.52 [10] (0:12.52)		
Average Speed [km/h]	50.1	62.3	61.3	59.9	62.8	62.8	62.6	61.3	58.0		
Top Speed [km/h]	63.0	63.0	61.9	60.4	63.9	63.5	63.7	62.9	59.9		
Avg. Dist. to Rail [m]	8.6	2.9	3.1	3.7	3.9	3.3	2.4	4.8	4.5		
Avg. Stride Freq. [Hz]	2.2	2.2	2.2	2.1	2.2	2.2	2.3	2.3	2.2		
Avg. Stride Length [m]	6.3	7.8	7.8	7.7	7.9	7.9	7.7	7.5	7.3		



Report Created: Sat 8 June 2024 12:09 GMT+10

Ranking at each section and finish []

No data available at this section -:----No data available

NA



Page 13/17



Horse/Jockey Name Linthorpe Lad **Final Rank** 10 **Fastest Section Time (Section)** 0:11.20 (1600m) 65.7 (1600m) Top Speed [km/h] (Section) Race State Finished



Eagle Farm QLD Professional

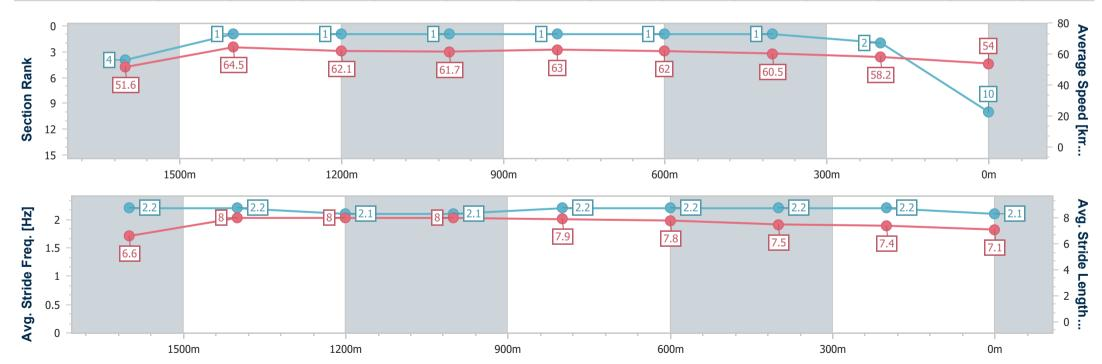
Race 1: MITTYS BENCHMARK 90 Handicap - 1810m



Track I

08 June 2024 - 11:44	DKISBANE
Rating: Good 4, Weather: Fine, Rail Position: +2.5m Entire	RACING CLUB

Section	Overall	1600m	1400m	1200m	1000m	800m	600m	400m	200m		
Section Times	1:50.17 [10] (0:14.84)	1:35.33 [4] (0:11.20)	1:24.13 [1] (0:11.57)	1:12.56 [1] (0:11.69)	1:00.87 [1] (0:11.49)	0:49.38 [1] (0:11.69)	0:37.69 [1] (0:11.90)	0:25.79 [1] (0:12.39)	0:13.40 [2] (0:13.40)		
Average Speed [km/h]	51.6	64.5	62.1	61.7	63.0	62.0	60.5	58.2	54.0		
Top Speed [km/h]	65.4	65.7	63.4	62.9	64.4	63.3	61.9	59.5	55.6		
Avg. Dist. to Rail [m]	5.8	0.9	0.5	1.0	1.2	1.5	0.4	0.4	1.0		
Avg. Stride Freq. [Hz]	2.2	2.2	2.1	2.1	2.2	2.2	2.2	2.2	2.1		
Avg. Stride Length [m]	6.6	8.0	8.0	8.0	7.9	7.8	7.5	7.4	7.1		



Report Created: Sat 8 June 2024 12:09 GMT+10

[] Ranking at each section and finish

No data available at this section -:----

No data available NA



Page 14/17



Horse/Jockey Name	Thought Of That
Final Rank	11
Fastest Section Time (Section)	0:11.58 (1600m)
Top Speed [km/h] (Section)	63.3 (800m)
Race State	Finished



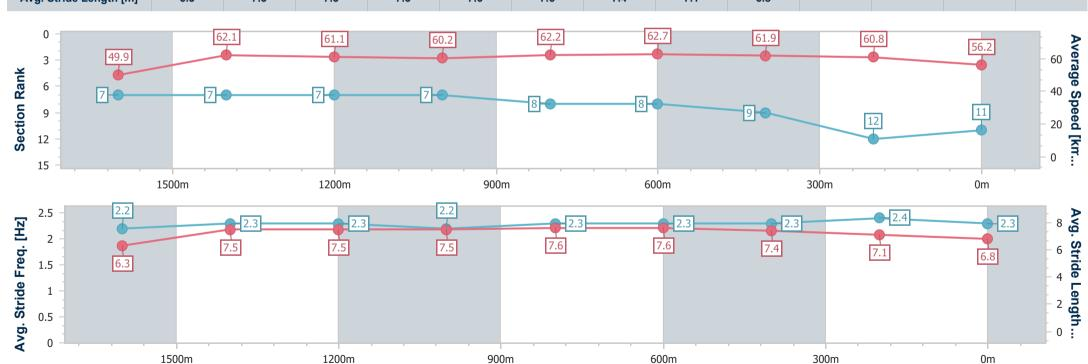
Race 1: MITTYS BENCHMARK 90 Handicap - 1810m



08 June 2024 - 11:44

Track Rating: Good 4, Weather: Fine, Rail Position: +2.5m Entire

Section	Overall	1600m	1400m	1200m	1000m	800m	600m	400m	200m		
Section Times	1:50.54 [11] (0:15.18)	1:35.36 [7] (0:11.58)	1:23.78 [7] (0:11.79)	1:11.99 [7] (0:12.00)	0:59.99 [7] (0:11.82)	0:48.17 [8] (0:11.63)	0:36.54 [8] (0:11.79)	0:24.75 [9] (0:11.82)	0:12.93 [12] (0:12.93)		
Average Speed [km/h]	49.9	62.1	61.1	60.2	62.2	62.7	61.9	60.8	56.2		
Top Speed [km/h]	61.8	62.9	62.3	61.0	62.8	63.3	62.6	62.8	58.9		
Avg. Dist. to Rail [m]	2.2	0.5	1.2	2.9	3.9	3.3	2.6	3.9	2.5		
Avg. Stride Freq. [Hz]	2.2	2.3	2.3	2.2	2.3	2.3	2.3	2.4	2.3		
Avg. Stride Length [m]	6.3	7.5	7.5	7.5	7.6	7.6	7.4	7.1	6.8		



Report Created: Sat 8 June 2024 12:09 GMT+10

[] Ranking at each section and finish

-:--- No data available at this section

NA No data available



Page 15/17



Horse/Jockey Name Avenue Of Stars Final Rank 12 Fastest Section Time (Section) 0:11.26 (1600m) Top Speed [km/h] (Section) 65.4 (1600m) Race State Finished



Eagle Farm QLD Professional

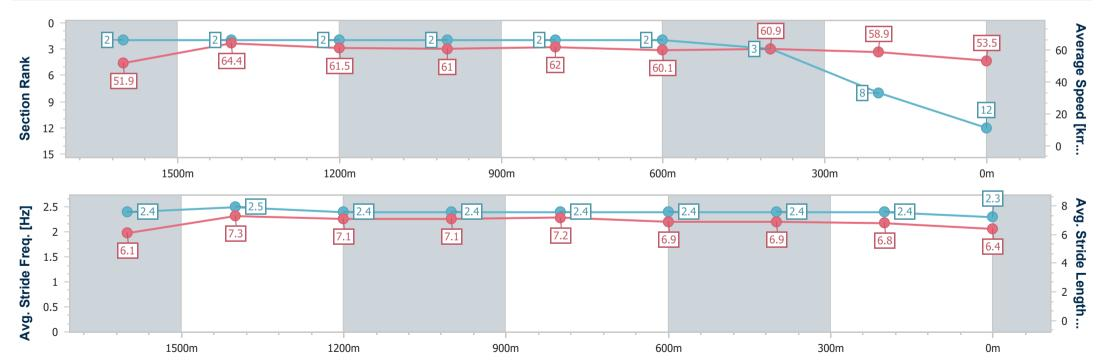
Race 1: MITTYS BENCHMARK 90 Handicap - 1810m



08 June 2024 - 11:44

Track Rating: Good 4, Weather: Fine, Rail Position: +2.5m Entire

Section	Overall	1600m	1400m	1200m	1000m	800m	600m	400m	200m		
Section Times	1:50.97 [12] (0:14.79)	1:36.18 [2] (0:11.26)	1:24.92 [2] (0:11.69)	1:13.23 [2] (0:11.81)	1:01.42 [2] (0:11.74)	0:49.68 [2] (0:12.04)	0:37.64 [2] (0:11.92)	0:25.72 [3] (0:12.21)	0:13.51 [8] (0:13.51)		
Average Speed [km/h]	51.9	64.4	61.5	61.0	62.0	60.1	60.9	58.9	53.5		
Top Speed [km/h]	65.4	65.4	63.7	61.7	62.3	62.1	61.6	60.7	56.6		
Avg. Dist. to Rail [m]	7.0	1.4	1.2	2.0	1.8	1.5	0.9	1.4	1.4		
Avg. Stride Freq. [Hz]	2.4	2.5	2.4	2.4	2.4	2.4	2.4	2.4	2.3		
Avg. Stride Length [m]	6.1	7.3	7.1	7.1	7.2	6.9	6.9	6.8	6.4		



Report Created: Sat 8 June 2024 12:09 GMT+10

[] Ranking at each section and finish

-:--.- No data available at this section

NA No data available



Page 16/17



Horse/Jockey Name Military Gambler Final Rank 13 Fastest Section Time (Section) 0:11.62 (1600m) Top Speed [km/h] (Section) 63.7 (Overall) Race State Finished



Eagle Farm QLD Professional

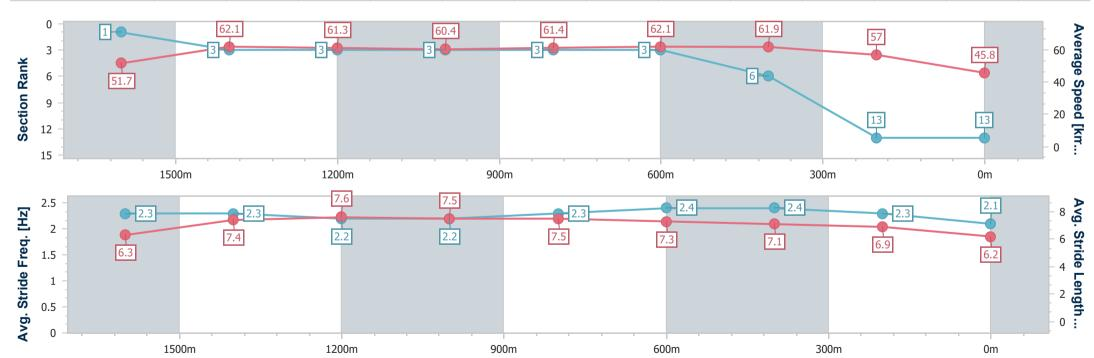
Race 1: MITTYS BENCHMARK 90 Handicap - 1810m



08 June 2024 - 11:44

Track Rating: Good 4, Weather: Fine, Rail Position: +2.5m Entire

Section	Overall	1600m	1400m	1200m	1000m	800m	600m	400m	200m		
Section Times	1:53.73 [13] (0:14.77)	1:38.96 [1] (0:11.62)	1:27.34 [3] (0:11.76)	1:15.58 [3] (0:11.94)	1:03.64 [3] (0:11.85)	0:51.79 [3] (0:11.70)	0:40.09 [3] (0:11.72)	0:28.37 [6] (0:12.59)	0:15.78 [13] (0:15.78)		
Average Speed [km/h]	51.7	62.1	61.3	60.4	61.4	62.1	61.9	57.0	45.8		
Top Speed [km/h]	63.7	63.6	62.4	60.7	62.3	63.5	63.0	60.7	53.3		
Avg. Dist. to Rail [m]	4.6	1.2	1.8	2.5	2.0	1.9	1.3	2.2	1.9		
Avg. Stride Freq. [Hz]	2.3	2.3	2.2	2.2	2.3	2.4	2.4	2.3	2.1		
Avg. Stride Length [m]	6.3	7.4	7.6	7.5	7.5	7.3	7.1	6.9	6.2		



Report Created: Sat 8 June 2024 12:09 GMT+10

[] Ranking at each section and finish

-:--- No data available at this section

NA No data available



Page 17/17