



Track Rating: Soft 6, Weather: Fine, Rail Position: +7m 400m-W/Post; +9m Remainder

Sectio Field		;				Overall 1:18.84 (0:07.97)	1200m 1:10.87 (0:11.21)	1000m 0:59.66 (0:11.78)	800m 0:47.88 (0:12.00)	600m 0:35.88 (0:11.70)	400m 0:24.18 (0:11.68)	Last 600m 0:35.88	
Rank	TAE	Horse/Jockey	Barrier	Top Speed [km/h]	Fastest Section								Distance Travelled [m]
1	11	VONZITHER	4	65.5	0:08.08	1:18.84 [1]	1:10.76 [4]	0:59.53 [3]	0:47.53 [4]	0:35.38 [4]	0:23.86 [3]	0:35.38	
		Karl Zechner		1200m	Overall	(0:08.08)	(0:11.23)	(0:12.00)	(0:12.15)	(0:11.52)	(0:11.45)		
2	16	NEW MAHER	3	64.8	0:08.09	1:18.92 [2]	1:10.83 [6]	0:59.45 [4]	0:47.49 [5]	0:35.36 [6]	0:23.71 [5]	0:35.36	+1
		Nozi Tomizawa		1200m	Overall	(0:08.09)	(0:11.38)	(0:11.96)	(0:12.13)	(0:11.65)	(0:11.47)		
3	10	HALLSIDE MARTINI	15	65.3	0:08.55	1:18.95 [3]	1:10.40 [10]	0:58.94 [10]	0:47.01 [10]	0:35.04 [10]	0:23.36 [10]	0:35.04	+4
		Corey Sutherland		400m	Overall	(0:08.55)	(0:11.46)	(0:11.93)	(0:11.97)	(0:11.68)	(0:11.18)		
4	2	ROCKIN' ARTIE	1	65.3	0:08.09	1:19.06 [4]	1:10.97 [5]	0:59.56 [5]	0:47.52 [6]	0:35.47 [7]	0:23.84 [6]	0:35.47	+1
		Bailey Wheeler		400m	Overall	(0:08.09)	(0:11.41)	(0:12.04)	(0:12.05)	(0:11.63)	(0:11.41)		
5	15	SMART AS SMART	2	64.8	0:08.33	1:19.10 [5]	1:10.77 [7]	0:59.35 [8]	0:47.29 [9]	0:35.29 [9]	0:23.67 [8]	0:35.29	-1
		Damien Thornton		400m	Overall	(0:08.33)	(0:11.42)	(0:12.06)	(0:12.00)	(0:11.62)	(0:11.29)		
6	6	RELEASE LE MISSILE	8	65.3	0:08.38	1:19.16 [6]	1:10.78 [9]	0:59.45 [7]	0:47.55 [8]	0:35.38 [8]	0:23.72 [9]	0:35.38	+4
		Cody Collis		1200m	Overall	(0:08.38)	(0:11.33)	(0:11.90)	(0:12.17)	(0:11.66)	(0:11.34)		
7	17	REPHRASE	13	64.8	0:08.66	1:19.26 [7]	1:10.60 [11]	0:59.20 [11]	0:47.11 [11]	0:35.09 [11]	0:23.43 [11]	0:35.09	+2
		Robbie Dolan		400m	Overall	(0:08.66)	(0:11.40)	(0:12.09)	(0:12.02)	(0:11.66)	(0:11.27)		
8	7	WHISKEY AND BEER	21	63.9	0:08.03	1:19.41 [8]	1:11.38 [2]	0:59.80 [6]	0:48.23 [2]	0:36.45 [1]	0:24.75 [1]	0:36.45	+4
		Micheal Hellyer		1000m	Overall	(0:08.03)	(0:11.58)	(0:11.57)	(0:11.78)	(0:11.70)	(0:11.69)		
9	9	REIGN OF POWER	20	66.0	0:07.97	1:19.41 [9]	1:11.44 [1]	1:00.23 [1]	0:48.45 [1]	0:36.38 [2]	0:24.74 [2]	0:36.38	+1
		Jake Bayliss		1200m	Overall	(0:07.97)	(0:11.21)	(0:11.78)	(0:12.07)	(0:11.64)	(0:11.67)		
10	5	PRIVATE TENDER	11	65.7	0:08.06	1:19.69 [10]	1:11.63 [3]	1:00.46 [2]	0:48.45 [3]	0:36.39 [3]	0:24.67 [4]	0:36.39	+2
		Jag Guthmann-Chester		1200m	Overall	(0:08.06)	(0:11.17)	(0:12.01)	(0:12.06)	(0:11.72)	(0:11.68)		

Scratched: General Barca (#4), Impact Star (#21), Power Flash (#13), Storm Force Ten (#20), Ashfall (#3), Outwitted (#8), Echo Hunter (#12), Final Selection (#18), Zouthur (#19)

Report Created: Fri 14 June 2024 18:37 GMT+10 (Note: Timing is based on position data)

- [] Ranking at each section and finish
- -:--- No data available at this section

NA No data available

SCN Saddle cloth number DNF Did not finish

DNT Did not track



Page 1/16





Track Rating: Soft 6, Weather: Fine, Rail Position: +7m 400m-W/Post; +9m Remainder

Section Field		S				Overall 1:18.84 (0:07.97)	1200m 1:10.87 (0:11.21)	1000m 0:59.66 (0:11.78)	800m 0:47.88 (0:12.00)	600m 0:35.88 (0:11.70)	400m 0:24.18 (0:11.68)	Last 600m 0:35.88	
Rank	TAE	3 Horse/Jockey	Barrier	Top Speed [km/h]	Fastest Section								Distance Travelled [m]
11	1	KNIGHT BATCHELOR	9	63.7	0:08.34	1:19.94 [11]	1:11.60 [8]	1:00.06 [9]	0:48.35 [7]	0:36.41 [5]	0:24.68 [7]	0:36.41	+7
		Cejay Graham		1200m	Overall	(0:08.34)	(0:11.54)	(0:11.71)	(0:11.94)	(0:11.73)	(0:11.89)		
12	14	EPICURIOUS	7	65.2	0:09.01	1:20.00 [12]	1:10.99 [12]	0:59.66 [12]	0:47.73 [12]	0:35.83 [12]	0:24.13 [12]	0:35.83	+3
		Nathan Thomas		1200m	Overall	(0:09.01)	(0:11.33)	(0:11.93)	(0:11.90)	(0:11.70)	(0:11.66)		

Scratched: General Barca (#4), Impact Star (#21), Power Flash (#13), Storm Force Ten (#20), Ashfall (#3), Outwitted (#8), Echo Hunter (#12), Final Selection (#18), Zouthur (#19)

Report Created: Fri 14 June 2024 18:37 GMT+10 (Note: Timing is based on position data)

- [] Ranking at each section and finish
- -:--- No data available at this section

NA No data available

SCNSaddle cloth numberDNFDid not finish

DNT Did not track



Page 2/16





Track Rating: Soft 6, Weather: Fine, Rail Position: +7m 400m-W/Post; +9m Remainder

Section Field		5				200m 0:12.50 (0:12.50)			Last 600m 0:35.88	
Rank	TAE	B Horse/Jockey	Barrier	Top Speed [km/h]	Fastest Section		Margin			Distance Travelled [m]
1	11	VONZITHER	4	65.5	0:08.08	0:12.41 [3]	1:18.84		0:35.38	
		Karl Zechner		1200m	Overall	(0:12.41)				
2	16	NEW MAHER	3	64.8	0:08.09	0:12.24 [5]	0.3L		0:35.36	+1
		Nozi Tomizawa		1200m	Overall	(0:12.24)				
3	10	HALLSIDE MARTINI	15	65.3	0:08.55	0:12.18 [8]	0.5L		0:35.04	+4
		Corey Sutherland		400m	Overall	(0:12.18)				
4	2	ROCKIN' ARTIE	1	65.3	0:08.09	0:12.43 [4]	1L		0:35.47	+1
		Bailey Wheeler		400m	Overall	(0:12.43)				
5	15	SMART AS SMART	2	64.8	0:08.33	0:12.38 [7]	1.2L		0:35.29	-1
		Damien Thornton		400m	Overall	(0:12.38)				
6	6	RELEASE LE MISSILE	8	65.3	0:08.38	0:12.38 [9]	1.5L		0:35.38	+4
		Cody Collis		1200m	Overall	(0:12.38)				
7	17	REPHRASE	13	64.8	0:08.66	0:12.16 [10]	1.9L		0:35.09	+2
		Robbie Dolan		400m	Overall	(0:12.16)				
8	7	WHISKEY AND BEER	21	63.9	0:08.03	0:13.06 [2]	2.7L		0:36.45	+4
		Micheal Hellyer		1000m	Overall	(0:13.06)				
9	9	REIGN OF POWER	20	66.0	0:07.97	0:13.07 [1]	2.8L		0:36.38	+1
		Jake Bayliss		1200m	Overall	(0:13.07)				
10	5	PRIVATE TENDER	11	65.7	0:08.06	0:12.99 [6]	4.3L		0:36.39	+2
		Jag Guthmann-Chester		1200m	Overall	(0:12.99)				

Scratched: General Barca (#4), Impact Star (#21), Power Flash (#13), Storm Force Ten (#20), Ashfall (#3), Outwitted (#8), Echo Hunter (#12), Final Selection (#18), Zouthur (#19)

Report Created: Fri 14 June 2024 18:37 GMT+10 (Note: Timing is based on position data)

[] Ranking at each section and finish

No data available at this section -0-----

NA No data available SCN Saddle cloth number DNF Did not finish

DNT

Did not track



Page 3/16





Track Rating: Soft 6, Weather: Fine, Rail Position: +7m 400m-W/Post; +9m Remainder

Section Field		5				200m 0:12.50 (0:12.50)			st 600m :35.88	
Rank	TAE	3 Horse/Jockey	Barrier	Top Speed [km/h]	Fastest Section		Margin			Distance Travelled [m]
11	1	KNIGHT BATCHELOR	9	63.7	0:08.34	0:12.79 [11]	5.6L	0:	:36.41	+7
		Cejay Graham		1200m	Overall	(0:12.79)				
12	14	EPICURIOUS	7	65.2	0:09.01	0:12.47 [12]	5.8L	0:	:35.83	+3
		Nathan Thomas		1200m	Overall	(0:12.47)				

Scratched: General Barca (#4), Impact Star (#21), Power Flash (#13), Storm Force Ten (#20), Ashfall (#3), Outwitted (#8), Echo Hunter (#12), Final Selection (#18), Zouthur (#19)

Report Created: Fri 14 June 2024 18:37 GMT+10 (Note: Timing is based on position data)

- [] Ranking at each section and finish
- -:--- No data available at this section

NA No data available

SCNSaddle cloth numberDNFDid not finish

DNT Did not track



Page 4/16

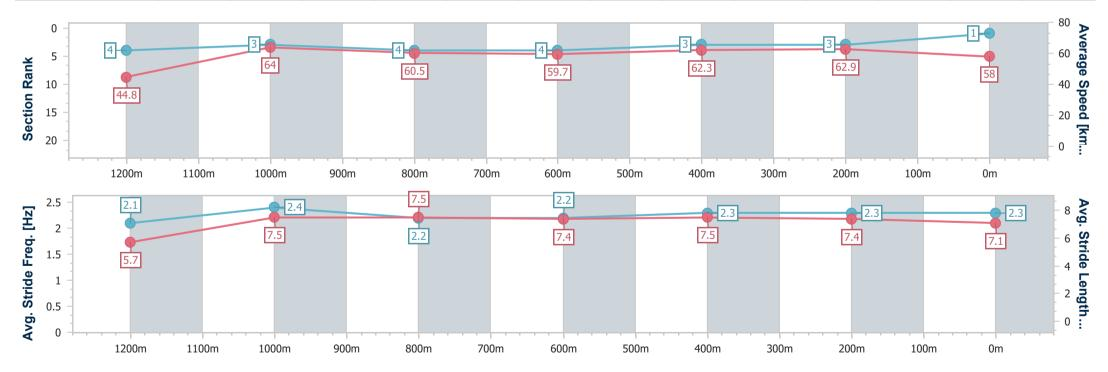
Horse/Jockey Name	Vonzither
Final Rank	1
Fastest Section Time (Section)	0:08.08 (Overall)
Top Speed [km/h] (Section)	65.5 (1200m)
Race State	Finished

Race 5: ALLCHIN AIRCONDITIONING & REFRIGERATION BENCHMARK 58 Handicap - 1300m 14 June 2024 - 17:50



Track Rating: Soft 6, Weather: Fine, Rail Position: +7m 400m-W/Post; +9m Remainder

Section	Overall	1200m	1000m	800m	600m	400m	200m
Section Times	1:18.84 [1] (0:08.08)	1:10.76 [4] (0:11.23)	0:59.53 [3] (0:12.00)	0:47.53 [4] (0:12.15)	0:35.38 [4] (0:11.52)	0:23.86 [3] (0:11.45)	0:12.41 [3] (0:12.41)
Average Speed [km/h]	44.8	64.0	60.5	59.7	62.3	62.9	58.0
Top Speed [km/h]	61.8	65.5	64.1	61.4	64.1	65.4	60.9
Avg. Dist. to Rail [m]	5.7	5.1	2.2	1.0	0.5	0.9	3.0
Avg. Stride Freq. [Hz]	2.1	2.4	2.2	2.2	2.3	2.3	2.3
Avg. Stride Length [m]	5.7	7.5	7.5	7.4	7.5	7.4	7.1



Report Created: Fri 14 June 2024 18:37 GMT+10

[] Ranking at each section and finish

-:--- No data available at this section

NA No data available



Page 5/16

Horse/Jockey Name	New Maher
Final Rank	2
Fastest Section Time (Section)	0:08.09 (Overall)
Top Speed [km/h] (Section)	64.8 (1200m)
Race State	Finished

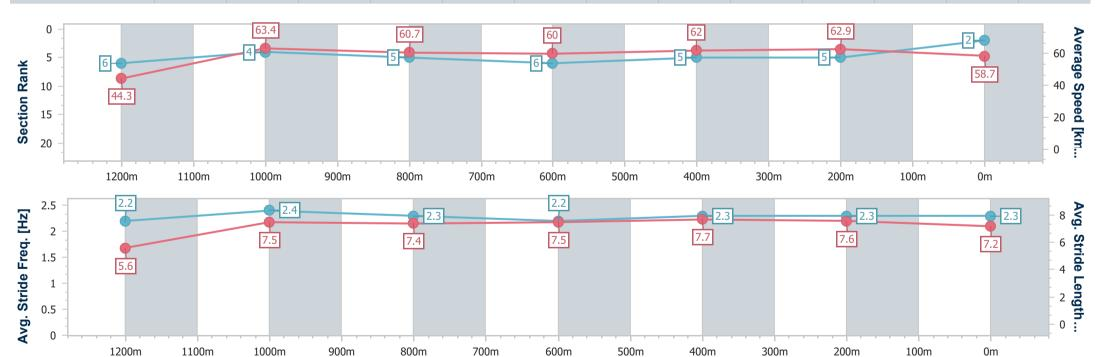
Race 5: ALLCHIN AIRCONDITIONING & REFRIGERATION BENCHMARK 58 Handicap - 1300m



14 June 2024 - 17:50 Track Rating: Soft 6, Weather: Fine, Rail Position: +7m 400m-W/Post; +9m Remainder

Section	Overall	1200m	1000m	800m	600m	400m	200m	
Section Times	1:18.92 [2] (0:08.09)	1:10.83 [6] (0:11.38)	0:59.45 [4] (0:11.96)	0:47.49 [5] (0:12.13)	0:35.36 [6] (0:11.65)	0:23.71 [5] (0:11.47)	0:12.24 [5] (0:12.24)	
Average Speed [km/h]	44.3	63.4	60.7	60.0	62.0	62.9	58.7	
Top Speed [km/h]	61.9	64.8	63.1	61.1	63.7	63.9	62.1	
Avg. Dist. to Rail [m]	4.6	4.0	3.2	1.6	1.1	3.3	5.4	
Avg. Stride Freq. [Hz]	2.2	2.4	2.3	2.2	2.3	2.3	2.3	
Avg. Stride Length [m]	5.6	7.5	7.4	7.5	7.7	7.6	7.2	

RACING



Report Created: Fri 14 June 2024 18:37 GMT+10

[] Ranking at each section and finish

-:--- No data available at this section

NA No data available



Page 6/16

Horse/Jockey Name	Hallside Martini
Final Rank	3
Fastest Section Time (Section)	0:08.55 (Overall)
Top Speed [km/h] (Section)	65.3 (400m)
Race State	Finished

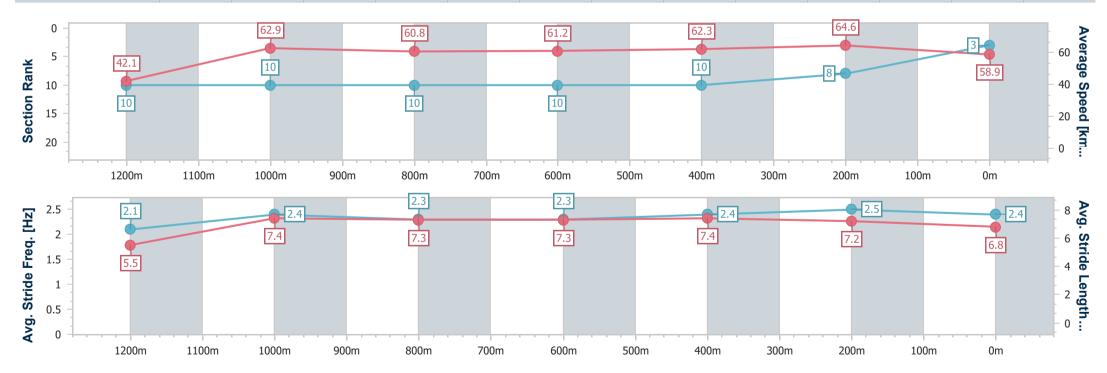
Race 5: ALLCHIN AIRCONDITIONING & REFRIGERATION BENCHMARK 58 Handicap - 1300m 14 June 2024 - 17:50



Track Rating: Soft 6, Weather: Fine, Rail Position: +7m 400m-W/Post; +9m Remainder

Section	Overall	1200m	1000m	800m	600m	400m	200m			
Section Times	1:18.95 [3] (0:08.55)	1:10.40 [10] (0:11.46)	0:58.94 [10] (0:11.93)	0:47.01 [10] (0:11.97)	0:35.04 [10] (0:11.68)	0:23.36 [10] (0:11.18)	0:12.18 [8] (0:12.18)			
Average Speed [km/h]	42.1	62.9	60.8	61.2	62.3	64.6	58.9			
Top Speed [km/h]	59.4	64.6	62.5	62.9	64.4	65.3	63.3			
Avg. Dist. to Rail [m]	8.9	3.9	3.5	2.6	2.0	5.5	8.3			
Avg. Stride Freq. [Hz]	2.1	2.4	2.3	2.3	2.4	2.5	2.4			
Avg. Stride Length [m]	5.5	7.4	7.3	7.3	7.4	7.2	6.8			

RACING



Report Created: Fri 14 June 2024 18:37 GMT+10

[] Ranking at each section and finish

-:--- No data available at this section

NA No data available



Page 7/16

Horse/Jockey Name	Rockin' Artie
Final Rank	4
Fastest Section Time (Section)	0:08.09 (Overall)
Top Speed [km/h] (Section)	65.3 (400m)
Race State	Finished

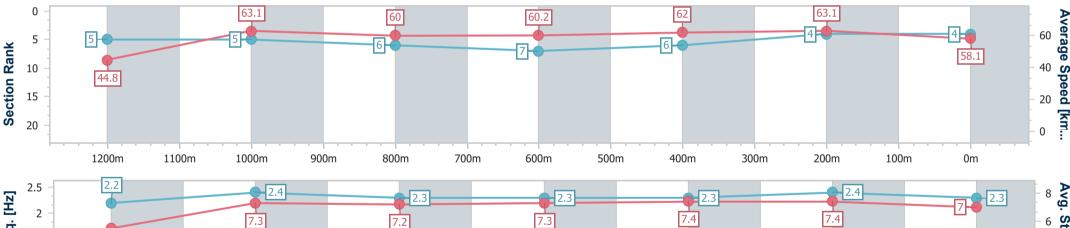
Race 5: ALLCHIN AIRCONDITIONING & REFRIGERATION BENCHMARK 58 Handicap - 1300m 14 June 2024 - 17:50

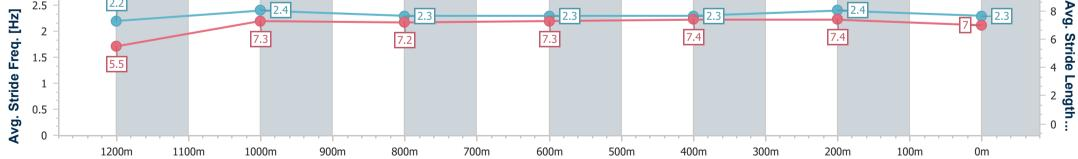


Track Rating: Soft 6, Weather: Fine, Rail Position: +7m 400m-W/Post; +9m Remainder

Section	Overall	1200m	1000m	800m	600m	400m	200m
Section Times	1:19.06 [4] (0:08.09)	1:10.97 [5] (0:11.41)	0:59.56 [5] (0:12.04)	0:47.52 [6] (0:12.05)	0:35.47 [7] (0:11.63)	0:23.84 [6] (0:11.41)	0:12.43 [4] (0:12.43)
Average Speed [km/h]	44.8	63.1	60.0	60.2	62.0	63.1	58.1
Top Speed [km/h]	61.1	64.1	62.3	61.1	63.9	65.3	60.9
Avg. Dist. to Rail [m]	2.9	2.7	2.0	1.0	0.4	1.0	2.4
Avg. Stride Freq. [Hz]	2.2	2.4	2.3	2.3	2.3	2.4	2.3
Avg. Stride Length [m]	5.5	7.3	7.2	7.3	7.4	7.4	7.0

RACING





Report Created: Fri 14 June 2024 18:37 GMT+10

[] Ranking at each section and finish

-:--- No data available at this section

NA No data available



Page 8/16

E

Т

Horse/Jockey Name	Smart As Smart
Final Rank	5
Fastest Section Time (Section)	0:08.33 (Overall)
Top Speed [km/h] (Section)	64.8 (400m)
Race State	Finished

Sunshine Coast QLD Professional

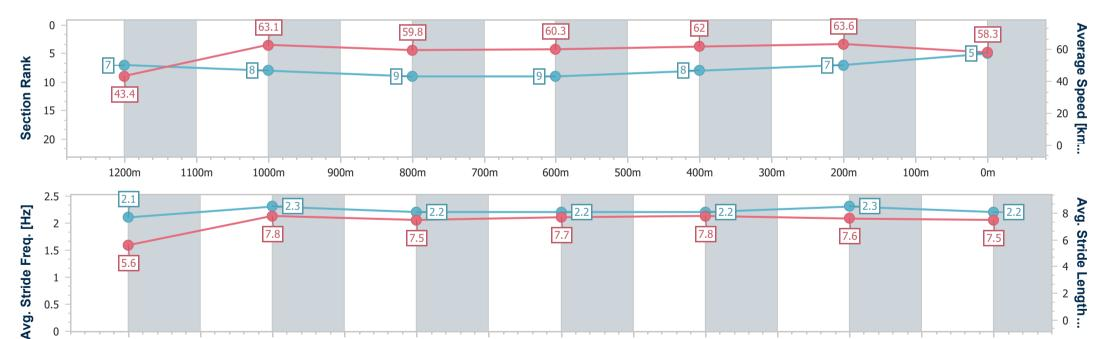
Race 5: ALLCHIN AIRCONDITIONING & REFRIGERATION BENCHMARK 58 Handicap - 1300m 14 June 2024 - 17:50



Track Rating: Soft 6, Weather: Fine, Rail Position: +7m 400m-W/Post; +9m Remainder

Section	Overall	1200m	1000m	800m	600m	400m	200m	
Section Times	1:19.10 [5] (0:08.33)	1:10.77 [7] (0:11.42)	0:59.35 [8] (0:12.06)	0:47.29 [9] (0:12.00)	0:35.29 [9] (0:11.62)	0:23.67 [8] (0:11.29)	0:12.38 [7] (0:12.38)	
Average Speed [km/h]	43.4	63.1	59.8	60.3	62.0	63.6	58.3	
Top Speed [km/h]	60.7	64.7	62.8	62.0	64.4	64.8	61.5	
Avg. Dist. to Rail [m]	3.1	2.2	1.8	0.6	0.2	2.2	4.7	
Avg. Stride Freq. [Hz]	2.1	2.3	2.2	2.2	2.2	2.3	2.2	
Avg. Stride Length [m]	5.6	7.8	7.5	7.7	7.8	7.6	7.5	

RACING



600m

500m

400m

300m

200m

data processed by

100m

0m

Page 9/16

Report Created: Fri 14 June 2024 18:37 GMT+10

1100m

1000m

900m

800m

700m

1200m

[] Ranking at each section and finish

No data available at this section (-1) =

NA No data available

0

Horse/Jockey Name	Release Le Missile
Final Rank	6
Fastest Section Time (Section)	0:08.38 (Overall)
Top Speed [km/h] (Section)	65.3 (1200m)
Race State	Finished

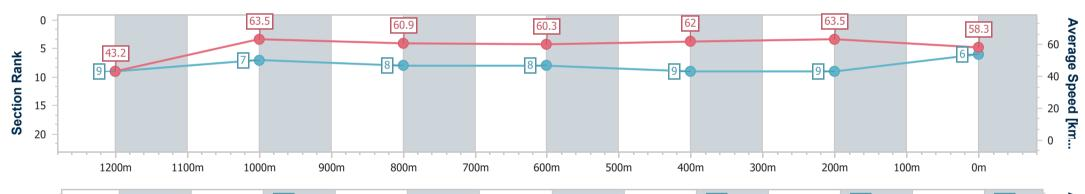
Race 5: ALLCHIN AIRCONDITIONING & REFRIGERATION BENCHMARK 58 Handicap - 1300m

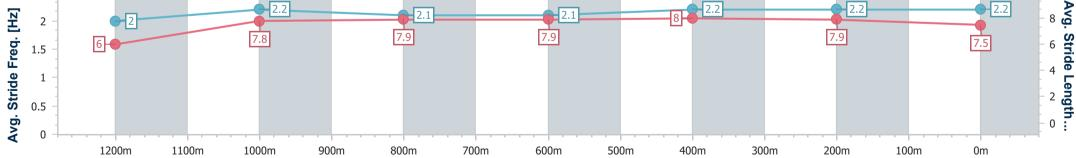


14 June 2024 - 17:50 Track Rating: Soft 6, Weather: Fine, Rail Position: +7m 400m-W/Post; +9m Remainder

Section	Overall	1200m	1000m	800m	600m	400m	200m			
Section Times	1:19.16 [6] (0:08.38)	1:10.78 [9] (0:11.33)	0:59.45 [7] (0:11.90)	0:47.55 [8] (0:12.17)	0:35.38 [8] (0:11.66)	0:23.72 [9] (0:11.34)	0:12.38 [9] (0:12.38)			
Average Speed [km/h]	43.2	63.5	60.9	60.3	62.0	63.5	58.3			
Top Speed [km/h]	61.5	65.3	62.6	61.8	63.6	64.9	60.1			
Avg. Dist. to Rail [m]	5.8	3.7	3.2	2.5	1.4	2.9	5.7			
Avg. Stride Freq. [Hz]	2.0	2.2	2.1	2.1	2.2	2.2	2.2			
Avg. Stride Length [m]	6.0	7.8	7.9	7.9	8.0	7.9	7.5			

RACING





Report Created: Fri 14 June 2024 18:37 GMT+10

[] Ranking at each section and finish

-:--- No data available at this section

NA No data available



Page 10/16

<u> </u>	

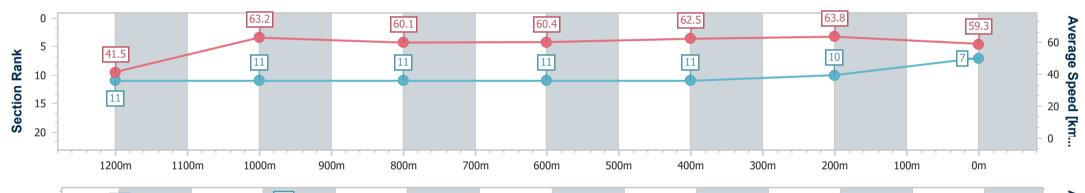
Horse/Jockey Name	Rephrase
Final Rank	7
Fastest Section Time (Section)	0:08.66 (Overall)
Top Speed [km/h] (Section)	64.8 (400m)
Race State	Finished

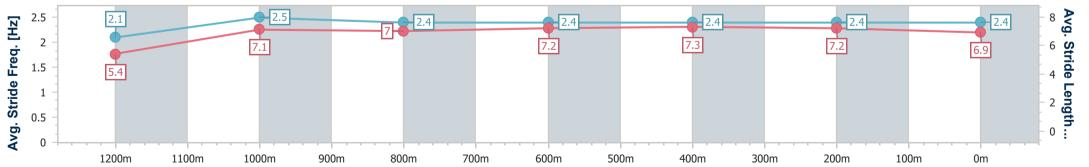
Race 5: ALLCHIN AIRCONDITIONING & REFRIGERATION BENCHMARK 58 Handicap - 1300m 14 June 2024 - 17:50



Track Rating: Soft 6, Weather: Fine, Rail Position: +7m 400m-W/Post; +9m Remainder

	Section	Overall	1200m	1000m	800m	600m	400m	200m				
	Section Times	1:19.26 [7] (0:08.66)	1:10.60 [11] (0:11.40)	0:59.20 [11] (0:12.09)	0:47.11 [11] (0:12.02)	0:35.09 [11] (0:11.66)	0:23.43 [11] (0:11.27)	0:12.16 [10] (0:12.16)				
4	Average Speed [km/h]	41.5	63.2	60.1	60.4	62.5	63.8	59.3				
	Top Speed [km/h]	59.6	64.6	62.4	63.1	63.5	64.8	62.5				
	Avg. Dist. to Rail [m]	7.5	1.5	2.0	1.5	2.1	2.6	0.7				
	Avg. Stride Freq. [Hz]	2.1	2.5	2.4	2.4	2.4	2.4	2.4				
	vg. Stride Length [m]	5.4	7.1	7.0	7.2	7.3	7.2	6.9				





Report Created: Fri 14 June 2024 18:37 GMT+10

[] Ranking at each section and finish

-:--- No data available at this section

NA No data available



Page 11/16

Horse/Jockey Name	Whiskey And Beer
Final Rank	8
Fastest Section Time (Section)	0:08.03 (Overall)
Top Speed [km/h] (Section)	63.9 (1000m)
Race State	Finished

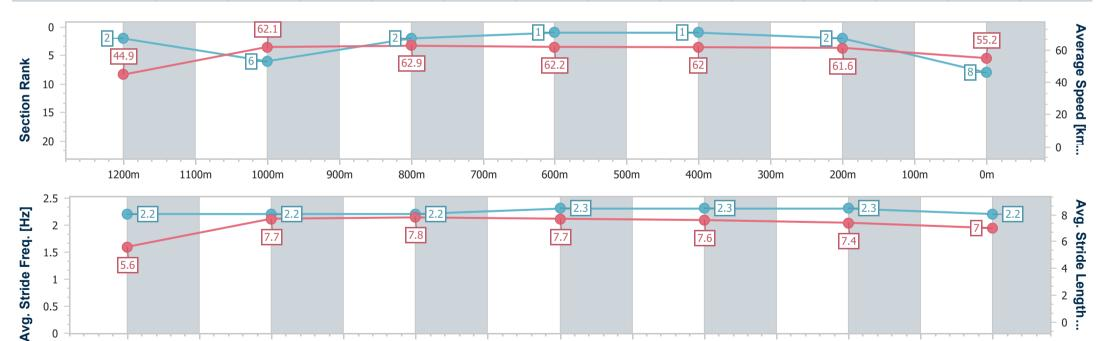
Race 5: ALLCHIN AIRCONDITIONING & REFRIGERATION BENCHMARK 58 Handicap - 1300m



14 June 2024 - 17:50 Track Rating: Soft 6, Weather: Fine, Rail Position: +7m 400m-W/Post; +9m Remainder

Section	Overall	1200m	1000m	800m	600m	400m	200m	
Section Times	1:19.41 [8] (0:08.03)	1:11.38 [2] (0:11.58)	0:59.80 [6] (0:11.57)	0:48.23 [2] (0:11.78)	0:36.45 [1] (0:11.70)	0:24.75 [1] (0:11.69)	0:13.06 [2] (0:13.06)	
Average Speed [km/h]	44.9	62.1	62.9	62.2	62.0	61.6	55.2	
Top Speed [km/h]	61.8	63.3	63.9	62.8	63.2	63.2	59.3	
Avg. Dist. to Rail [m]	12.0	6.4	3.9	2.7	1.8	1.3	1.2	
Avg. Stride Freq. [Hz]	2.2	2.2	2.2	2.3	2.3	2.3	2.2	
Avg. Stride Length [m]	5.6	7.7	7.8	7.7	7.6	7.4	7.0	

RACING



600m

500m

400m

300m

200m

data processed by

100m

0m

Page 12/16

Report Created: Fri 14 June 2024 18:37 GMT+10

1100m

1000m

900m

800m

700m

1200m

[] Ranking at each section and finish

-:--- No data available at this section

NA No data available

Horse/Jockey Name	Reign Of Power
Final Rank	9
Fastest Section Time (Section)	0:07.97 (Overall)
Top Speed [km/h] (Section)	66.0 (1200m)
Race State	Finished

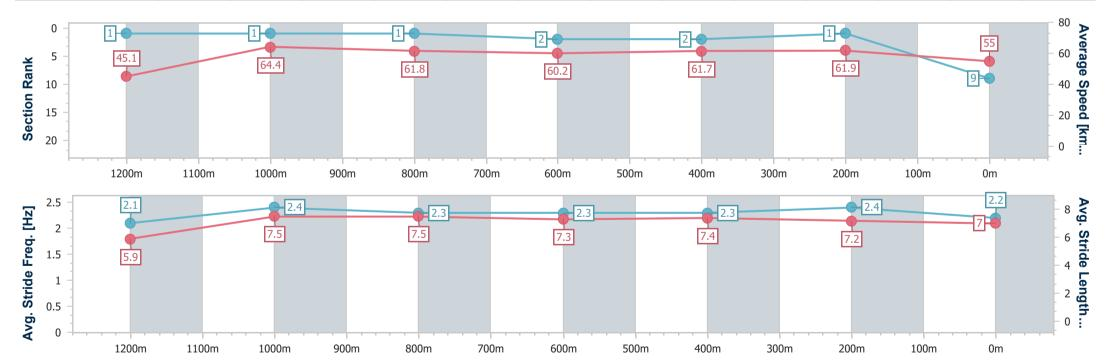
Race 5: ALLCHIN AIRCONDITIONING & REFRIGERATION BENCHMARK 58 Handicap - 1300m 14 June 2024 - 17:50



Track Rating: Soft 6, Weather: Fine, Rail Position: +7m 400m-W/Post; +9m Remainder

Section	Overall	1200m	1000m	800m	600m	400m	200m		
Section Times	1:19.41 [9] (0:07.97)	1:11.44 [1] (0:11.21)	1:00.23 [1] (0:11.78)	0:48.45 [1] (0:12.07)	0:36.38 [2] (0:11.64)	0:24.74 [2] (0:11.67)	0:13.07 [1] (0:13.07)		
Average Speed [km/h]	45.1	64.4	61.8	60.2	61.7	61.9	55.0		
Top Speed [km/h]	63.2	66.0	65.4	62.0	63.8	63.6	58.4		
Avg. Dist. to Rail [m]	10.5	7.2	4.1	1.7	0.5	0.4	0.3		
Avg. Stride Freq. [Hz]	2.1	2.4	2.3	2.3	2.3	2.4	2.2		
Avg. Stride Length [m]	5.9	7.5	7.5	7.3	7.4	7.2	7.0		

RACING



Report Created: Fri 14 June 2024 18:37 GMT+10

[] Ranking at each section and finish

-:--- No data available at this section

NA No data available



Page 13/16

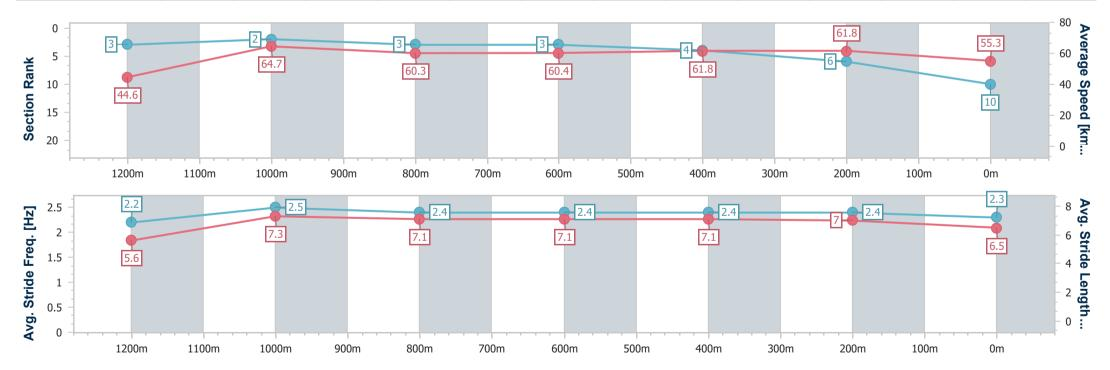
Horse/Jockey Name	Private Tender
Final Rank	10
Fastest Section Time (Section)	0:08.06 (Overall)
Top Speed [km/h] (Section)	65.7 (1200m)
Race State	Finished

Race 5: ALLCHIN AIRCONDITIONING & REFRIGERATION BENCHMARK 58 Handicap - 1300m 14 June 2024 - 17:50



Track Rating: Soft 6, Weather: Fine, Rail Position: +7m 400m-W/Post; +9m Remainder

Section	Overall	1200m	1000m	800m	600m	400m	200m
Section Times	1:19.69 [10] (0:08.06)	1:11.63 [3] (0:11.17)	1:00.46 [2] (0:12.01)	0:48.45 [3] (0:12.06)	0:36.39 [3] (0:11.72)	0:24.67 [4] (0:11.68)	0:12.99 [6] (0:12.99)
Average Speed [km/h]	44.6	64.7	60.3	60.4	61.8	61.8	55.3
Top Speed [km/h]	63.1	65.7	63.4	61.8	62.6	63.5	59.2
Avg. Dist. to Rail [m]	8.5	6.0	3.1	1.9	1.1	3.6	4.1
Avg. Stride Freq. [Hz]	2.2	2.5	2.4	2.4	2.4	2.4	2.3
Avg. Stride Length [m]	5.6	7.3	7.1	7.1	7.1	7.0	6.5



Report Created: Fri 14 June 2024 18:37 GMT+10

[] Ranking at each section and finish

-:--- No data available at this section

NA No data available



Page 14/16

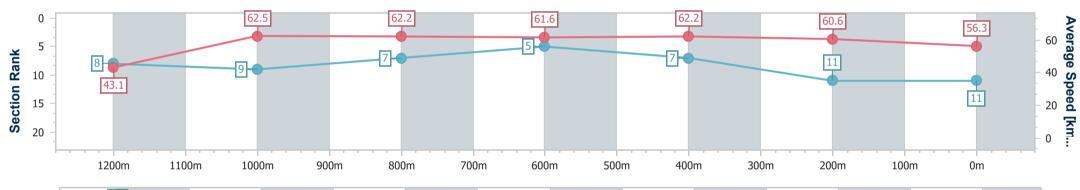
Horse/Jockey Name	Knight Batchelor
Final Rank	11
Fastest Section Time (Section)	0:08.34 (Overall)
Top Speed [km/h] (Section)	63.7 (1200m)
Race State	Finished

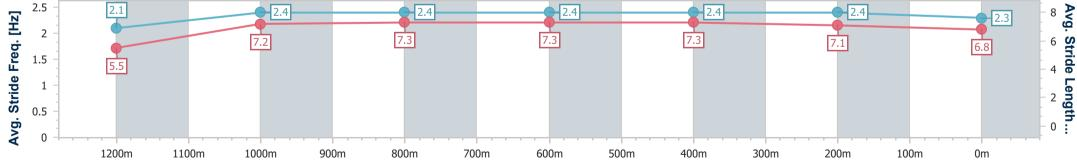
Race 5: ALLCHIN AIRCONDITIONING & REFRIGERATION BENCHMARK 58 Handicap - 1300m 14 June 2024 - 17:50



Track Rating: Soft 6, Weather: Fine, Rail Position: +7m 400m-W/Post; +9m Remainder

Section	Overall	1200m	1000m	800m	600m	400m	200m
Section Times	1:19.94 [11] (0:08.34)	1:11.60 [8] (0:11.54)	1:00.06 [9] (0:11.71)	0:48.35 [7] (0:11.94)	0:36.41 [5] (0:11.73)	0:24.68 [7] (0:11.89)	0:12.79 [11] (0:12.79)
Average Speed [km/h]	43.1	62.5	62.2	61.6	62.2	60.6	56.3
Top Speed [km/h]	59.8	63.7	63.5	62.8	63.5	62.4	59.2
Avg. Dist. to Rail [m]	7.6	5.1	3.8	3.4	2.9	5.0	4.7
Avg. Stride Freq. [Hz]	2.1	2.4	2.4	2.4	2.4	2.4	2.3
Avg. Stride Length [m]	5.5	7.2	7.3	7.3	7.3	7.1	6.8





Report Created: Fri 14 June 2024 18:37 GMT+10

[] Ranking at each section and finish

-:--- No data available at this section

NA No data available



Page 15/16

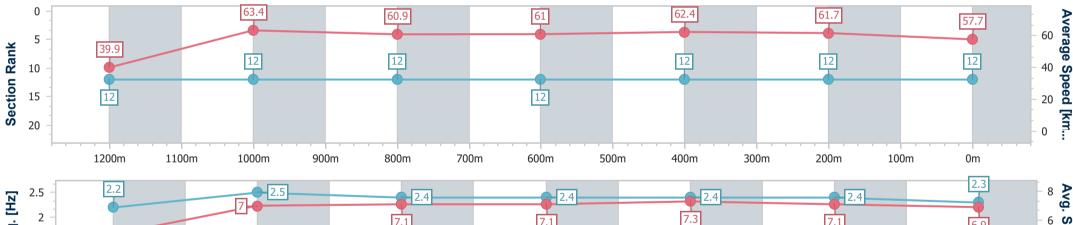
Horse/Jockey Name	Epicurious
Final Rank	12
Fastest Section Time (Section)	0:09.01 (Overall)
Top Speed [km/h] (Section)	65.2 (1200m)
Race State	Finished

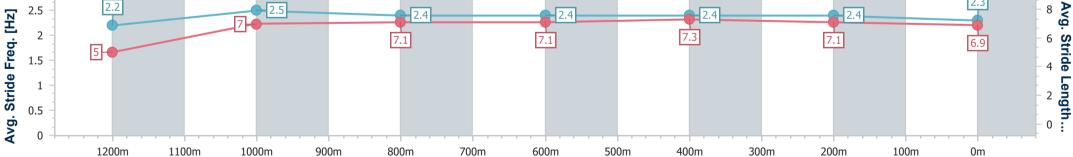
Race 5: ALLCHIN AIRCONDITIONING & REFRIGERATION BENCHMARK 58 Handicap - 1300m 14 June 2024 - 17:50



Track Rating: Soft 6, Weather: Fine, Rail Position: +7m 400m-W/Post; +9m Remainder

Section	Overall	1200m	1000m	800m	600m	400m	200m			
Section Times	1:20.00 [12] (0:09.01)	1:10.99 [12] (0:11.33)	0:59.66 [12] (0:11.93)	0:47.73 [12] (0:11.90)	0:35.83 [12] (0:11.70)	0:24.13 [12] (0:11.66)	0:12.47 [12] (0:12.47)			
Average Speed [km/h]	39.9	63.4	60.9	61.0	62.4	61.7	57.7			
Top Speed [km/h]	58.5	65.2	63.9	63.8	64.1	62.7	60.4			
Avg. Dist. to Rail [m]	5.0	2.9	2.4	1.6	2.3	4.9	3.6			
Avg. Stride Freq. [Hz]	2.2	2.5	2.4	2.4	2.4	2.4	2.3			
Avg. Stride Length [m]	5.0	7.0	7.1	7.1	7.3	7.1	6.9			





Report Created: Fri 14 June 2024 18:37 GMT+10

[] Ranking at each section and finish

-:--- No data available at this section

NA No data available



Page 16/16