

Race 5: SKY RACING GUNSYND CLASSIC - 1600m

15 June 2024 - 14:06



Track Rating: Good 3, Weather: Fine, Rail Position: +4.5m Entire

Section Field		S				Overall 1:35.03 (0:13.75)	1400m 1:21.28 (0:10.79)	1200m 1:10.49 (0:11.29)	1000m 0:59.20 (0:12.07)	800m 0:47.13 (0:12.12)	600m 0:35.01 (0:11.51)	400m 0:23.50 (0:11.32)	Last 600m 0:35.01	
Rank	TA	B Horse/Jockey	Barrier	Top Speed [km/h]	Fastest Section									Distance Travelled [m]
1	5	BASES LOADED	15	69.1	0:10.71	1:35.03 [1]	1:21.20 [5]	1:10.49 [1]	0:59.20 [1]	0:47.13 [1]	0:35.01 [1]	0:23.50 [1]	0:35.01	
		Tim Clark		1400m	1400m	(0:13.83)	(0:10.71)	(0:11.29)	(0:12.07)	(0:12.12)	(0:11.51)	(0:11.32)		
2	8	PORT LOCKROY	11	66.7	0:10.94	1:35.36 [2]	1:21.19 [11]	1:10.10 [10]	0:58.33 [12]	0:46.25 [13]	0:34.13 [13]	0:22.80 [10]	0:34.13	+5
		Ryan Maloney		400m	400m	(0:14.17)	(0:11.09)	(0:11.77)	(0:12.08)	(0:12.12)	(0:11.33)	(0:10.94)		
3	10	MCHALE	6	66.9	0:11.04	1:35.53 [3]	1:21.59 [6]	1:10.55 [6]	0:58.94 [7]	0:46.97 [6]	0:34.79 [6]	0:23.35 [2]	0:34.79	+8
		Mark Zahra		1400m	1400m	(0:13.94)	(0:11.04)	(0:11.61)	(0:11.97)	(0:12.18)	(0:11.44)	(0:11.13)		
4	3	RAZORS	3	66.0	0:11.12	1:35.72 [4]	1:21.94 [3]	1:10.82 [5]	0:59.14 [6]	0:47.10 [7]	0:34.94 [7]	0:23.22 [7]	0:34.94	+2
		James McDonald		1400m	1400m	(0:13.78)	(0:11.12)	(0:11.68)	(0:12.04)	(0:12.16)	(0:11.72)	(0:11.35)		
5	11	WINSOME STAR	5	66.4	0:11.04	1:35.72 [5]	1:21.46 [14]	1:10.41 [12]	0:58.72 [11]	0:46.73 [11]	0:34.61 [11]	0:23.04 [11]	0:34.61	+6
		Robbie Dolan		1400m	400m	(0:14.26)	(0:11.05)	(0:11.69)	(0:11.99)	(0:12.12)	(0:11.57)	(0:11.04)		
6	1	CHRYSAOR	18	67.5	0:10.98	1:35.88 [6]	1:21.77 [9]	1:10.53 [13]	0:58.60 [15]	0:46.55 [16]	0:34.42 [15]	0:23.06 [13]	0:34.42	+7
		Tommy Berry		400m	400m	(0:14.11)	(0:11.24)	(0:11.93)	(0:12.05)	(0:12.13)	(0:11.36)	(0:10.98)		
7	4	SNOW PATROL	16	66.4	0:11.09	1:35.93 [7]	1:21.46 [17]	1:10.25 [17]	0:58.36 [17]	0:46.32 [17]	0:34.28 [17]	0:23.02 [15]	0:34.28	+4
		Blake Shinn		400m	400m	(0:14.47)	(0:11.21)	(0:11.89)	(0:12.04)	(0:12.04)	(0:11.26)	(0:11.09)		
8	14	PIER PRESSURE	8	67.1	0:11.02	1:36.00 [8]	1:22.23 [2]	1:11.21 [4]	0:59.64 [4]	0:47.66 [4]	0:35.45 [4]	0:23.65 [6]	0:35.45	+3
		Andrew Mallyon		1400m	1400m	(0:13.77)	(0:11.02)	(0:11.57)	(0:11.98)	(0:12.21)	(0:11.80)	(0:11.42)		
9	2	AMUR	12	66.1	0:11.11	1:36.04 [9]	1:21.58 [16]	1:10.47 [15]	0:58.79 [14]	0:46.74 [14]	0:34.62 [14]	0:23.12 [16]	0:34.62	+4
		James Orman		1400m	1400m	(0:14.46)	(0:11.11)	(0:11.68)	(0:12.05)	(0:12.12)	(0:11.50)	(0:11.20)		
10	9	GERIATRIX	4	66.1	0:11.11	1:36.08 [10]	1:22.12 [7]	1:11.01 [8]	0:59.33 [8]	0:47.44 [8]	0:35.07 [8]	0:23.32 [12]	0:35.07	+7
		Craig Williams		400m	1400m	(0:13.96)	(0:11.11)	(0:11.68)	(0:11.89)	(0:12.37)	(0:11.75)	(0:11.20)		

Scratched: More Trouble (#7), Miss Aria (#13)

Report Created: Sat 15 June 2024 14:26 GMT+10 (Note: Timing is based on position data)

[] Ranking at each section and finish

-:--- No data available at this section

NA No data available

SCN Saddle cloth number

DNF Did not finish

DNT Did not track



Page 1/21



Race 5: SKY RACING GUNSYND CLASSIC - 1600m

15 June 2024 - 14:06



Track Rating: Good 3, Weather: Fine, Rail Position: +4.5m Entire

Sectio Field						Overall 1:35.03 (0:13.75)	1400m 1:21.28 (0:10.79)	1200m 1:10.49 (0:11.29)	1000m 0:59.20 (0:12.07)	800m 0:47.13 (0:12.12)	600m 0:35.01 (0:11.51)	400m 0:23.50 (0:11.32)	Last 600m 0:35.01	
Rank	TAB	Horse/Jockey	Barrier	Top Speed [km/h]	Fastest Section									Distance Travelled [m]
11	19	HIYAAM PROUD	13	67.2	0:10.92	1:36.08 [11]	1:21.96 [10]	1:11.04 [7]	0:59.69 [5]	0:47.64 [5]	0:35.52 [5]	0:23.77 [5]	0:35.52	+11
		Jason Collett		1400m	1400m	(0:14.12)	(0:10.92)	(0:11.35)	(0:12.05)	(0:12.12)	(0:11.75)	(0:11.48)		
12	18	DANGEROUS LIAISONS	9	66.9	0:11.10	1:36.28 [12]	1:22.07 [13]	1:10.97 [11]	0:59.29 [10]	0:47.30 [10]	0:35.26 [10]	0:23.78 [8]	0:35.26	+5
		Daniel Stackhouse		1400m	1400m	(0:14.21)	(0:11.10)	(0:11.68)	(0:11.99)	(0:12.04)	(0:11.48)	(0:11.30)		
13	16	GREY ICE	2	66.4	0:11.21	1:36.30 [13]	1:22.10 [12]	1:10.89 [14]	0:59.16 [13]	0:47.25 [12]	0:35.09 [12]	0:23.48 [14]	0:35.09	-2
		Martin Harley		Overall	1400m	(0:14.20)	(0:11.21)	(0:11.73)	(0:11.91)	(0:12.16)	(0:11.61)	(0:11.32)		
14	15	MARY SHAN	14	67.7	0:10.89	1:36.35 [14]	1:22.53 [4]	1:11.64 [3]	1:00.16 [2]	0:48.05 [3]	0:35.88 [3]	0:24.04 [4]	0:35.88	+5
		Tyler Schiller		1400m	1400m	(0:13.82)	(0:10.89)	(0:11.48)	(0:12.11)	(0:12.17)	(0:11.84)	(0:11.65)		
15	17	EXTRAORDINAIRE	10	65.2	0:11.18	1:36.43 [15]	1:22.02 [15]	1:10.81 [16]	0:59.03 [16]	0:47.10 [15]	0:34.96 [16]	0:23.29 [17]	0:34.96	+0
		Cejay Graham		400m	400m	(0:14.41)	(0:11.21)	(0:11.78)	(0:11.93)	(0:12.14)	(0:11.67)	(0:11.18)		
16	12	TRIFLING	1	65.6	0:11.14	1:36.56 [16]	1:22.57 [8]	1:11.43 [9]	0:59.69 [9]	0:47.70 [9]	0:35.54 [9]	0:24.04 [9]	0:35.54	-1
		Michael Rodd		1400m	1400m	(0:13.99)	(0:11.14)	(0:11.74)	(0:11.99)	(0:12.16)	(0:11.50)	(0:11.52)		
17	6	INVINCIBLE SPY	7	67.5	0:10.89	1:36.99 [17]	1:23.24 [1]	1:12.35 [2]	1:00.80 [2]	0:48.80 [2]	0:36.65 [2]	0:24.78 [3]	0:36.65	-1
		Regan Bayliss		1400m	1400m	(0:13.75)	(0:10.89)	(0:11.55)	(0:12.00)	(0:12.15)	(0:11.87)	(0:11.85)		

Scratched: More Trouble (#7), Miss Aria (#13)

Report Created: Sat 15 June 2024 14:26 GMT+10 (Note: Timing is based on position data)

[] Ranking at each section and finish

No data available at this section -0-----

No data available NA

SCN Saddle cloth number DNF Did not finish

DNT

Did not track



Page 2/21



Race 5: SKY RACING GUNSYND CLASSIC - 1600m

15 June 2024 - 14:06



Track Rating: Good 3, Weather: Fine, Rail Position: +4.5m Entire

Sectio Field		S				200m 0:12.18 (0:12.18)				t 600m 35.01	
Rank	TAI	B Horse/Jockey	Barrier	Top Speed [km/h]	Fastest Section		Margin				Distance Travelled [m]
1	5	BASES LOADED	15	69.1	0:10.71	0:12.18 [1]	1:35.03		0:	35.01	
		Tim Clark		1400m	1400m	(0:12.18)					
2	8	PORT LOCKROY	11	66.7	0:10.94	0:11.86 [3]	1.99L		0:	34.13	+5
		Ryan Maloney		400m	400m	(0:11.86)					
3	10	MCHALE	6	66.9	0:11.04	0:12.22 [2]	2.98L		0:	34.79	+8
		Mark Zahra		1400m	1400m	(0:12.22)					
4	3	RAZORS	3	66.0	0:11.12	0:11.87 [9]	4.06L		0:	34.94	+2
		James McDonald		1400m	1400m	(0:11.87)					
5	11	WINSOME STAR	5	66.4	0:11.04	0:12.00 [4]	4.1L		0:	34.61	+6
		Robbie Dolan		1400m	400m	(0:12.00)					
6	1	CHRYSAOR	18	67.5	0:10.98	0:12.08 [7]	5.03L		0:	34.42	+7
		Tommy Berry		400m	400m	(0:12.08)					
7	4	SNOW PATROL	16	66.4	0:11.09	0:11.93 [12]	5.34L		0:	34.28	+4
		Blake Shinn		400m	400m	(0:11.93)					
8	14	PIER PRESSURE	8	67.1	0:11.02	0:12.23 [5]	5.72L		0:	35.45	+3
		Andrew Mallyon		1400m	1400m	(0:12.23)					
9	2	AMUR	12	66.1	0:11.11	0:11.92 [15]	6L		0:	34.62	+4
		James Orman		1400m	1400m	(0:11.92)					
10	9	GERIATRIX	4	66.1	0:11.11	0:12.12 [10]	6.21L		0:	35.07	+7
		Craig Williams		400m	1400m	(0:12.12)					

Scratched: More Trouble (#7), Miss Aria (#13)

Report Created: Sat 15 June 2024 14:26 GMT+10 (Note: Timing is based on position data)

- [] Ranking at each section and finish
- -:--- No data available at this section

NA No data available

SCNSaddle cloth numberDNFDid not finish

DNT Did not track



Page 3/21



Race 5: SKY RACING GUNSYND CLASSIC - 1600m

15 June 2024 - 14:06



Track Rating: Good 3, Weather: Fine, Rail Position: +4.5m Entire

Sectio Field 1						200m 0:12.18 (0:12.18)			Last 600m 0:35.01	
Rank	ТАВ	Horse/Jockey	Barrier	Top Speed [km/h]	Fastest Section		Margin			Distance Travelled [m]
11	19	HIYAAM PROUD	13	67.2	0:10.92	0:12.29 [6]	6.22L		0:35.52	+11
		Jason Collett		1400m	1400m	(0:12.29)				
12	18	DANGEROUS LIAISONS	9	66.9	0:11.10	0:12.48 [8]	7.4L		0:35.26	+5
		Daniel Stackhouse		1400m	1400m	(0:12.48)				
13	16	GREY ICE	2	66.4	0:11.21	0:12.16 [16]	7.49L		0:35.09	-2
		Martin Harley		Overall	1400m	(0:12.16)				
14	15	MARY SHAN	14	67.7	0:10.89	0:12.39 [10]	7.77L		0:35.88	+5
		Tyler Schiller		1400m	1400m	(0:12.39)				
15	17	EXTRAORDINAIRE	10	65.2	0:11.18	0:12.11 [17]	8.28L		0:34.96	+0
		Cejay Graham		400m	400m	(0:12.11)				
16	12	TRIFLING	1	65.6	0:11.14	0:12.52 [13]	9.05L		0:35.54	-1
		Michael Rodd		1400m	1400m	(0:12.52)				
17	6	INVINCIBLE SPY	7	67.5	0:10.89	0:12.93 [14]	11.55L		0:36.65	-1
		Regan Bayliss		1400m	1400m	(0:12.93)				

Scratched: More Trouble (#7), Miss Aria (#13)

Report Created: Sat 15 June 2024 14:26 GMT+10 (Note: Timing is based on position data)

[] Ranking at each section and finish

-:--- No data available at this section

NA No data available

SCN Saddle cloth number DNF Did not finish

DNT Did not track



Horse/Jockey Name	Bases Loaded
Final Rank	1
Fastest Section Time (Section)	0:10.71 (1400m)
Top Speed [km/h] (Section)	69.1 (1400m)
Race State	Finished

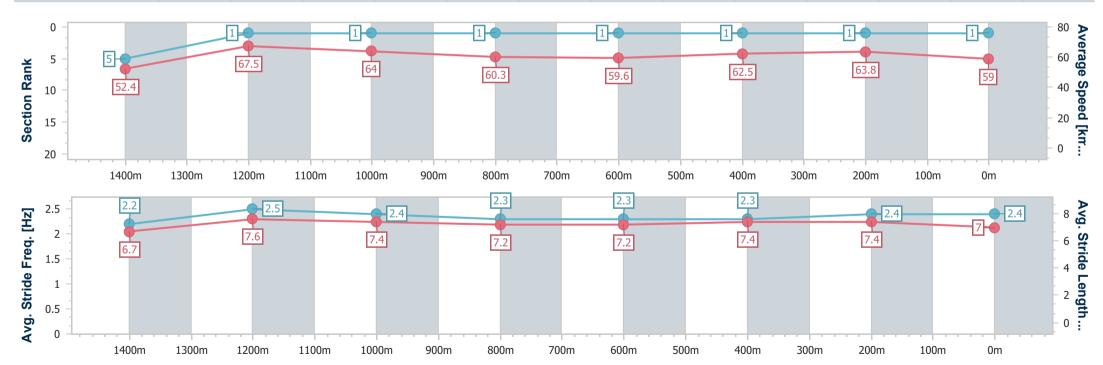
Race 5: SKY RACING GUNSYND CLASSIC - 1600m



15 June 2024 - 14:06 Track Rating: Good 3, Weather: Fine, Rail Position: +4.5m Entire

Section	Overall	1400m	1200m	1000m	800m	600m	400m	200m			
Section Times	1:35.03 [1] (0:13.83)	1:21.20 [5] (0:10.71)	1:10.49 [1] (0:11.29)	0:59.20 [1] (0:12.07)	0:47.13 [1] (0:12.12)	0:35.01 [1] (0:11.51)	0:23.50 [1] (0:11.32)	0:12.18 [1] (0:12.18)			
Average Speed [km/h]	52.4	67.5	64.0	60.3	59.6	62.5	63.8	59.0			
Top Speed [km/h]	66.7	69.1	65.6	62.3	61.5	64.6	64.5	61.9			
Avg. Dist. to Rail [m]	14.1	7.8	3.3	1.9	1.0	0.3	1.2	2.1			
Avg. Stride Freq. [Hz]	2.2	2.5	2.4	2.3	2.3	2.3	2.4	2.4			
Avg. Stride Length [m]	6.7	7.6	7.4	7.2	7.2	7.4	7.4	7.0			

TAB



Report Created: Sat 15 June 2024 14:26 GMT+10

[] Ranking at each section and finish

-:--- No data available at this section

NA No data available



Page 5/21

Horse/Jockey Name	Port Lockroy
Final Rank	2
Fastest Section Time (Section)	0:10.94 (400m)
Top Speed [km/h] (Section)	66.7 (400m)
Race State	Finished

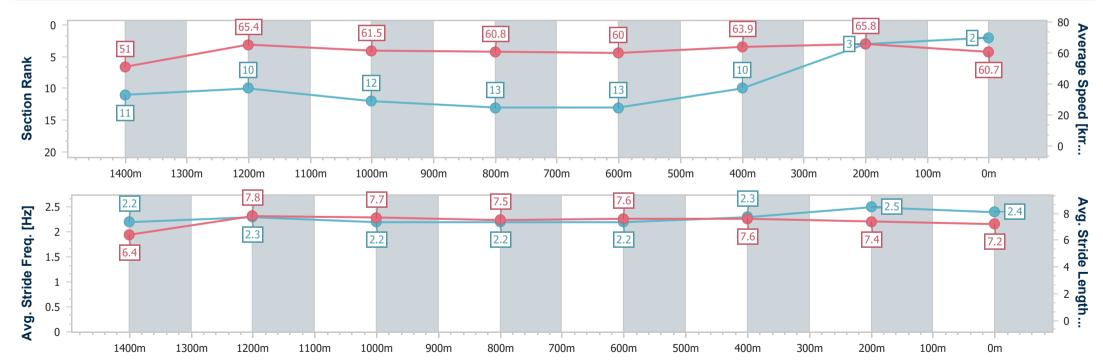
Race 5: SKY RACING GUNSYND CLASSIC - 1600m



15 June 2024 - 14:06 Track Rating: Good 3, Weather: Fine, Rail Position: +4.5m Entire

Section	Overall	1400m	1200m	1000m	800m	600m	400m	200m			
Section Times	1:35.36 [2] (0:14.17)	1:21.19 [11] (0:11.09)	1:10.10 [10] (0:11.77)	0:58.33 [12] (0:12.08)	0:46.25 [13] (0:12.12)	0:34.13 [13] (0:11.33)	0:22.80 [10] (0:10.94)	0:11.86 [3] (0:11.86)			
Average Speed [km/h]	51.0	65.4	61.5	60.8	60.0	63.9	65.8	60.7			
Top Speed [km/h]	65.1	66.1	63.7	62.1	60.7	65.7	66.7	64.7			
Avg. Dist. to Rail [m]	9.4	5.1	5.4	4.9	2.2	1.5	5.5	4.8			
Avg. Stride Freq. [Hz]	2.2	2.3	2.2	2.2	2.2	2.3	2.5	2.4			
Avg. Stride Length [m]	6.4	7.8	7.7	7.5	7.6	7.6	7.4	7.2			

TAB



Report Created: Sat 15 June 2024 14:26 GMT+10

[] Ranking at each section and finish

-:--- No data available at this section

NA No data available



Page 6/21

Horse/Jockey Name	Mchale
Final Rank	3
Fastest Section Time (Section)	0:11.04 (1400m)
Top Speed [km/h] (Section)	66.9 (1400m)
Race State	Finished

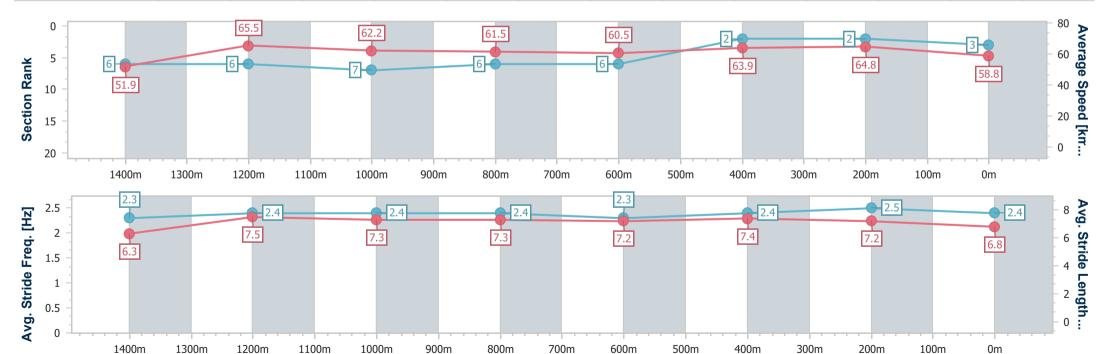




15 June 2024 - 14:06 Track Rating: Good 3, Weather: Fine, Rail Position: +4.5m Entire

Section	Overall	1400m	1200m	1000m	800m	600m	400m	200m			
Section Times	1:35.53 [3] (0:13.94)	1:21.59 [6] (0:11.04)	1:10.55 [6] (0:11.61)	0:58.94 [7] (0:11.97)	0:46.97 [6] (0:12.18)	0:34.79 [6] (0:11.44)	0:23.35 [2] (0:11.13)	0:12.22 [2] (0:12.22)			
Average Speed [km/h]	51.9	65.5	62.2	61.5	60.5	63.9	64.8	58.8			
Top Speed [km/h]	64.9	66.9	64.5	62.2	60.8	66.5	66.6	62.2			
Avg. Dist. to Rail [m]	5.9	4.2	4.9	5.1	4.6	3.1	4.3	4.3			
Avg. Stride Freq. [Hz]	2.3	2.4	2.4	2.4	2.3	2.4	2.5	2.4			
Avg. Stride Length [m]	6.3	7.5	7.3	7.3	7.2	7.4	7.2	6.8			

TAB



Report Created: Sat 15 June 2024 14:26 GMT+10

[] Ranking at each section and finish

-:--- No data available at this section

NA No data available



Page 7/21

Horse/Jockey Name	Razors
Final Rank	4
Fastest Section Time (Section)	0:11.12 (1400m)
Top Speed [km/h] (Section)	66.0 (1400m)
Race State	Finished

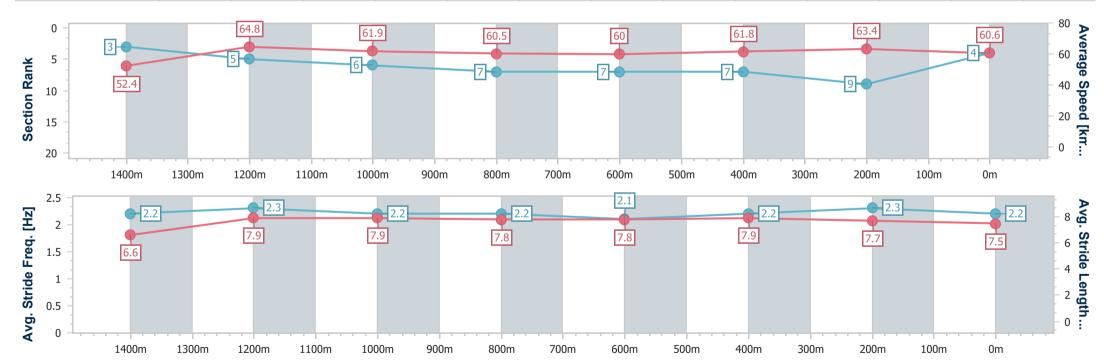




15 June 2024 - 14:06 Track Rating: Good 3, Weather: Fine, Rail Position: +4.5m Entire

Section	Overall	1400m	1200m	1000m	800m	600m	400m	200m		
Section Times	1:35.72 [4] (0:13.78)	1:21.94 [3] (0:11.12)	1:10.82 [5] (0:11.68)	0:59.14 [6] (0:12.04)	0:47.10 [7] (0:12.16)	0:34.94 [7] (0:11.72)	0:23.22 [7] (0:11.35)	0:11.87 [9] (0:11.87)		
Average Speed [km/h]	52.4	64.8	61.9	60.5	60.0	61.8	63.4	60.6		
Top Speed [km/h]	65.5	66.0	62.9	61.3	60.6	63.3	64.4	63.1		
Avg. Dist. to Rail [m]	3.6	3.0	3.0	2.9	2.3	1.7	3.4	2.4		
Avg. Stride Freq. [Hz]	2.2	2.3	2.2	2.2	2.1	2.2	2.3	2.2		
Avg. Stride Length [m]	6.6	7.9	7.9	7.8	7.8	7.9	7.7	7.5		

TAB



Report Created: Sat 15 June 2024 14:26 GMT+10

[] Ranking at each section and finish

-:--- No data available at this section

NA No data available



Page 8/21

Horse/Jockey Name	Winsome Star
Final Rank	5
Fastest Section Time (Section)	0:11.04 (400m)
Top Speed [km/h] (Section)	66.4 (1400m)
Race State	Finished

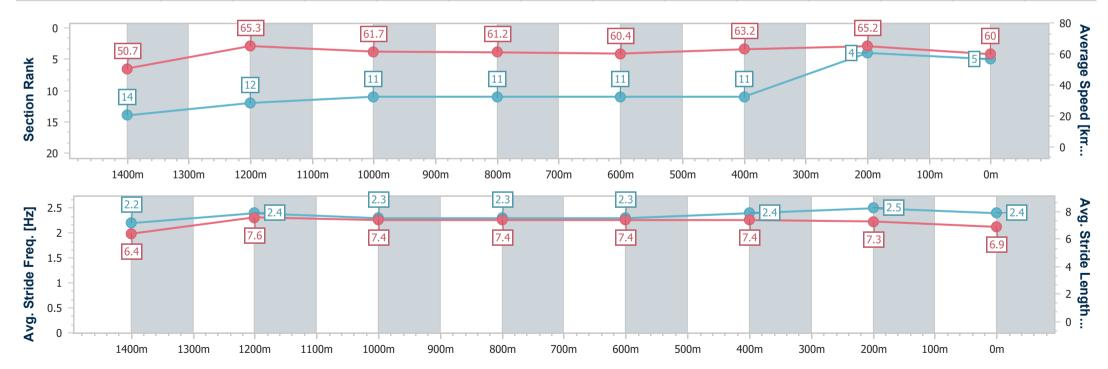




15 June 2024 - 14:06 Track Rating: Good 3, Weather: Fine, Rail Position: +4.5m Entire

Section	Overall	1400m	1200m	1000m	800m	600m	400m	200m			
Section Times	1:35.72 [5] (0:14.26)	1:21.46 [14] (0:11.05)	1:10.41 [12] (0:11.69)	0:58.72 [11] (0:11.99)	0:46.73 [11] (0:12.12)	0:34.61 [11] (0:11.57)	0:23.04 [11] (0:11.04)	0:12.00 [4] (0:12.00)			
Average Speed [km/h]	50.7	65.3	61.7	61.2	60.4	63.2	65.2	60.0			
Top Speed [km/h]	65.2	66.4	65.0	62.1	61.6	64.8	65.9	63.7			
Avg. Dist. to Rail [m]	4.5	3.0	3.9	4.1	3.1	3.6	6.0	5.0			
Avg. Stride Freq. [Hz]	2.2	2.4	2.3	2.3	2.3	2.4	2.5	2.4			
Avg. Stride Length [m]	6.4	7.6	7.4	7.4	7.4	7.4	7.3	6.9			

TAB



Report Created: Sat 15 June 2024 14:26 GMT+10

[] Ranking at each section and finish

-:--- No data available at this section

NA No data available



Page 9/21

Horse/Jockey Name	Chrysaor
Final Rank	6
Fastest Section Time (Section)	0:10.98 (400m)
Top Speed [km/h] (Section)	67.5 (400m)
Race State	Finished

Eagle Farm QLD Professional

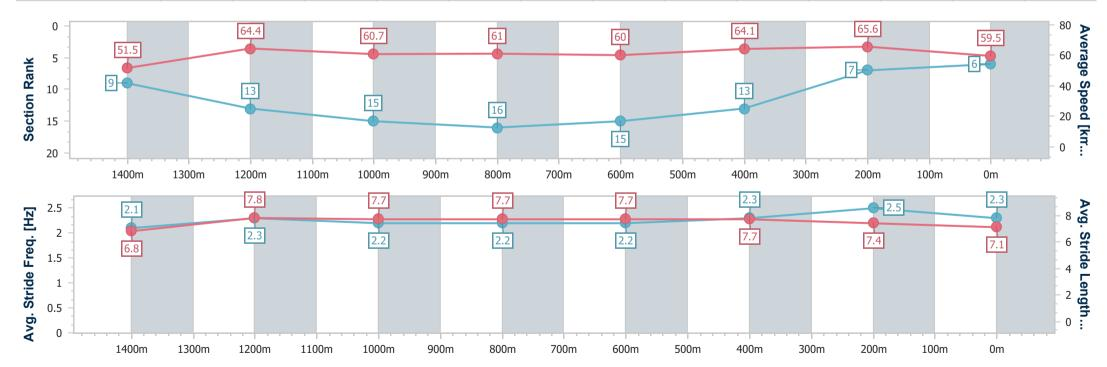
Race 5: SKY RACING GUNSYND CLASSIC - 1600m



15 June 2024 - 14:06 Track Rating: Good 3, Weather: Fine, Rail Position: +4.5m Entire

Section	Overall	1400m	1200m	1000m	800m	600m	400m	200m		
Section Times	1:35.88 [6] (0:14.11)	1:21.77 [9] (0:11.24)	1:10.53 [13] (0:11.93)	0:58.60 [15] (0:12.05)	0:46.55 [16] (0:12.13)	0:34.42 [15] (0:11.36)	0:23.06 [13] (0:10.98)	0:12.08 [7] (0:12.08)		
Average Speed [km/h]	51.5	64.4	60.7	61.0	60.0	64.1	65.6	59.5		
Top Speed [km/h]	65.6	65.7	62.1	63.2	61.6	67.2	67.5	62.5		
Avg. Dist. to Rail [m]	15.4	8.2	6.6	4.5	2.3	2.5	7.2	7.0		
Avg. Stride Freq. [Hz]	2.1	2.3	2.2	2.2	2.2	2.3	2.5	2.3		
Avg. Stride Length [m]	6.8	7.8	7.7	7.7	7.7	7.7	7.4	7.1		

TAB



Report Created: Sat 15 June 2024 14:26 GMT+10

[] Ranking at each section and finish

No data available at this section $\{a_i^*\}_{i=1,\dots,n-1}$

No data available NA



Page 10/21

Horse/Jockey Name	Snow Patrol
Final Rank	7
Fastest Section Time (Section)	0:11.09 (400m)
Top Speed [km/h] (Section)	66.4 (400m)
Race State	Finished

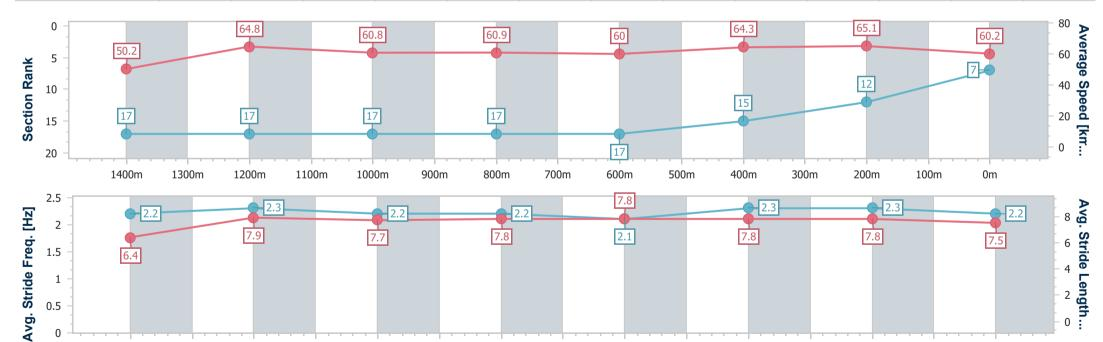




15 June 2024 - 14:06 Track Rating: Good 3, Weather: Fine, Rail Position: +4.5m Entire

Section	Overall	1400m	1200m	1000m	800m	600m	400m	200m
Section Times	1:35.93 [7] (0:14.47)	1:21.46 [17] (0:11.21)	1:10.25 [17] (0:11.89)	0:58.36 [17] (0:12.04)	0:46.32 [17] (0:12.04)	0:34.28 [17] (0:11.26)	0:23.02 [15] (0:11.09)	0:11.93 [12] (0:11.93)
Average Speed [km/h]	50.2	64.8	60.8	60.9	60.0	64.3	65.1	60.2
Top Speed [km/h]	64.0	65.3	63.5	62.8	61.3	66.2	66.4	62.0
Avg. Dist. to Rail [m]	13.8	5.4	5.9	3.7	0.9	2.2	7.7	8.1
Avg. Stride Freq. [Hz]	2.2	2.3	2.2	2.2	2.1	2.3	2.3	2.2
Avg. Stride Length [m]	6.4	7.9	7.7	7.8	7.8	7.8	7.8	7.5

TAB



700m

600m

500m

400m

300m

200m

Report Created: Sat 15 June 2024 14:26 GMT+10

1300m

1200m

1100m

1000m

900m

800m

1400m

[] Ranking at each section and finish

-:--- No data available at this section

NA No data available



100m

0m

Page 11/21

Hors
Final
Faste
Тор
Race

lorse/Jockey Name	Pier Pressure
inal Rank	8
astest Section Time (Section)	0:11.02 (1400m)
op Speed [km/h] (Section)	67.1 (1400m)
ace State	Finished



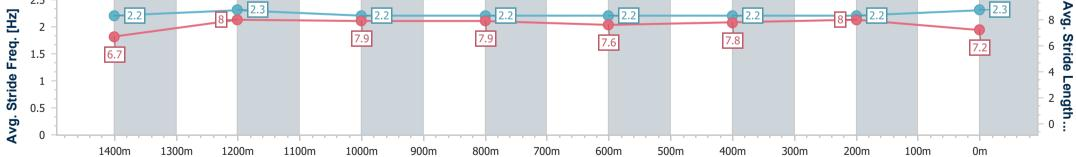


15 June 2024 - 14:06 Track Rating: Good 3, Weather: Fine, Rail Position: +4.5m Entire

Section	Overall	1400m	1200m	1000m	800m	600m	400m	200m			
Section Times	1:36.00 [8] (0:13.77)	1:22.23 [2] (0:11.02)	1:11.21 [4] (0:11.57)	0:59.64 [4] (0:11.98)	0:47.66 [4] (0:12.21)	0:35.45 [4] (0:11.80)	0:23.65 [6] (0:11.42)	0:12.23 [5] (0:12.23)			
Average Speed [km/h]	52.4	65.6	62.4	61.0	59.6	61.8	63.0	59.0			
Top Speed [km/h]	65.7	67.1	62.7	61.9	60.2	63.6	63.9	60.7			
Avg. Dist. to Rail [m]	7.7	3.9	3.1	3.0	2.8	2.2	4.2	3.7			
Avg. Stride Freq. [Hz]	2.2	2.3	2.2	2.2	2.2	2.2	2.2	2.3			
Avg. Stride Length [m]	6.7	8.0	7.9	7.9	7.6	7.8	8.0	7.2			

TAB





Report Created: Sat 15 June 2024 14:26 GMT+10

[] Ranking at each section and finish

-:--- No data available at this section

NA No data available



Page 12/21

A.	
- 8	

Horse/Jockey Name	Amur
Final Rank	9
Fastest Section Time (Section)	0:11.11 (1400m)
Top Speed [km/h] (Section)	66.1 (1400m)
Race State	Finished

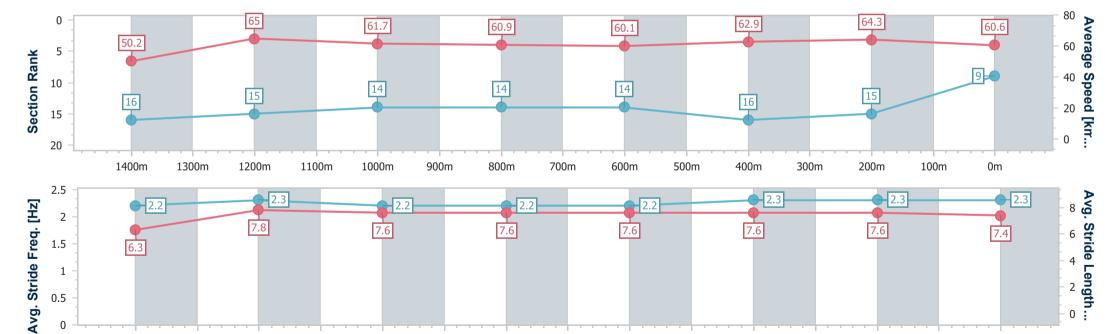




15 June 2024 - 14:06 Track Rating: Good 3, Weather: Fine, Rail Position: +4.5m Entire

Section	Overall	1400m	1200m	1000m	800m	600m	400m	200m			
Section Times	1:36.04 [9] (0:14.46)	1:21.58 [16] (0:11.11)	1:10.47 [15] (0:11.68)	0:58.79 [14] (0:12.05)	0:46.74 [14] (0:12.12)	0:34.62 [14] (0:11.50)	0:23.12 [16] (0:11.20)	0:11.92 [15] (0:11.92)			
Average Speed [km/h]	50.2	65.0	61.7	60.9	60.1	62.9	64.3	60.6			
Top Speed [km/h]	63.4	66.1	64.4	62.8	61.0	65.7	65.4	63.7			
Avg. Dist. to Rail [m]	10.3	3.9	4.5	4.0	2.0	1.6	5.5	6.8			
Avg. Stride Freq. [Hz]	2.2	2.3	2.2	2.2	2.2	2.3	2.3	2.3			
Avg. Stride Length [m]	6.3	7.8	7.6	7.6	7.6	7.6	7.6	7.4			

TAB



0.5 0 1400m 1300m 1200m 1100m 1000m 900m 800m 700m 600m 500m 400m 300m 200m 100m

Report Created: Sat 15 June 2024 14:26 GMT+10

[] Ranking at each section and finish

No data available at this section $\{a_i^*\}_{i=1,\dots,n-1}$

No data available NA

1



0m

Page 13/21

Horse/Jockey Name	Geriatrix
Final Rank	10
Fastest Section Time (Section)	0:11.11 (1400m)
Top Speed [km/h] (Section)	66.1 (400m)
Race State	Finished

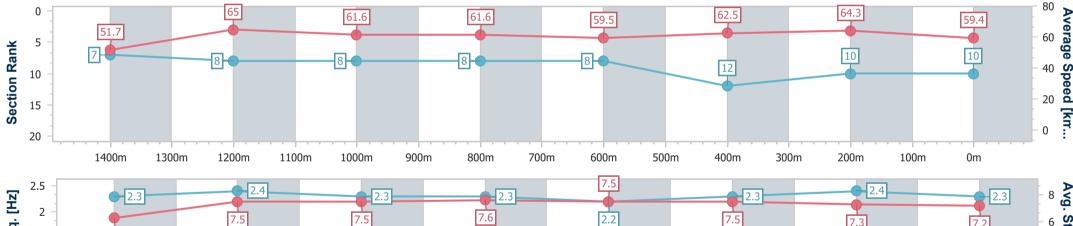


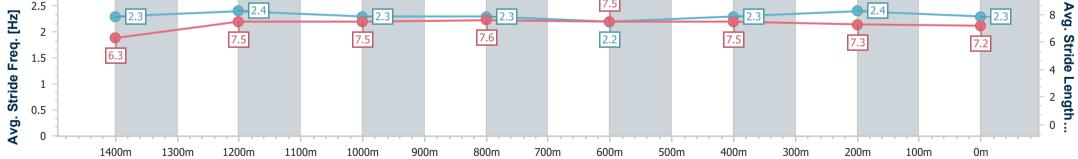


15 June 2024 - 14:06 Track Rating: Good 3, Weather: Fine, Rail Position: +4.5m Entire

Section	Overall	1400m	1200m	1000m	800m	600m	400m	200m		
Section Times	1:36.08 [10] (0:13.96)	1:22.12 [7] (0:11.11)	1:11.01 [8] (0:11.68)	0:59.33 [8] (0:11.89)	0:47.44 [8] (0:12.37)	0:35.07 [8] (0:11.75)	0:23.32 [12] (0:11.20)	0:12.12 [10] (0:12.12)		
Average Speed [km/h]	51.7	65.0	61.6	61.6	59.5	62.5	64.3	59.4		
Top Speed [km/h]	65.9	65.9	63.5	62.1	61.0	65.0	66.1	62.8		
Avg. Dist. to Rail [m]	3.9	1.9	2.2	2.6	5.0	4.8	6.2	5.0		
Avg. Stride Freq. [Hz]	2.3	2.4	2.3	2.3	2.2	2.3	2.4	2.3		
Avg. Stride Length [m]	6.3	7.5	7.5	7.6	7.5	7.5	7.3	7.2		

TAB





Report Created: Sat 15 June 2024 14:26 GMT+10

[] Ranking at each section and finish

-:--- No data available at this section

NA No data available



Page 14/21

<u> </u>	

Horse/Jockey Name	Hiyaam Proud
Final Rank	11
Fastest Section Time (Section)	0:10.92 (1400m)
Top Speed [km/h] (Section)	67.2 (1400m)
Race State	Finished

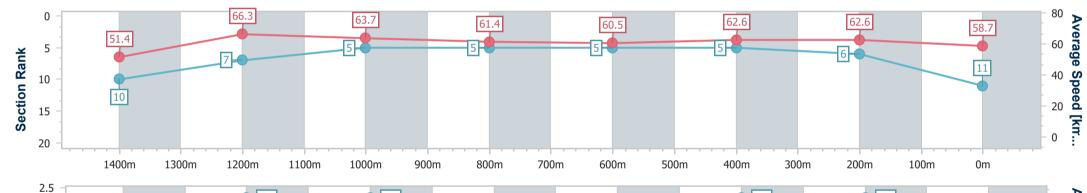


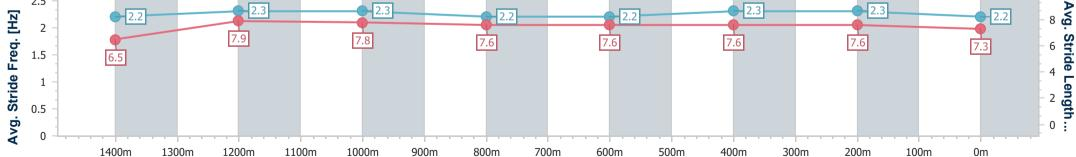


15 June 2024 - 14:06 Track Rating: Good 3, Weather: Fine, Rail Position: +4.5m Entire

Section	Overall	1400m	1200m	1000m	800m	600m	400m	200m			
Section Times	1:36.08 [11] (0:14.12)	1:21.96 [10] (0:10.92)	1:11.04 [7] (0:11.35)	0:59.69 [5] (0:12.05)	0:47.64 [5] (0:12.12)	0:35.52 [5] (0:11.75)	0:23.77 [5] (0:11.48)	0:12.29 [6] (0:12.29)			
Average Speed [km/h]	51.4	66.3	63.7	61.4	60.5	62.6	62.6	58.7			
Top Speed [km/h]	65.8	67.2	65.4	62.4	61.1	63.4	64.1	61.4			
Avg. Dist. to Rail [m]	11.7	7.3	6.8	5.4	4.4	4.1	4.6	3.9			
Avg. Stride Freq. [Hz]	2.2	2.3	2.3	2.2	2.2	2.3	2.3	2.2			
Avg. Stride Length [m]	6.5	7.9	7.8	7.6	7.6	7.6	7.6	7.3			

TAB





Report Created: Sat 15 June 2024 14:26 GMT+10

[] Ranking at each section and finish

-:--- No data available at this section

NA No data available



Page 15/21

Horse/Jockey Name	Dangerous Liaisons
Final Rank	12
Fastest Section Time (Section)	0:11.10 (1400m)
Top Speed [km/h] (Section)	66.9 (1400m)
Race State	Finished

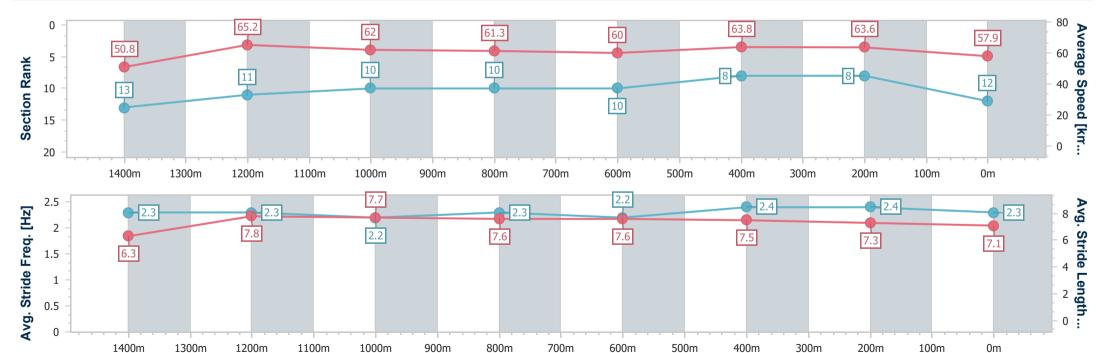




15 June 2024 - 14:06 Track Rating: Good 3, Weather: Fine, Rail Position: +4.5m Entire

Section	Overall	1400m	1200m	1000m	800m	600m	400m	200m		
Section Times	1:36.28 [12] (0:14.21)	1:22.07 [13] (0:11.10)	1:10.97 [11] (0:11.68)	0:59.29 [10] (0:11.99)	0:47.30 [10] (0:12.04)	0:35.26 [10] (0:11.48)	0:23.78 [8] (0:11.30)	0:12.48 [8] (0:12.48)		
Average Speed [km/h]	50.8	65.2	62.0	61.3	60.0	63.8	63.6	57.9		
Top Speed [km/h]	66.6	66.9	64.0	62.3	61.8	65.7	65.8	60.7		
Avg. Dist. to Rail [m]	7.5	4.7	5.9	4.2	1.8	3.2	5.7	5.5		
Avg. Stride Freq. [Hz]	2.3	2.3	2.2	2.3	2.2	2.4	2.4	2.3		
Avg. Stride Length [m]	6.3	7.8	7.7	7.6	7.6	7.5	7.3	7.1		

TAB



Report Created: Sat 15 June 2024 14:26 GMT+10

[] Ranking at each section and finish

-:--- No data available at this section

NA No data available



Page 16/21

- 1	

Horse/Jockey Name	Grey Ice
Final Rank	13
Fastest Section Time (Section)	0:11.21 (1400m)
Top Speed [km/h] (Section)	66.4 (Overall)
Race State	Finished

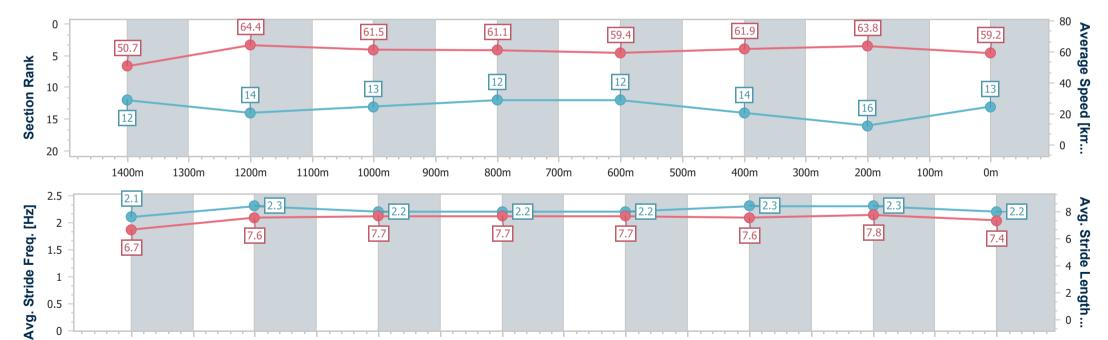
Race 5: SKY RACING GUNSYND CLASSIC - 1600m



15 June 2024 - 14:06 Track Rating: Good 3, Weather: Fine, Rail Position: +4.5m Entire

Section	Overall	1400m	1200m	1000m	800m	600m	400m	200m			
Section Times	1:36.30 [13] (0:14.20)	1:22.10 [12] (0:11.21)	1:10.89 [14] (0:11.73)	0:59.16 [13] (0:11.91)	0:47.25 [12] (0:12.16)	0:35.09 [12] (0:11.61)	0:23.48 [14] (0:11.32)	0:12.16 [16] (0:12.16)			
Average Speed [km/h]	50.7	64.4	61.5	61.1	59.4	61.9	63.8	59.2			
Top Speed [km/h]	66.4	65.2	64.1	62.6	61.0	64.5	64.7	62.7			
Avg. Dist. to Rail [m]	2.7	2.0	2.2	1.8	0.9	0.2	1.5	1.9			
Avg. Stride Freq. [Hz]	2.1	2.3	2.2	2.2	2.2	2.3	2.3	2.2			
Avg. Stride Length [m]	6.7	7.6	7.7	7.7	7.7	7.6	7.8	7.4			

TAB



700m

600m

500m

400m

300m

200m

Report Created: Sat 15 June 2024 14:26 GMT+10

1200m

1100m

1000m

900m

800m

1300m

[] Ranking at each section and finish

1400m

No data available at this section $\{a_i^*\}_{i=1,\dots,n-1}$

No data available NA

0



100m

0m

Page 17/21

Horse/Jockey Name	Mary Shan
Final Rank	14
Fastest Section Time (Section)	0:10.89 (1400m)
Top Speed [km/h] (Section)	67.7 (1400m)
Race State	Finished



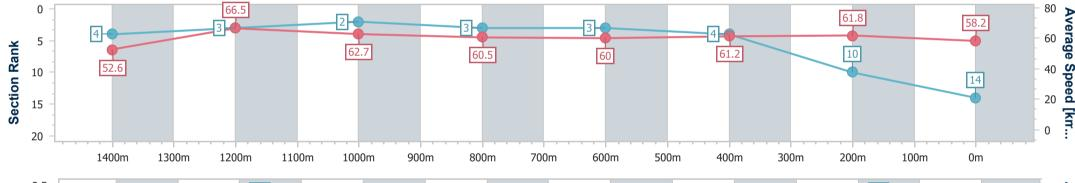
Race 5: SKY RACING GUNSYND CLASSIC - 1600m

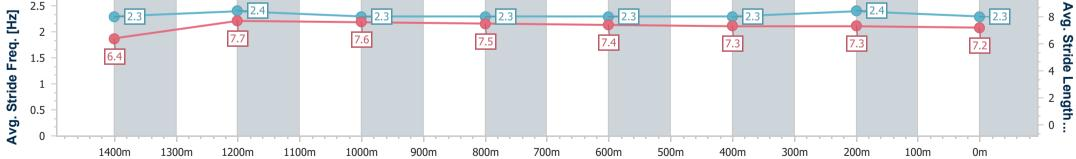


15 June 2024 - 14:06 Track Rating: Good 3, Weather: Fine, Rail Position: +4.5m Entire

Section	Overall	1400m	1200m	1000m	800m	600m	400m	200m		
Section Times	1:36.35 [14] (0:13.82)	1:22.53 [4] (0:10.89)	1:11.64 [3] (0:11.48)	1:00.16 [2] (0:12.11)	0:48.05 [3] (0:12.17)	0:35.88 [3] (0:11.84)	0:24.04 [4] (0:11.65)	0:12.39 [10] (0:12.39)		
Average Speed [km/h]	52.6	66.5	62.7	60.5	60.0	61.2	61.8	58.2		
Top Speed [km/h]	66.5	67.7	64.5	61.1	60.8	61.8	63.4	59.7		
Avg. Dist. to Rail [m]	13.3	6.3	3.9	3.7	3.4	1.0	1.7	2.2		
Avg. Stride Freq. [Hz]	2.3	2.4	2.3	2.3	2.3	2.3	2.4	2.3		
Avg. Stride Length [m]	6.4	7.7	7.6	7.5	7.4	7.3	7.3	7.2		

TAB





Report Created: Sat 15 June 2024 14:26 GMT+10

[] Ranking at each section and finish

No data available at this section $\{a_i^*\}_{i=1,\dots,n-1}$

No data available NA



Page 18/21

Но
Fir
Fa
То
Ra

orse/Jockey Name	Extraordinaire
inal Rank	15
astest Section Time (Section)	0:11.18 (400m)
op Speed [km/h] (Section)	65.2 (400m)
ace State	Finished

Race 5: SKY RACING GUNSYND CLASSIC - 1600m



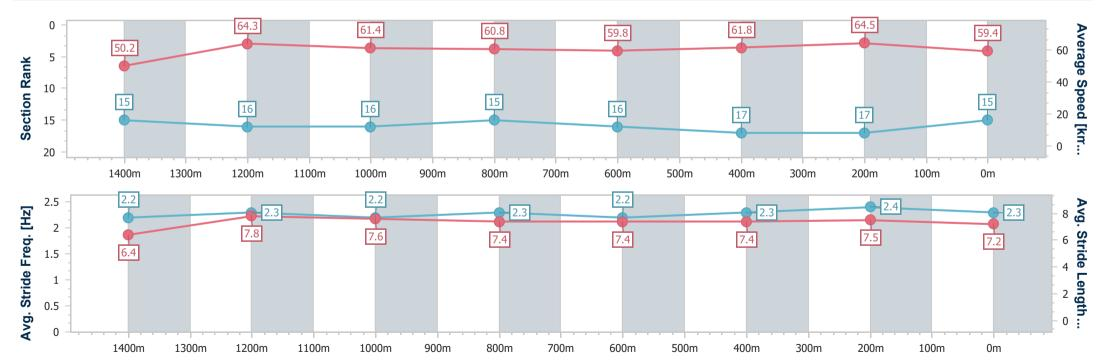
Page 19/21

data processed by

15 June 2024 - 14:06 Track Rating: Good 3, Weather: Fine, Rail Position: +4.5m Entire

Section	Overall	1400m	1200m	1000m	800m	600m	400m	200m			
Section Times	1:36.43 [15] (0:14.41)	1:22.02 [15] (0:11.21)	1:10.81 [16] (0:11.78)	0:59.03 [16] (0:11.93)	0:47.10 [15] (0:12.14)	0:34.96 [16] (0:11.67)	0:23.29 [17] (0:11.18)	0:12.11 [17] (0:12.11)			
Average Speed [km/h]	50.2	64.3	61.4	60.8	59.8	61.8	64.5	59.4			
Top Speed [km/h]	63.8	64.8	64.1	63.4	61.4	64.9	65.2	62.5			
Avg. Dist. to Rail [m]	8.3	2.8	2.9	2.2	1.6	0.6	2.6	3.6			
Avg. Stride Freq. [Hz]	2.2	2.3	2.2	2.3	2.2	2.3	2.4	2.3			
Avg. Stride Length [m]	6.4	7.8	7.6	7.4	7.4	7.4	7.5	7.2			

TAB



Report Created: Sat 15 June 2024 14:26 GMT+10

[] Ranking at each section and finish

-:--- No data available at this section

NA No data available

Horse/Jockey Name	Trifling
Final Rank	16
Fastest Section Time (Section)	0:11.14 (1400m)
Top Speed [km/h] (Section)	65.6 (1400m)
Race State	Finished

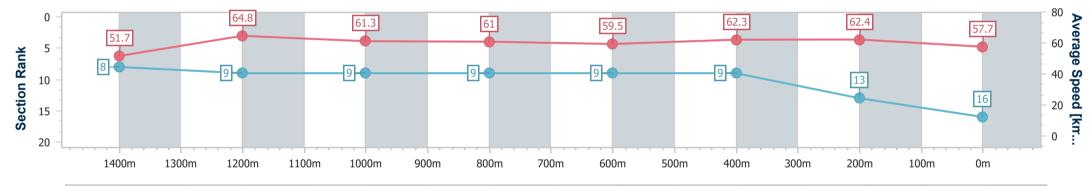


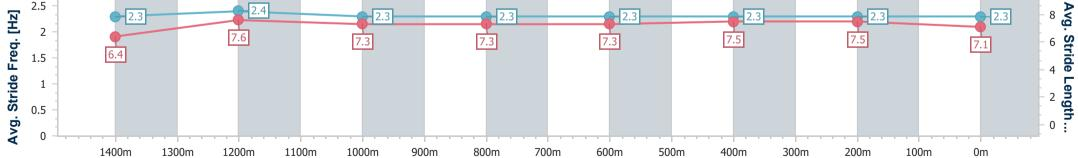


15 June 2024 - 14:06 Track Rating: Good 3, Weather: Fine, Rail Position: +4.5m Entire

Section	Overall	1400m	1200m	1000m	800m	600m	400m	200m			
Section Times	1:36.56 [16] (0:13.99)	1:22.57 [8] (0:11.14)	1:11.43 [9] (0:11.74)	0:59.69 [9] (0:11.99)	0:47.70 [9] (0:12.16)	0:35.54 [9] (0:11.50)	0:24.04 [9] (0:11.52)	0:12.52 [13] (0:12.52)			
Average Speed [km/h]	51.7	64.8	61.3	61.0	59.5	62.3	62.4	57.7			
Top Speed [km/h]	64.7	65.6	63.9	61.7	60.7	64.1	63.1	61.4			
Avg. Dist. to Rail [m]	2.9	2.2	1.9	2.7	1.3	1.0	3.5	6.6			
Avg. Stride Freq. [Hz]	2.3	2.4	2.3	2.3	2.3	2.3	2.3	2.3			
Avg. Stride Length [m]	6.4	7.6	7.3	7.3	7.3	7.5	7.5	7.1			

TAB





Report Created: Sat 15 June 2024 14:26 GMT+10

[] Ranking at each section and finish

-:--- No data available at this section

NA No data available



Page 20/21

Horse/Jockey Name	Invincible Spy
Final Rank	17
Fastest Section Time (Section)	0:10.89 (1400m)
Top Speed [km/h] (Section)	67.5 (1400m)
Race State	Finished

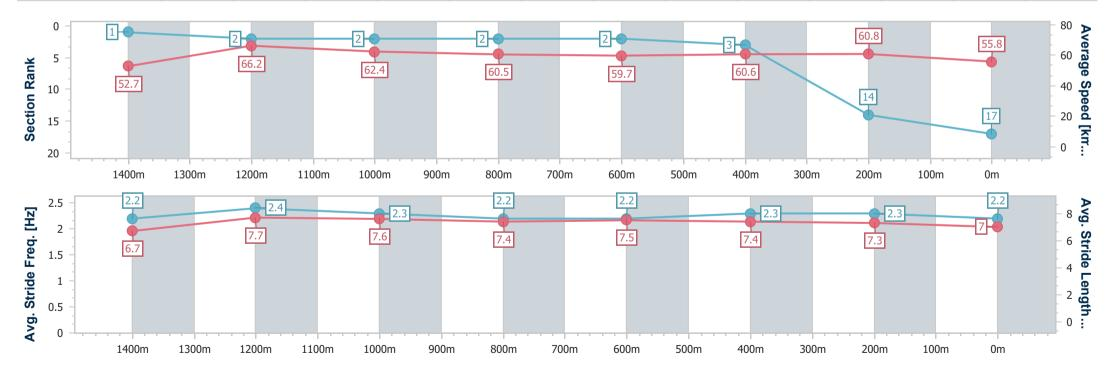




15 June 2024 - 14:06 Track Rating: Good 3, Weather: Fine, Rail Position: +4.5m Entire

Section	Overall	1400m	1200m	1000m	800m	600m	400m	200m			
Section Times	1:36.99 [17] (0:13.75)	1:23.24 [1] (0:10.89)	1:12.35 [2] (0:11.55)	1:00.80 [2] (0:12.00)	0:48.80 [2] (0:12.15)	0:36.65 [2] (0:11.87)	0:24.78 [3] (0:11.85)	0:12.93 [14] (0:12.93)			
Average Speed [km/h]	52.7	66.2	62.4	60.5	59.7	60.6	60.8	55.8			
Top Speed [km/h]	67.4	67.5	63.0	61.1	60.5	61.2	61.9	58.2			
Avg. Dist. to Rail [m]	6.5	2.7	2.2	1.9	1.0	0.2	0.4	1.1			
Avg. Stride Freq. [Hz]	2.2	2.4	2.3	2.2	2.2	2.3	2.3	2.2			
Avg. Stride Length [m]	6.7	7.7	7.6	7.4	7.5	7.4	7.3	7.0			

TAB



Report Created: Sat 15 June 2024 14:26 GMT+10

[] Ranking at each section and finish

-:--- No data available at this section

NA No data available



Page 21/21