

Mackay QLD Professional

Race 2: Ladbroke It! BM70 Handicap - 1560m

18 June 2024 - 13:28



Track Rating: Good 4, Weather: Fine, Rail Position: True

Section Field		s				Overall 1:33.88 (0:11.50)	1400m 1:22.38 (0:11.60)	1200m 1:10.78 (0:11.89)	1000m 0:58.89 (0:11.98)	800m 0:46.91 (0:11.89)	600m 0:35.02 (0:11.66)	400m 0:23.36 (0:11.53)	Last 600m 0:35.02	
Rank	TAE	B Horse/Jockey	Barrier	Top Speed [km/h]	Fastest Section									Distance Travelled [m]
1	4	ACROPHOBIC	3	64.3	0:11.34	1:33.88 [1]	1:22.18 [4]	1:10.38 [4]	0:58.50 [4]	0:46.55 [4]	0:34.70 [3]	0:23.15 [3]	0:34.70	
		Justin Stanley		400m	400m	(0:11.70)	(0:11.80)	(0:11.88)	(0:11.95)	(0:11.85)	(0:11.55)	(0:11.34)		
2	8	I SAY BOOM	8	65.2	0:11.20	1:33.95 [2]	1:21.90 [7]	1:09.69 [7]	0:57.92 [7]	0:45.98 [7]	0:34.26 [7]	0:22.78 [6]	0:34.26	+0
		Ron Stewart		400m	400m	(0:12.05)	(0:12.21)	(0:11.77)	(0:11.94)	(0:11.72)	(0:11.48)	(0:11.20)		
3	2	JETSKI	7	65.0	0:11.22	1:34.06 [3]	1:22.14 [6]	1:10.21 [6]	0:58.31 [6]	0:46.41 [6]	0:34.66 [5]	0:23.12 [5]	0:34.66	-1
		Ashley Butler		400m	400m	(0:11.92)	(0:11.93)	(0:11.90)	(0:11.90)	(0:11.75)	(0:11.54)	(0:11.22)		
4	7	MURRAJONG ROAD	1	64.6	0:11.44	1:34.09 [4]	1:22.44 [3]	1:10.65 [3]	0:58.73 [3]	0:46.76 [3]	0:34.90 [4]	0:23.32 [4]	0:34.90	-6
		Jake Bayliss		400m	400m	(0:11.65)	(0:11.79)	(0:11.92)	(0:11.97)	(0:11.86)	(0:11.58)	(0:11.44)		
5	1	CASHIN' CHEX	2	64.8	0:11.24	1:34.24 [5]	1:22.38 [5]	1:10.51 [5]	0:58.63 [5]	0:46.68 [5]	0:34.79 [6]	0:23.01 [7]	0:34.79	-4
		Jackson Murphy		400m	400m	(0:11.86)	(0:11.87)	(0:11.88)	(0:11.95)	(0:11.89)	(0:11.78)	(0:11.24)		
6	3	CLASS OF ROYALTY	5	63.7	0:11.50	1:34.31 [6]	1:22.81 [1]	1:11.07 [2]	0:59.16 [2]	0:47.18 [2]	0:35.31 [2]	0:23.79 [1]	0:35.31	+0
		Georgina Cartwright		400m	Overall	(0:11.50)	(0:11.74)	(0:11.91)	(0:11.98)	(0:11.87)	(0:11.52)	(0:11.53)		
7	6	SUCH A WHIT	6	65.8	0:11.15	1:34.34 [7]	1:22.15 [8]	1:10.05 [8]	0:58.26 [8]	0:46.34 [8]	0:34.57 [8]	0:22.82 [8]	0:34.57	-6
		Zac Sprie		400m	400m	(0:12.19)	(0:12.10)	(0:11.79)	(0:11.92)	(0:11.77)	(0:11.75)	(0:11.15)		
8	5	CASTILE	4	63.7	0:11.51	1:34.39 [8]	1:22.88 [2]	1:11.29 [1]	0:59.40 [1]	0:47.42 [1]	0:35.53 [1]	0:23.85 [2]	0:35.53	-5
		Chelsea Jokic		1400m	Overall	(0:11.51)	(0:11.59)	(0:11.89)	(0:11.98)	(0:11.89)	(0:11.68)	(0:11.53)		

Report Created: Tue 18 June 2024 13:55 GMT+10 (Note: Timing is based on position data)

[] Ranking at each section and finish No data available at this section

SCN Saddle cloth number Did not finish

DNF DNT Did not track





Mackay QLD Professional

Race 2: Ladbroke It! BM70 Handicap - 1560m

18 June 2024 - 13:28



Track Rating: Good 4, Weather: Fine, Rail Position: True

Section 200m Last 600m **Field Times** 0:11.83 0:35.02 (0:11.83)

						(0.11.00)			
Rank	TAB	Horse/Jockey	Barrier	Top Speed [km/h]	Fastest Section		Margin		Distance Travelled [m]
1	4	ACROPHOBIC	3	64.3	0:11.34	0:11.81 [2]	1:33.88	0:34	.70
		Justin Stanley		400m	400m	(0:11.81)			
2	8	I SAY BOOM	8	65.2	0:11.20	0:11.58 [6]	0.41L	0:34	.26 +0
		Ron Stewart		400m	400m	(0:11.58)			
3	2	JETSKI	7	65.0	0:11.22	0:11.90 [4]	1.03L	0:34	.66 -1
		Ashley Butler		400m	400m	(0:11.90)			
4	7	MURRAJONG ROAD	1	64.6	0:11.44	0:11.88 [5]	1.24L	0:34	.90 -6
		Jake Bayliss		400m	400m	(0:11.88)			
5	1	CASHIN' CHEX	2	64.8	0:11.24	0:11.77 [7]	2.12L	0:34	.79 -4
		Jackson Murphy		400m	400m	(0:11.77)			
6	3	CLASS OF ROYALTY	5	63.7	0:11.50	0:12.26 [1]	2.49L	0:35	.31 +0
		Georgina Cartwright		400m	Overall	(0:12.26)			
7	6	SUCH A WHIT	6	65.8	0:11.15	0:11.67 [8]	2.71L	0:34	.57 -6
		Zac Sprie		400m	400m	(0:11.67)			
8	5	CASTILE	4	63.7	0:11.51	0:12.32 [2]	2.98L	0:35	.53 -5
		Chelsea Jokic		1400m	Overall	(0:12.32)			

Report Created: Tue 18 June 2024 13:55 GMT+10 (Note: Timing is based on position data)



NA

Ranking at each section and finish No data available at this section No data available

SCN Saddle cloth number DNF Did not finish DNT Did not track





Horse/Jockey Name Acrophobic Final Rank 1 Fastest Section Time (Section) 0:11.34 (400m) Top Speed [km/h] (Section) 64.3 (400m)

Finished



Mackay QLD Professional

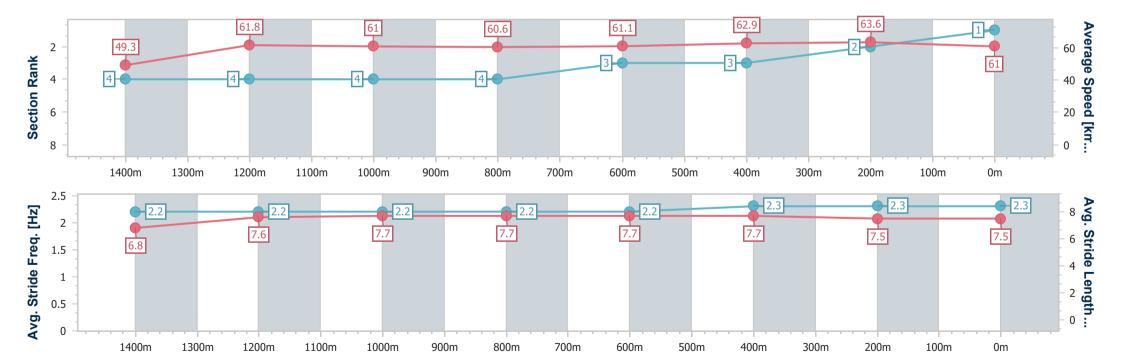
Race 2: Ladbroke It ! BM70 Handicap - 1560m



18 June 2024 - 13:28

Track Rating: Good 4, Weather: Fine, Rail Position: True

Section	Overall	1400m	1200m	1000m	800m	600m	400m	200m			
Section Times	1:33.88 [1] (0:11.70)	1:22.18 [4] (0:11.80)	1:10.38 [4] (0:11.88)	0:58.50 [4] (0:11.95)	0:46.55 [4] (0:11.85)	0:34.70 [3] (0:11.55)	0:23.15 [3] (0:11.34)	0:11.81 [2] (0:11.81)			
Average Speed [km/h]	49.3	61.8	61.0	60.6	61.1	62.9	63.6	61.0			
Top Speed [km/h]	60.5	62.5	62.4	61.3	61.8	64.1	64.3	63.6			
Avg. Dist. to Rail [m]	5.7	3.0	2.5	2.2	1.8	1.3	3.2	3.6			
Avg. Stride Freq. [Hz]	2.2	2.2	2.2	2.2	2.2	2.3	2.3	2.3			
Avg. Stride Length [m]	6.8	7.6	7.7	7.7	7.7	7.7	7.5	7.5			



Report Created: Tue 18 June 2024 13:55 GMT+10

[] Ranking at each section and finish

-:--- No data available at this section

NA No data available



Page 3/10



Horse/Jockey Name Final Rank Fastest Section Time (Section) Top Speed [km/h] (Section) Race State I Say Boom 2 0:11.20 (400m) Finished



Mackay QLD Professional

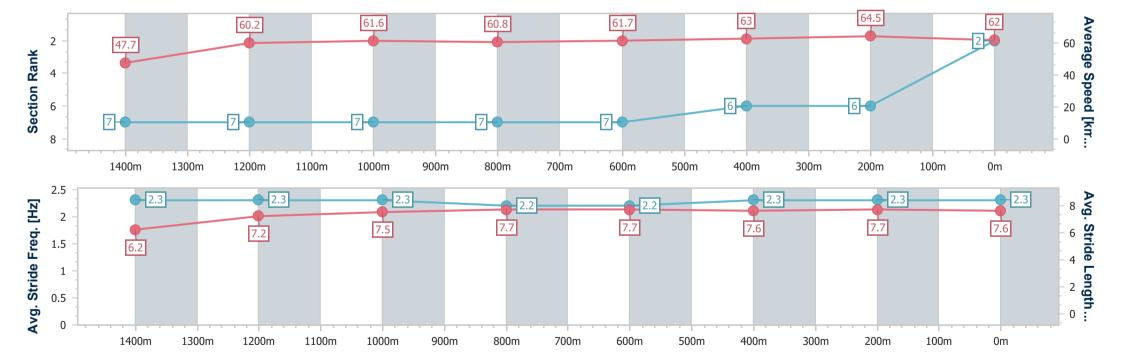
Race 2: Ladbroke It ! BM70 Handicap - 1560m



18 June 2024 - 13:28

Track Rating: Good 4, Weather: Fine, Rail Position: True

Section	Overall	1400m	1200m	1000m	800m	600m	400m	200m		
Section Times	1:33.95 [2] (0:12.05)	1:21.90 [7] (0:12.21)	1:09.69 [7] (0:11.77)	0:57.92 [7] (0:11.94)	0:45.98 [7] (0:11.72)	0:34.26 [7] (0:11.48)	0:22.78 [6] (0:11.20)	0:11.58 [6] (0:11.58)		
Average Speed [km/h]	47.7	60.2	61.6	60.8	61.7	63.0	64.5	62.0		
Top Speed [km/h]	57.7	60.6	62.6	61.9	62.4	64.7	65.2	64.0		
Avg. Dist. to Rail [m]	11.2	3.9	3.4	2.6	1.5	0.5	4.1	6.9		
Avg. Stride Freq. [Hz]	2.3	2.3	2.3	2.2	2.2	2.3	2.3	2.3		
Avg. Stride Length [m]	6.2	7.2	7.5	7.7	7.7	7.6	7.7	7.6		



Report Created: Tue 18 June 2024 13:55 GMT+10

[] Ranking at each section and finish

-:--- No data available at this section

NA No data available



Page 4/10



Horse/Jockey Name Final Rank Fastest Section Time (Section) Top Speed [km/h] (Section) Race State Jetski 3 0:11.22 (400m) Finished



Mackay QLD Professional

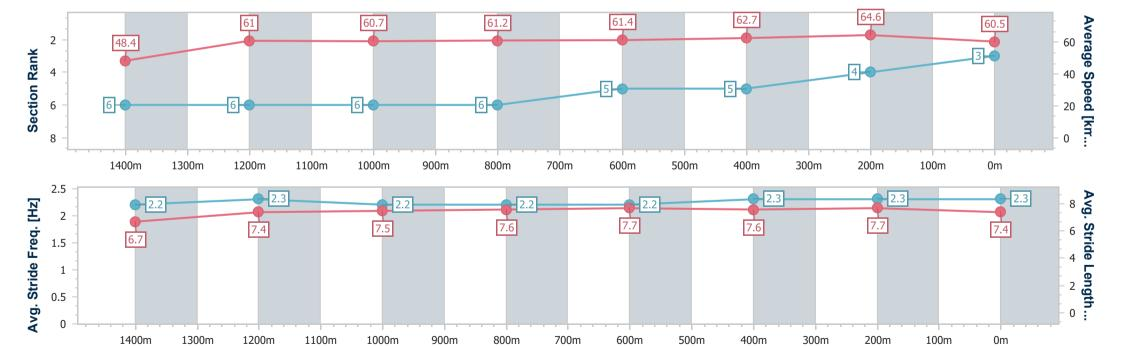
Race 2: Ladbroke It! BM70 Handicap - 1560m



18 June 2024 - 13:28

Track Rating: Good 4, Weather: Fine, Rail Position: True

Section	Overall	1400m	1200m	1000m	800m	600m	400m	200m			
Section Times	1:34.06 [3] (0:11.92)	1:22.14 [6] (0:11.93)	1:10.21 [6] (0:11.90)	0:58.31 [6] (0:11.90)	0:46.41 [6] (0:11.75)	0:34.66 [5] (0:11.54)	0:23.12 [5] (0:11.22)	0:11.90 [4] (0:11.90)			
Average Speed [km/h]	48.4	61.0	60.7	61.2	61.4	62.7	64.6	60.5			
Top Speed [km/h]	59.0	61.7	61.8	61.8	62.1	64.6	65.0	64.3			
Avg. Dist. to Rail [m]	8.5	2.2	3.0	3.0	1.6	0.7	3.4	6.3			
Avg. Stride Freq. [Hz]	2.2	2.3	2.2	2.2	2.2	2.3	2.3	2.3			
Avg. Stride Length [m]	6.7	7.4	7.5	7.6	7.7	7.6	7.7	7.4			



Report Created: Tue 18 June 2024 13:55 GMT+10

[] Ranking at each section and finish

-:--- No data available at this section

NA No data available



Page 5/10



Horse/Jockey Name Murrajong Road Final Rank 4 Fastest Section Time (Section) 0:11.44 (400m) Top Speed [km/h] (Section) 64.6 (400m)

Finished



Mackay QLD Professional

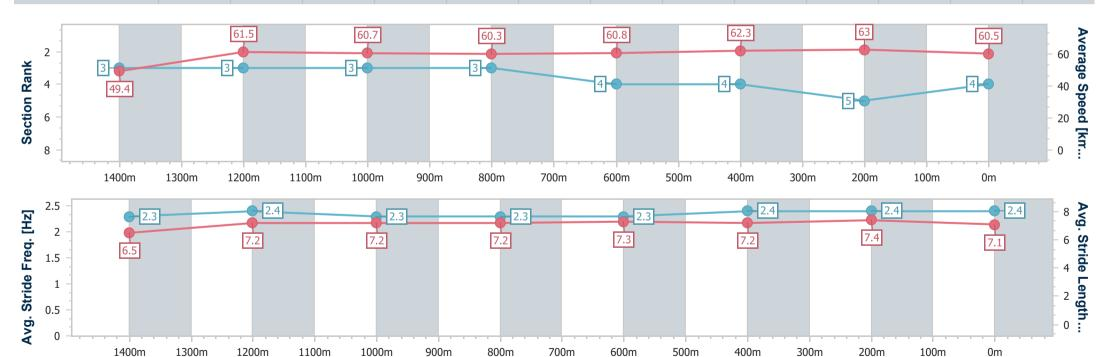
Race 2: Ladbroke It! BM70 Handicap - 1560m



18 June 2024 - 13:28

Track Rating: Good 4, Weather: Fine, Rail Position: True

Section	Overall	1400m	1200m	1000m	800m	600m	400m	200m	
Section Times	1:34.09 [4] (0:11.65)	1:22.44 [3] (0:11.79)	1:10.65 [3] (0:11.92)	0:58.73 [3] (0:11.97)	0:46.76 [3] (0:11.86)	0:34.90 [4] (0:11.58)	0:23.32 [4] (0:11.44)	0:11.88 [5] (0:11.88)	
Average Speed [km/h]	49.4	61.5	60.7	60.3	60.8	62.3	63.0	60.5	
Top Speed [km/h]	61.2	62.9	62.9	61.0	61.4	64.1	64.6	63.0	
Avg. Dist. to Rail [m]	4.1	1.4	1.6	1.3	1.1	0.2	1.2	3.3	
Avg. Stride Freq. [Hz]	2.3	2.4	2.3	2.3	2.3	2.4	2.4	2.4	
Avg. Stride Length [m]	6.5	7.2	7.2	7.2	7.3	7.2	7.4	7.1	



Report Created: Tue 18 June 2024 13:55 GMT+10

[] Ranking at each section and finish

-:--- No data available at this section

NA No data available



Page 6/10



Horse/Jockey Name Cashin' Chex Final Rank 5 Fastest Section Time (Section) 0:11.24 (400m) Top Speed [km/h] (Section) 64.8 (400m) Race State Finished



Mackay QLD Professional

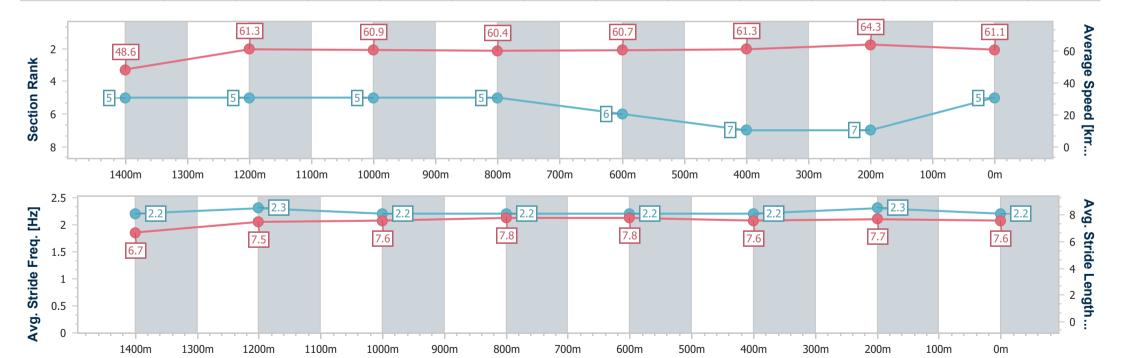
Race 2: Ladbroke It ! BM70 Handicap - 1560m



18 June 2024 - 13:28

Track Rating: Good 4, Weather: Fine, Rail Position: True

Section	Overall	1400m	1200m	1000m	800m	600m	400m	200m	
Section Times	1:34.24 [5] (0:11.86)	1:22.38 [5] (0:11.87)	1:10.51 [5] (0:11.88)	0:58.63 [5] (0:11.95)	0:46.68 [5] (0:11.89)	0:34.79 [6] (0:11.78)	0:23.01 [7] (0:11.24)	0:11.77 [7] (0:11.77)	
Average Speed [km/h]	48.6	61.3	60.9	60.4	60.7	61.3	64.3	61.1	
Top Speed [km/h]	61.0	61.8	61.6	60.9	61.2	63.0	64.8	64.0	
Avg. Dist. to Rail [m]	4.5	2.0	1.6	1.3	0.9	0.7	2.3	5.0	
Avg. Stride Freq. [Hz]	2.2	2.3	2.2	2.2	2.2	2.2	2.3	2.2	
Avg. Stride Length [m]	6.7	7.5	7.6	7.8	7.8	7.6	7.7	7.6	



Report Created: Tue 18 June 2024 13:55 GMT+10

[] Ranking at each section and finish

-:--- No data available at this section

NA No data available



Page 7/10



Horse/Jockey Name Class Of Royalty Final Rank 6 Fastest Section Time (Section) Top Speed [km/h] (Section) Race State Class Of Royalty 6 0:11.50 (Overall) Finished



Mackay QLD Professional

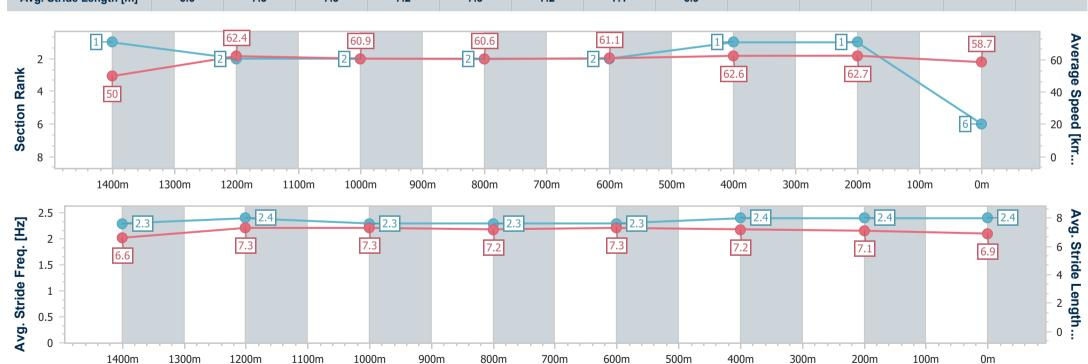
Race 2: Ladbroke It ! BM70 Handicap - 1560m



18 June 2024 - 13:28

Track Rating: Good 4, Weather: Fine, Rail Position: True

Section	Overall	1400m	1200m	1000m	800m	600m	400m	200m	
Section Times	1:34.31 [6] (0:11.50)	1:22.81 [1] (0:11.74)	1:11.07 [2] (0:11.91)	0:59.16 [2] (0:11.98)	0:47.18 [2] (0:11.87)	0:35.31 [2] (0:11.52)	0:23.79 [1] (0:11.53)	0:12.26 [1] (0:12.26)	
Average Speed [km/h]	50.0	62.4	60.9	60.6	61.1	62.6	62.7	58.7	
Top Speed [km/h]	63.0	63.2	61.8	61.3	61.8	63.6	63.7	61.4	
Avg. Dist. to Rail [m]	7.7	3.9	2.9	3.0	1.9	0.5	1.3	1.8	
Avg. Stride Freq. [Hz]	2.3	2.4	2.3	2.3	2.3	2.4	2.4	2.4	
Avg. Stride Length [m]	6.6	7.3	7.3	7.2	7.3	7.2	7.1	6.9	



Report Created: Tue 18 June 2024 13:55 GMT+10

[] Ranking at each section and finish

-:--- No data available at this section

NA No data available



Page 8/10



Horse/Jockey Name Such A Whit Final Rank 7 Fastest Section Time (Section) Top Speed [km/h] (Section) Race State Such A Whit 65.8 (400m) Finished



Mackay QLD Professional

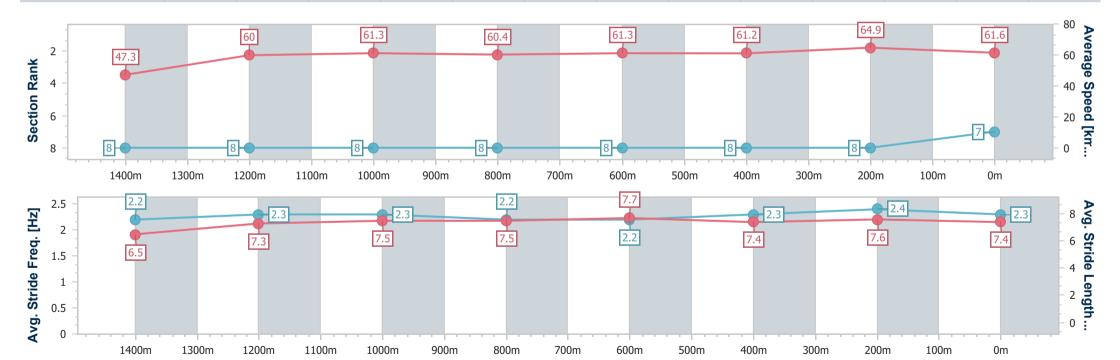
Race 2: Ladbroke It! BM70 Handicap - 1560m



18 June 2024 - 13:28

Track Rating: Good 4, Weather: Fine, Rail Position: True

Section	Overall	1400m	1200m	1000m	800m	600m	400m	200m			
Section Times	1:34.34 [7] (0:12.19)	1:22.15 [8] (0:12.10)	1:10.05 [8] (0:11.79)	0:58.26 [8] (0:11.92)	0:46.34 [8] (0:11.77)	0:34.57 [8] (0:11.75)	0:22.82 [8] (0:11.15)	0:11.67 [8] (0:11.67)			
Average Speed [km/h]	47.3	60.0	61.3	60.4	61.3	61.2	64.9	61.6			
Top Speed [km/h]	59.5	60.6	62.7	61.4	61.9	64.2	65.8	64.4			
Avg. Dist. to Rail [m]	8.3	2.0	1.2	0.6	0.6	0.7	4.3	9.0			
Avg. Stride Freq. [Hz]	2.2	2.3	2.3	2.2	2.2	2.3	2.4	2.3			
Avg. Stride Length [m]	6.5	7.3	7.5	7.5	7.7	7.4	7.6	7.4			



Report Created: Tue 18 June 2024 13:55 GMT+10

[] Ranking at each section and finish

-:--- No data available at this section

NA No data available



Page 9/10



Horse/Jockey Name Castile Final Rank 8 Fastest Section Time (Section) 0:11.51 (Overall) Top Speed [km/h] (Section) 63.7 (1400m) Race State Finished



Mackay QLD Professional

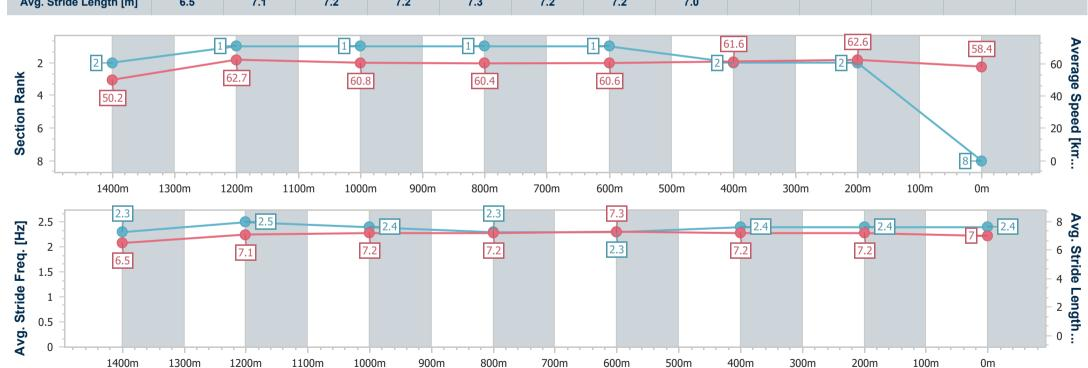
Race 2: Ladbroke It! BM70 Handicap - 1560m



18 June 2024 - 13:28

Track Rating: Good 4, Weather: Fine, Rail Position: True

Section	Overall	1400m	1200m	1000m	800m	600m	400m	200m			
Section Times	1:34.39 [8] (0:11.51)	1:22.88 [2] (0:11.59)	1:11.29 [1] (0:11.89)	0:59.40 [1] (0:11.98)	0:47.42 [1] (0:11.89)	0:35.53 [1] (0:11.68)	0:23.85 [2] (0:11.53)	0:12.32 [2] (0:12.32)			
Average Speed [km/h]	50.2	62.7	60.8	60.4	60.6	61.6	62.6	58.4			
Top Speed [km/h]	62.4	63.7	62.9	61.2	61.7	63.4	63.5	60.9			
Avg. Dist. to Rail [m]	6.4	2.2	1.6	0.9	1.0	0.3	1.3	1.5			
Avg. Stride Freq. [Hz]	2.3	2.5	2.4	2.3	2.3	2.4	2.4	2.4			
Avg. Stride Length [m]	6.5	7.1	7.2	7.2	7.3	7.2	7.2	7.0			



Report Created: Tue 18 June 2024 13:55 GMT+10

[] Ranking at each section and finish

-:--- No data available at this section

NA No data available



Page 10/10