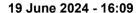


Race 8: BOSSY'S BUCKET LIST Class 3 Plate - 1350m





Track Rating: Good 4, Weather: Fine, Rail Position: +11m Entire

Section Field		3				Overall 1:18.92 (0:10.60)	1200m 1:08.32 (0:10.81)	1000m 0:57.51 (0:11.25)	800m 0:46.26 (0:11.77)	600m 0:34.49 (0:11.43)	400m 0:23.06 (0:11.12)	Last 600m 0:34.49	
Rank	TAB	Horse/Jockey	Barrier	Top Speed [km/h]	Fastest Section								Distance Travelled [m]
1	3	LUBRICATION	6	67.4	0:10.92	1:18.92 [1]	1:08.00 [6]	0:57.06 [6]	0:45.81 [6]	0:33.96 [6]	0:22.65 [5]	0:33.96	
		Robbie Dolan		400m	Overall	(0:10.92)	(0:10.94)	(0:11.25)	(0:11.85)	(0:11.31)	(0:10.96)		
2	6	DEEP RESPECT	2	66.9	0:10.93	1:18.95 [2]	1:07.64 [12]	0:56.70 [10]	0:45.50 [10]	0:33.62 [9]	0:22.43 [8]	0:33.62	-6
		Jim Byrne		1200m	400m	(0:11.31)	(0:10.94)	(0:11.20)	(0:11.88)	(0:11.19)	(0:10.93)		
3	14	SMYTZER	14	69.1	0:10.61	1:19.01 [3]	1:08.08 [7]	0:57.47 [2]	0:46.15 [2]	0:34.39 [2]	0:23.03 [2]	0:34.39	-5
		Marnu Potgieter		1200m	1200m	(0:10.93)	(0:10.61)	(0:11.32)	(0:11.76)	(0:11.36)	(0:11.10)		
4	2	SPICY LEGEND	3	68.2	0:10.60	1:19.09 [4]	1:08.49 [1]	0:57.68 [1]	0:46.43 [1]	0:34.66 [1]	0:23.23 [1]	0:34.66	-6
		Bailey Wheeler		1200m	Overall	(0:10.60)	(0:10.81)	(0:11.25)	(0:11.77)	(0:11.43)	(0:11.12)		
5	15	TOUCH OF GRACIE	5	67.4	0:10.80	1:19.12 [5]	1:08.32 [4]	0:57.39 [4]	0:46.22 [3]	0:34.36 [4]	0:22.99 [4]	0:34.36	-2
		Karl Zechner		1000m	Overall	(0:10.80)	(0:10.93)	(0:11.17)	(0:11.86)	(0:11.37)	(0:11.12)		
6	11	PONCA	8	66.2	0:10.64	1:19.19 [6]	1:08.55 [2]	0:57.58 [3]	0:46.14 [5]	0:34.36 [5]	0:23.06 [3]	0:34.36	-3
		Ryan Maloney		400m	Overall	(0:10.64)	(0:10.97)	(0:11.44)	(0:11.78)	(0:11.30)	(0:11.06)		
7	1	SHA OF GOMER	17	68.7	0:10.80	1:19.33 [7]	1:08.04 [10]	0:57.07 [11]	0:45.83 [11]	0:33.99 [11]	0:22.61 [10]	0:33.99	-1
		Mark Du Plessis		400m	400m	(0:11.29)	(0:10.97)	(0:11.24)	(0:11.84)	(0:11.38)	(0:10.80)		
8	8	INLANDA	7	66.6	0:10.91	1:19.68 [8]	1:08.56 [9]	0:57.65 [7]	0:46.46 [7]	0:34.70 [7]	0:23.37 [7]	0:34.70	-7
		Les Tilley		1200m	1200m	(0:11.12)	(0:10.91)	(0:11.19)	(0:11.76)	(0:11.33)	(0:11.20)		
9	9	RUSSIAN MYSTIC	9	66.2	0:11.06	1:19.86 [9]	1:08.76 [8]	0:57.70 [9]	0:46.44 [9]	0:34.53 [10]	0:23.27 [9]	0:34.53	-2
		Kirk Matheson		1200m	1200m	(0:11.10)	(0:11.06)	(0:11.26)	(0:11.91)	(0:11.26)	(0:11.22)		
10	7	I AM TAKINGTHELOT	10	66.1	0:10.79	1:20.16 [10]	1:09.37 [3]	0:58.34 [5]	0:47.19 [4]	0:35.45 [3]	0:23.86 [6]	0:35.45	+1
		Angela Jones		1200m	Overall	(0:10.79)	(0:11.03)	(0:11.15)	(0:11.74)	(0:11.59)	(0:11.34)		

Scratched: Brasco (#16), Nickelback (#13), Kubwa (#20), Set To Shine (#12), Russian Sub (#4), Flying Birds (#17), Celestial Harbour (#18), Acid Wash (#5)

Report Created: Wed 19 June 2024 16:25 GMT+10 (Note: Timing is based on position data)

[] Ranking at each section and finish .:-..- No data available at this section

NA No data available

SCN Saddle cloth number
DNF Did not finish

DNT Did not track





Race 8: BOSSY'S BUCKET LIST Class 3 Plate - 1350m

19 June 2024 - 16:09



Track Rating: Good 4, Weather: Fine, Rail Position: +11m Entire

Section Field	on Times					Overall 1:18.92 (0:10.60)	1200m 1:08.32 (0:10.81)	1000m 0:57.51 (0:11.25)	800m 0:46.26 (0:11.77)	600m 0:34.49 (0:11.43)	400m 0:23.06 (0:11.12)	Last 600m 0:34.49	
Rank	TAB	Horse/Jockey	Barrier	Top Speed [km/h]	Fastest Section								Distance Travelled [m]
11	19	CRAZY IN LOVE	15	66.4	0:11.01	1:20.35 [11]	1:09.06 [11]	0:58.05 [12]	0:46.78 [12]	0:34.94 [12]	0:23.35 [12]	0:34.94	-1
		Damien Thornton		400m	1200m	(0:11.29)	(0:11.01)	(0:11.27)	(0:11.84)	(0:11.59)	(0:11.18)		
12	10	LARA'S LAULET	12	66.3	0:10.90	1:20.49 [12]	1:09.59 [5]	0:58.44 [8]	0:47.19 [8]	0:35.31 [8]	0:23.75 [11]	0:35.31	+3
		Dan McGillivray		1000m	Overall	(0:10.90)	(0:11.15)	(0:11.25)	(0:11.88)	(0:11.56)	(0:11.32)		

Scratched: Brasco (#16), Nickelback (#13), Kubwa (#20), Set To Shine (#12), Russian Sub (#4), Flying Birds (#17), Celestial Harbour (#18), Acid Wash (#5)

Report Created: Wed 19 June 2024 16:25 GMT+10 (Note: Timing is based on position data)



Ranking at each section and finish No data available at this section No data available SCN Saddle cloth number
DNF Did not finish
DNT Did not track





Race 8: BOSSY'S BUCKET LIST Class 3 Plate - 1350m



19 June 2024 - 16:09

Track Rating: Good 4, Weather: Fine, Rail Position: +11m Entire

 Section
 200m
 Last 600m

 Field Times
 0:11.94 (0:11.94)
 0:34.49

						(0.1)			
Rank	TAB	Horse/Jockey	Barrier	Top Speed [km/h]	Fastest Section		Margin		Distance Travelled [m]
1	3	LUBRICATION	6	67.4	0:10.92	0:11.69 [4]	1:18.92	0:33.96	
		Robbie Dolan		400m	Overall	(0:11.69)			
2	6	DEEP RESPECT	2	66.9	0:10.93	0:11.50 [6]	0.24L	0:33.62	-6
		Jim Byrne		1200m	400m	(0:11.50)			
3	14	SMYTZER	14	69.1	0:10.61	0:11.93 [2]	0.57L	0:34.39	-5
		Marnu Potgieter		1200m	1200m	(0:11.93)			
4	2	SPICY LEGEND	3	68.2	0:10.60	0:12.11 [1]	1.07L	0:34.66	-6
		Bailey Wheeler		1200m	Overall	(0:12.11)			
5	15	TOUCH OF GRACIE	5	67.4	0:10.80	0:11.87 [5]	1.21L	0:34.36	-2
		Karl Zechner		1000m	Overall	(0:11.87)			
6	11	PONCA	8	66.2	0:10.64	0:12.00 [3]	1.66L	0:34.36	-3
		Ryan Maloney		400m	Overall	(0:12.00)			
7	1	SHA OF GOMER	17	68.7	0:10.80	0:11.81 [8]	2.44L	0:33.99	-1
		Mark Du Plessis		400m	400m	(0:11.81)			
8	8	INLANDA	7	66.6	0:10.91	0:12.17 [7]	4.54L	0:34.70	-7
		Les Tilley		1200m	1200m	(0:12.17)			
9	9	RUSSIAN MYSTIC	9	66.2	0:11.06	0:12.05 [10]	5.57L	0:34.53	-2
		Kirk Matheson		1200m	1200m	(0:12.05)			
10	7	I AM TAKINGTHELOT	10	66.1	0:10.79	0:12.52 [9]	7.38L	0:35.45	+1
		Angela Jones		1200m	Overall	(0:12.52)			

Scratched: Brasco (#16), Nickelback (#13), Kubwa (#20), Set To Shine (#12), Russian Sub (#4), Flying Birds (#17), Celestial Harbour (#18), Acid Wash (#5)

Report Created: Wed 19 June 2024 16:25 GMT+10 (Note: Timing is based on position data)

[] Ranking at each section and finish .:-..- No data available at this section

NA No data available

SCN Saddle cloth number
DNF Did not finish
DNT Did not track





Race 8: BOSSY'S BUCKET LIST Class 3 Plate - 1350m





Track Rating: Good 4, Weather: Fine, Rail Position: +11m Entire

 Section
 200m
 Last 600m

 Field Times
 0:11.94 (0:11.94)
 0:34.49

						(**************************************				
Rank	TAB	3 Horse/Jockey	Barrier	Top Speed [km/h]	Fastest Section		Margin			Distance Travelled [m]
11	19	CRAZY IN LOVE	15	66.4	0:11.01	0:12.17 [12]	8.47L		0:34.94	-1
		Damien Thornton		400m	1200m	(0:12.17)				
12	10	LARA'S LAULET	12	66.3	0:10.90	0:12.43 [11]	9.25L		0:35.31	+3
		Dan McGillivray		1000m	Overall	(0:12.43)				

Scratched: Brasco (#16), Nickelback (#13), Kubwa (#20), Set To Shine (#12), Russian Sub (#4), Flying Birds (#17), Celestial Harbour (#18), Acid Wash (#5)

Report Created: Wed 19 June 2024 16:25 GMT+10 (Note: Timing is based on position data)

[] R: -:--.-- No

NA

Ranking at each section and finish No data available at this section No data available SCN Saddle cloth number
DNF Did not finish
DNT Did not track





Horse/Jockey Name Lubrication Final Rank 1 Fastest Section Time (Section) Top Speed [km/h] (Section) Race State Lubrication 67.4 (400m) Finished



Doomben QLD Professional

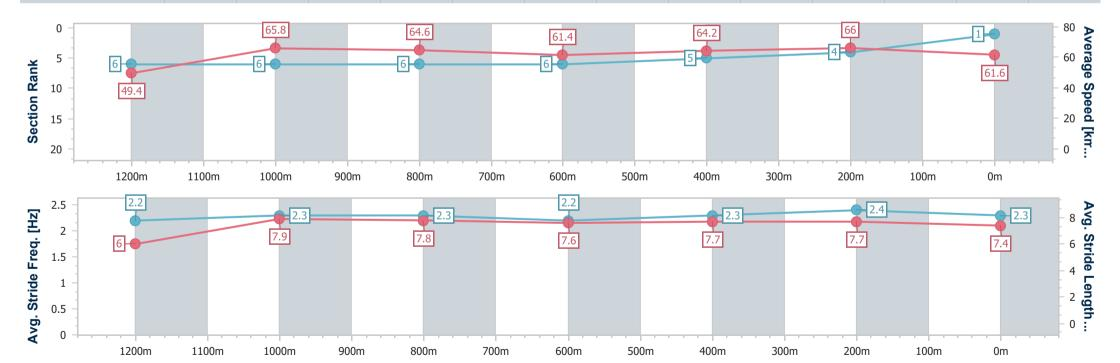
Race 8: BOSSY'S BUCKET LIST Class 3 Plate - 1350m



19 June 2024 - 16:09

Track Rating: Good 4, Weather: Fine, Rail Position: +11m Entire

Section	Overall	1200m	1000m	800m	600m	400m	200m			
Section Times	1:18.92 [1] (0:10.92)	1:08.00 [6] (0:10.94)	0:57.06 [6] (0:11.25)	0:45.81 [6] (0:11.85)	0:33.96 [6] (0:11.31)	0:22.65 [5] (0:10.96)	0:11.69 [4] (0:11.69)			
Average Speed [km/h]	49.4	65.8	64.6	61.4	64.2	66.0	61.6			
Top Speed [km/h]	64.4	66.8	66.9	62.9	65.7	67.4	64.8			
Avg. Dist. to Rail [m]	4.2	2.2	2.7	2.2	1.6	1.5	0.7			
Avg. Stride Freq. [Hz]	2.2	2.3	2.3	2.2	2.3	2.4	2.3			
Avg. Stride Length [m]	6.0	7.9	7.8	7.6	7.7	7.7	7.4			



Report Created: Wed 19 June 2024 16:25 GMT+10

[] Ranking at each section and finish

-:--- No data available at this section





Horse/Jockey Name Deep Respect 2 **Final Rank Fastest Section Time (Section)** 0:10.93 (400m) Top Speed [km/h] (Section) 66.9 (1200m) Race State Finished



Doomben QLD Professional

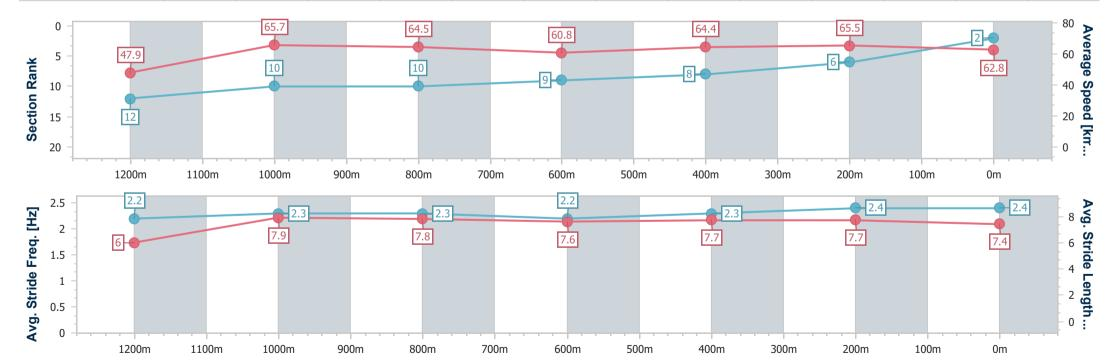
Race 8: BOSSY'S BUCKET LIST Class 3 Plate - 1350m



Track R

19 June 2024 - 16:09	BRISBANE
Rating: Good 4, Weather: Fine, Rail Position: +11m Entire	RACING CLUB

	Section	Overall	1200m	1000m	800m	600m	400m	200m		
	Section Times	1:18.95 [2] (0:11.31)	1:07.64 [12] (0:10.94)	0:56.70 [10] (0:11.20)	0:45.50 [10] (0:11.88)	0:33.62 [9] (0:11.19)	0:22.43 [8] (0:10.93)	0:11.50 [6] (0:11.50)		
4	Average Speed [km/h]	47.9	65.7	64.5	60.8	64.4	65.5	62.8		
	Top Speed [km/h]	65.9	66.9	65.9	63.3	65.7	66.6	65.0		
	Avg. Dist. to Rail [m]	1.4	1.1	0.9	0.7	0.4	1.0	2.2		
	Avg. Stride Freq. [Hz]	2.2	2.3	2.3	2.2	2.3	2.4	2.4		
1	Avg. Stride Length [m]	6.0	7.9	7.8	7.6	7.7	7.7	7.4		



Report Created: Wed 19 June 2024 16:25 GMT+10

[] Ranking at each section and finish

No data available at this section -:----

No data available NA



Page 6/16



Horse/Jockey Name Final Rank Fastest Section Time (Section) Top Speed [km/h] (Section) Race State Smytzer 0:10.61 (1200m) 69.1 (1200m) Finished



Doomben QLD Professional

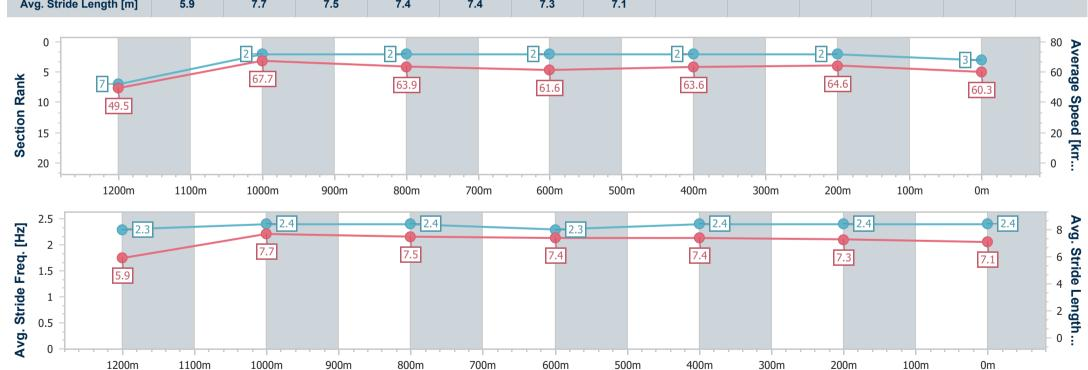
Race 8: BOSSY'S BUCKET LIST Class 3 Plate - 1350m



19 June 2024 - 16:09

Track Rating: Good 4, Weather: Fine, Rail Position: +11m Entire

Section	Overall	1200m	1000m	800m	600m	400m	200m			
Section Times	1:19.01 [3] (0:10.93)	1:08.08 [7] (0:10.61)	0:57.47 [2] (0:11.32)	0:46.15 [2] (0:11.76)	0:34.39 [2] (0:11.36)	0:23.03 [2] (0:11.10)	0:11.93 [2] (0:11.93)			
Average Speed [km/h]	49.5	67.7	63.9	61.6	63.6	64.6	60.3			
Top Speed [km/h]	67.1	69.1	68.2	63.6	64.5	65.5	63.9			
Avg. Dist. to Rail [m]	8.8	4.0	1.8	1.1	0.7	0.8	0.6			
Avg. Stride Freq. [Hz]	2.3	2.4	2.4	2.3	2.4	2.4	2.4			
Avg. Stride Length [m]	5.9	7.7	7.5	7.4	7.4	7.3	7.1			



Report Created: Wed 19 June 2024 16:25 GMT+10

[] Ranking at each section and finish

-:--- No data available at this section

NA No data available



Page 7/16



Race State

Horse/Jockey Name Spicy Legend Final Rank 4 Fastest Section Time (Section) 0:10.60 (Overall) Top Speed [km/h] (Section) 68.2 (1200m)

Finished



Doomben QLD Professional

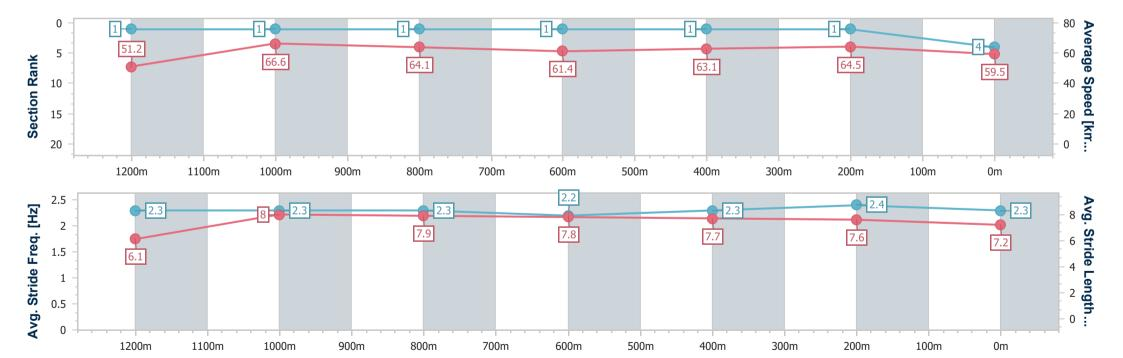
Race 8: BOSSY'S BUCKET LIST Class 3 Plate - 1350m



19 June 2024 - 16:09

Track Rating: Good 4, Weather: Fine, Rail Position: +11m Entire

Section	Overall	1200m	1000m	800m	600m	400m	200m		
Section Times	1:19.09 [4] (0:10.60)	1:08.49 [1] (0:10.81)	0:57.68 [1] (0:11.25)	0:46.43 [1] (0:11.77)	0:34.66 [1] (0:11.43)	0:23.23 [1] (0:11.12)	0:12.11 [1] (0:12.11)		
Average Speed [km/h]	51.2	66.6	64.1	61.4	63.1	64.5	59.5		
Top Speed [km/h]	67.3	68.2	68.1	63.3	64.0	66.1	63.4		
Avg. Dist. to Rail [m]	2.2	0.2	0.3	0.9	1.0	0.5	0.8		
Avg. Stride Freq. [Hz]	2.3	2.3	2.3	2.2	2.3	2.4	2.3		
Avg. Stride Length [m]	6.1	8.0	7.9	7.8	7.7	7.6	7.2		



Report Created: Wed 19 June 2024 16:25 GMT+10

[] Ranking at each section and finish

-:--- No data available at this section

NA No data available



Page 8/16



Horse/Jockey Name Final Rank Fastest Section Time (Section) Top Speed [km/h] (Section) Race State Touch Of Gracie 5 0:10.80 (Overall) 67.4 (1000m) Finished



Doomben QLD Professional

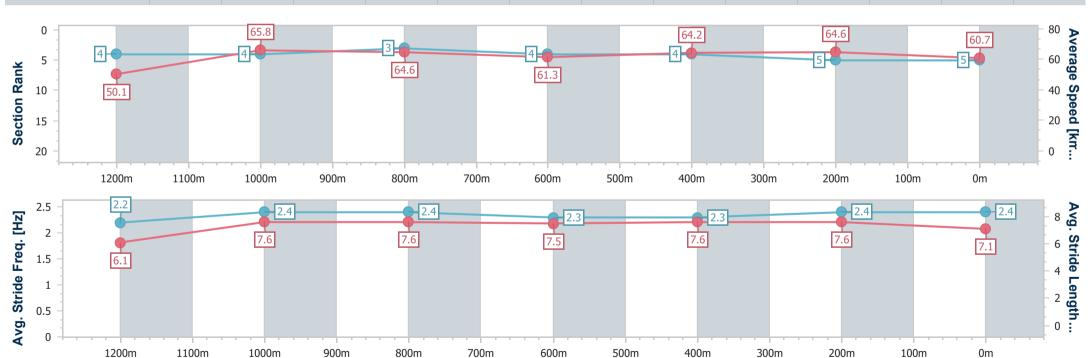
Race 8: BOSSY'S BUCKET LIST Class 3 Plate - 1350m



19 June 2024 - 16:09

Track Rating: Good 4, Weather: Fine, Rail Position: +11m Entire

Section	Overall	1200m	1000m	800m	600m	400m	200m			
Section Times	1:19.12 [5] (0:10.80)	1:08.32 [4] (0:10.93)	0:57.39 [4] (0:11.17)	0:46.22 [3] (0:11.86)	0:34.36 [4] (0:11.37)	0:22.99 [4] (0:11.12)	0:11.87 [5] (0:11.87)			
Average Speed [km/h]	50.1	65.8	64.6	61.3	64.2	64.6	60.7			
Top Speed [km/h]	66.1	66.7	67.4	63.3	64.8	65.6	63.9			
Avg. Dist. to Rail [m]	3.3	0.6	0.7	2.5	1.9	0.4	0.4			
Avg. Stride Freq. [Hz]	2.2	2.4	2.4	2.3	2.3	2.4	2.4			
Avg. Stride Length [m]	6.1	7.6	7.6	7.5	7.6	7.6	7.1			



Report Created: Wed 19 June 2024 16:25 GMT+10

[] Ranking at each section and finish

-:--- No data available at this section

NA No data available



Page 9/16



Horse/Jockey Name Ponca Final Rank 6 Fastest Section Time (Section) 0:10.64 (Overall) Top Speed [km/h] (Section) 66.2 (400m) Race State Finished



Doomben QLD Professional

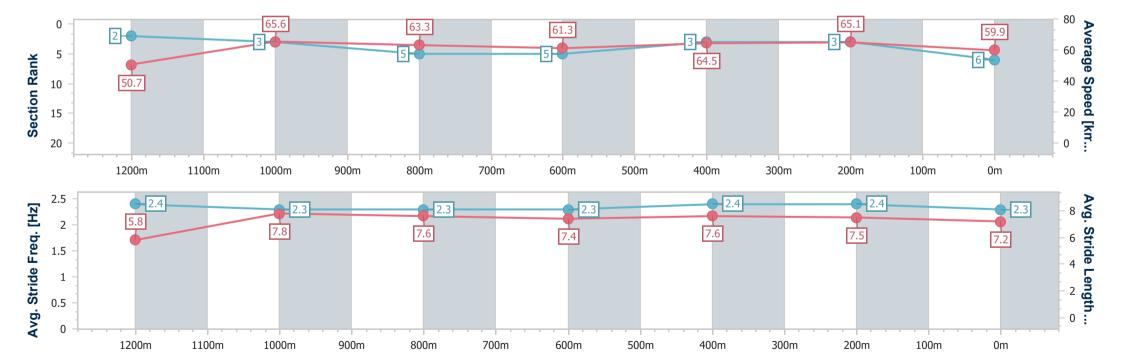
Race 8: BOSSY'S BUCKET LIST Class 3 Plate - 1350m



19 June 2024 - 16:09

Track Rating: Good 4, Weather: Fine, Rail Position: +11m Entire

Section	Overall	1200m	1000m	800m	600m	400m	200m
Section Times	1:19.19 [6] (0:10.64)	1:08.55 [2] (0:10.97)	0:57.58 [3] (0:11.44)	0:46.14 [5] (0:11.78)	0:34.36 [5] (0:11.30)	0:23.06 [3] (0:11.06)	0:12.00 [3] (0:12.00)
Average Speed [km/h]	50.7	65.6	63.3	61.3	64.5	65.1	59.9
Top Speed [km/h]	65.5	66.1	66.1	63.4	65.9	66.2	64.0
Avg. Dist. to Rail [m]	5.2	1.3	0.6	1.0	2.0	1.3	1.7
Avg. Stride Freq. [Hz]	2.4	2.3	2.3	2.3	2.4	2.4	2.3
Avg. Stride Length [m]	5.8	7.8	7.6	7.4	7.6	7.5	7.2



Report Created: Wed 19 June 2024 16:25 GMT+10

[] Ranking at each section and finish

-:--- No data available at this section

NA No data available



Page 10/16



Horse/Jockey Name Final Rank 7 Fastest Section Time (Section) Top Speed [km/h] (Section) Race State Sha Of Gomer 7 68.7 (400m) Finished



Doomben QLD Professional

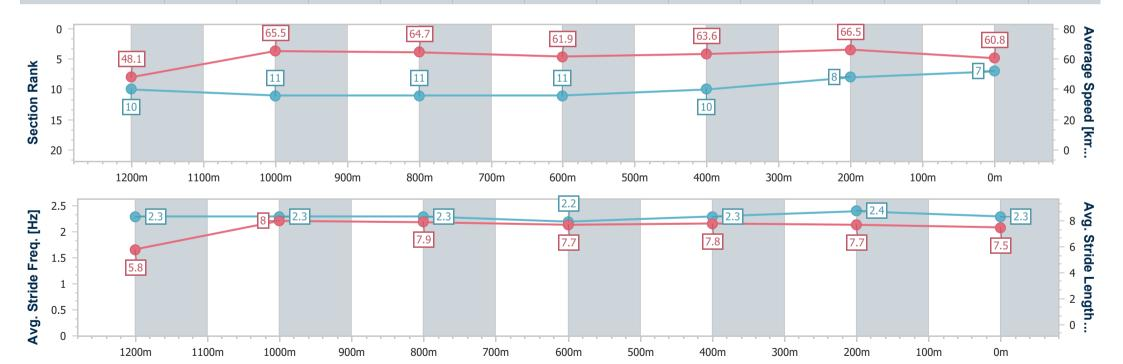
Race 8: BOSSY'S BUCKET LIST Class 3 Plate - 1350m



19 June 2024 - 16:09

Track Rating: Good 4, Weather: Fine, Rail Position: +11m Entire

Section	Overall	1200m	1000m	800m	600m	400m	200m		
Section Times	1:19.33 [7] (0:11.29)	1:08.04 [10] (0:10.97)	0:57.07 [11] (0:11.24)	0:45.83 [11] (0:11.84)	0:33.99 [11] (0:11.38)	0:22.61 [10] (0:10.80)	0:11.81 [8] (0:11.81)		
Average Speed [km/h]	48.1	65.5	64.7	61.9	63.6	66.5	60.8		
Top Speed [km/h]	66.0	66.2	65.6	64.7	66.7	68.7	66.0		
Avg. Dist. to Rail [m]	8.5	2.6	3.2	3.2	1.0	0.9	1.6		
Avg. Stride Freq. [Hz]	2.3	2.3	2.3	2.2	2.3	2.4	2.3		
Avg. Stride Length [m]	5.8	8.0	7.9	7.7	7.8	7.7	7.5		



Report Created: Wed 19 June 2024 16:25 GMT+10

[] Ranking at each section and finish

-:--- No data available at this section





Horse/Jockey Name Inlanda Final Rank 8 Fastest Section Time (Section) 0:10.91 (1200m) Top Speed [km/h] (Section) 66.6 (1200m) Race State Finished



Doomben QLD Professional

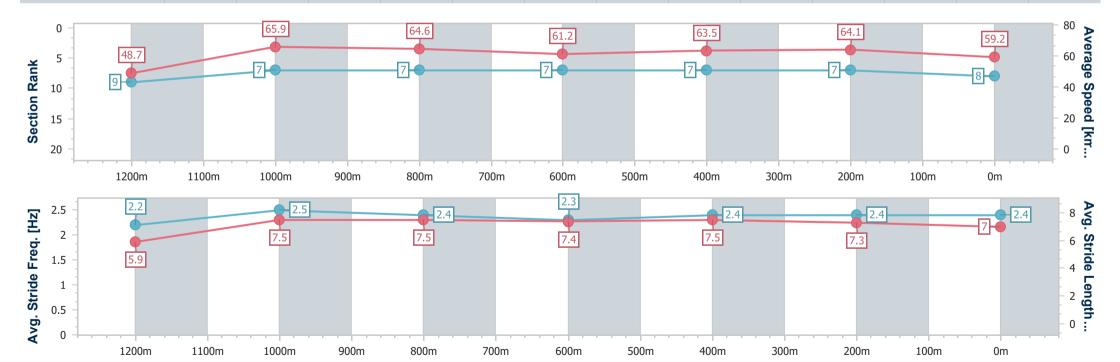
Race 8: BOSSY'S BUCKET LIST Class 3 Plate - 1350m



19 June 2024 - 16:09

Track Rating: Good 4, Weather: Fine, Rail Position: +11m Entire

Section	Overall	1200m	1000m	800m	600m	400m	200m			
Section Times	1:19.68 [8] (0:11.12)	1:08.56 [9] (0:10.91)	0:57.65 [7] (0:11.19)	0:46.46 [7] (0:11.76)	0:34.70 [7] (0:11.33)	0:23.37 [7] (0:11.20)	0:12.17 [7] (0:12.17)			
Average Speed [km/h]	48.7	65.9	64.6	61.2	63.5	64.1	59.2			
Top Speed [km/h]	65.9	66.6	66.3	63.0	64.6	65.1	62.7			
Avg. Dist. to Rail [m]	4.4	0.3	0.5	0.3	0.7	0.7	1.2			
Avg. Stride Freq. [Hz]	2.2	2.5	2.4	2.3	2.4	2.4	2.4			
Avg. Stride Length [m]	5.9	7.5	7.5	7.4	7.5	7.3	7.0			ı



Report Created: Wed 19 June 2024 16:25 GMT+10

[] Ranking at each section and finish

-:--- No data available at this section





Horse/Jockey Name Russian Mystic Final Rank 9 Fastest Section Time (Section) 0:11.06 (1200m) Top Speed [km/h] (Section) 66.2 (1200m) Race State Finished



Doomben QLD Professional

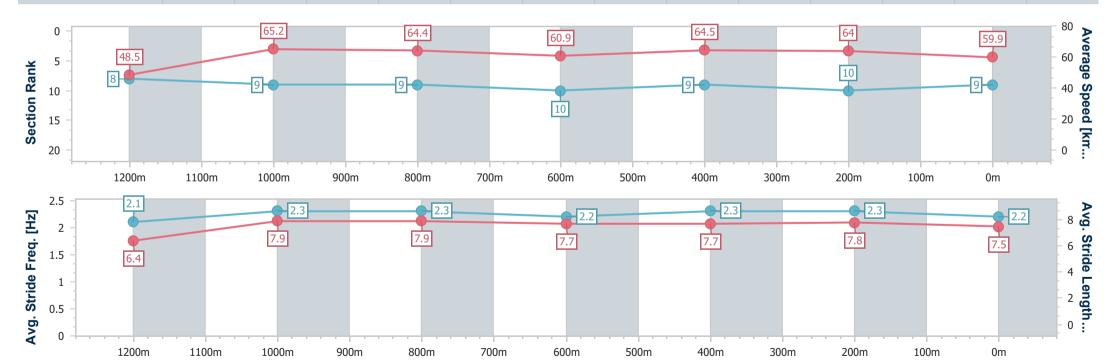
Race 8: BOSSY'S BUCKET LIST Class 3 Plate - 1350m



19 June 2024 - 16:09

Track Rating: Good 4, Weather: Fine, Rail Position: +11m Entire

Section	Overall	1200m	1000m	800m	600m	400m	200m		
Section Times	1:19.86 [9] (0:11.10)	1:08.76 [8] (0:11.06)	0:57.70 [9] (0:11.26)	0:46.44 [9] (0:11.91)	0:34.53 [10] (0:11.26)	0:23.27 [9] (0:11.22)	0:12.05 [10] (0:12.05)		
Average Speed [km/h]	48.5	65.2	64.4	60.9	64.5	64.0	59.9		
Top Speed [km/h]	63.7	66.2	65.5	63.1	65.7	65.5	62.2		
Avg. Dist. to Rail [m]	6.7	2.5	2.4	1.6	1.2	1.4	1.0		
Avg. Stride Freq. [Hz]	2.1	2.3	2.3	2.2	2.3	2.3	2.2		
Avg. Stride Length [m]	6.4	7.9	7.9	7.7	7.7	7.8	7.5		



Report Created: Wed 19 June 2024 16:25 GMT+10

[] Ranking at each section and finish

-:--- No data available at this section





Horse/Jockey Name	I Am Takingthelot
Final Rank	10
Fastest Section Time (Section)	0:10.79 (Overall)
Top Speed [km/h] (Section)	66.1 (1200m)
Race State	Finished



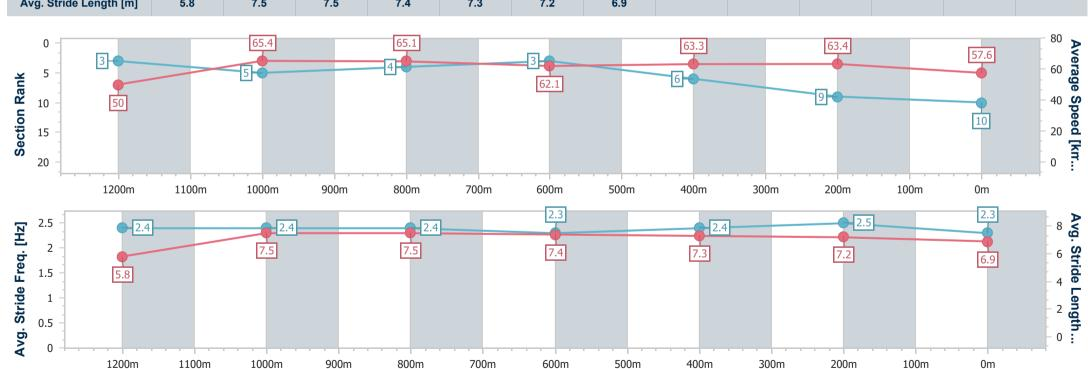
Race 8: BOSSY'S BUCKET LIST Class 3 Plate - 1350m



19 June 2024 - 16:09

Track Rating: Good 4, Weather: Fine, Rail Position: +11m Entire

Section	Overall	1200m	1000m	800m	600m	400m	200m			
Section Times	1:20.16 [10] (0:10.79)	1:09.37 [3] (0:11.03)	0:58.34 [5] (0:11.15)	0:47.19 [4] (0:11.74)	0:35.45 [3] (0:11.59)	0:23.86 [6] (0:11.34)	0:12.52 [9] (0:12.52)			
Average Speed [km/h]	50.0	65.4	65.1	62.1	63.3	63.4	57.6			
Top Speed [km/h]	65.5	66.1	66.0	63.9	64.1	64.6	61.3			
Avg. Dist. to Rail [m]	6.3	2.2	2.0	2.9	2.9	2.9	3.0			
Avg. Stride Freq. [Hz]	2.4	2.4	2.4	2.3	2.4	2.5	2.3			
Avg. Stride Length [m]	5.8	7.5	7.5	7.4	7.3	7.2	6.9			



Report Created: Wed 19 June 2024 16:25 GMT+10

[] Ranking at each section and finish

-:--- No data available at this section

NA No data available



Page 14/16



Horse/Jockey Name Crazy In Love Final Rank 11 Fastest Section Time (Section) 0:11.01 (1200m) Top Speed [km/h] (Section) 66.4 (400m) Race State Finished



Doomben QLD Professional

Race 8: BOSSY'S BUCKET LIST Class 3 Plate - 1350m



19 June 2024 - 16:09

Track Rating: Good 4, Weather: Fine, Rail Position: +11m Entire

Section	Overall	1200m	1000m	800m	600m	400m	200m		
Section Times	1:20.35 [11] (0:11.29)	1:09.06 [11] (0:11.01)	0:58.05 [12] (0:11.27)	0:46.78 [12] (0:11.84)	0:34.94 [12] (0:11.59)	0:23.35 [12] (0:11.18)	0:12.17 [12] (0:12.17)		
Average Speed [km/h]	47.8	65.5	64.3	61.9	62.8	64.2	59.2		
Top Speed [km/h]	64.2	66.1	65.3	64.5	65.1	66.4	62.9		
Avg. Dist. to Rail [m]	10.0	3.3	2.4	3.0	2.0	0.8	0.4		
Avg. Stride Freq. [Hz]	2.3	2.4	2.3	2.3	2.4	2.4	2.3		
Avg. Stride Length [m]	5.8	7.7	7.6	7.5	7.3	7.5	7.1		



Report Created: Wed 19 June 2024 16:25 GMT+10

[] Ranking at each section and finish

-:--.- No data available at this section

NA





Horse/Jockey Name Lara's Laulet Final Rank 12 Fastest Section Time (Section) 0:10.90 (Overall) Top Speed [km/h] (Section) 66.3 (1000m) Race State Finished



Doomben QLD Professional

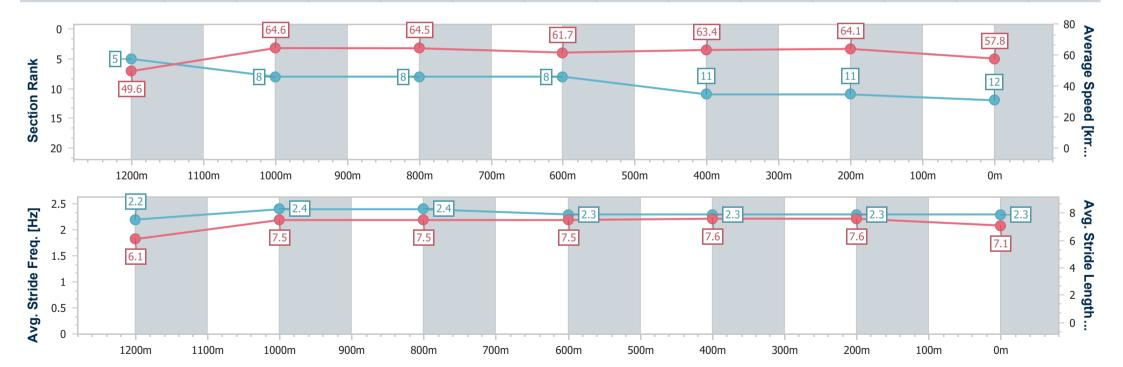
Race 8: BOSSY'S BUCKET LIST Class 3 Plate - 1350m



19 June 2024 - 16:09

Track Rating: Good 4, Weather: Fine, Rail Position: +11m Entire

Section	Overall	1200m	1000m	800m	600m	400m	200m				
Section Times	1:20.49 [12] (0:10.90)	1:09.59 [5] (0:11.15)	0:58.44 [8] (0:11.25)	0:47.19 [8] (0:11.88)	0:35.31 [8] (0:11.56)	0:23.75 [11] (0:11.32)	0:12.43 [11] (0:12.43)				
Average Speed [km/h]	49.6	64.6	64.5	61.7	63.4	64.1	57.8				
Top Speed [km/h]	64.2	65.7	66.3	64.1	65.3	65.3	61.6				
Avg. Dist. to Rail [m]	7.7	2.0	1.9	3.8	3.3	4.0	5.7				
Avg. Stride Freq. [Hz]	2.2	2.4	2.4	2.3	2.3	2.3	2.3				
Avg. Stride Length [m]	6.1	7.5	7.5	7.5	7.6	7.6	7.1				



Report Created: Wed 19 June 2024 16:25 GMT+10

[] Ranking at each section and finish

-:--- No data available at this section

