

Toowoomba QLD Professional

Race 7: RDO EQUIPMENT QTIS Three-Year-Old Maiden Handicap - 1000m

22 June 2024 - 20:35



Track Rating: Good 4, Weather: Fine, Rail Position: +4m Entire

Section Field		3				Overall 1:00.91 (0:13.93)	800m 0:46.98 (0:10.86)	600m 0:36.12 (0:11.58)	400m 0:24.54 (0:12.02)	200m 0:12.52 (0:12.52)		Last 600m 0:36.12	
Rank	TAB	B Horse/Jockey	Barrier	Top Speed [km/h]	Fastest Section						Margin		Distance Travelled [m]
1	1	CHABOOM	5	69.2	0:10.86	1:00.91 [1]	0:46.98 [1]	0:36.12 [1]	0:24.54 [1]	0:12.52 [1]	1:00.91	0:36.12	
		Emily Lang		Overall	800m	(0:13.93)	(0:10.86)	(0:11.58)	(0:12.02)	(0:12.52)			
2	8	KEYBOARD	4	66.6	0:10.97	1:01.02 [2]	0:46.93 [2]	0:35.96 [3]	0:24.49 [2]	0:12.61 [2]	0.5L	0:35.96	+0
		Karl Zechner		800m	800m	(0:14.09)	(0:10.97)	(0:11.47)	(0:11.88)	(0:12.61)			
3	4	WANT TO BE PROUD	2	67.8	0:11.05	1:01.32 [3]	0:47.12 [3]	0:36.07 [4]	0:24.49 [4]	0:12.48 [4]	2.3L	0:36.07	+1
		Montanna Savva		800m	800m	(0:14.20)	(0:11.05)	(0:11.58)	(0:12.01)	(0:12.48)			
4	7	OUTTA BEAUTY	6	66.2	0:11.06	1:01.36 [4]	0:46.80 [8]	0:35.74 [8]	0:24.26 [8]	0:12.39 [6]	2.5L	0:35.74	+4
		Dan McGillivray		800m	800m	(0:14.56)	(0:11.06)	(0:11.48)	(0:11.87)	(0:12.39)			
5	6	LOVE TO ALL	1	66.8	0:11.17	1:01.39 [5]	0:47.02 [6]	0:35.85 [7]	0:24.41 [7]	0:12.45 [5]	2.7L	0:35.85	-1
		Dylan Bennett		Overall	800m	(0:14.37)	(0:11.17)	(0:11.44)	(0:11.96)	(0:12.45)			
6	5	SPIKED	3	68.9	0:10.79	1:01.50 [6]	0:47.25 [4]	0:36.46 [2]	0:24.95 [3]	0:13.04 [3]	3.2L	0:36.46	-3
		Alisha Donald		Overall	800m	(0:14.25)	(0:10.79)	(0:11.51)	(0:11.91)	(0:13.04)			
7	3	DATA LEAK	7	68.2	0:10.96	1:02.20 [7]	0:47.80 [7]	0:36.84 [6]	0:25.25 [5]	0:13.06 [7]	7.2L	0:36.84	+3
		Kenji Yoshida		Overall	800m	(0:14.40)	(0:10.96)	(0:11.59)	(0:12.19)	(0:13.06)			
8	2	MY SICADA	8	67.8	0:10.96	1:03.24 [8]	0:48.91 [5]	0:37.95 [5]	0:26.26 [6]	0:13.98 [8]	13.2L	0:37.95	+5
		Luke Tarrant		Overall	800m	(0:14.33)	(0:10.96)	(0:11.69)	(0:12.28)	(0:13.98)			

Report Created: Sat 22 June 2024 20:55 GMT+10 (Note: Timing is based on position data)

[] Ranking at each section and finish .:-.- No data available at this section

No data available

NA

SCN Saddle cloth number
DNF Did not finish
DNT Did not track





Horse/Jockey Name Chaboom Final Rank 1 Fastest Section Time (Section) 0:10.86 (800m) Top Speed [km/h] (Section) 69.2 (Overall) Race State Finished



Toowoomba QLD Professional

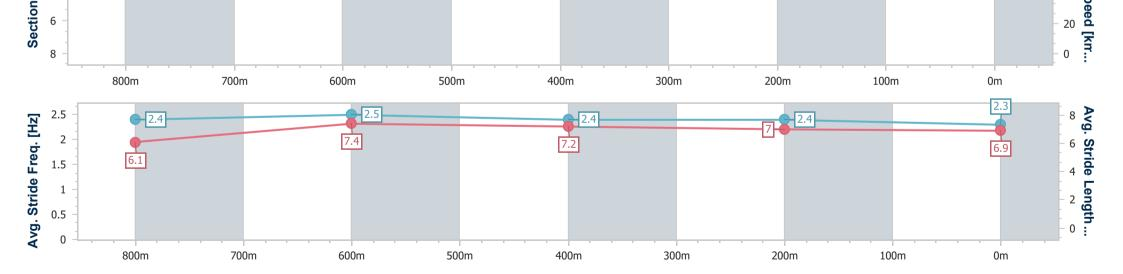
Race 7: RDO EQUIPMENT QTIS Three-Year-Old Maiden Handicap - 1000m



22 June 2024 - 20:35

Track Rating: Good 4, Weather: Fine, Rail Position: +4m Entire

							Truck Rut	g. 0000 4 , 11	cumor. I mo , i	an i osition. 14	III EIIIII C	
Section	Overall	800m	600m	400m	200m							
Section Times	1:00.91 [1] (0:13.93)	0:46.98 [1] (0:10.86)	0:36.12 [1] (0:11.58)	0:24.54 [1] (0:12.02)	0:12.52 [1] (0:12.52)							
Average Speed [km/h]	51.9	66.6	62.3	60.2	57.4							
Top Speed [km/h]	69.2	68.8	65.0	61.4	59.2							
Avg. Dist. to Rail [m]	2.3	0.6	0.9	1.2	0.7							
Avg. Stride Freq. [Hz]	2.4	2.5	2.4	2.4	2.3							
Avg. Stride Length [m]	6.1	7.4	7.2	7.0	6.9							
1			1			1		1			1	- 80
2 - 51.9												-
4 -			66.6			62.3		60.2			57.4	- 60 - 40



Report Created: Sat 22 June 2024 20:55 GMT+10

[] Ranking at each section and finish

-:--- No data available at this section

NA No data available



Page 2/9



Horse/Jockey Name	Keyboard
Final Rank	2
Fastest Section Time (Section)	0:10.97 (800m)
Top Speed [km/h] (Section)	66.6 (800m)
Race State	Finished



Toowoomba QLD Professional

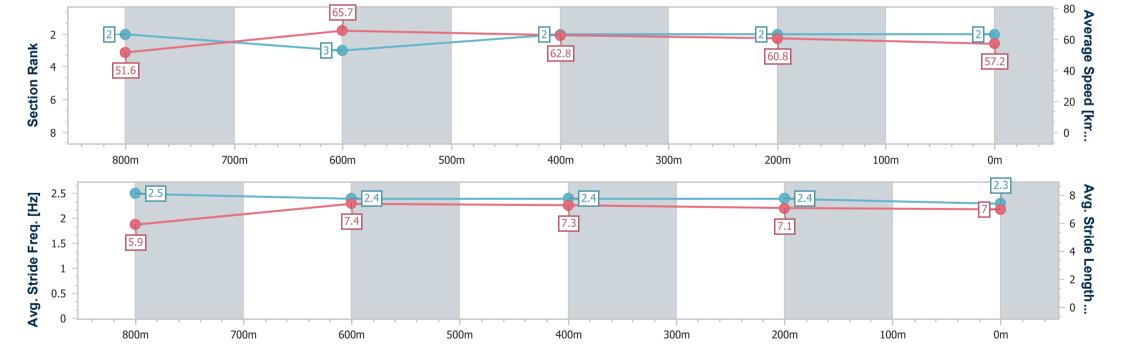
Race 7: RDO EQUIPMENT QTIS Three-Year-Old Maiden Handicap - 1000m



22 June 2024 - 20:35

Track Rating: Good 4, Weather: Fine, Rail Position: +4m Entire

Section	Overall	800m	600m	400m	200m
Section Times	1:01.02 [2] (0:14.09)	0:46.93 [2] (0:10.97)	0:35.96 [3] (0:11.47)	0:24.49 [2] (0:11.88)	0:12.61 [2] (0:12.61)
Average Speed [km/h]	51.6	65.7	62.8	60.8	57.2
Top Speed [km/h]	66.2	66.6	64.7	62.3	59.8
Avg. Dist. to Rail [m]	4.1	0.6	0.5	0.7	1.7
Avg. Stride Freq. [Hz]	2.5	2.4	2.4	2.4	2.3
Avg. Stride Length [m]	5.9	7.4	7.3	7.1	7.0



Report Created: Sat 22 June 2024 20:55 GMT+10

[] Ranking at each section and finish

-:--- No data available at this section

NA No data available



Page 3/9



Horse/Jockey Name Want To Be Proud Final Rank 3 Fastest Section Time (Section) 0:11.05 (800m) Top Speed [km/h] (Section) 67.8 (800m) Race State Finished



Toowoomba QLD Professional

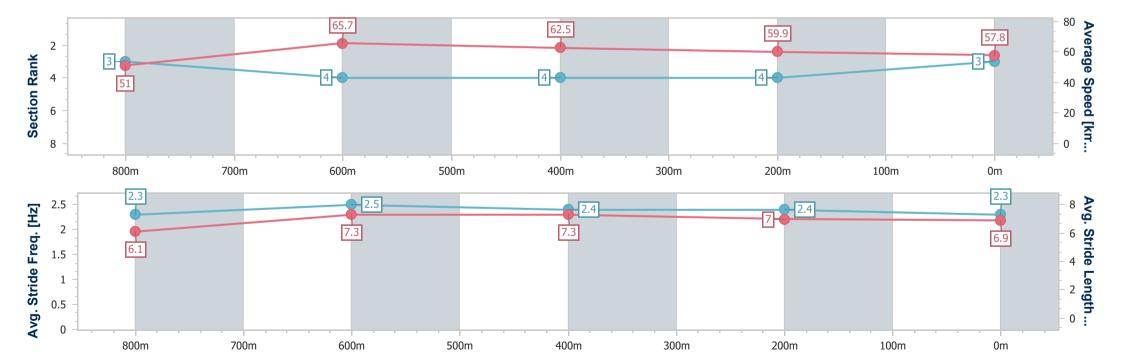
Race 7: RDO EQUIPMENT QTIS Three-Year-Old Maiden Handicap - 1000m



22 June 2024 - 20:35

Track Rating: Good 4, Weather: Fine, Rail Position: +4m Entire

Section	Overall	800m	600m	400m	200m
Section Times	1:01.32 [3] (0:14.20)	0:47.12 [3] (0:11.05)	0:36.07 [4] (0:11.58)	0:24.49 [4] (0:12.01)	0:12.48 [4] (0:12.48)
Average Speed [km/h]	51.0	65.7	62.5	59.9	57.8
Top Speed [km/h]	67.0	67.8	64.8	61.3	58.9
Avg. Dist. to Rail [m]	2.9	2.6	0.8	0.3	2.4
Avg. Stride Freq. [Hz]	2.3	2.5	2.4	2.4	2.3
Avg. Stride Length [m]	6.1	7.3	7.3	7.0	6.9



Report Created: Sat 22 June 2024 20:55 GMT+10

[] Ranking at each section and finish

-:--- No data available at this section **NA** No data available





Horse/Jockey Name **Outta Beauty Final Rank Fastest Section Time (Section)** 0:11.06 (800m) Top Speed [km/h] (Section) 66.2 (800m) Race State Finished



Toowoomba QLD Professional

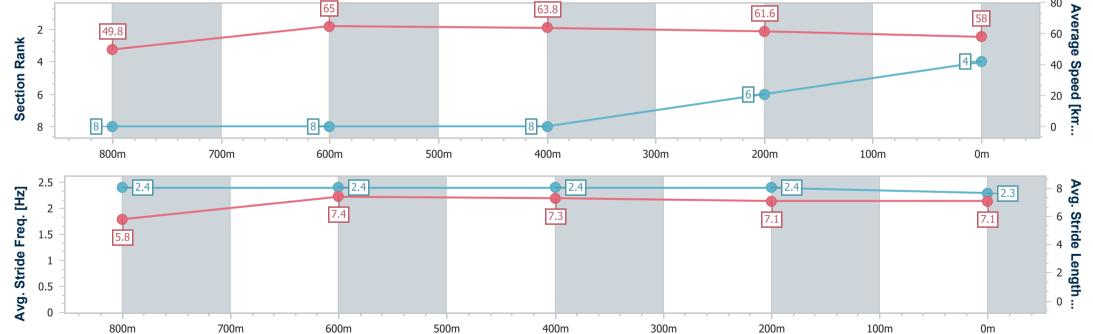
Race 7: RDO EQUIPMENT QTIS Three-Year-Old Maiden Handicap - 1000m



22 June 2024 - 20:35

Track Rating: Good 4, Weather: Fine, Rail Position: +4m Entire

Section	Overall	800m	600m	400m	200m
Section Times	1:01.36 [4] (0:14.56)	0:46.80 [8] (0:11.06)	0:35.74 [8] (0:11.48)	0:24.26 [8] (0:11.87)	0:12.39 [6] (0:12.39)
Average Speed [km/h]	49.8	65.0	63.8	61.6	58.0
Top Speed [km/h]	65.7	66.2	65.5	62.3	60.6
Avg. Dist. to Rail [m]	4.2	1.0	2.7	4.7	5.3
Avg. Stride Freq. [Hz]	2.4	2.4	2.4	2.4	2.3
Avg. Stride Length [m]	5.8	7.4	7.3	7.1	7.1



300m

500m

Report Created: Sat 22 June 2024 20:55 GMT+10

[] Ranking at each section and finish

No data available at this section -:----

800m

No data available NA



0m



Horse/Jockey Name Love To All Final Rank 5 Fastest Section Time (Section) Top Speed [km/h] (Section) Race State Love To All 5 66.8 (Overall) Finished



Toowoomba QLD Professional

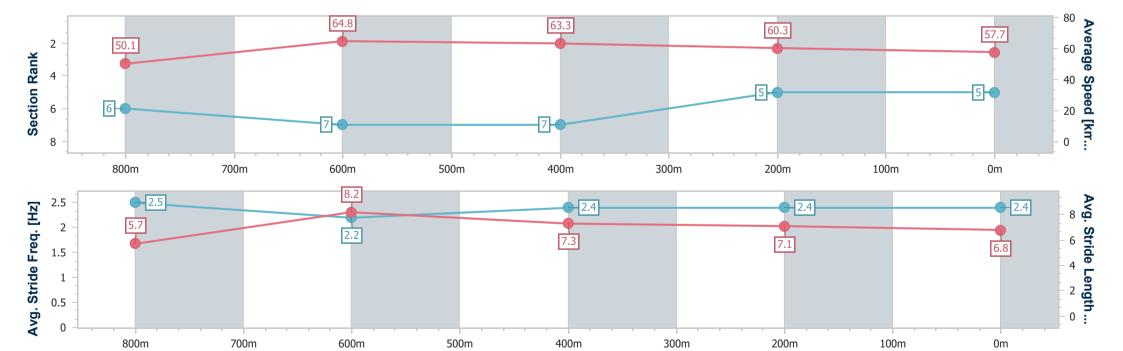
Race 7: RDO EQUIPMENT QTIS Three-Year-Old Maiden Handicap - 1000m



22 June 2024 - 20:35

Track Rating: Good 4, Weather: Fine, Rail Position: +4m Entire

Section	Overall	800m	600m	400m	200m
Section Times	1:01.39 [5] (0:14.37)	0:47.02 [6] (0:11.17)	0:35.85 [7] (0:11.44)	0:24.41 [7] (0:11.96)	0:12.45 [5] (0:12.45)
Average Speed [km/h]	50.1	64.8	63.3	60.3	57.7
Top Speed [km/h]	66.8	65.2	64.3	61.4	59.6
Avg. Dist. to Rail [m]	1.2	0.8	1.2	0.2	1.5
Avg. Stride Freq. [Hz]	2.5	2.2	2.4	2.4	2.4
Avg. Stride Length [m]	5.7	8.2	7.3	7.1	6.8



Report Created: Sat 22 June 2024 20:55 GMT+10

[] Ranking at each section and finish

No data available at this section

NA No data available

-0----



Page 6/9



Horse/Jockey Name Spiked Final Rank 6 Fastest Section Time (Section) 0:10.79 (800m) Top Speed [km/h] (Section) 68.9 (Overall) Race State Finished



Toowoomba QLD Professional

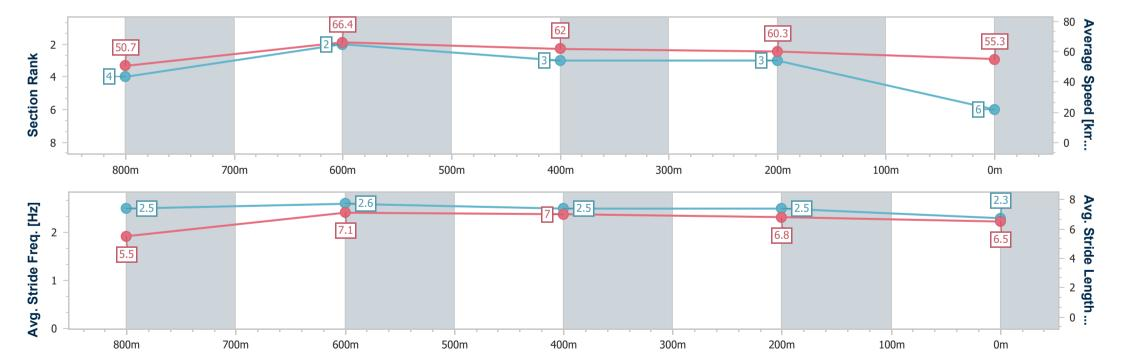
Race 7: RDO EQUIPMENT QTIS Three-Year-Old Maiden Handicap - 1000m



22 June 2024 - 20:35

Track Rating: Good 4, Weather: Fine, Rail Position: +4m Entire

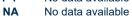
Section	Overall	800m	600m	400m	200
Section Times	1:01.50 [6] (0:14.25)	0:47.25 [4] (0:10.79)	0:36.46 [2] (0:11.51)	0:24.95 [3] (0:11.91)	0:13.04 [3] (0:13.04)
Average Speed [km/h]	50.7	66.4	62.0	60.3	55.3
Top Speed [km/h]	68.9	68.5	65.0	62.3	57.3
Avg. Dist. to Rail [m]	4.1	1.6	1.2	0.7	1.2
Avg. Stride Freq. [Hz]	2.5	2.6	2.5	2.5	2.3
Avg. Stride Length [m]	5.5	7.1	7.0	6.8	6.5



Report Created: Sat 22 June 2024 20:55 GMT+10

[] Ranking at each section and finish

-:--.- No data available at this section





Page 7/9



Horse/Jockey Name Data Leak **Final Rank** 7 **Fastest Section Time (Section)** 0:10.96 (800m) Top Speed [km/h] (Section) 68.2 (Overall) Race State Finished



Toowoomba QLD Professional

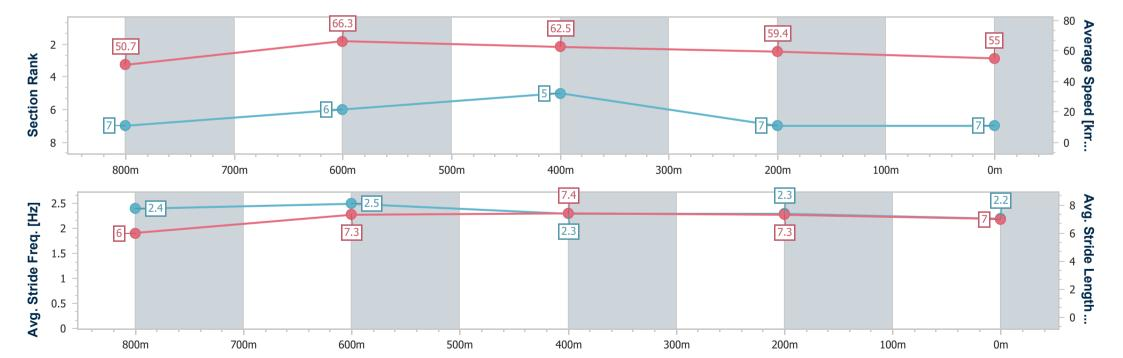
Race 7: RDO EQUIPMENT QTIS Three-Year-Old Maiden Handicap - 1000m



22 June 2024 - 20:35

Track Rating: Good 4, Weather: Fine, Rail Position: +4m Entire

Section	Overall	800m	600m	400m	200m
Section Times	1:02.20 [7] (0:14.40)	0:47.80 [7] (0:10.96)	0:36.84 [6] (0:11.59)	0:25.25 [5] (0:12.19)	0:13.06 [7] (0:13.06)
Average Speed [km/h]	50.7	66.3	62.5	59.4	55.0
Top Speed [km/h]	68.2	68.2	65.9	60.1	57.8
Avg. Dist. to Rail [m]	7.6	2.9	1.7	1.4	3.0
Avg. Stride Freq. [Hz]	2.4	2.5	2.3	2.3	2.2
Avg. Stride Length [m]	6.0	7.3	7.4	7.3	7.0



Report Created: Sat 22 June 2024 20:55 GMT+10

[] Ranking at each section and finish No data available at this section

No data available NA

-0----



Page 8/9



Horse/Jockey Name My Sicada Final Rank 8 Fastest Section Time (Section) 0:10.96 (800m) Top Speed [km/h] (Section) 67.8 (Overall) Race State Finished



Toowoomba QLD Professional

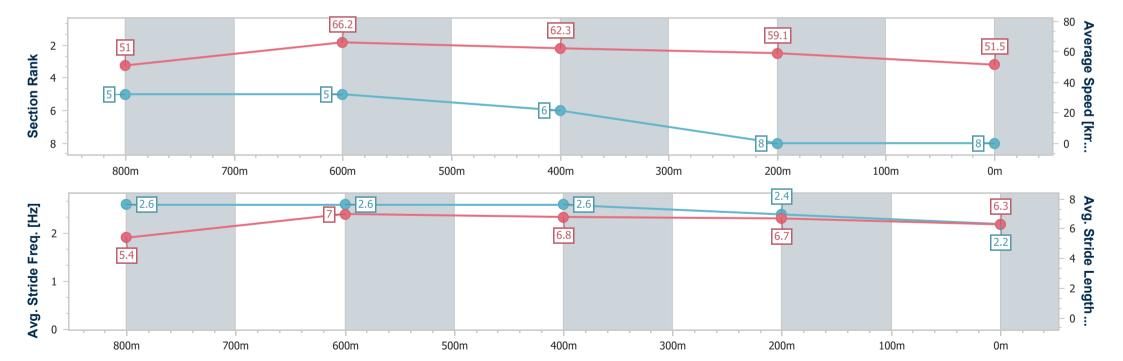
Race 7: RDO EQUIPMENT QTIS Three-Year-Old Maiden Handicap - 1000m



22 June 2024 - 20:35

Track Rating: Good 4, Weather: Fine, Rail Position: +4m Entire

Section	Overall	800m	600m	400m	200r
Section Times	1:03.24 [8] (0:14.33)	0:48.91 [5] (0:10.96)	0:37.95 [5] (0:11.69)	0:26.26 [6] (0:12.28)	0:13.98 [8] (0:13.98)
Average Speed [km/h]	51.0	66.2	62.3	59.1	51.5
Top Speed [km/h]	67.8	67.7	64.9	60.2	57.7
Avg. Dist. to Rail [m]	8.4	2.8	2.3	2.5	3.0
Avg. Stride Freq. [Hz]	2.6	2.6	2.6	2.4	2.2
Avg. Stride Length [m]	5.4	7.0	6.8	6.7	6.3



Report Created: Sat 22 June 2024 20:55 GMT+10

[] Ranking at each section and finish

No data available at this section

NA No data available

-0----

