

#### Race 8: SKY RACING Class 2 Handicap - 1300m

03 July 2024 - 16:10



Track Rating: Heavy 9, Weather: Showers, Rail Position: +9m Entire

Section Field		5				Overall 1:19.83 (0:07.85)	1200m 1:11.98 (0:11.71)	1000m 1:00.27 (0:12.03)	800m 0:48.24 (0:11.81)	600m 0:36.43 (0:11.73)	400m 0:24.70 (0:11.87)	Last 600m 0:36.43	
Rank	TAE	3 Horse/Jockey	Barrier	Top Speed [km/h]	Fastest Section								Distance Travelled [m]
1	7	SET TO SHINE	11	62.7	0:07.90	1:19.83 [1]	1:11.93 [3]	1:00.23 [2]	0:48.15 [2]	0:36.39 [2]	0:24.66 [2]	0:36.39	
		Angela Jones		400m	Overall	(0:07.90)	(0:11.70)	(0:12.08)	(0:11.76)	(0:11.73)	(0:11.83)		
2	9	NOTACLUEHOWORWHO	10	64.5	0:08.10	1:19.84 [2]	1:11.74 [5]	1:00.07 [4]	0:48.07 [3]	0:36.14 [4]	0:24.52 [3]	0:36.14	+5
		Nikita Beriman		600m	Overall	(0:08.10)	(0:11.67)	(0:12.00)	(0:11.93)	(0:11.62)	(0:11.76)		
3	13	NEOCLASSICISM	7	63.3	0:07.87	1:20.39 [3]	1:12.52 [2]	1:00.70 [3]	0:48.57 [4]	0:36.70 [3]	0:24.84 [4]	0:36.70	+3
		Ron Stewart		1200m	Overall	(0:07.87)	(0:11.82)	(0:12.13)	(0:11.87)	(0:11.86)	(0:11.82)		
4	4	RUSSIAN MYSTIC	1	63.2	0:08.27	1:20.57 [4]	1:12.30 [6]	1:00.23 [6]	0:48.13 [6]	0:36.41 [6]	0:24.84 [6]	0:36.41	-4
		Robbie Dolan		600m	Overall	(0:08.27)	(0:12.07)	(0:12.10)	(0:11.72)	(0:11.57)	(0:11.87)		
5	5	MILIARENSE	6	63.2	0:07.85	1:20.59 [5]	1:12.74 [1]	1:01.03 [1]	0:49.00 [1]	0:37.19 [1]	0:25.46 [1]	0:37.19	-2
		Samantha Collett		1200m	Overall	(0:07.85)	(0:11.71)	(0:12.03)	(0:11.81)	(0:11.73)	(0:12.03)		
6	8	AMERICAN PHIREBALL	12	64.0	0:08.42	1:20.75 [6]	1:12.33 [7]	0:59.89 [9]	0:47.90 [9]	0:36.18 [8]	0:24.59 [8]	0:36.18	+1
		Tahlia Fenlon		800m	Overall	(0:08.42)	(0:12.44)	(0:11.99)	(0:11.72)	(0:11.59)	(0:11.79)		
7	14	TOOLATEMATE	3	62.7	0:08.09	1:20.75 [7]	1:12.66 [4]	1:00.64 [5]	0:48.57 [5]	0:36.81 [5]	0:25.16 [5]	0:36.81	+0
		Damien Thornton		600m	Overall	(0:08.09)	(0:12.02)	(0:12.07)	(0:11.76)	(0:11.65)	(0:11.91)		
8	15	KASEAR	2	61.6	0:08.42	1:21.06 [8]	1:12.64 [8]	1:00.55 [7]	0:48.61 [7]	0:36.70 [7]	0:24.97 [7]	0:36.70	-2
		Justin Stanley		600m	Overall	(0:08.42)	(0:12.09)	(0:11.94)	(0:11.91)	(0:11.73)	(0:11.98)		
9	6	PAIENBARA	9	62.9	0:08.61	1:21.49 [9]	1:12.88 [9]	1:00.69 [8]	0:48.64 [8]	0:36.81 [9]	0:24.98 [9]	0:36.81	+1
		Cejay Graham		400m	Overall	(0:08.61)	(0:12.19)	(0:12.05)	(0:11.83)	(0:11.83)	(0:11.89)		

Scratched: Inca Trail (#10), Sheer Reward (#16), Admonish (#12), Adiella (#11), Deep Respect (#1), Money Man (#3), Crazy Brave (#2)

Report Created: Wed 3 July 2024 16:25 GMT+10 (Note: Timing is based on position data)

[] Ranking at each section and finish .:-..- No data available at this section

NA

No data available at this se

SCN Saddle cloth number
DNF Did not finish
DNT Did not track





#### Race 8: SKY RACING Class 2 Handicap - 1300m

03 July 2024 - 16:10



Track Rating: Heavy 9, Weather: Showers, Rail Position: +9m Entire

Section	200m	Last 600m
Field Times	0:12.83	0:36.43
	(0:12.83)	

						,				
Rank	TAB	Horse/Jockey	Barrier	Top Speed [km/h]	Fastest Section		Margin			Distance Travelled [m]
1	7	SET TO SHINE	11	62.7	0:07.90	0:12.83 [1]	1:19.83		0:36.39	
		Angela Jones		400m	Overall	(0:12.83)				
2	9	NOTACLUEHOWORWHO	10	64.5	0:08.10	0:12.76 [2]	0.07L		0:36.14	+5
		Nikita Beriman		600m	Overall	(0:12.76)				
3	13	NEOCLASSICISM	7	63.3	0:07.87	0:13.02 [4]	3.34L		0:36.70	+3
		Ron Stewart		1200m	Overall	(0:13.02)				
4	4	RUSSIAN MYSTIC	1	63.2	0:08.27	0:12.97 [6]	4.4L		0:36.41	-4
		Robbie Dolan		600m	Overall	(0:12.97)				
5	5	MILIARENSE	6	63.2	0:07.85	0:13.43 [3]	4.49L		0:37.19	-2
		Samantha Collett		1200m	Overall	(0:13.43)				
6	8	AMERICAN PHIREBALL	12	64.0	0:08.42	0:12.80 [7]	5.42L		0:36.18	+1
		Tahlia Fenlon		800m	Overall	(0:12.80)				
7	14	TOOLATEMATE	3	62.7	0:08.09	0:13.25 [5]	5.44L		0:36.81	+0
		Damien Thornton		600m	Overall	(0:13.25)				
8	15	KASEAR	2	61.6	0:08.42	0:12.99 [8]	7.27L		0:36.70	-2
		Justin Stanley		600m	Overall	(0:12.99)				
9	6	PAIENBARA	9	62.9	0:08.61	0:13.09 [9]	9.81L		0:36.81	+1
		Cejay Graham		400m	Overall	(0:13.09)				

Scratched: Inca Trail (#10), Sheer Reward (#16), Admonish (#12), Adiella (#11), Deep Respect (#1), Money Man (#3), Crazy Brave (#2)

SCN

Report Created: Wed 3 July 2024 16:25 GMT+10 (Note: Timing is based on position data)

[] Ranking at each section and finish .:-..- No data available at this section

No data available

NA

DNF Did not finish
DNT Did not track

Saddle cloth number





Horse/Jockey Name	Set To Shine
Final Rank	1
Fastest Section Time (Section)	0:07.90 (Overall)
Top Speed [km/h] (Section)	62.7 (400m)
Race State	Finished



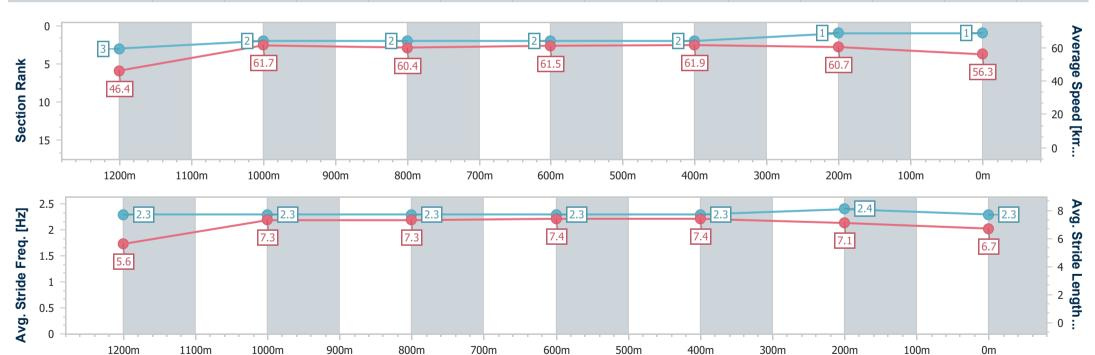
Race 8: SKY RACING Class 2 Handicap - 1300m

03 July 2024 - 16:10



Track Rating: Heavy 9, Weather: Showers, Rail Position: +9m Entire  $\frac{R \ A \ C \ I \ N \ G}{R \ C \ L \ U \ B}$ 

Section	Overall	1200m	1000m	800m	600m	400m	200m			
Section Times	1:19.83 [1] (0:07.90)	1:11.93 [3] (0:11.70)	1:00.23 [2] (0:12.08)	0:48.15 [2] (0:11.76)	0:36.39 [2] (0:11.73)	0:24.66 [2] (0:11.83)	0:12.83 [1] (0:12.83)			
Average Speed [km/h]	46.4	61.7	60.4	61.5	61.9	60.7	56.3			
Top Speed [km/h]	60.4	62.4	61.2	61.9	62.6	62.7	58.1			
Avg. Dist. to Rail [m]	12.7	4.0	2.4	0.9	1.6	3.4	3.9			
Avg. Stride Freq. [Hz]	2.3	2.3	2.3	2.3	2.3	2.4	2.3			
Avg. Stride Length [m]	5.6	7.3	7.3	7.4	7.4	7.1	6.7			



Report Created: Wed 3 July 2024 16:25 GMT+10

[] Ranking at each section and finish

-:--- No data available at this section

NA No data available



Page 3/11



Horse/Jockey Name	Notacluehoworwho
Final Rank	2
Fastest Section Time (Section)	0:08.10 (Overall)
Top Speed [km/h] (Section)	64.5 (600m)
Race State	Finished



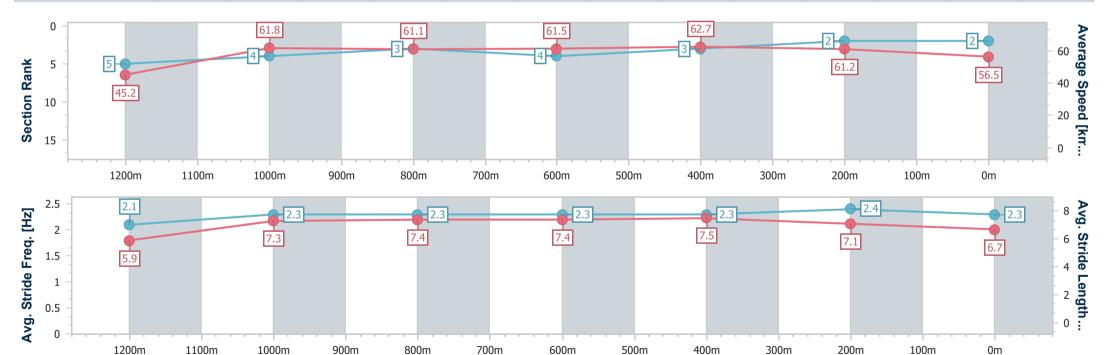
Race 8: SKY RACING Class 2 Handicap - 1300m

03 July 2024 - 16:10



Track Rating: Heavy 9, Weather: Showers, Rail Position: +9m Entire  $\frac{R \ A \ C \ I \ N \ G}{R \ C \ L \ U \ B}$ 

Section	Overall	1200m	1000m	800m	600m	400m	200m
Section Times	1:19.84 [2] (0:08.10)	1:11.74 [5] (0:11.67)	1:00.07 [4] (0:12.00)	0:48.07 [3] (0:11.93)	0:36.14 [4] (0:11.62)	0:24.52 [3] (0:11.76)	0:12.76 [2] (0:12.76)
Average Speed [km/h]	45.2	61.8	61.1	61.5	62.7	61.2	56.5
Top Speed [km/h]	61.7	62.9	62.0	61.9	64.5	64.0	58.8
Avg. Dist. to Rail [m]	11.4	4.0	3.5	3.7	2.9	5.4	5.7
Avg. Stride Freq. [Hz]	2.1	2.3	2.3	2.3	2.3	2.4	2.3
Avg. Stride Length [m]	5.9	7.3	7.4	7.4	7.5	7.1	6.7



Report Created: Wed 3 July 2024 16:25 GMT+10

[] Ranking at each section and finish

-:--- No data available at this section

NA No data available



Page 4/11



Horse/Jockey Name	Neoclassicism
Final Rank	3
Fastest Section Time (Section)	0:07.87 (Overall)
Top Speed [km/h] (Section)	63.3 (1200m)
Race State	Finished



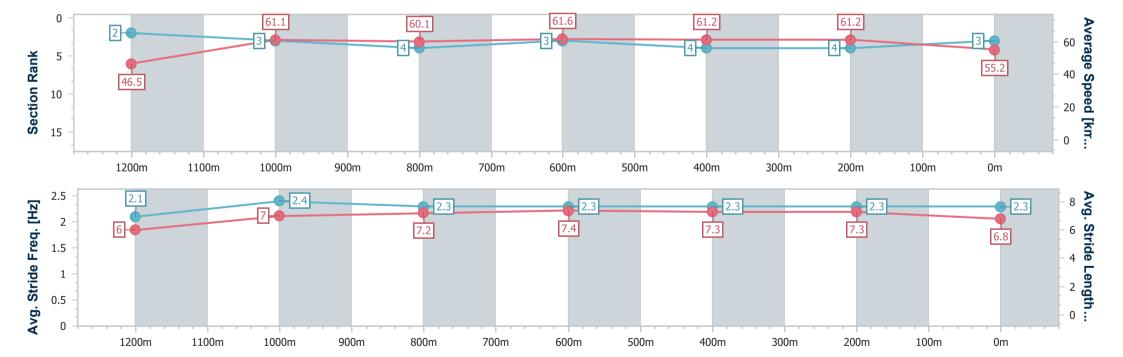
Race 8: SKY RACING Class 2 Handicap - 1300m

03 July 2024 - 16:10



Track Rating: Heavy 9, Weather: Showers, Rail Position: +9m Entire  $\frac{R \ A \ C \ I \ N \ G}{R \ C \ L \ U \ B}$ 

Section	Overall	1200m	1000m	800m	600m	400m	200m
Section Times	1:20.39 [3] (0:07.87)	1:12.52 [2] (0:11.82)	1:00.70 [3] (0:12.13)	0:48.57 [4] (0:11.87)	0:36.70 [3] (0:11.86)	0:24.84 [4] (0:11.82)	0:13.02 [4] (0:13.02)
Average Speed [km/h]	46.5	61.1	60.1	61.6	61.2	61.2	55.2
Top Speed [km/h]	63.2	63.3	61.5	62.5	62.7	63.0	58.0
Avg. Dist. to Rail [m]	9.7	2.7	3.1	3.2	2.6	4.2	5.0
Avg. Stride Freq. [Hz]	2.1	2.4	2.3	2.3	2.3	2.3	2.3
Avg. Stride Length [m]	6.0	7.0	7.2	7.4	7.3	7.3	6.8



Report Created: Wed 3 July 2024 16:25 GMT+10

[] Ranking at each section and finish

-:--- No data available at this section

NA No data available



Page 5/11



Horse/Jockey Name	Russian Mystic
Final Rank	4
Fastest Section Time (Section)	0:08.27 (Overall)
Top Speed [km/h] (Section)	63.2 (600m)
Race State	Finished



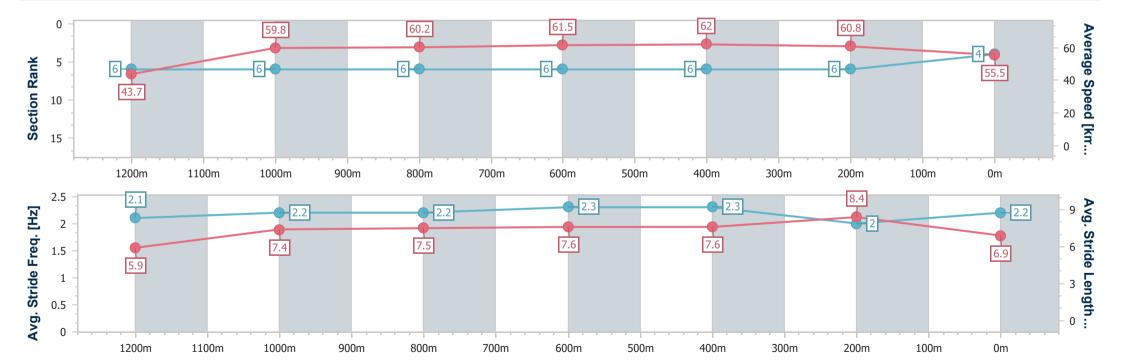
Race 8: SKY RACING Class 2 Handicap - 1300m

03 July 2024 - 16:10



Track Rating: Heavy 9, Weather: Showers, Rail Position: +9m Entire  $\frac{R \ A \ C \ I \ N \ G}{R \ C \ L \ U \ B}$ 

Section	Overall	1200m	1000m	800m	600m	400m	200m
Section Times	1:20.57 [4] (0:08.27)	1:12.30 [6] (0:12.07)	1:00.23 [6] (0:12.10)	0:48.13 [6] (0:11.72)	0:36.41 [6] (0:11.57)	0:24.84 [6] (0:11.87)	0:12.97 [6] (0:12.97)
Average Speed [km/h]	43.7	59.8	60.2	61.5	62.0	60.8	55.5
Top Speed [km/h]	60.5	61.2	61.2	62.4	63.2	62.4	58.5
Avg. Dist. to Rail [m]	6.3	2.4	2.2	0.6	0.6	0.6	2.2
Avg. Stride Freq. [Hz]	2.1	2.2	2.2	2.3	2.3	2.0	2.2
Avg. Stride Length [m]	5.9	7.4	7.5	7.6	7.6	8.4	6.9



Report Created: Wed 3 July 2024 16:25 GMT+10

[] Ranking at each section and finish

-:--- No data available at this section

NA No data available



Page 6/11



Horse/Jockey Name	Miliarense
Final Rank	5
Fastest Section Time (Section)	0:07.85 (Overall)
Top Speed [km/h] (Section)	63.2 (1200m)
Race State	Finished



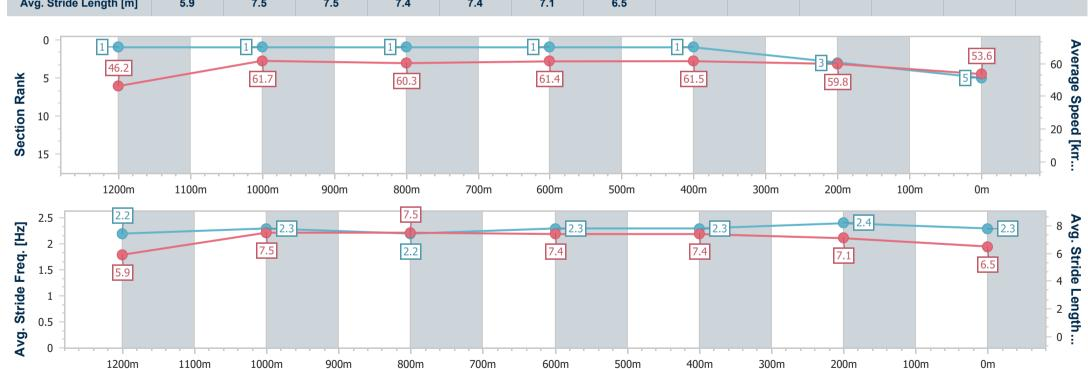
Race 8: SKY RACING Class 2 Handicap - 1300m

BRISBANE

03 July 2024 - 16:10

Track Rating: Heavy 9, Weather: Showers, Rail Position: +9m Entire  $\frac{R \ A \ C \ I \ N \ G}{R \ C \ L \ U \ B}$ 

Section	Overall	1200m	1000m	800m	600m	400m	200m			
Section Times	1:20.59 [5] (0:07.85)	1:12.74 [1] (0:11.71)	1:01.03 [1] (0:12.03)	0:49.00 [1] (0:11.81)	0:37.19 [1] (0:11.73)	0:25.46 [1] (0:12.03)	0:13.43 [3] (0:13.43)			
Average Speed [km/h]	46.2	61.7	60.3	61.4	61.5	59.8	53.6			
Top Speed [km/h]	59.9	63.2	61.2	61.6	62.6	61.6	56.7			
Avg. Dist. to Rail [m]	8.5	2.0	2.1	0.9	0.3	0.9	0.9			
Avg. Stride Freq. [Hz]	2.2	2.3	2.2	2.3	2.3	2.4	2.3			
Avg. Stride Length [m]	5.9	7.5	7.5	7.4	7.4	7.1	6.5			



Report Created: Wed 3 July 2024 16:25 GMT+10

[] Ranking at each section and finish

-:--- No data available at this section

NA No data available





Avg. Stride Length [m]

6.1

7.4

Horse/Jockey Name	American Phireball
Final Rank	6
Fastest Section Time (Section)	0:08.42 (Overall)
Top Speed [km/h] (Section)	64.0 (800m)
Race State	Finished

7.6

7.8

7.7



7.2

#### **Eagle Farm QLD Professional**

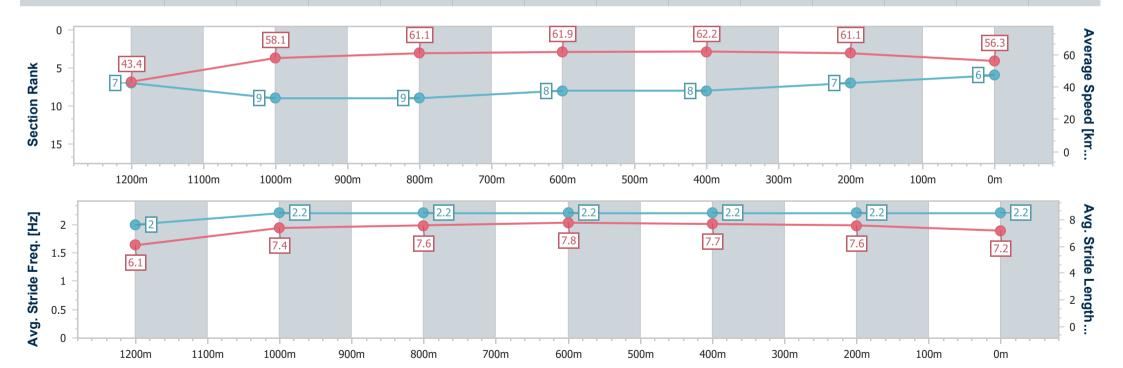
Race 8: SKY RACING Class 2 Handicap - 1300m

03 July 2024 - 16:10 B R I S B A N E

Track Rating: Heavy 9, Weather: Showers, Rail Position: +9m Entire  $\overline{{}^{R} \ {}^{A} \ {}^{C} \ {}^{I} \ {}^{N} \ {}^{G} \ {}^{C} \ {}^{L} \ {}^{U} \ {}^{B}$ 

Overall 1200m 1000m 800m 600m 400m 200m **Section Section Times** 1:20.75 [6] 1:12.33 [7] 0:59.89 [9] 0:47.90 [9] 0:36.18 [8] 0:24.59 [8] 0:12.80 [7] (0:08.42)(0:12.44)(0:11.99)(0:11.72)(0:11.59)(0:11.79)(0:12.80)Average Speed [km/h] 43.4 58.1 61.1 61.9 62.2 61.1 56.3 Top Speed [km/h] 57.9 59.9 62.0 64.0 63.3 63.1 59.1 Avg. Dist. to Rail [m] 12.1 3.3 3.4 1.7 0.9 2.5 3.8 Avg. Stride Freq. [Hz] 2.2 2.2 2.2 2.2 2.2 2.2 2.0

7.6



Report Created: Wed 3 July 2024 16:25 GMT+10

[] Ranking at each section and finish

-:--- No data available at this section

NA No data available



Page 8/11



Horse/Jockey Name	Toolatemate
Final Rank	7
Fastest Section Time (Section)	0:08.09 (Overall)
Top Speed [km/h] (Section)	62.7 (600m)
Race State	Finished



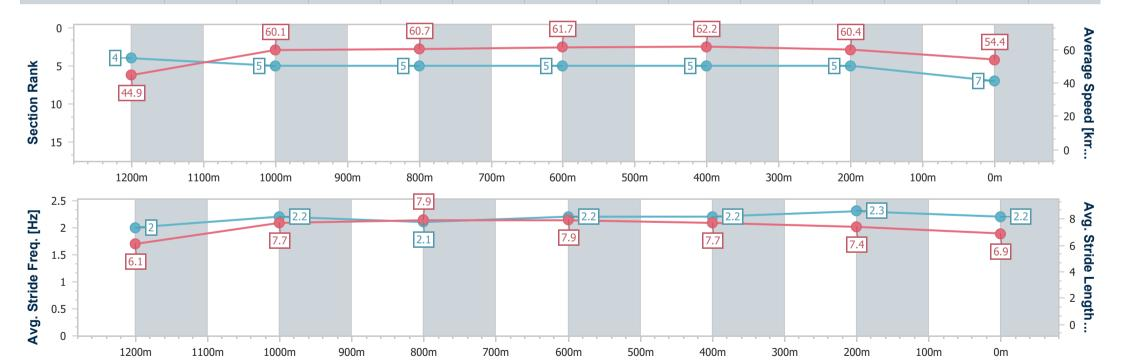
Race 8: SKY RACING Class 2 Handicap - 1300m

03 July 2024 - 16:10



Track Rating: Heavy 9, Weather: Showers, Rail Position: +9m Entire  $\frac{R \ A \ C \ I \ N \ G}{R \ C \ L \ U \ B}$ 

Section	Overall	1200m	1000m	800m	600m	400m	200m
Section Times	1:20.75 [7] (0:08.09)	1:12.66 [4] (0:12.02)	1:00.64 [5] (0:12.07)	0:48.57 [5] (0:11.76)	0:36.81 [5] (0:11.65)	0:25.16 [5] (0:11.91)	0:13.25 [5] (0:13.25)
Average Speed [km/h]	44.9	60.1	60.7	61.7	62.2	60.4	54.4
Top Speed [km/h]	60.0	61.2	61.4	62.4	62.7	62.3	57.6
Avg. Dist. to Rail [m]	7.3	3.0	3.3	1.8	1.4	5.0	5.3
Avg. Stride Freq. [Hz]	2.0	2.2	2.1	2.2	2.2	2.3	2.2
Avg. Stride Length [m]	6.1	7.7	7.9	7.9	7.7	7.4	6.9



Report Created: Wed 3 July 2024 16:25 GMT+10

[] Ranking at each section and finish

-:--- No data available at this section

NA No data available



Page 9/11



Horse/Jockey Name	Kasear
Final Rank	8
Fastest Section Time (Section)	0:08.42 (Overall)
Top Speed [km/h] (Section)	61.6 (600m)
Pace State	Finished



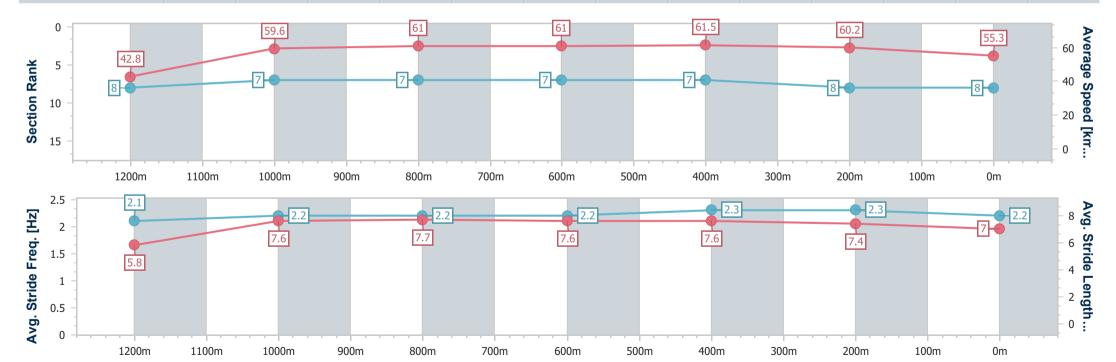
Race 8: SKY RACING Class 2 Handicap - 1300m

03 July 2024 - 16:10



Track Rating: Heavy 9, Weather: Showers, Rail Position: +9m Entire  $\frac{R \ A \ C \ I \ N \ G}{R \ C \ L \ U \ B}$ 

Section	Overall	1200m	1000m	800m	600m	400m	200m	
Section Times	1:21.06 [8] (0:08.42)	1:12.64 [8] (0:12.09)	1:00.55 [7] (0:11.94)	0:48.61 [7] (0:11.91)	0:36.70 [7] (0:11.73)	0:24.97 [7] (0:11.98)	0:12.99 [8] (0:12.99)	
Average Speed [km/h]	42.8	59.6	61.0	61.0	61.5	60.2	55.3	
Top Speed [km/h]	59.0	60.6	61.5	61.6	61.6	61.3	57.9	
Avg. Dist. to Rail [m]	5.0	1.3	2.6	1.9	0.6	2.3	2.5	
Avg. Stride Freq. [Hz]	2.1	2.2	2.2	2.2	2.3	2.3	2.2	
Avg. Stride Length [m]	5.8	7.6	7.7	7.6	7.6	7.4	7.0	



Report Created: Wed 3 July 2024 16:25 GMT+10

[] Ranking at each section and finish

-:--- No data available at this section

NA No data available



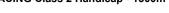
Page 10/11



Horse/Jockey Name	Paienbara
Final Rank	9
Fastest Section Time (Section)	0:08.61 (Overall)
Top Speed [km/h] (Section)	62.9 (400m)
Race State	Finished



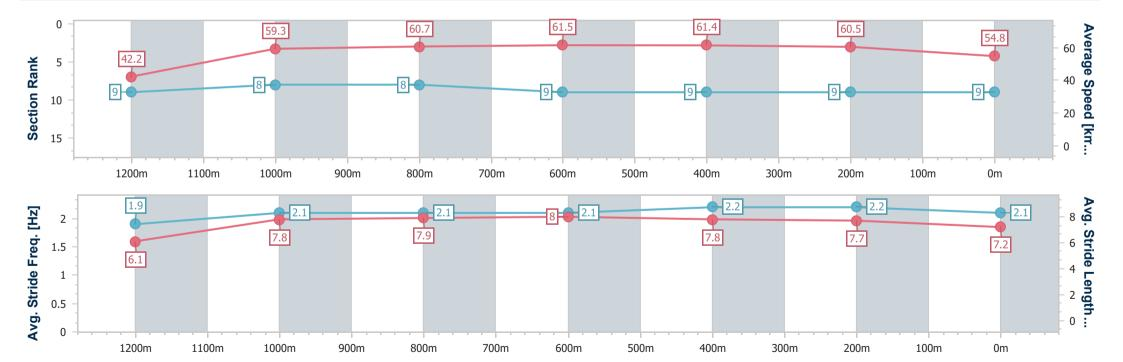
Race 8: SKY RACING Class 2 Handicap - 1300m





03 July 2024 - 16:10  $\frac{B\ R\ I\ S\ B\ A\ N\ E}{R\ A\ C\ I\ N\ G\ C\ L\ U\ B}$  Track Rating: Heavy 9, Weather: Showers, Rail Position: +9m Entire

Section	Overall	1200m	1000m	800m	600m	400m	200m
Section Times	1:21.49 [9] (0:08.61)	1:12.88 [9] (0:12.19)	1:00.69 [8] (0:12.05)	0:48.64 [8] (0:11.83)	0:36.81 [9] (0:11.83)	0:24.98 [9] (0:11.89)	0:13.09 [9] (0:13.09)
Average Speed [km/h]	42.2	59.3	60.7	61.5	61.4	60.5	54.8
Top Speed [km/h]	59.4	60.7	61.8	62.1	62.9	62.9	58.1
Avg. Dist. to Rail [m]	9.9	2.2	3.3	2.0	2.1	4.2	5.3
Avg. Stride Freq. [Hz]	1.9	2.1	2.1	2.1	2.2	2.2	2.1
Avg. Stride Length [m]	6.1	7.8	7.9	8.0	7.8	7.7	7.2



Report Created: Wed 3 July 2024 16:25 GMT+10

[] Ranking at each section and finish

-:--- No data available at this section

NA No data available



Page 11/11