

# Race 6: PRYDE'S EASIFEED QTIS Three-Year-Old Maiden Plate - 1100m

06 July 2024 - 19:49



Track Rating: Soft 5, Weather: Fine, Rail Position: +5m Entire

Section Field		5				Overall 1:09.04 (0:08.84)	1000m 1:00.20 (0:11.73)	800m 0:48.47 (0:11.94)	600m 0:36.53 (0:12.24)	400m 0:24.29 (0:11.91)	200m 0:12.38 (0:12.38)		Last 600m 0:36.53	
Rank	TAB	B Horse/Jockey	Barrier	Top Speed [km/h]	Fastest Section							Margin		Distance Travelled [m]
1	9	KEYBOARD	9	63.5	0:08.84	1:09.04 [1]	1:00.20 [1]	0:48.47 [1]	0:36.53 [1]	0:24.29 [1]	0:12.38 [1]	1:09.04	0:36.53	
		Landan Sykes		1000m	Overall	(0:08.84)	(0:11.73)	(0:11.94)	(0:12.24)	(0:11.91)	(0:12.38)			
2	1	AZUKI	5	63.9	0:09.05	1:09.84 [2]	1:00.79 [2]	0:49.10 [3]	0:37.01 [2]	0:24.68 [3]	0:12.48 [2]	4.5L	0:37.01	+4
		Justin Stanley		1000m	Overall	(0:09.05)	(0:11.69)	(0:12.09)	(0:12.33)	(0:12.20)	(0:12.48)			
3	8	AERIAL ARSENAL	6	62.8	0:09.05	1:10.01 [3]	1:00.96 [3]	0:49.08 [4]	0:36.95 [4]	0:24.69 [6]	0:12.51 [4]	5.3L	0:36.95	+5
		Alisha Donald		1000m	Overall	(0:09.05)	(0:11.88)	(0:12.13)	(0:12.26)	(0:12.18)	(0:12.51)			
4	6	OUTTA BEAUTY	10	62.8	0:09.40	1:10.01 [4]	1:00.61 [6]	0:48.80 [6]	0:36.76 [6]	0:24.79 [4]	0:12.65 [2]	5.4L	0:36.76	+4
		Luke Tarrant		1000m	Overall	(0:09.40)	(0:11.81)	(0:12.04)	(0:11.97)	(0:12.14)	(0:12.65)			
5	12	LOVE TO ALL	7	62.4	0:09.24	1:10.44 [5]	1:01.20 [5]	0:49.43 [5]	0:37.36 [5]	0:25.29 [2]	0:12.89 [5]	7.7L	0:37.36	+2
		Madeleine Wishart		1000m	Overall	(0:09.24)	(0:11.77)	(0:12.07)	(0:12.07)	(0:12.40)	(0:12.89)			
6	4	LEMON SUPREME	4	65.4	0:09.12	1:10.84 [6]	1:01.72 [4]	0:50.14 [2]	0:38.00 [3]	0:25.53 [5]	0:12.92 [6]	10L	0:38.00	-1
		Amy Graham		1000m	Overall	(0:09.12)	(0:11.58)	(0:12.14)	(0:12.47)	(0:12.61)	(0:12.92)			

Scratched: Totspur (#7), Optimus Maximus (#5), Rock A Bye Ivy (#10), Just Flying (#3), Winning Edition (#11), Dun With Roses (#2)

Report Created: Sat 6 July 2024 20:03 GMT+10

[] Ranking at each section and finish .:-..- No data available at this section

No data available

NA

SCN Saddle cloth number
DNF Did not finish
DNT Did not track

(Note: Timing is based on position data)





# Horse/Jockey Name Final Rank 1 Fastest Section Time (Section) Top Speed [km/h] (Section) Race State Keyboard 0:08.84 (Overall) 63.5 (1000m) Finished



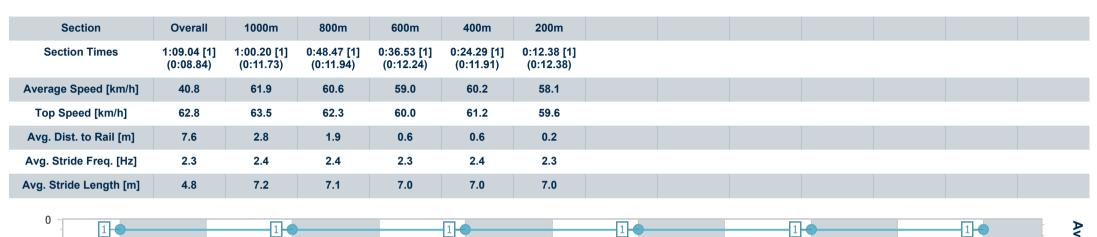
### Toowoomba QLD Professional

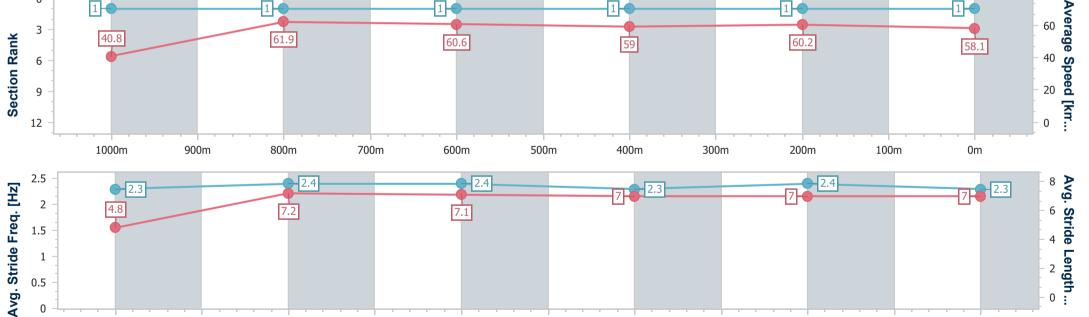
# Race 6: PRYDE'S EASIFEED QTIS Three-Year-Old Maiden Plate - 1100m



06 July 2024 - 19:49

Track Rating: Soft 5, Weather: Fine, Rail Position: +5m Entire





500m

400m

300m

200m

Report Created: Sat 6 July 2024 20:03 GMT+10

900m

800m

700m

600m

1000m

[] Ranking at each section and finish

-:--.- No data available at this section

NA No data available



0m

100m



Horse/Jockey Name	Azuki
Final Rank	2
Fastest Section Time (Section)	0:09.05 (Overall)
Top Speed [km/h] (Section)	63.9 (1000m)
Race State	Finished



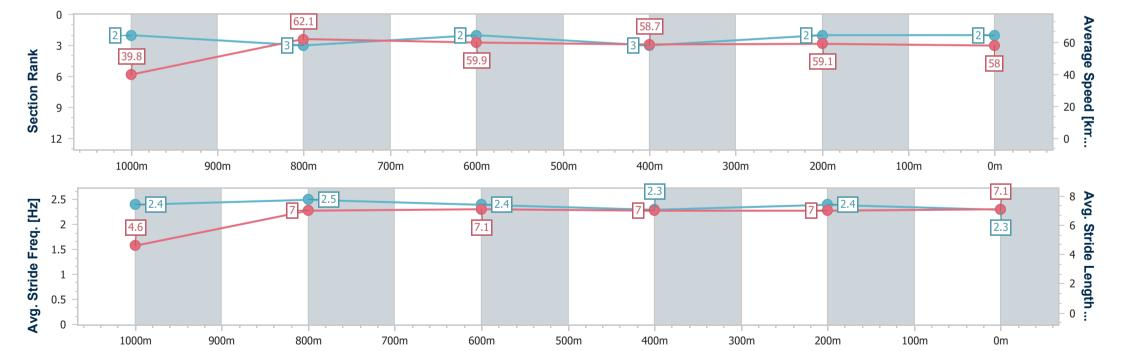
Race 6: PRYDE'S EASIFEED QTIS Three-Year-Old Maiden Plate
- 1100m



06 July 2024 - 19:49

Track Rating: Soft 5, Weather: Fine, Rail Position: +5m Entire

Section	Overall	1000m	800m	600m	400m	200m			
Section Times	1:09.84 [2] (0:09.05)	1:00.79 [2] (0:11.69)	0:49.10 [3] (0:12.09)	0:37.01 [2] (0:12.33)	0:24.68 [3] (0:12.20)	0:12.48 [2] (0:12.48)			
Average Speed [km/h]	39.8	62.1	59.9	58.7	59.1	58.0			
Top Speed [km/h]	61.5	63.9	61.4	60.8	60.1	59.3			
Avg. Dist. to Rail [m]	5.7	2.3	2.2	1.7	0.5	1.0			
Avg. Stride Freq. [Hz]	2.4	2.5	2.4	2.3	2.4	2.3			
Avg. Stride Length [m]	4.6	7.0	7.1	7.0	7.0	7.1			



Report Created: Sat 6 July 2024 20:03 GMT+10

[] Ranking at each section and finish

-:--- No data available at this section

NA No data available



Page 3/7



Horse/Jockey Name	Aerial Arsenal
Final Rank	3
Fastest Section Time (Section)	0:09.05 (Overall)
Top Speed [km/h] (Section)	62.8 (1000m)
Race State	Finished

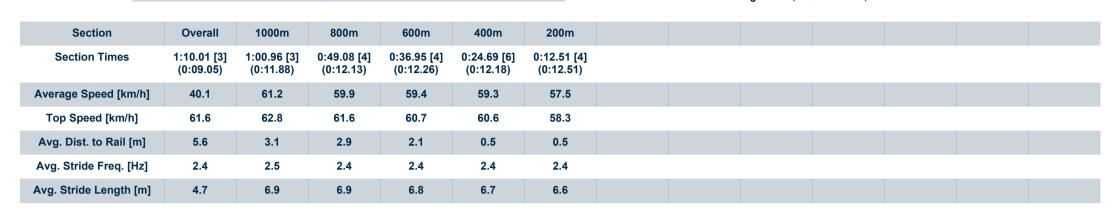


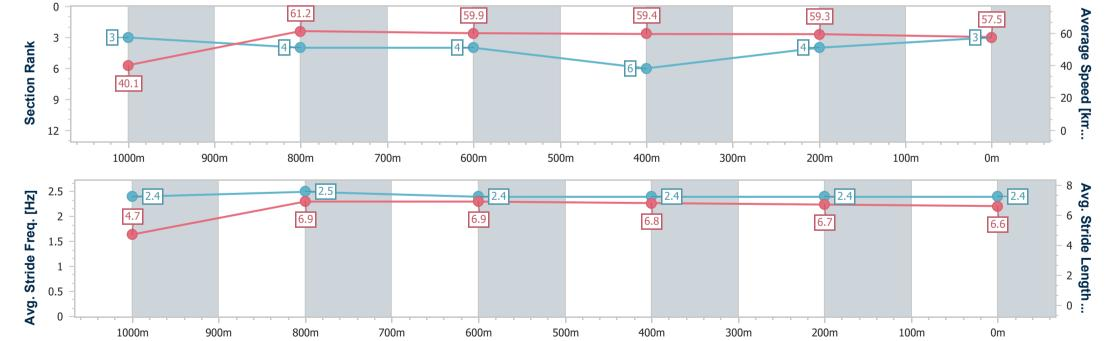
Race 6: PRYDE'S EASIFEED QTIS Three-Year-Old Maiden Plate
- 1100m



06 July 2024 - 19:49

Track Rating: Soft 5, Weather: Fine, Rail Position: +5m Entire





Report Created: Sat 6 July 2024 20:03 GMT+10

[] Ranking at each section and finish

-:--- No data available at this section

NA No data available





# Horse/Jockey Name Outta Beauty Final Rank 4 Fastest Section Time (Section) Top Speed [km/h] (Section) Race State Outta Beauty 6 62.8 (1000m) Finished



## Toowoomba QLD Professional

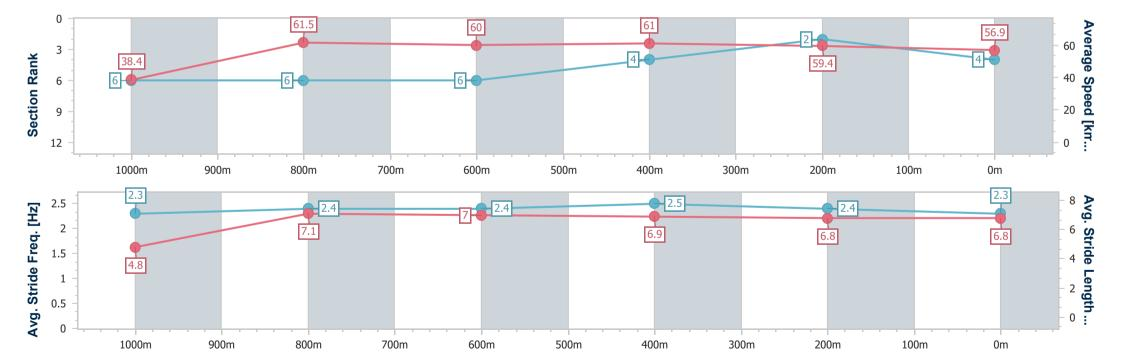
Race 6: PRYDE'S EASIFEED QTIS Three-Year-Old Maiden Plate - 1100m



06 July 2024 - 19:49

Track Rating: Soft 5, Weather: Fine, Rail Position: +5m Entire

Section	Overall	1000m	800m	600m	400m	200m
Section Times	1:10.01 [4]	1:00.61 [6]	0:48.80 [6]	0:36.76 [6]	0:24.79 [4]	0:12.65 [2]
	(0:09.40)	(0:11.81)	(0:12.04)	(0:11.97)	(0:12.14)	(0:12.65)
Average Speed [km/h]	38.4	61.5	60.0	61.0	59.4	56.9
Top Speed [km/h]	60.3	62.8	61.3	61.4	61.3	58.5
Avg. Dist. to Rail [m]	7.6	2.9	2.2	2.2	1.6	3.3
Avg. Stride Freq. [Hz]	2.3	2.4	2.4	2.5	2.4	2.3
Avg. Stride Length [m]	4.8	7.1	7.0	6.9	6.8	6.8



Report Created: Sat 6 July 2024 20:03 GMT+10

[] Ranking at each section and finish

-:--- No data available at this section

NA No data available



Page 5/7



Horse/Jockey Name	Love To All
Final Rank	5
Fastest Section Time (Section)	0:09.24 (Overall)
Top Speed [km/h] (Section)	62.4 (1000m)
Race State	Finished

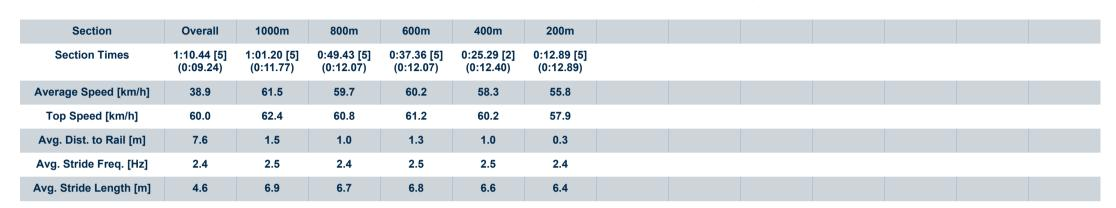


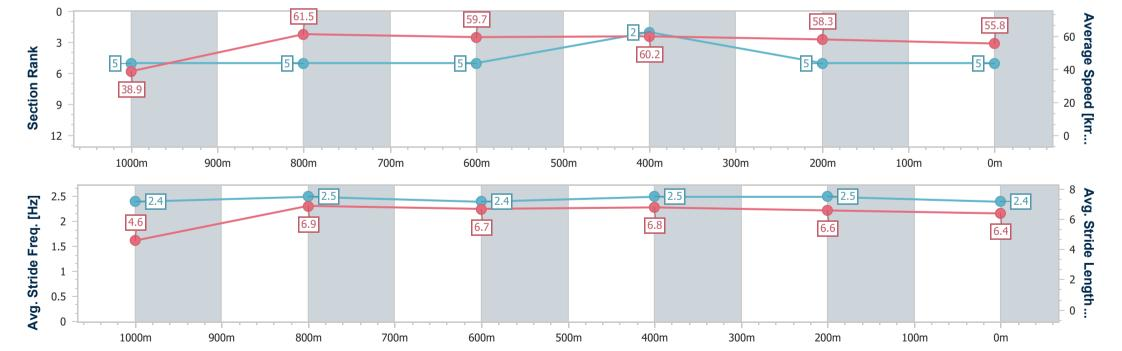
Race 6: PRYDE'S EASIFEED QTIS Three-Year-Old Maiden Plate
- 1100m



06 July 2024 - 19:49

Track Rating: Soft 5, Weather: Fine, Rail Position: +5m Entire





Report Created: Sat 6 July 2024 20:03 GMT+10

[] Ranking at each section and finish

-:--- No data available at this section

NA No data available



Page 6/7



# Horse/Jockey Name Final Rank Fastest Section Time (Section) Top Speed [km/h] (Section) Race State Lemon Supreme 6: 0:09.12 (Overall) Finished



## Toowoomba QLD Professional

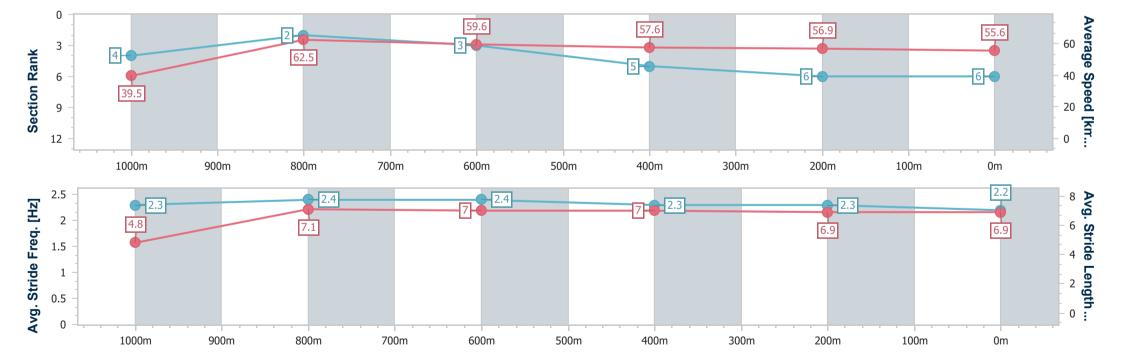
Race 6: PRYDE'S EASIFEED QTIS Three-Year-Old Maiden Plate - 1100m



06 July 2024 - 19:49

Track Rating: Soft 5, Weather: Fine, Rail Position: +5m Entire

Section	Overall	1000m	800m	600m	400m	200m
Section Times	1:10.84 [6]	1:01.72 [4]	0:50.14 [2]	0:38.00 [3]	0:25.53 [5]	0:12.92 [6]
Section Times	(0:09.12)	(0:11.58)	(0:12.14)	(0:12.47)	(0:12.61)	(0:12.92)
Average Speed [km/h]	39.5	62.5	59.6	57.6	56.9	55.6
Top Speed [km/h]	63.1	65.4	61.0	59.4	58.0	57.3
Avg. Dist. to Rail [m]	4.1	0.9	1.5	0.9	1.5	2.0
Avg. Stride Freq. [Hz]	2.3	2.4	2.4	2.3	2.3	2.2
Avg. Stride Length [m]	4.8	7.1	7.0	7.0	6.9	6.9



Report Created: Sat 6 July 2024 20:03 GMT+10

[] Ranking at each section and finish

-:--- No data available at this section

NA No data available



Page 7/7