

## Toowoomba QLD Professional

## Race 6: LIVING TURF QTIS Three-Year-Old Maiden Handicap - 870m

13 July 2024 - 19:57



## Track Rating: Soft 5, Weather: Fine, Rail Position: +1m Entire

Section Field		s				Overall 0:51.17 (0:06.31)	800m 0:44.86 (0:10.63)	600m 0:34.23 (0:11.10)	400m 0:23.13 (0:11.19)	200m 0:11.94 (0:11.94)		Last 600m 0:34.23	
Rank	ТА	B Horse/Jockey	Barrier	Top Speed [km/h]	Fastest Section						Margin		Distance Travelled [m]
1	1	MEDALS	6	69.7	0:06.57	0:51.17 [1]	0:44.60 [4]	0:34.09 [3]	0:23.13 [1]	0:11.94 [1]	0:51.17	0:34.09	
		Olivia Webb		800m	Overall	(0:06.57)	(0:10.51)	(0:10.96)	(0:11.19)	(0:11.94)			
2	4	<b>BOONAH FLASHER</b>	2	68.4	0:06.79	0:52.07 [2]	0:45.28 [6]	0:34.65 [4]	0:23.77 [4]	0:12.33 [3]	5.3L	0:34.65	-4
		Georgina Cartwright		800m	Overall	(0:06.79)	(0:10.63)	(0:10.88)	(0:11.44)	(0:12.33)			
3	5	MISS SKATING	1	68.8	0:06.31	0:52.16 [3]	0:45.85 [1]	0:35.22 [1]	0:24.09 [2]	0:12.50 [2]	5.8L	0:35.22	+1
		Dylan Bennett		800m	Overall	(0:06.31)	(0:10.63)	(0:11.13)	(0:11.59)	(0:12.50)			
4	2	MYSTERY POWER	7	68.6	0:06.73	0:52.17 [4]	0:45.44 [5]	0:34.59 [6]	0:23.75 [6]	0:12.31 [4]	5.9L	0:34.59	+3
		Chris Whiteley		800m	Overall	(0:06.73)	(0:10.85)	(0:10.84)	(0:11.44)	(0:12.31)			
5	3	KEWELL	8	67.6	0:06.53	0:52.37 [5]	0:45.84 [3]	0:34.95 [4]	0:24.02 [5]	0:12.41 [5]	6.9L	0:34.95	+7
		Wayne O'Connell		800m	Overall	(0:06.53)	(0:10.89)	(0:10.93)	(0:11.61)	(0:12.41)			
6	6	POT POT BOOM	5	66.8	0:06.83	0:52.43 [6]	0:45.60 [7]	0:34.62 [9]	0:23.53 [8]	0:12.13 [7]	7.1L	0:34.62	+3
		Luke Tarrant		800m	Overall	(0:06.83)	(0:10.98)	(0:11.09)	(0:11.40)	(0:12.13)			
7	7	TOXIC	4	69.6	0:06.46	0:52.83 [7]	0:46.37 [2]	0:35.75 [2]	0:24.58 [3]	0:12.64 [6]	9.4L	0:35.75	+10
		Stacey Callow		800m	Overall	(0:06.46)	(0:10.62)	(0:11.17)	(0:11.94)	(0:12.64)			
8	10	<b>TEQUILA STEALER</b>	9	69.4	0:06.89	0:52.88 [8]	0:45.99 [10]	0:35.25 [7]	0:24.30 [7]	0:12.48 [8]	9.6L	0:35.25	+10
		Amy Graham		800m	Overall	(0:06.89)	(0:10.74)	(0:10.95)	(0:11.82)	(0:12.48)			
9	9	SUNSHINE DAISEY	10	68.6	0:06.88	0:54.03 [9]	0:47.15 [9]	0:36.24 [8]	0:24.98 [9]	0:13.12 [9]	16.4L	0:36.24	+6
		Landan Sykes		800m	Overall	(0:06.88)	(0:10.91)	(0:11.26)	(0:11.86)	(0:13.12)			
10	8	PSYCHEDELIC BEAN	11	63.4	0:06.85	1:01.77 [10]	0:54.92 [8]	0:43.27 [10]	0:30.87 [10]	0:16.57 [10]	27.7L	0:43.27	+4
		Nozi Tomizawa		800m	Overall	(0:06.85)	(0:11.65)	(0:12.40)	(0:14.30)	(0:16.57)			

## Scratched: Bennu (#11)

Report Created: Sat 13 July 2024 21:10 GMT+10 (Note: Timing is based on position data)

- [] Ranking at each section and finish
- -:--- No data available at this section

NA No data available

SCN Saddle cloth number

**DNF** Did not finish

DNT Did not track



Page 1/11

Horse/Jockey Name	Medals
Final Rank	1
Fastest Section Time (Section)	0:06.57 (Overall)
Top Speed [km/h] (Section)	69.7 (800m)
Race State	Finished



Toowoomba QLD Professional Race 6: LIVING TURF QTIS Three-Year-Old Maiden Handicap -870m 13 July 2024 - 19:57

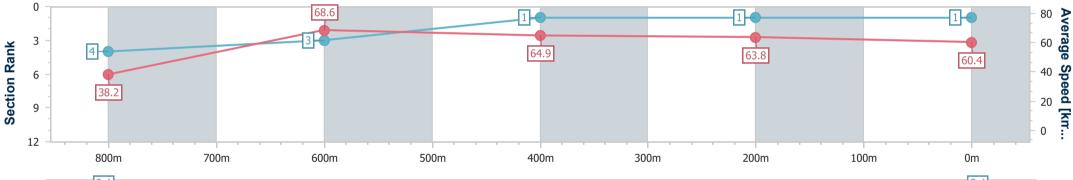


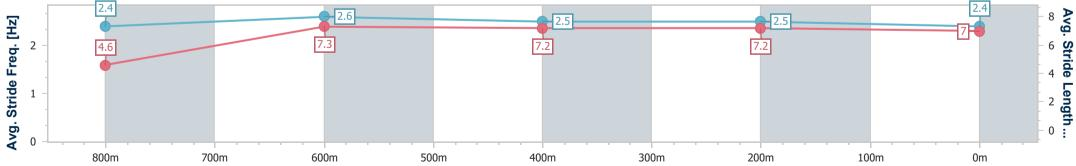
Page 2/11

data processed by

Track Rating: Soft 5, Weather: Fine, Rail Position: +1m Entire

Section	Overall	800m	600m	400m	200m
Section Times	0:51.17 [1] (0:06.57)	0:44.60 [4] (0:10.51)	0:34.09 [3] (0:10.96)	0:23.13 [1] (0:11.19)	0:11.94 [1] (0:11.94)
Average Speed [km/h]	38.2	68.6	64.9	63.8	60.4
Top Speed [km/h]	65.7	69.7	67.6	65.0	62.1
Avg. Dist. to Rail [m]	2.3	1.5	2.1	1.8	0.3
Avg. Stride Freq. [Hz]	2.4	2.6	2.5	2.5	2.4
Avg. Stride Length [m]	4.6	7.3	7.2	7.2	7.0





Report Created: Sat 13 July 2024 21:10 GMT+10

Ranking at each section and finish []

No data available at this section -0----

Horse/Jockey Name	Boonah Flasher
Final Rank	2
Fastest Section Time (Section)	0:06.79 (Overall)
Top Speed [km/h] (Section)	68.4 (800m)
Race State	Finished



Toowoomba QLD Professional Race 6: LIVING TURF QTIS Three-Year-Old Maiden Handicap -870m



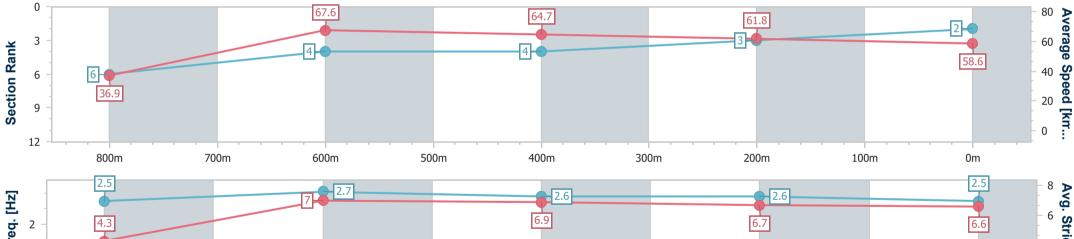
Page 3/11

TRIPLESDATA

13 July 2024 - 19:57 Track Rating: Soft 5, Weather: Fine, Rail Position: +1m Entire

data processed by

Section	Overall	800m	600m	400m	200m
Section Times	0:52.07 [2] (0:06.79)	0:45.28 [6] (0:10.63)	0:34.65 [4] (0:10.88)	0:23.77 [4] (0:11.44)	0:12.33 [3] (0:12.33)
Average Speed [km/h]	36.9	67.6	64.7	61.8	58.6
Top Speed [km/h]	63.7	68.4	68.2	63.3	59.7
Avg. Dist. to Rail [m]	1.1	2.0	4.3	3.1	1.0
Avg. Stride Freq. [Hz]	2.5	2.7	2.6	2.6	2.5
Avg. Stride Length [m]	4.3	7.0	6.9	6.7	6.6



Avg. Stride Length ... Avg. Stride Freq. [Hz] 1 0 800m 700m 600m 500m 400m 300m 200m 100m 0m

Report Created: Sat 13 July 2024 21:10 GMT+10

Ranking at each section and finish []

No data available at this section -0----

Horse/Jockey Name	Miss Skating
Final Rank	3
Fastest Section Time (Section)	0:06.31 (Overall)
Top Speed [km/h] (Section)	68.8 (800m)
Race State	Finished



Toowoomba QLD Professional Race 6: LIVING TURF QTIS Three-Year-Old Maiden Handicap -870m 13 July 2024 - 19:57



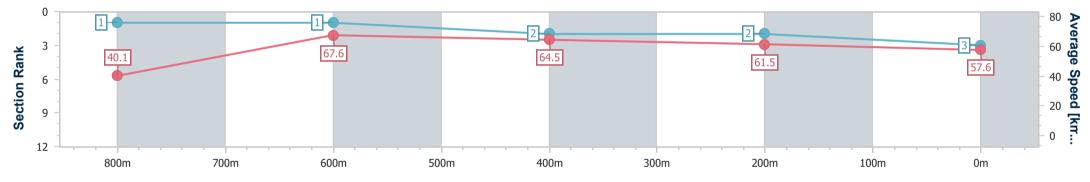
Page 4/11

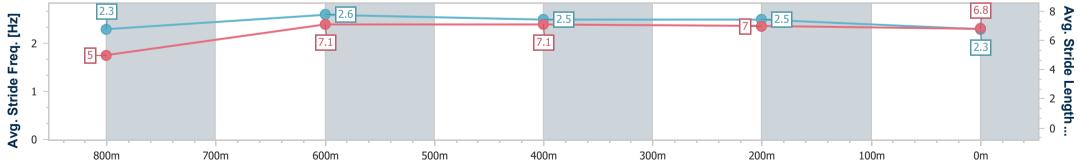
TRIPLESDATA

Track Rating: Soft 5, Weather: Fine, Rail Position: +1m Entire

data processed by

Section	Overall	800m	600m	400m	200m
Section Times	0:52.16 [3] (0:06.31)	0:45.85 [1] (0:10.63)	0:35.22 [1] (0:11.13)	0:24.09 [2] (0:11.59)	0:12.50 [2] (0:12.50)
Average Speed [km/h]	40.1	67.6	64.5	61.5	57.6
Top Speed [km/h]	62.3	68.8	67.7	63.1	59.5
Avg. Dist. to Rail [m]	1.5	0.5	0.8	2.9	0.9
Avg. Stride Freq. [Hz]	2.3	2.6	2.5	2.5	2.3
Avg. Stride Length [m]	5.0	7.1	7.1	7.0	6.8





Report Created: Sat 13 July 2024 21:10 GMT+10

[] Ranking at each section and finish

-:--- No data available at this section

NA No data available

Horse/Jockey Name	Mystery Power
Final Rank	4
Fastest Section Time (Section)	0:06.73 (Overall)
Top Speed [km/h] (Section)	68.6 (800m)
Race State	Finished



Toowoomba QLD Professional Race 6: LIVING TURF QTIS Three-Year-Old Maiden Handicap -870m

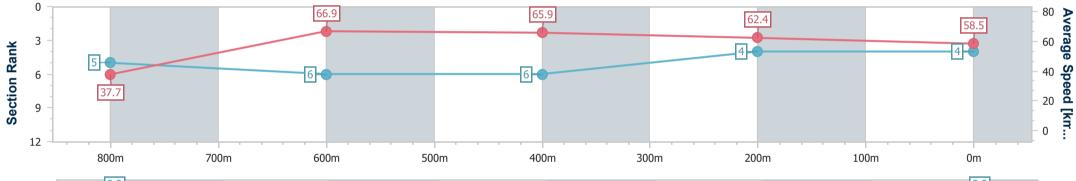


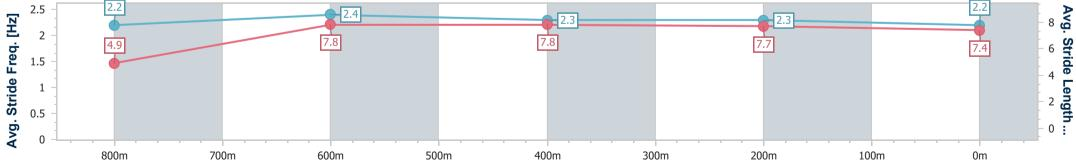
Page 5/11

data processed by

13 July 2024 - 19:57 Track Rating: Soft 5, Weather: Fine, Rail Position: +1m Entire

Section	Overall	800m	600m	400m	200m
Section Times	0:52.17 [4] (0:06.73)	0:45.44 [5] (0:10.85)	0:34.59 [6] (0:10.84)	0:23.75 [6] (0:11.44)	0:12.31 [4] (0:12.31)
Average Speed [km/h]	37.7	66.9	65.9	62.4	58.5
Top Speed [km/h]	62.6	68.6	68.4	64.0	59.8
Avg. Dist. to Rail [m]	5.0	3.2	1.3	2.3	1.3
Avg. Stride Freq. [Hz]	2.2	2.4	2.3	2.3	2.2
Avg. Stride Length [m]	4.9	7.8	7.8	7.7	7.4





Report Created: Sat 13 July 2024 21:10 GMT+10

Ranking at each section and finish 11

No data available at this section -0----

Horse/Jockey Name	Kewell
Final Rank	5
Fastest Section Time (Section)	0:06.53 (Overall)
Top Speed [km/h] (Section)	67.6 (800m)
Race State	Finished



Toowoomba QLD Professional Race 6: LIVING TURF QTIS Three-Year-Old Maiden Handicap -870m 13 July 2024 - 19:57

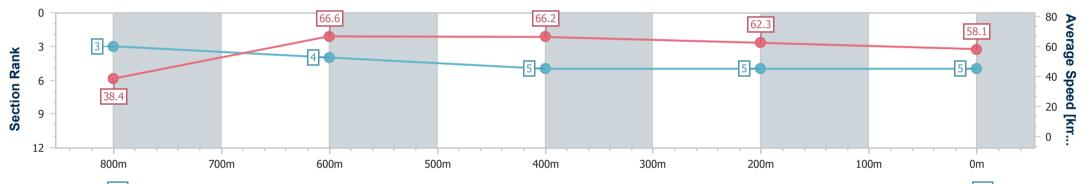


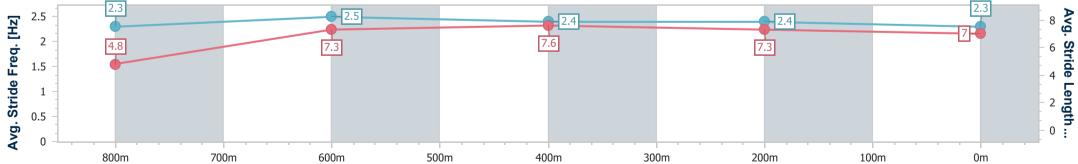
Page 6/11

data processed by

Track Rating: Soft 5, Weather: Fine, Rail Position: +1m Entire

Section	Overall	800m	600m	400m	200m
Section Times	0:52.37 [5] (0:06.53)	0:45.84 [3] (0:10.89)	0:34.95 [4] (0:10.93)	0:24.02 [5] (0:11.61)	0:12.41 [5] (0:12.41)
Average Speed [km/h]	38.4	66.6	66.2	62.3	58.1
Top Speed [km/h]	62.1	67.6	67.2	64.2	59.6
Avg. Dist. to Rail [m]	5.1	3.6	1.0	2.1	3.3
Avg. Stride Freq. [Hz]	2.3	2.5	2.4	2.4	2.3
vg. Stride Length [m]	4.8	7.3	7.6	7.3	7.0





Report Created: Sat 13 July 2024 21:10 GMT+10

Ranking at each section and finish []

No data available at this section -0----

Horse/Jockey Name	Pot Pot Boom
Final Rank	6
Fastest Section Time (Section)	0:06.83 (Overall)
Top Speed [km/h] (Section)	66.8 (800m)
Race State	Finished



Toowoomba QLD Professional Race 6: LIVING TURF QTIS Three-Year-Old Maiden Handicap -870m



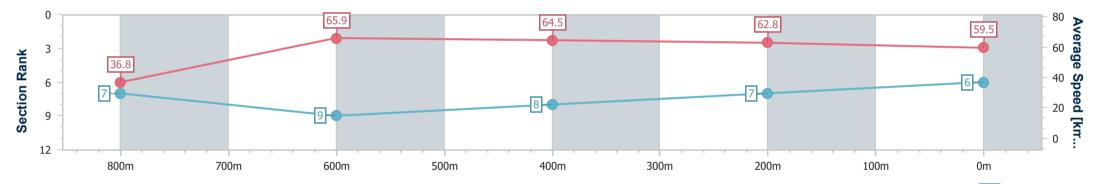
Page 7/11

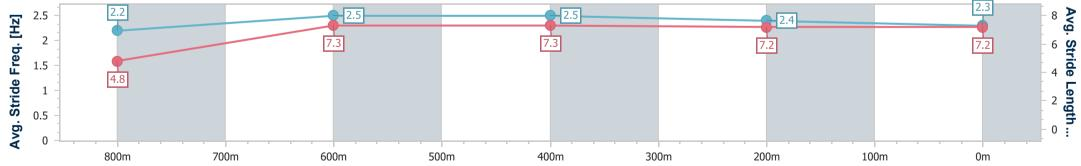
TRIPLESDATA

data processed by

13 July 2024 - 19:57 Track Rating: Soft 5, Weather: Fine, Rail Position: +1m Entire

Section	Overall	800m	600m	400m	200m				
Section Times	0:52.43 [6] (0:06.83)	0:45.60 [7] (0:10.98)	0:34.62 [9] (0:11.09)	0:23.53 [8] (0:11.40)	0:12.13 [7] (0:12.13)				
Average Speed [km/h]	36.8	65.9	64.5	62.8	59.5				
Top Speed [km/h]	59.8	66.8	66.7	64.3	61.4				
Avg. Dist. to Rail [m]	3.6	2.0	0.8	1.3	0.4				
Avg. Stride Freq. [Hz]	2.2	2.5	2.5	2.4	2.3				
Avg. Stride Length [m]	4.8	7.3	7.3	7.2	7.2				





Report Created: Sat 13 July 2024 21:10 GMT+10

Ranking at each section and finish 11

No data available at this section -0----

Horse/Jockey Name	Toxic
Final Rank	7
Fastest Section Time (Section)	0:06.46 (Overall)
Top Speed [km/h] (Section)	69.6 (800m)
Race State	Finished



Toowoomba QLD Professional Race 6: LIVING TURF QTIS Three-Year-Old Maiden Handicap -870m 13 July 2024 - 19:57

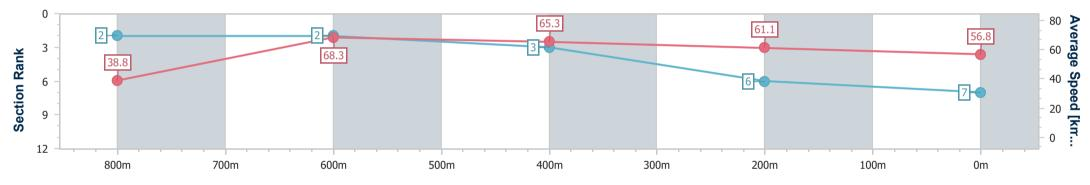


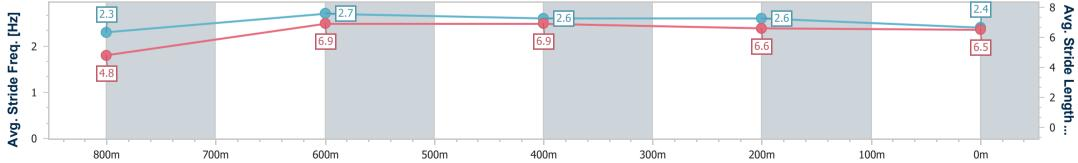
Page 8/11

Track Rating: Soft 5, Weather: Fine, Rail Position: +1m Entire

data processed by

Section	Overall	800m	600m	400m	200m
Section Times	0:52.83 [7] (0:06.46)	0:46.37 [2] (0:10.62)	0:35.75 [2] (0:11.17)	0:24.58 [3] (0:11.94)	0:12.64 [6] (0:12.64)
Average Speed [km/h]	38.8	68.3	65.3	61.1	56.8
Top Speed [km/h]	62.8	69.6	68.3	63.0	58.5
Avg. Dist. to Rail [m]	1.7	2.9	2.4	3.8	6.5
Avg. Stride Freq. [Hz]	2.3	2.7	2.6	2.6	2.4
Avg. Stride Length [m]	4.8	6.9	6.9	6.6	6.5





Report Created: Sat 13 July 2024 21:10 GMT+10

Ranking at each section and finish []

No data available at this section -0----

Horse/Jockey Name	Tequila Stealer
Final Rank	8
Fastest Section Time (Section)	0:06.89 (Overall)
Top Speed [km/h] (Section)	69.4 (800m)
Race State	Finished



Toowoomba QLD Professional Race 6: LIVING TURF QTIS Three-Year-Old Maiden Handicap -870m

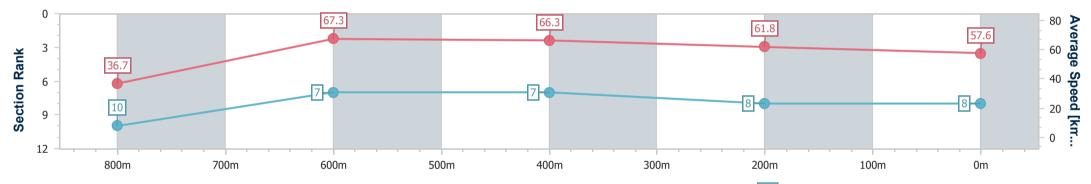


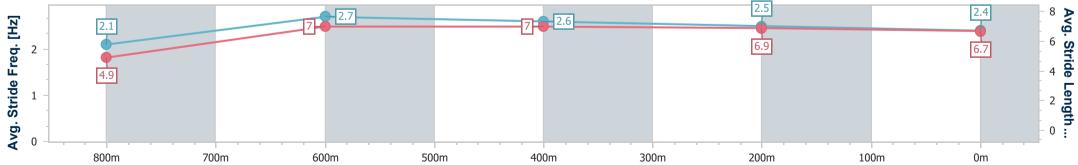
Page 9/11

data processed by

13 July 2024 - 19:57 Track Rating: Soft 5, Weather: Fine, Rail Position: +1m Entire

Section	Overall	800m	600m	400m	200m
Section Times	0:52.88 [8] (0:06.89)	0:45.99 [10] (0:10.74)	0:35.25 [7] (0:10.95)	0:24.30 [7] (0:11.82)	0:12.48 [8] (0:12.48)
Average Speed [km/h]	36.7	67.3	66.3	61.8	57.6
Top Speed [km/h]	62.0	69.4	68.7	63.9	59.8
Avg. Dist. to Rail [m]	2.5	3.4	1.9	3.2	1.7
Avg. Stride Freq. [Hz]	2.1	2.7	2.6	2.5	2.4
Avg. Stride Length [m]	4.9	7.0	7.0	6.9	6.7





Report Created: Sat 13 July 2024 21:10 GMT+10

Ranking at each section and finish 11

No data available at this section -0----

NA No data available

Horse/Jockey Name	Sunshine Daisey
Final Rank	9
Fastest Section Time (Section)	0:06.88 (Overall)
Top Speed [km/h] (Section)	68.6 (800m)
Race State	Finished

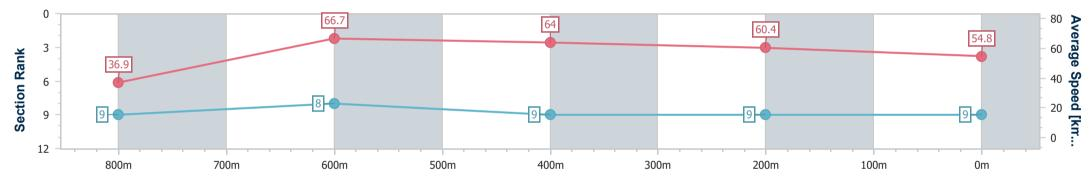


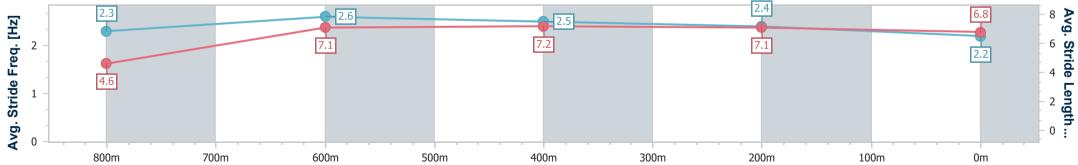
Toowoomba QLD Professional Race 6: LIVING TURF QTIS Three-Year-Old Maiden Handicap -870m



13 July 2024 - 19:57 Track Rating: Soft 5, Weather: Fine, Rail Position: +1m Entire

Section	Overall	800m	600m	400m	200m
Section Times	0:54.03 [9] (0:06.88)	0:47.15 [9] (0:10.91)	0:36.24 [8] (0:11.26)	0:24.98 [9] (0:11.86)	0:13.12 [9] (0:13.12)
Average Speed [km/h]	36.9	66.7	64.0	60.4	54.8
Top Speed [km/h]	62.2	68.6	65.6	63.3	56.6
Avg. Dist. to Rail [m]	7.8	5.7	1.3	1.3	1.2
Avg. Stride Freq. [Hz]	2.3	2.6	2.5	2.4	2.2
Avg. Stride Length [m]	4.6	7.1	7.2	7.1	6.8





Report Created: Sat 13 July 2024 21:10 GMT+10

Ranking at each section and finish 11

No data available at this section -0----

NA No data available



Page 10/11

Horse/Jockey Name	Psychedelic Bean
Final Rank	10
Fastest Section Time (Section)	0:06.85 (Overall)
Top Speed [km/h] (Section)	63.4 (800m)
Race State	Finished



Toowoomba QLD Professional Race 6: LIVING TURF QTIS Three-Year-Old Maiden Handicap -870m

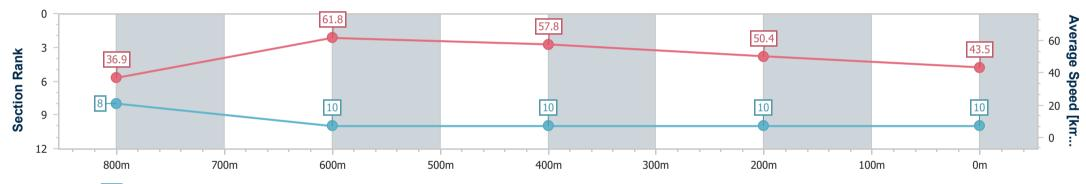


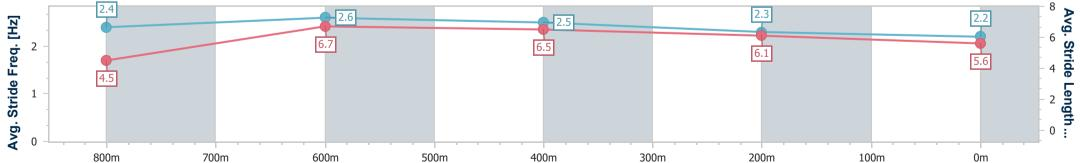
Page 11/11

data processed by

13 July 2024 - 19:57 Track Rating: Soft 5, Weather: Fine, Rail Position: +1m Entire

Section	Overall	800m	600m	400m	200m
Section Times	1:01.77 [10] (0:06.85)	0:54.92 [8] (0:11.65)	0:43.27 [10] (0:12.40)	0:30.87 [10] (0:14.30)	0:16.57 [10] (0:16.57)
Average Speed [km/h]	36.9	61.8	57.8	50.4	43.5
Top Speed [km/h]	59.0	63.4	61.0	55.6	46.3
Avg. Dist. to Rail [m]	4.8	1.9	0.8	1.0	1.7
Avg. Stride Freq. [Hz]	2.4	2.6	2.5	2.3	2.2
Avg. Stride Length [m]	4.5	6.7	6.5	6.1	5.6





Report Created: Sat 13 July 2024 21:10 GMT+10

Ranking at each section and finish 11

No data available at this section -0----

NA No data available