

Toowoomba QLD Professional Race 1: EMPIRE OF JAPAN QTIS Two-Year-Old Maiden Handicap -1200m 20 July 2024 - 16:59



Track Rating: Good 4, Weather: Fine, Rail Position: +2m 1400m-1600m; +1m Remainder

Sectio Field		5				Overall 1:14.24 (0:13.41)	1000m 1:00.83 (0:10.95)	800m 0:49.88 (0:11.53)	600m 0:38.35 (0:12.14)	400m 0:26.21 (0:12.99)	200m 0:13.22 (0:13.22)		Last 600m 0:38.35	
Rank	TAE	B Horse/Jockey	Barrier	Top Speed [km/h]	Fastest Section							Margin		Distance Travelled [m]
1	5	OUTTA CONTROL	10	66.8	0:11.18	1:14.24 [1]	1:00.05 [10]	0:48.87 [9]	0:37.31 [7]	0:25.29 [9]	0:12.85 [6]	1:14.24	0:37.31	
		Les Tilley		Overall	1000m	(0:14.19)	(0:11.18)	(0:11.56)	(0:12.02)	(0:12.44)	(0:12.85)			
2	1	JUST CLIFFY	15	66.5	0:11.22	1:14.29 [2]	1:00.25 [8]	0:49.03 [8]	0:37.25 [9]	0:25.40 [7]	0:12.95 [5]	0.2L	0:37.25	+7
		Luke Tarrant		1000m	1000m	(0:14.04)	(0:11.22)	(0:11.78)	(0:11.85)	(0:12.45)	(0:12.95)			
3	3	EXPLOSIVE TYCOON	2	68.8	0:10.93	1:14.56 [3]	1:00.93 [4]	0:50.00 [3]	0:38.52 [3]	0:26.39 [3]	0:13.39 [3]	1.7L	0:38.52	-1
		Anthony Allen		Overall	1000m	(0:13.63)	(0:10.93)	(0:11.48)	(0:12.13)	(0:13.00)	(0:13.39)			
4	6	STANDLEE	8	65.6	0:11.33	1:14.82 [4]	1:00.43 [11]	0:49.10 [11]	0:37.44 [11]	0:25.54 [10]	0:13.29 [9]	3.2L	0:37.44	-3
		Jake Molloy		Overall	1000m	(0:14.39)	(0:11.33)	(0:11.66)	(0:11.90)	(0:12.25)	(0:13.29)			
5	7	THE DARK SIDE	11	66.6	0:11.29	1:14.90 [5]	1:01.06 [5]	0:49.77 [5]	0:38.16 [6]	0:26.17 [5]	0:13.68 [4]	3.6L	0:38.16	-1
		Olivia Webb		1000m	1000m	(0:13.84)	(0:11.29)	(0:11.61)	(0:11.99)	(0:12.49)	(0:13.68)			
6	10	SIDLED	13	70.0	0:10.81	1:14.91 [6]	1:01.36 [2]	0:50.55 [1]	0:39.02 [1]	0:26.88 [1]	0:13.84 [2]	3.7L	0:39.02	-1
		Madeleine Wishart		Overall	1000m	(0:13.55)	(0:10.81)	(0:11.53)	(0:12.14)	(0:13.04)	(0:13.84)			
7	2	AUGURY	14	66.6	0:11.21	1:15.11 [7]	1:01.19 [6]	0:49.98 [5]	0:38.15 [8]	0:26.20 [8]	0:13.57 [10]	4.7L	0:38.15	-1
		Landan Sykes		1000m	1000m	(0:13.92)	(0:11.21)	(0:11.83)	(0:11.95)	(0:12.63)	(0:13.57)			
8	13	WANTCHOO	12	70.9	0:11.03	1:15.25 [8]	1:01.84 [1]	0:50.81 [2]	0:39.26 [2]	0:27.20 [2]	0:14.23 [1]	5.5L	0:39.26	-4
		Nozi Tomizawa		Overall	1000m	(0:13.41)	(0:11.03)	(0:11.55)	(0:12.06)	(0:12.97)	(0:14.23)			
9	9	MOET AT MIDNIGHT	7	66.1	0:11.31	1:15.26 [9]	1:01.32 [7]	0:50.01 [7]	0:38.55 [5]	0:26.51 [6]	0:13.78 [8]	5.6L	0:38.55	-5
		Dylan Bennett		1000m	1000m	(0:13.94)	(0:11.31)	(0:11.46)	(0:12.04)	(0:12.73)	(0:13.78)			
10	11	OCEAN PROUD	1	68.7	0:11.07	1:15.97 [10]	1:02.35 [3]	0:51.28 [4]	0:39.74 [4]	0:27.56 [4]	0:14.51 [7]	9.6L	0:39.74	-1
		Justin Stanley		1000m	1000m	(0:13.62)	(0:11.07)	(0:11.54)	(0:12.18)	(0:13.05)	(0:14.51)			

Scratched: Little Iffy (#14), What Artists Do (#8), Blind Desire (#12), Funhouse (#4)

Report Created: Sat 20 July 2024 17:17 GMT+10 (Note: Timing is based on position data)

- [] Ranking at each section and finish
- -:--- No data available at this section

NA No data available

SCN Saddle cloth number

DNF Did not finish

DNT Did not track



Page 1/13



Toowoomba QLD Professional Race 1: EMPIRE OF JAPAN QTIS Two-Year-Old Maiden Handicap -1200m 20 July 2024 - 16:59



Track Rating: Good 4, Weather: Fine, Rail Position: +2m 1400m-1600m; +1m Remainder

Section Field Times					Overall 1:14.24 (0:13.41)	1000m 1:00.83 (0:10.95)	800m 0:49.88 (0:11.53)	600m 0:38.35 (0:12.14)	400m 0:26.21 (0:12.99)	200m 0:13.22 (0:13.22)		Last 600m 0:38.35		
Rank	TAB	Horse/Jockey	Barrier	Top Speed [km/h]	Fastest Section							Margin		Distance Travelled [m]
11	15	ZOU ZOUTUKATUKIA	6	66.1	0:11.52	1:15.99 [11]	1:01.92 [9]	0:50.40 [10]	0:38.65 [10]	0:26.21 [11]	0:13.49 [11]	9.7L	0:38.65	-3
		Stacey Callow		Overall	1000m	(0:14.07)	(0:11.52)	(0:11.75)	(0:12.44)	(0:12.72)	(0:13.49)			

Scratched: Little Iffy (#14), What Artists Do (#8), Blind Desire (#12), Funhouse (#4)

Report Created: Sat 20 July 2024 17:17 GMT+10 (Note: Timing is based on position data)

- [] Ranking at each section and finish
- -:--- No data available at this section

NA No data available

SCNSaddle cloth numberDNFDid not finish

DNT Did not track



Page 2/13

Outta Control
1
0:11.18 (1000m)
66.8 (Overall)
Finished



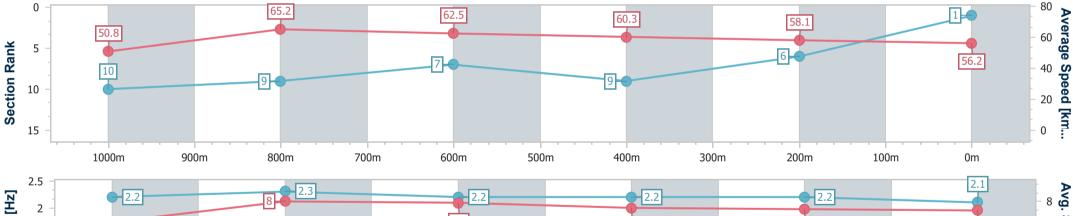
Race 1: EMPIRE OF JAPAN QTIS Two-Year-Old Maiden Handicap - 1200m 20 July 2024 - 16:59

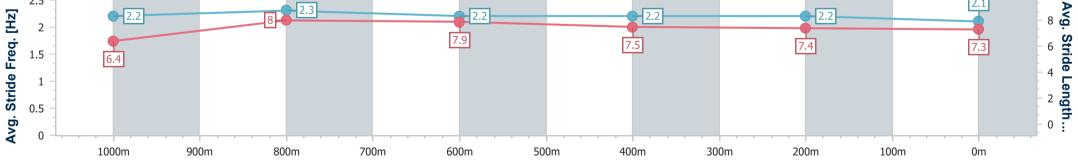


Track Rating: Good 4 , Weather: Fine, Rail Position: +2m 1400m-1600m; +1m Remainder

Section	Overall	1000m	800m	600m	400m	200m				
Section Times	1:14.24 [1] (0:14.19)	1:00.05 [10] (0:11.18)	0:48.87 [9] (0:11.56)	0:37.31 [7] (0:12.02)	0:25.29 [9] (0:12.44)	0:12.85 [6] (0:12.85)				
Average Speed [km/h]	50.8	65.2	62.5	60.3	58.1	56.2				
Top Speed [km/h]	66.8	66.7	63.9	62.5	59.4	56.7				
Avg. Dist. to Rail [m]	6.2	2.9	1.2	0.7	2.3	2.8				
Avg. Stride Freq. [Hz]	2.2	2.3	2.2	2.2	2.2	2.1				
Avg. Stride Length [m]	6.4	8.0	7.9	7.5	7.4	7.3				

RACING





Report Created: Sat 20 July 2024 17:17 GMT+10

[] Ranking at each section and finish

-:--- No data available at this section

NA No data available



Page 3/13

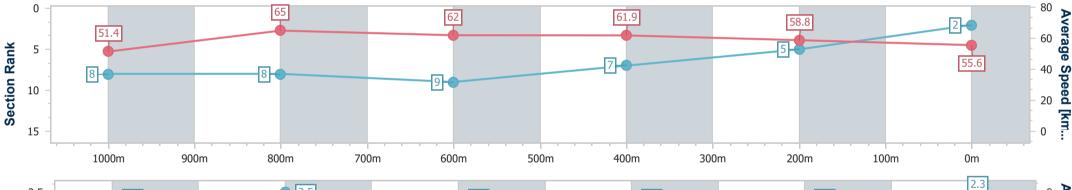
Horse/Jockey Name	Just Cliffy
Final Rank	2
Fastest Section Time (Section)	0:11.22 (1000m)
Top Speed [km/h] (Section)	66.5 (1000m)
Race State	Finished

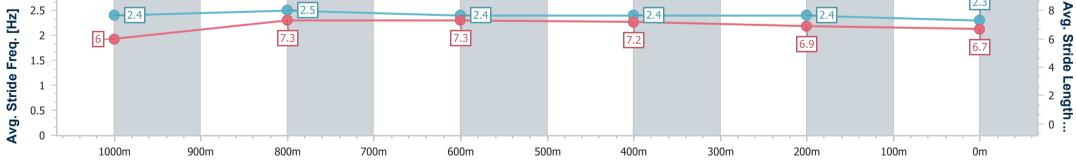
Race 1: EMPIRE OF JAPAN QTIS Two-Year-Old Maiden Handicap - 1200m 20 July 2024 - 16:59



Track Rating: Good 4 , Weather: Fine, Rail Position: +2m 1400m-1600m; +1m Remainder

Section	Overall	1000m	800m	600m	400m	200m				
Section Times	1:14.29 [2] (0:14.04)	1:00.25 [8] (0:11.22)	0:49.03 [8] (0:11.78)	0:37.25 [9] (0:11.85)	0:25.40 [7] (0:12.45)	0:12.95 [5] (0:12.95)				
Average Speed [km/h]	51.4	65.0	62.0	61.9	58.8	55.6				
Top Speed [km/h]	66.5	66.5	63.5	62.8	61.0	57.7				
Avg. Dist. to Rail [m]	10.6	3.6	4.2	3.4	4.7	6.1				
Avg. Stride Freq. [Hz]	2.4	2.5	2.4	2.4	2.4	2.3				
Avg. Stride Length [m]	6.0	7.3	7.3	7.2	6.9	6.7				





Report Created: Sat 20 July 2024 17:17 GMT+10

[] Ranking at each section and finish

-:--- No data available at this section

NA No data available



Page 4/13

Horse/Jockey Name	Explosive Tycoon
Final Rank	3
Fastest Section Time (Section)	0:10.93 (1000m)
Top Speed [km/h] (Section)	68.8 (Overall)
Race State	Finished

Race 1: EMPIRE OF JAPAN QTIS Two-Year-Old Maiden Handicap - 1200m 20 July 2024 - 16:59



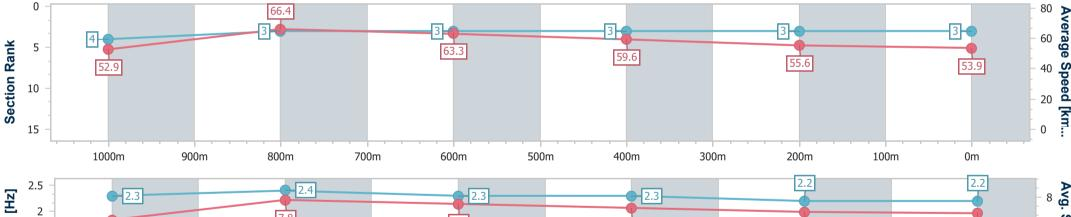
Page 5/13

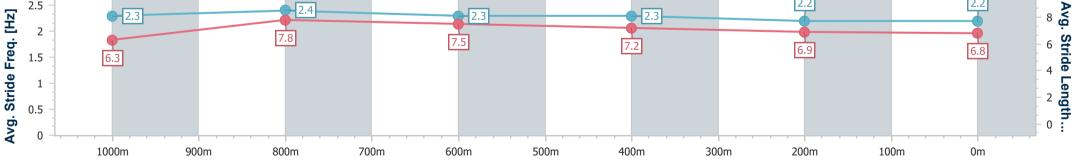
Track Rating: Good 4 , Weather: Fine, Rail Position: +2m 1400m-1600m; +1m Remainder

data processed by

Section	Overall	1000m	800m	600m	400m	200m				
Section Times	1:14.56 [3] (0:13.63)	1:00.93 [4] (0:10.93)	0:50.00 [3] (0:11.48)	0:38.52 [3] (0:12.13)	0:26.39 [3] (0:13.00)	0:13.39 [3] (0:13.39)				
Average Speed [km/h]	52.9	66.4	63.3	59.6	55.6	53.9				
Top Speed [km/h]	68.8	68.5	64.8	61.8	59.2	54.4				
Avg. Dist. to Rail [m]	2.3	2.2	2.5	1.5	1.7	1.7				
Avg. Stride Freq. [Hz]	2.3	2.4	2.3	2.3	2.2	2.2				
Avg. Stride Length [m]	6.3	7.8	7.5	7.2	6.9	6.8				

RACING





Report Created: Sat 20 July 2024 17:17 GMT+10

[] Ranking at each section and finish

-:--- No data available at this section

NA No data available

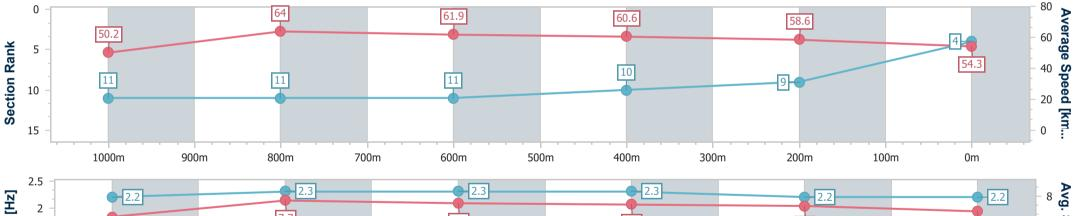
Horse/Jockey Name	Standlee
Final Rank	4
Fastest Section Time (Section)	0:11.33 (1000m)
Top Speed [km/h] (Section)	65.6 (Overall)
Race State	Finished

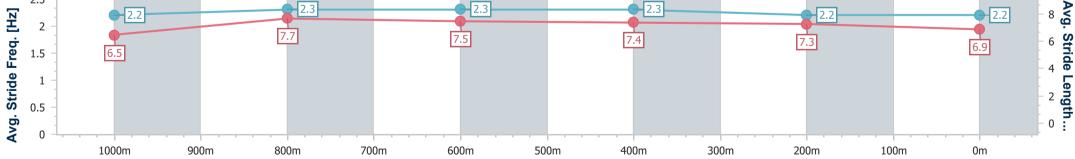
Race 1: EMPIRE OF JAPAN QTIS Two-Year-Old Maiden Handicap - 1200m 20 July 2024 - 16:59



Track Rating: Good 4 , Weather: Fine, Rail Position: +2m 1400m-1600m; +1m Remainder

Section	Overall	1000m	800m	600m	400m	200m				
Section Times	1:14.82 [4] (0:14.39)	1:00.43 [11] (0:11.33)	0:49.10 [11] (0:11.66)	0:37.44 [11] (0:11.90)	0:25.54 [10] (0:12.25)	0:13.29 [9] (0:13.29)				
Average Speed [km/h]	50.2	64.0	61.9	60.6	58.6	54.3				
Top Speed [km/h]	65.6	65.3	63.8	62.0	60.4	56.9				
Avg. Dist. to Rail [m]	3.3	1.7	1.5	0.7	0.7	1.9				
Avg. Stride Freq. [Hz]	2.2	2.3	2.3	2.3	2.2	2.2				
Avg. Stride Length [m]	6.5	7.7	7.5	7.4	7.3	6.9				





Report Created: Sat 20 July 2024 17:17 GMT+10

[] Ranking at each section and finish

-:--- No data available at this section

NA No data available



Page 6/13

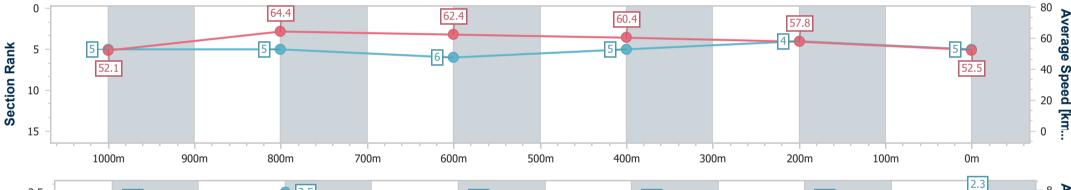
Horse/Jockey Name	The Dark Side
Final Rank	5
Fastest Section Time (Section)	0:11.29 (1000m)
Top Speed [km/h] (Section)	66.6 (1000m)
Race State	Finished

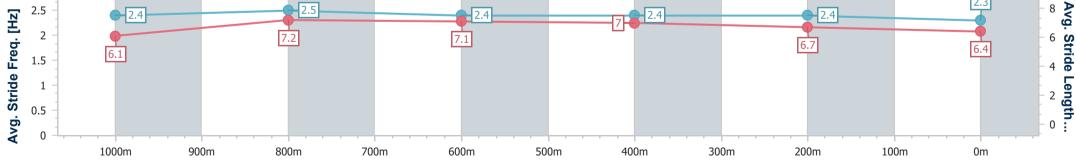
Race 1: EMPIRE OF JAPAN QTIS Two-Year-Old Maiden Handicap - 1200m 20 July 2024 - 16:59



Track Rating: Good 4 , Weather: Fine, Rail Position: +2m 1400m-1600m; +1m Remainder

Section	Overall	1000m	800m	600m	400m	200m
Section Times	1:14.90 [5] (0:13.84)	1:01.06 [5] (0:11.29)	0:49.77 [5] (0:11.61)	0:38.16 [6] (0:11.99)	0:26.17 [5] (0:12.49)	0:13.68 [4] (0:13.68)
Average Speed [km/h]	52.1	64.4	62.4	60.4	57.8	52.5
Top Speed [km/h]	66.1	66.6	63.4	62.6	60.4	55.4
Avg. Dist. to Rail [m]	6.2	2.7	1.6	0.9	0.8	0.9
Avg. Stride Freq. [Hz]	2.4	2.5	2.4	2.4	2.4	2.3
Avg. Stride Length [m]	6.1	7.2	7.1	7.0	6.7	6.4





Report Created: Sat 20 July 2024 17:17 GMT+10

[] Ranking at each section and finish

-:--- No data available at this section

NA No data available



Page 7/13



Horse/Jockey Name	Sidled
Final Rank	6
Fastest Section Time (Section)	0:10.81 (1000m)
Top Speed [km/h] (Section)	70.0 (Overall)
Race State	Finished

Race 1: EMPIRE OF JAPAN QTIS Two-Year-Old Maiden Handicap - 1200m 20 July 2024 - 16:59

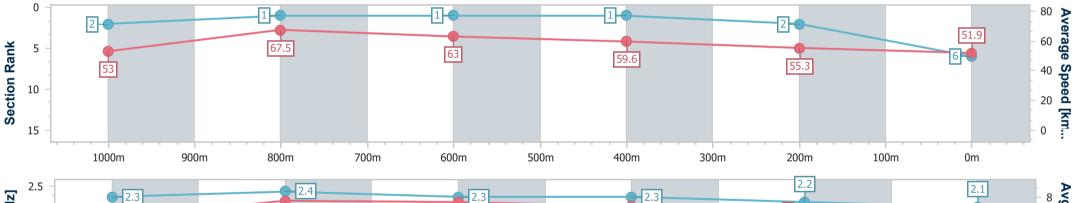


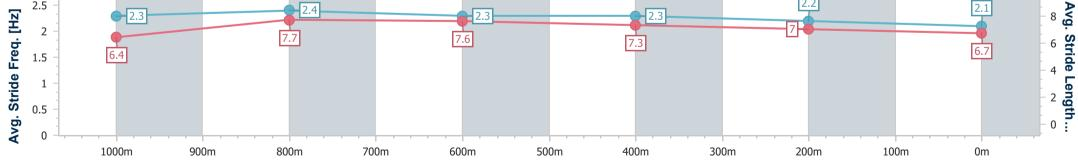
Page 8/13

data processed by

Track Rating: Good 4 , Weather: Fine, Rail Position: +2m 1400m-1600m; +1m Remainder

Section	Overall	1000m	800m	600m	400m	200m				
Section Times	1:14.91 [6] (0:13.55)	1:01.36 [2] (0:10.81)	0:50.55 [1] (0:11.53)	0:39.02 [1] (0:12.14)	0:26.88 [1] (0:13.04)	0:13.84 [2] (0:13.84)				
Average Speed [km/h]	53.0	67.5	63.0	59.6	55.3	51.9				
Top Speed [km/h]	70.0	69.8	64.7	61.8	57.7	53.3				
Avg. Dist. to Rail [m]	8.6	4.1	1.7	0.8	1.6	1.1				
Avg. Stride Freq. [Hz]	2.3	2.4	2.3	2.3	2.2	2.1				
Avg. Stride Length [m]	6.4	7.7	7.6	7.3	7.0	6.7				





Report Created: Sat 20 July 2024 17:17 GMT+10

[] Ranking at each section and finish

-:--- No data available at this section

NA No data available

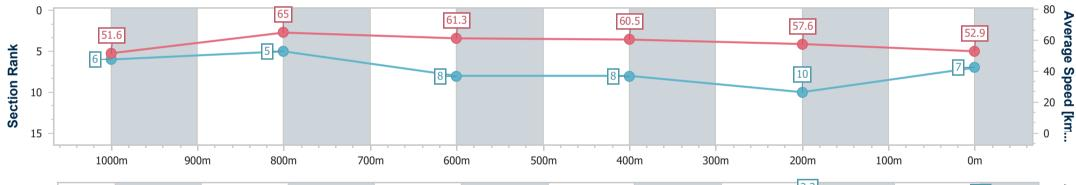
Horse/Jockey Name	Augury
Final Rank	7
Fastest Section Time (Section)	0:11.21 (1000m)
Top Speed [km/h] (Section)	66.6 (1000m)
Race State	Finished

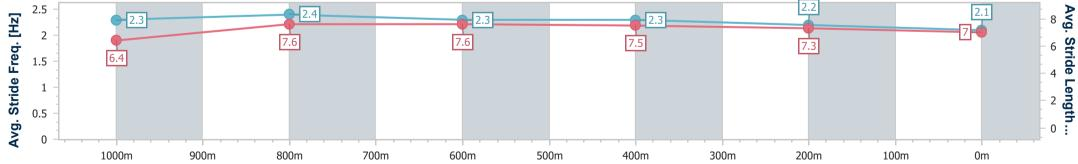
Race 1: EMPIRE OF JAPAN QTIS Two-Year-Old Maiden Handicap - 1200m 20 July 2024 - 16:59



Track Rating: Good 4 , Weather: Fine, Rail Position: +2m 1400m-1600m; +1m Remainder

Section	Overall	1000m	800m	600m	400m	200m				
Section Times	1:15.11 [7] (0:13.92)	1:01.19 [6] (0:11.21)	0:49.98 [5] (0:11.83)	0:38.15 [8] (0:11.95)	0:26.20 [8] (0:12.63)	0:13.57 [10] (0:13.57)				
Average Speed [km/h]	51.6	65.0	61.3	60.5	57.6	52.9				
Top Speed [km/h]	66.5	66.6	64.0	61.7	59.1	54.5				
Avg. Dist. to Rail [m]	8.7	3.4	1.8	1.0	3.1	5.0				
Avg. Stride Freq. [Hz]	2.3	2.4	2.3	2.3	2.2	2.1				
Avg. Stride Length [m]	6.4	7.6	7.6	7.5	7.3	7.0				





Report Created: Sat 20 July 2024 17:17 GMT+10

[] Ranking at each section and finish

-:--- No data available at this section

NA No data available



Page 9/13

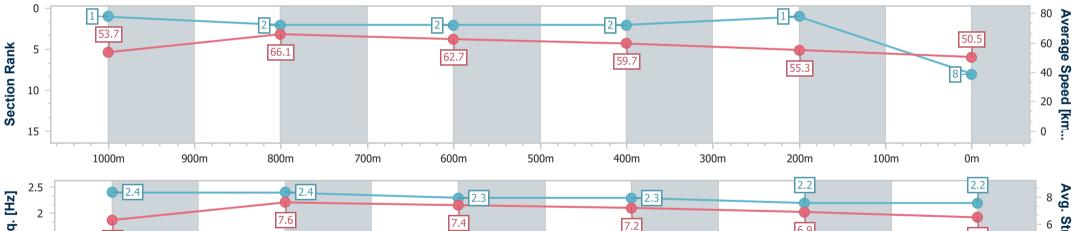
Horse/Jockey Name Wa	antchoo
Final Rank 8	
Fastest Section Time (Section) 0:	11.03 (1000m)
Top Speed [km/h] (Section) 70	.9 (Overall)
Race State Fin	nished

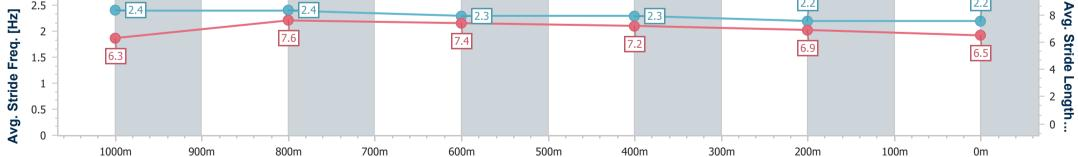
Race 1: EMPIRE OF JAPAN QTIS Two-Year-Old Maiden Handicap - 1200m 20 July 2024 - 16:59



Track Rating: Good 4 , Weather: Fine, Rail Position: +2m 1400m-1600m; +1m Remainder

Section	Overall	1000m	800m	600m	400m	200m				
Section Times	1:15.25 [8] (0:13.41)	1:01.84 [1] (0:11.03)	0:50.81 [2] (0:11.55)	0:39.26 [2] (0:12.06)	0:27.20 [2] (0:12.97)	0:14.23 [1] (0:14.23)				
Average Speed [km/h]	53.7	66.1	62.7	59.7	55.3	50.5				
Top Speed [km/h]	70.9	69.3	64.8	62.1	57.4	52.4				
Avg. Dist. to Rail [m]	8.0	3.4	1.7	0.5	0.8	1.8				
Avg. Stride Freq. [Hz]	2.4	2.4	2.3	2.3	2.2	2.2				
Avg. Stride Length [m]	6.3	7.6	7.4	7.2	6.9	6.5				





Report Created: Sat 20 July 2024 17:17 GMT+10

[] Ranking at each section and finish

-:--- No data available at this section

NA No data available



Page 10/13

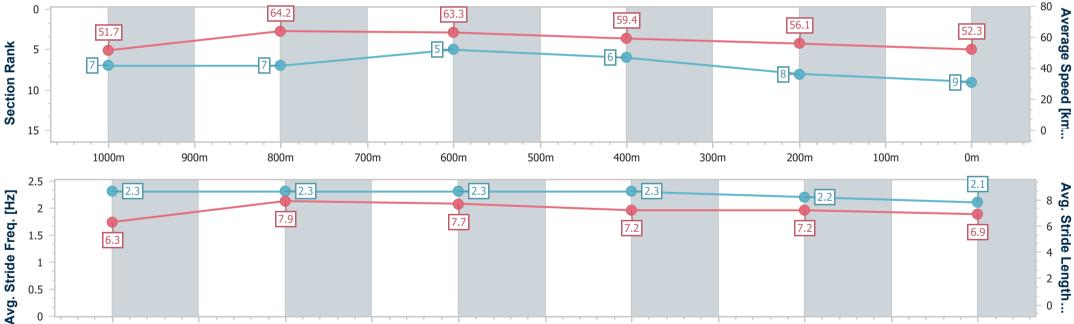
Horse/Jockey Name	Moet At Midnight
Final Rank	9
Fastest Section Time (Section)	0:11.31 (1000m)
Top Speed [km/h] (Section)	66.1 (1000m)
Race State	Finished

Race 1: EMPIRE OF JAPAN QTIS Two-Year-Old Maiden Handicap - 1200m 20 July 2024 - 16:59



Track Rating: Good 4, Weather: Fine, Rail Position: +2m 1400m-1600m; +1m Remainder

Section	Overall	1000m	800m	600m	400m	200m				
Section Times	1:15.26 [9] (0:13.94)	1:01.32 [7] (0:11.31)	0:50.01 [7] (0:11.46)	0:38.55 [5] (0:12.04)	0:26.51 [6] (0:12.73)	0:13.78 [8] (0:13.78)				
Average Speed [km/h]	51.7	64.2	63.3	59.4	56.1	52.3				
Top Speed [km/h]	65.8	66.1	64.5	62.2	57.7	54.9				
Avg. Dist. to Rail [m]	5.3	3.0	1.1	1.1	0.9	0.7				
Avg. Stride Freq. [Hz]	2.3	2.3	2.3	2.3	2.2	2.1				
Avg. Stride Length [m]	6.3	7.9	7.7	7.2	7.2	6.9				



1 0.5 0 1000m 900m 800m 700m 600m 500m 400m 300m 200m 100m 0m

Report Created: Sat 20 July 2024 17:17 GMT+10

[] Ranking at each section and finish

No data available at this section $\{a_i^*\}_{i=1,\dots,n-1}$

No data available NA



Page 11/13

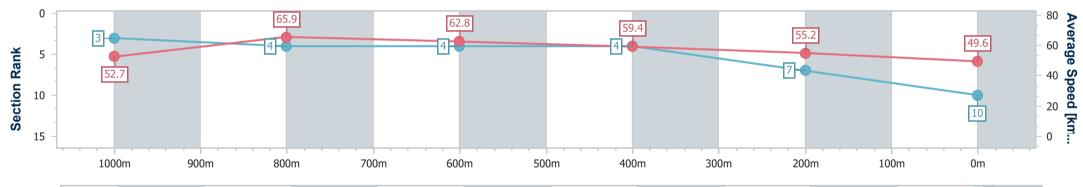
Horse/Jockey Name	Ocean Proud
Final Rank	10
Fastest Section Time (Section)	0:11.07 (1000m)
Top Speed [km/h] (Section)	68.7 (1000m)
Race State	Finished

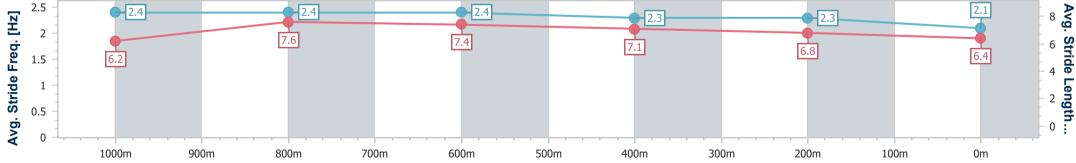
Race 1: EMPIRE OF JAPAN QTIS Two-Year-Old Maiden Handicap - 1200m 20 July 2024 - 16:59



Track Rating: Good 4 , Weather: Fine, Rail Position: +2m 1400m-1600m; +1m Remainder

Section	Overall	1000m	800m	600m	400m	200m				
Section Times	1:15.97 [10] (0:13.62)	1:02.35 [3] (0:11.07)	0:51.28 [4] (0:11.54)	0:39.74 [4] (0:12.18)	0:27.56 [4] (0:13.05)	0:14.51 [7] (0:14.51)				
Average Speed [km/h]	52.7	65.9	62.8	59.4	55.2	49.6				
Top Speed [km/h]	68.6	68.7	65.2	61.7	57.4	52.5				
Avg. Dist. to Rail [m]	2.7	2.1	2.5	1.5	0.6	1.1				
Avg. Stride Freq. [Hz]	2.4	2.4	2.4	2.3	2.3	2.1				
Avg. Stride Length [m]	6.2	7.6	7.4	7.1	6.8	6.4				





Report Created: Sat 20 July 2024 17:17 GMT+10

[] Ranking at each section and finish

-:--- No data available at this section

NA No data available



Page 12/13

Horse/Jockey Name	Zou Zoutukatukia
Final Rank	11
Fastest Section Time (Section)	0:11.52 (1000m)
Top Speed [km/h] (Section)	66.1 (Overall)
Race State	Finished



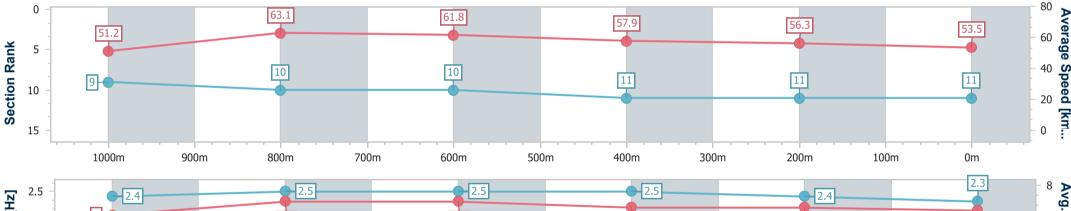
Race 1: EMPIRE OF JAPAN QTIS Two-Year-Old Maiden Handicap - 1200m 20 July 2024 - 16:59

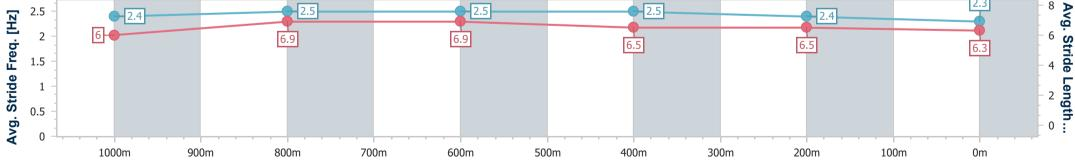


Track Rating: Good 4 , Weather: Fine, Rail Position: +2m 1400m-1600m; +1m Remainder

Section	Overall	1000m	800m	600m	400m	200m				
Section Times	1:15.99 [11] (0:14.07)	1:01.92 [9] (0:11.52)	0:50.40 [10] (0:11.75)	0:38.65 [10] (0:12.44)	0:26.21 [11] (0:12.72)	0:13.49 [11] (0:13.49)				
Average Speed [km/h]	51.2	63.1	61.8	57.9	56.3	53.5				
Top Speed [km/h]	66.1	64.3	63.1	60.9	57.3	56.7				
Avg. Dist. to Rail [m]	3.3	3.0	1.7	0.4	1.0	0.9				
Avg. Stride Freq. [Hz]	2.4	2.5	2.5	2.5	2.4	2.3				
Avg. Stride Length [m]	6.0	6.9	6.9	6.5	6.5	6.3				

RACING





Report Created: Sat 20 July 2024 17:17 GMT+10

[] Ranking at each section and finish

-:--- No data available at this section

NA No data available



Page 13/13