

## Race 8: AYRETON INDUSTRIES BENCHMARK 62 Handicap - 1200m



21 July 2024 - 16:43

Track Rating: Soft 5, Weather: Fine, Rail Position: +4m Entire

Section Field		5				Overall 1:12.09 (0:13.55)	1000m 0:58.54 (0:11.27)	800m 0:47.27 (0:11.81)	600m 0:35.46 (0:11.61)	400m 0:23.85 (0:11.45)	200m 0:12.40 (0:12.40)		Last 600m 0:35.46	
Rank	TAB	Horse/Jockey	Barrier	Top Speed [km/h]	Fastest Section							Margin		Distance Travelled [m]
1	14	TURBULENT	5	66.4	0:11.07	1:12.09 [1]	0:57.59 [8]	0:46.31 [8]	0:34.48 [8]	0:22.97 [9]	0:11.90 [5]	1:12.09	0:34.48	
		Cejay Graham		400m	400m	(0:14.50)	(0:11.28)	(0:11.83)	(0:11.51)	(0:11.07)	(0:11.90)			
2	3	LITTLE VISTA	11	65.8	0:11.27	1:12.18 [2]	0:58.63 [1]	0:47.36 [1]	0:35.55 [1]	0:23.94 [1]	0:12.49 [1]	0.4L	0:35.55	-3
		Shania Willis		1000m	1000m	(0:13.55)	(0:11.27)	(0:11.81)	(0:11.61)	(0:11.45)	(0:12.49)			
3	8	I AM MASON	6	65.0	0:11.33	1:12.40 [3]	0:58.51 [4]	0:47.18 [4]	0:35.39 [3]	0:23.81 [3]	0:12.38 [2]	1.7L	0:35.39	-2
		Georgina Cartwright		1000m	1000m	(0:13.89)	(0:11.33)	(0:11.79)	(0:11.58)	(0:11.43)	(0:12.38)			
4	9	CELESTIAL HARBOUR	4	65.1	0:11.38	1:12.62 [4]	0:58.80 [3]	0:47.42 [3]	0:35.52 [4]	0:23.94 [4]	0:12.49 [4]	3L	0:35.52	-3
		Landan Sykes		1000m	1000m	(0:13.82)	(0:11.38)	(0:11.90)	(0:11.58)	(0:11.45)	(0:12.49)			
5	15	WICKED'N' LOVIN'IT	14	65.6	0:11.19	1:12.72 [5]	0:58.07 [10]	0:46.74 [11]	0:34.86 [10]	0:23.38 [11]	0:12.19 [9]	3.4L	0:34.86	+1
		Samantha Collett		1000m	400m	(0:14.65)	(0:11.33)	(0:11.88)	(0:11.48)	(0:11.19)	(0:12.19)			
6	11	BOLD HUSSAR	17	66.5	0:11.15	1:12.74 [6]	0:58.19 [9]	0:46.88 [9]	0:35.03 [9]	0:23.69 [8]	0:12.54 [6]	3.5L	0:35.03	+3
		Ryan Wiggins		1000m	400m	(0:14.55)	(0:11.31)	(0:11.85)	(0:11.34)	(0:11.15)	(0:12.54)			
7	4	CHILLIWACK	3	65.1	0:11.29	1:12.91 [7]	0:58.79 [6]	0:47.50 [6]	0:35.65 [5]	0:24.09 [5]	0:12.64 [7]	4.3L	0:35.65	-2
		Michael Rodd		1000m	1000m	(0:14.12)	(0:11.29)	(0:11.85)	(0:11.56)	(0:11.45)	(0:12.64)			
8	18	BETTER LAD	2	65.1	0:11.28	1:12.96 [8]	0:58.31 [11]	0:47.03 [10]	0:35.08 [11]	0:23.67 [10]	0:12.32 [11]	4.5L	0:35.08	-4
		Nikita Beriman		1000m	1000m	(0:14.65)	(0:11.28)	(0:11.95)	(0:11.41)	(0:11.35)	(0:12.32)			
9	5	GALACTIC LEGEND	7	65.5	0:11.25	1:12.96 [9]	0:58.87 [5]	0:47.62 [5]	0:35.63 [6]	0:24.02 [6]	0:12.61 [8]	4.6L	0:35.63	+1
		Cody Collis		1000m	1000m	(0:14.09)	(0:11.25)	(0:11.99)	(0:11.61)	(0:11.41)	(0:12.61)			
10	1	MASTERPLAN	12	64.7	0:11.34	1:13.26 [10]	0:59.70 [2]	0:48.36 [2]	0:36.46 [2]	0:24.94 [2]	0:13.17 [3]	6.1L	0:36.46	-1
		Dylan Bennett		1000m	1000m	(0:13.56)	(0:11.34)	(0:11.90)	(0:11.52)	(0:11.77)	(0:13.17)			

Scratched: Dark Chill (#12), Sibelius (#16), Smart Recognition (#7), Granny's Reward (#13), King Of Wanchai (#2), Script Writer (#6), Ultimate Outcome (#17)

Report Created: Sun 21 July 2024 17:12 GMT+10 (Note: Timing is based on position data)

[] Ranking at each section and finish .:-..- No data available at this section

NA No data available

SCN Saddle cloth number
DNF Did not finish
DNT Did not track



Page 1/13



## Race 8: AYRETON INDUSTRIES BENCHMARK 62 Handicap - 1200m



21 July 2024 - 16:43

Track Rating: Soft 5, Weather: Fine, Rail Position: +4m Entire

Sectio Field 1						Overall 1:12.09 (0:13.55)	1000m 0:58.54 (0:11.27)	800m 0:47.27 (0:11.81)	600m 0:35.46 (0:11.61)	400m 0:23.85 (0:11.45)	200m 0:12.40 (0:12.40)		Last 600m 0:35.46	
Rank	TAB	Horse/Jockey	Barrier	Top Speed [km/h]	Fastest Section							Margin		Distance Travelled [m]
11	10	THREE GONGS	1	64.8	0:11.32	1:13.47 [11]	0:59.04 [7]	0:47.72 [7]	0:35.86 [7]	0:24.45 [7]	0:12.91 [10]	7.4L	0:35.86	-4
		Jag Guthmann-Chester		1000m	1000m	(0:14.43)	(0:11.32)	(0:11.86)	(0:11.41)	(0:11.54)	(0:12.91)			

Scratched: Dark Chill (#12), Sibelius (#16), Smart Recognition (#7), Granny's Reward (#13), King Of Wanchai (#2), Script Writer (#6), Ultimate Outcome (#17)

Report Created: Sun 21 July 2024 17:12 GMT+10 (Note: Timing is based on position data)

[] Ranking at each section and finish SCN Saddle cloth number

-:--.- No data available at this section

NA No data available

DNF Did not finish
DNT Did not track



Page 2/13



# Horse/Jockey Name Turbulent Final Rank 1 Fastest Section Time (Section) Top Speed [km/h] (Section) Race State Turbulent 6.4 (400m) Finished



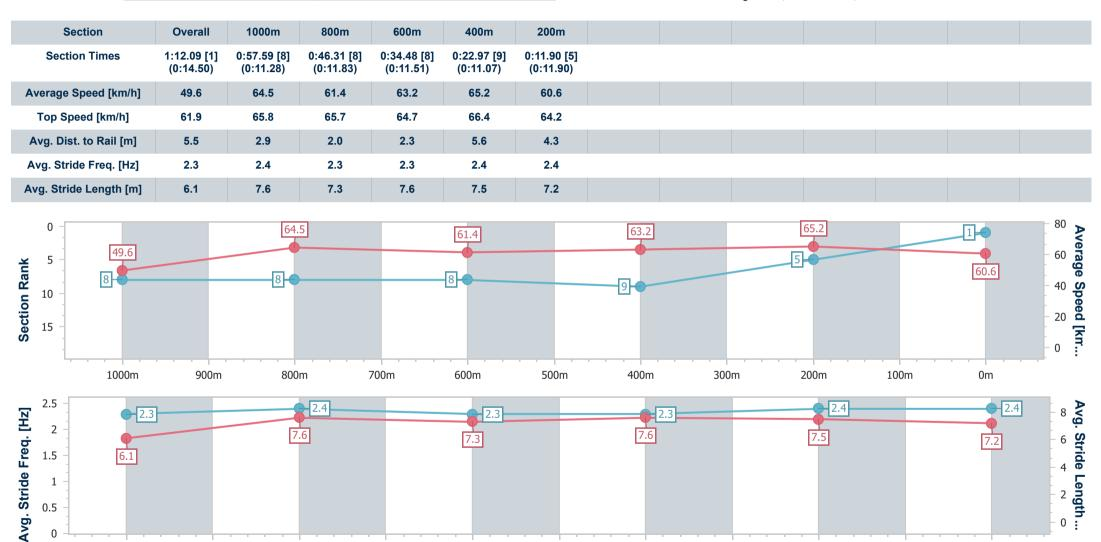
#### **Sunshine Coast QLD Professional**

## Race 8: AYRETON INDUSTRIES BENCHMARK 62 Handicap - 1200m



21 July 2024 - 16:43

Track Rating: Soft 5, Weather: Fine, Rail Position: +4m Entire



500m

400m

300m

200m

Report Created: Sun 21 July 2024 17:12 GMT+10

900m

800m

700m

600m

[] Ranking at each section and finish

-:--.- No data available at this section

1000m

NA No data available



0m



# Horse/Jockey Name Little Vista Final Rank 2 Fastest Section Time (Section) Top Speed [km/h] (Section) Race State Little Vista 6:11.27 (1000m) Finished



#### Sunshine Coast QLD Professional

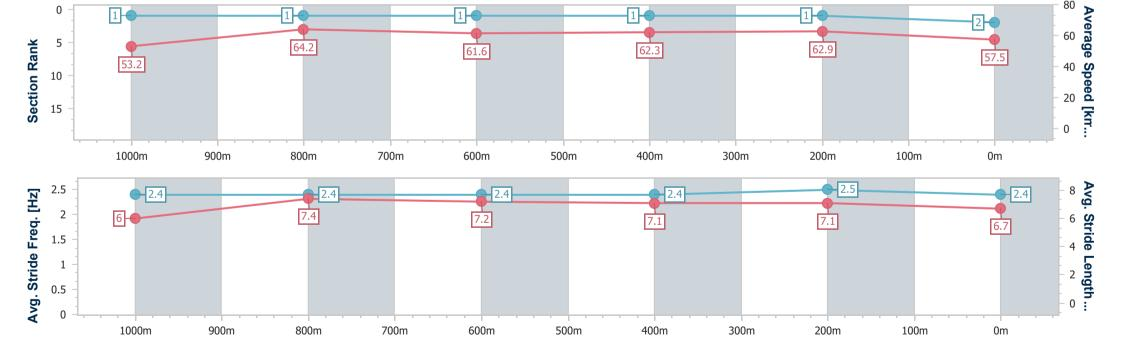
# Race 8: AYRETON INDUSTRIES BENCHMARK 62 Handicap - 1200m



21 July 2024 - 16:43

Track Rating: Soft 5, Weather: Fine, Rail Position: +4m Entire

Section	Overall	1000m	800m	600m	400m	200m
Section Times	1:12.18 [2] (0:13.55)	0:58.63 [1] (0:11.27)	0:47.36 [1] (0:11.81)	0:35.55 [1] (0:11.61)	0:23.94 [1] (0:11.45)	0:12.49 [1] (0:12.49)
Average Speed [km/h]	53.2	64.2	61.6	62.3	62.9	57.5
Top Speed [km/h]	64.6	65.8	62.9	63.5	64.6	59.9
Avg. Dist. to Rail [m]	7.1	2.0	1.4	0.6	2.1	2.1
Avg. Stride Freq. [Hz]	2.4	2.4	2.4	2.4	2.5	2.4
Avg. Stride Length [m]	6.0	7.4	7.2	7.1	7.1	6.7



Report Created: Sun 21 July 2024 17:12 GMT+10

[] Ranking at each section and finish

-:--- No data available at this section

NA No data available



Page 4/13



Horse/Jockey Name	I Am Mason
Final Rank	3
Fastest Section Time (Section)	0:11.33 (1000m)
Top Speed [km/h] (Section)	65.0 (1000m)
Race State	Finished



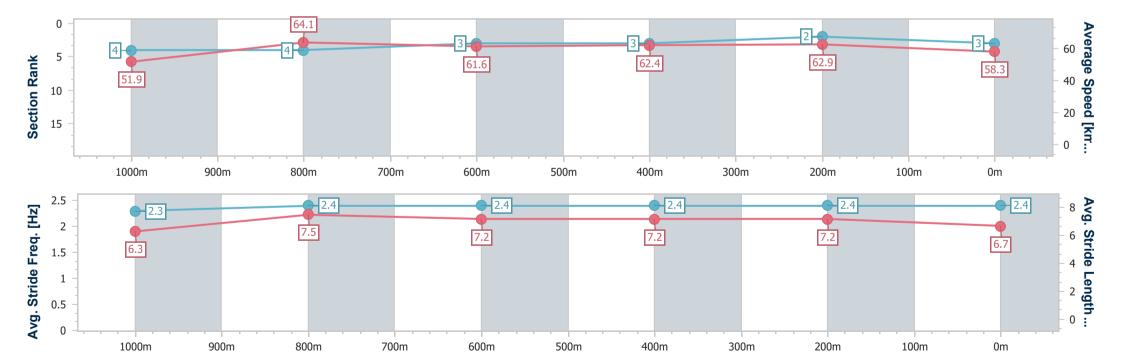
# Race 8: AYRETON INDUSTRIES BENCHMARK 62 Handicap - 1200m



21 July 2024 - 16:43

Track Rating: Soft 5, Weather: Fine, Rail Position: +4m Entire

Sec	tion	Overall	1000m	800m	600m	400m	200m			
Section		1:12.40 [3] (0:13.89)	0:58.51 [4] (0:11.33)	0:47.18 [4] (0:11.79)	0:35.39 [3] (0:11.58)	0:23.81 [3] (0:11.43)	0:12.38 [2] (0:12.38)			
Average Sp	peed [km/h]	51.9	64.1	61.6	62.4	62.9	58.3			
Top Spec	ed [km/h]	64.7	65.0	63.5	64.1	64.3	60.5			
Avg. Dist.	to Rail [m]	6.2	2.8	1.5	0.5	6.0	7.5			
Avg. Stride	Freq. [Hz]	2.3	2.4	2.4	2.4	2.4	2.4			·
Avg. Stride	Length [m]	6.3	7.5	7.2	7.2	7.2	6.7			



Report Created: Sun 21 July 2024 17:12 GMT+10

[] Ranking at each section and finish

-:--- No data available at this section

NA No data available



Page 5/13



# Horse/Jockey Name Celestial Harbour Final Rank 4 Fastest Section Time (Section) Top Speed [km/h] (Section) Race State Celestial Harbour 6 5.1 (1000m) Finished



### **Sunshine Coast QLD Professional**

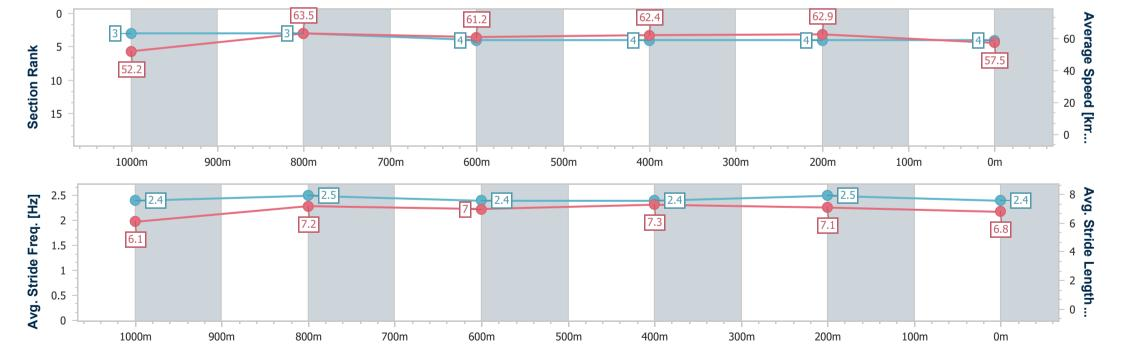
# Race 8: AYRETON INDUSTRIES BENCHMARK 62 Handicap - 1200m



21 July 2024 - 16:43

Track Rating: Soft 5, Weather: Fine, Rail Position: +4m Entire

Section	Overall	1000m	800m	600m	400m	200m
Section Times	1:12.62 [4] (0:13.82)	0:58.80 [3] (0:11.38)	0:47.42 [3] (0:11.90)	0:35.52 [4] (0:11.58)	0:23.94 [4] (0:11.45)	0:12.49 [4] (0:12.49)
Average Speed [km/h]	52.2	63.5	61.2	62.4	62.9	57.5
Top Speed [km/h]	63.6	65.1	62.2	63.9	64.6	60.3
Avg. Dist. to Rail [m]	5.2	1.7	2.1	0.6	1.7	2.2
Avg. Stride Freq. [Hz]	2.4	2.5	2.4	2.4	2.5	2.4
Avg. Stride Length [m]	6.1	7.2	7.0	7.3	7.1	6.8



Report Created: Sun 21 July 2024 17:12 GMT+10

[] Ranking at each section and finish

-:--- No data available at this section

NA No data available



Page 6/13



# Horse/Jockey Name Wicked'n' Lovin'it Final Rank 5 Fastest Section Time (Section) 0:11.19 (400m) Top Speed [km/h] (Section) 65.6 (1000m) Race State Finished



### **Sunshine Coast QLD Professional**

# Race 8: AYRETON INDUSTRIES BENCHMARK 62 Handicap - 1200m



21 July 2024 - 16:43

Track Rating: Soft 5, Weather: Fine, Rail Position: +4m Entire

Section Section Times	Overall 1:12.72 [5] (0:14.65)	1000m 0:58.07 [10] (0:11.33)	800m 0:46.74 [11] (0:11.88)	600m 0:34.86 [10] (0:11.48)	400m 0:23.38 [11] (0:11.19)	200m 0:12.19 [9] (0:12.19)						
Average Speed [km/		64.2	61.5	63.3	64.4	59.2						
Top Speed [km/h]	60.3	65.6	65.4	64.8	65.3	62.8						
Avg. Dist. to Rail [m	] 8.2	3.1	2.5	2.2	6.1	3.5						
Avg. Stride Freq. [H	2.2	2.4	2.3	2.4	2.4	2.3		'	'	'		
Avg. Stride Length [	m] 6.1	7.5	7.2	7.4	7.4	7.0						
Section Rank		11			10		63.3		9		59.2	80 Average Speed [km
1000	n 900m	800	)m	700m	600m	500m	400m	300m	200m	100m	0m	
2.5 - 2.7 <b>Example 2.5</b> - 2.7 <b>Stride Fred</b> 1.5 - 6		7	.5		7.2		7.4		7.4		7 2.3	Avg. Stride Length

500m

400m

300m

200m

Report Created: Sun 21 July 2024 17:12 GMT+10

900m

800m

700m

600m

[] Ranking at each section and finish

-:--- No data available at this section

1000m

NA No data available



0m

Page 7/13



Horse/Jockey Name	Bold Hussar
Final Rank	6
Fastest Section Time (Section)	0:11.15 (400m)
Top Speed [km/h] (Section)	66.5 (1000m)
Race State	Finished



# Race 8: AYRETON INDUSTRIES BENCHMARK 62 Handicap - 1200m



21 July 2024 - 16:43

Track Rating: Soft 5, Weather: Fine, Rail Position: +4m Entire

Section		Overall	1000m	800m	600m	400m	200m						
Section Times	6	1:12.74 [6] (0:14.55)	0:58.19 [9] (0:11.31)	0:46.88 [9] (0:11.85)	0:35.03 [9] (0:11.34)	0:23.69 [8] (0:11.15)	0:12.54 [6] (0:12.54)						
Average Speed [k	m/h]	49.5	64.2	62.0	64.7	64.6	57.5						
Top Speed [km/	/h]	61.2	66.5	64.7	65.5	66.1	62.1						
Avg. Dist. to Rail	[m]	9.2	4.1	3.4	3.1	9.2	10.0						
Avg. Stride Freq.	[Hz]	2.3	2.5	2.4	2.5	2.6	2.5						
Avg. Stride Length	h [m]	5.9	7.2	7.1	7.2	7.0	6.5						
10 15 -	9.5 000m	900m	9	)m	700m	9 600m	500m	400m	300m	200m	100m	6 0m	- 60 - 40 - 20 - 0
2. 2. 5. 5.	.3	50011	7.2	2.5	700111	7.1	Julii	7.2	30011	2.6	100111	2.5	- 8 - 6 - 4 - 2

500m

400m

300m

200m

Report Created: Sun 21 July 2024 17:12 GMT+10

900m

800m

700m

600m

[] Ranking at each section and finish

-:---- No data available at this section

1000m

NA No data available



0m

Page 8/13



Horse/Jockey Name	Chilliwack
Final Rank	7
Fastest Section Time (Section)	0:11.29 (1000m)
Top Speed [km/h] (Section)	65.1 (1000m)
Race State	Finished

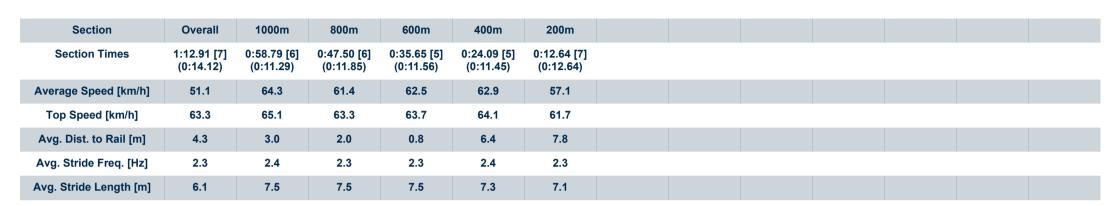


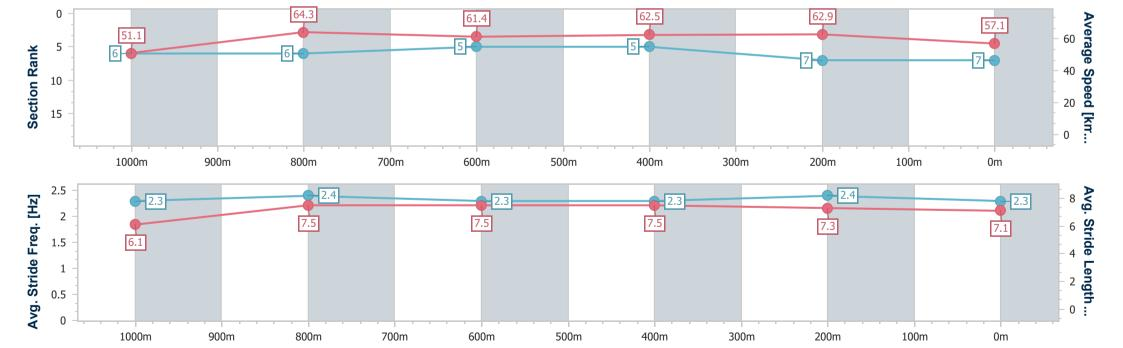
## Race 8: AYRETON INDUSTRIES BENCHMARK 62 Handicap - 1200m



21 July 2024 - 16:43

Track Rating: Soft 5, Weather: Fine, Rail Position: +4m Entire





Report Created: Sun 21 July 2024 17:12 GMT+10

[] Ranking at each section and finish

-:--.- No data available at this section

NA No data available



Page 9/13



# Horse/Jockey Name Final Rank Fastest Section Time (Section) Top Speed [km/h] (Section) Race State Better Lad 8 6:11.28 (1000m) 6:5.1 (1000m) Finished



### **Sunshine Coast QLD Professional**

# Race 8: AYRETON INDUSTRIES BENCHMARK 62 Handicap - 1200m



21 July 2024 - 16:43

Track Rating: Soft 5, Weather: Fine, Rail Position: +4m Entire

Section	Overall	1000m	800m	600m	400m	200m						
Section Times	1:12.96 [8] (0:14.65)	0:58.31 [11] (0:11.28)	0:47.03 [10] (0:11.95)	0:35.08 [11] (0:11.41)	0:23.67 [10] (0:11.35)	0:12.32 [11] (0:12.32)						
Average Speed [km/h]	49.1	64.2	60.9	63.1	63.4	58.4						
Top Speed [km/h]	61.5	65.1	63.9	64.4	64.6	61.5			·	·		
Avg. Dist. to Rail [m]	3.5	2.1	1.8	0.4	1.2	1.1						
vg. Stride Freq. [Hz]	2.2	2.3	2.3	2.3	2.3	2.3						
vg. Stride Length [m]	6.2	7.7	7.4	7.7	7.5	7.1						
10 11 11 1000m	900m	800		700m	600m	500m	400m	300m	200m	100m	8 0m	- 40 - 20 - 0
2.5 2 1.5 1 - 0.5			2.3		7.4		7.7		7.5		7.1	- 8 - 6 - 4 - 2

500m

400m

300m

200m

Report Created: Sun 21 July 2024 17:12 GMT+10

900m

800m

700m

600m

1000m

[] Ranking at each section and finish

-:--- No data available at this section **NA** No data available



100m



Horse/Jockey Name	Galactic Legend
Final Rank	9
Fastest Section Time (Section)	0:11.25 (1000m)
Top Speed [km/h] (Section)	65.5 (1000m)
Race State	Finished

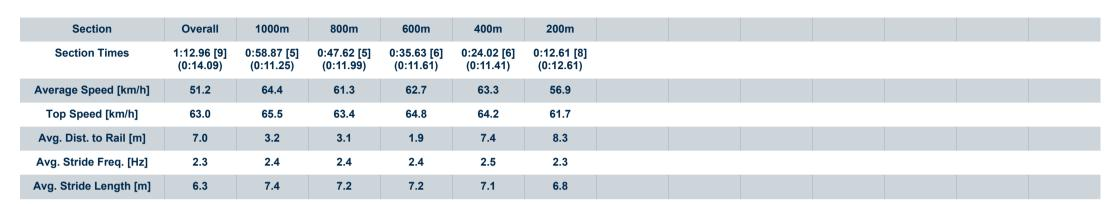


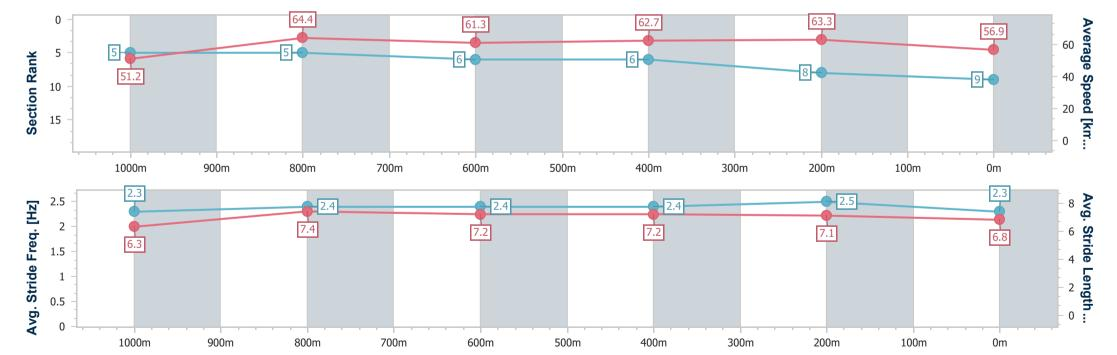
## Race 8: AYRETON INDUSTRIES BENCHMARK 62 Handicap - 1200m



21 July 2024 - 16:43

Track Rating: Soft 5, Weather: Fine, Rail Position: +4m Entire





Report Created: Sun 21 July 2024 17:12 GMT+10

[] Ranking at each section and finish

-:--.- No data available at this section

NA No data available



Page 11/13



# Horse/Jockey Name Masterplan Final Rank 10 Fastest Section Time (Section) 0:11.34 (1000m) Top Speed [km/h] (Section) 64.7 (1000m) Race State Finished



#### **Sunshine Coast QLD Professional**

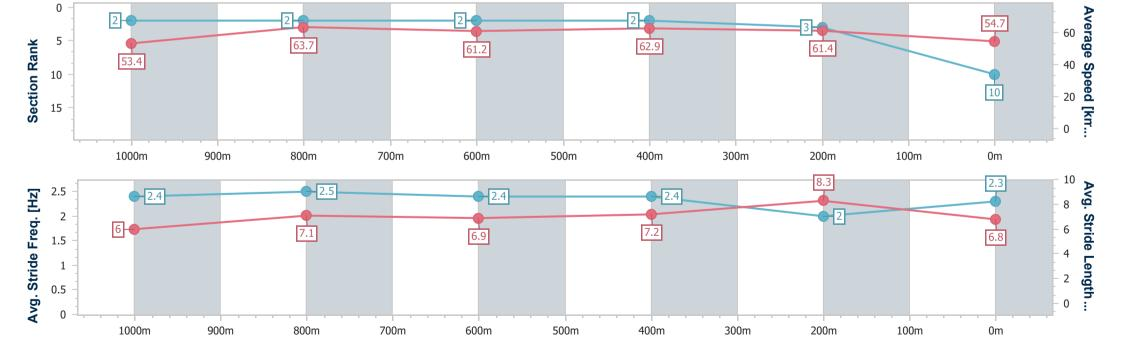
# Race 8: AYRETON INDUSTRIES BENCHMARK 62 Handicap - 1200m



21 July 2024 - 16:43

Track Rating: Soft 5, Weather: Fine, Rail Position: +4m Entire

	Section	Overall	1000m	800m	600m	400m	200m
	Section Times	1:13.26 [10] (0:13.56)	0:59.70 [2] (0:11.34)	0:48.36 [2] (0:11.90)	0:36.46 [2] (0:11.52)	0:24.94 [2] (0:11.77)	0:13.17 [3] (0:13.17)
A	verage Speed [km/h]	53.4	63.7	61.2	62.9	61.4	54.7
	Top Speed [km/h]	64.4	64.7	62.3	63.6	63.4	58.8
A	vg. Dist. to Rail [m]	8.0	2.4	2.3	1.3	6.0	6.6
A	vg. Stride Freq. [Hz]	2.4	2.5	2.4	2.4	2.0	2.3
A۱	/g. Stride Length [m]	6.0	7.1	6.9	7.2	8.3	6.8



Report Created: Sun 21 July 2024 17:12 GMT+10

[] Ranking at each section and finish

-:--- No data available at this section

NA No data available



Page 12/13



#### Horse/Jockey Name Three Gongs **Final Rank** 11 **Fastest Section Time (Section)** 0:11.32 (1000m) Top Speed [km/h] (Section) 64.8 (1000m) Race State Finished



#### **Sunshine Coast QLD Professional**

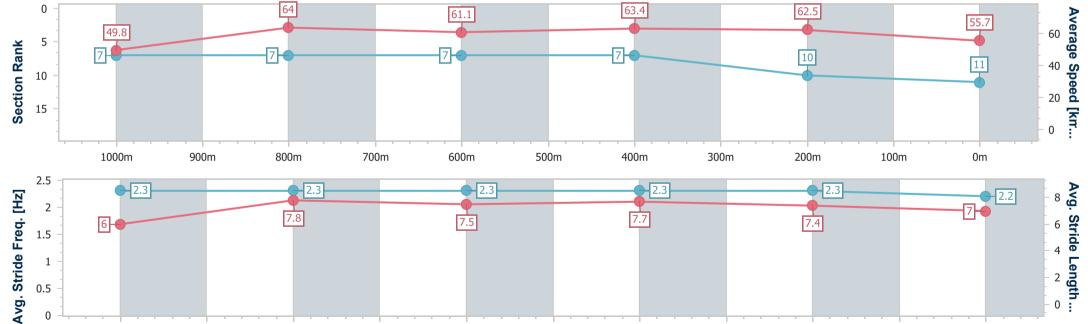
### Race 8: AYRETON INDUSTRIES BENCHMARK 62 Handicap -1200m



21 July 2024 - 16:43

Track Rating: Soft 5, Weather: Fine, Rail Position: +4m Entire

Section	Overall	1000m	800m	600m	400m	200m				
Section Times	1:13.47 [11] (0:14.43)	0:59.04 [7] (0:11.32)	0:47.72 [7] (0:11.86)	0:35.86 [7] (0:11.41)	0:24.45 [7] (0:11.54)	0:12.91 [10] (0:12.91)				
Average Speed [km/h]	49.8	64.0	61.1	63.4	62.5	55.7				
Top Speed [km/h]	62.5	64.8	62.5	64.3	63.8	60.4				
Avg. Dist. to Rail [m]	3.2	2.1	1.6	0.7	3.5	2.8				
Avg. Stride Freq. [Hz]	2.3	2.3	2.3	2.3	2.3	2.2				
Avg. Stride Length [m]	6.0	7.8	7.5	7.7	7.4	7.0				



500m

400m

300m

200m

Report Created: Sun 21 July 2024 17:12 GMT+10

900m

800m

700m

600m

[] Ranking at each section and finish No data available at this section

1000m

NA No data available

0

-0----



0m