

Mackay QLD Professional

Race 2: PAYNE PRINT QTIS Three-Year-Old Handicap - 1300m

26 July 2024 - 12:54



Track Rating: Good 4, Weather: Fine, Rail Position: True

Section Field						Overall 1:15.94 (0:07.57)	1200m 1:08.37 (0:11.21)	1000m 0:57.16 (0:10.97)	800m 0:46.19 (0:11.34)	600m 0:34.85 (0:11.62)	400m 0:23.23 (0:11.51)	Last 600m 0:34.85	
Rank	TAB	Horse/Jockey	Barrier	Top Speed [km/h]	Fastest Section								Distance Travelled [m]
1	3	HANGIN' AROUND	8	66.4	0:07.61	1:15.94 [1]	1:08.33 [2]	0:57.09 [2]	0:46.05 [2]	0:34.65 [2]	0:23.14 [2]	0:34.65	
		Samantha Collett		1000m	Overall	(0:07.61)	(0:11.24)	(0:11.04)	(0:11.40)	(0:11.51)	(0:11.44)		
2	1	BOLD COMIC	5	66.2	0:07.71	1:16.01 [2]	1:08.30 [3]	0:56.97 [4]	0:45.80 [5]	0:34.39 [6]	0:22.94 [4]	0:34.39	+2
		Leah Martyn		1200m	Overall	(0:07.71)	(0:11.33)	(0:11.17)	(0:11.41)	(0:11.45)	(0:11.21)		
3	5	THE UNDERGROUND	1	67.0	0:08.00	1:16.19 [3]	1:08.19 [7]	0:57.03 [6]	0:46.05 [4]	0:34.71 [4]	0:23.30 [3]	0:34.71	-2
		Warwick Satherley		1000m	Overall	(0:08.00)	(0:11.16)	(0:10.98)	(0:11.34)	(0:11.41)	(0:11.33)		
4	10	MISHANI AVIATOR	4	66.3	0:07.57	1:16.60 [4]	1:09.03 [1]	0:57.82 [1]	0:46.85 [1]	0:35.51 [1]	0:23.89 [1]	0:35.51	-4
		Tahlia Fenlon		1000m	Overall	(0:07.57)	(0:11.21)	(0:10.97)	(0:11.34)	(0:11.62)	(0:11.56)		
5	6	CRAICARO	11	67.5	0:08.04	1:16.61 [5]	1:08.57 [8]	0:57.18 [7]	0:46.17 [7]	0:34.92 [7]	0:23.39 [6]	0:34.92	+1
		Adrian Layt		1000m	Overall	(0:08.04)	(0:11.39)	(0:11.01)	(0:11.25)	(0:11.53)	(0:11.39)		
6	9	SHEEZALITTLETORQUE	10	66.2	0:08.16	1:16.83 [6]	1:08.67 [9]	0:57.08 [9]	0:45.97 [9]	0:34.80 [9]	0:23.33 [8]	0:34.80	-2
		Sean Cormack		1000m	Overall	(0:08.16)	(0:11.59)	(0:11.11)	(0:11.17)	(0:11.47)	(0:11.30)		
7	2	PAPASITO	9	67.4	0:07.82	1:16.92 [7]	1:09.10 [4]	0:57.89 [3]	0:46.87 [3]	0:35.52 [3]	0:23.65 [7]	0:35.52	+4
		Justin Stanley		1200m	Overall	(0:07.82)	(0:11.21)	(0:11.02)	(0:11.35)	(0:11.87)	(0:11.54)		
8	7	CYBER JAM	2	66.2	0:08.00	1:18.15 [8]	1:10.15 [6]	0:58.70 [8]	0:47.56 [8]	0:36.20 [8]	0:24.63 [9]	0:36.20	-4
		Chelsea Jokic		1200m	Overall	(0:08.00)	(0:11.45)	(0:11.14)	(0:11.36)	(0:11.57)	(0:11.47)		
9	11	тоники	6	67.1	0:07.90	1:18.33 [9]	1:10.43 [5]	0:59.18 [5]	0:48.08 [6]	0:36.79 [5]	0:25.16 [5]	0:36.79	-1
		Georgina Cartwright		1200m	Overall	(0:07.90)	(0:11.25)	(0:11.10)	(0:11.29)	(0:11.63)	(0:11.77)		

Scratched: Flying Maple (#8), Tahkian Bubbles (#4)

Report Created: Fri 26 July 2024 13:38 GMT+10

Ranking at each section and finishNo data available at this section

NA No data available

[]

(Note: Timing is based on position data)

SCN Saddle cloth number

DNF Did not finish

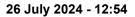
DNT Did not track





Mackay QLD Professional

Race 2: PAYNE PRINT QTIS Three-Year-Old Handicap - 1300m





Track Rating: Good 4, Weather: Fine, Rail Position: True

 Section
 200m
 Last 600m

 Field Times
 0:11.72 (0:11.72)
 0:34.85

Rank	TAB	Horse/Jockey	Barrier	Top Speed [km/h]	Fastest Section		Margin		Distance Travelled [m]
1	3	HANGIN' AROUND	8	66.4	0:07.61	0:11.70 [2]	1:15.94	0:34.65	
		Samantha Collett		1000m	Overall	(0:11.70)			
2	1	BOLD COMIC	5	66.2	0:07.71	0:11.73 [4]	0.38L	0:34.39	+2
		Leah Martyn		1200m	Overall	(0:11.73)			
3	5	THE UNDERGROUND	1	67.0	0:08.00	0:11.97 [1]	1.45L	0:34.71	-2
		Warwick Satherley		1000m	Overall	(0:11.97)			
4	10	MISHANI AVIATOR	4	66.3	0:07.57	0:12.33 [3]	3.86L	0:35.51	-4
		Tahlia Fenlon		1000m	Overall	(0:12.33)			
5	6	CRAICARO	11	67.5	0:08.04	0:12.00 [5]	3.9L	0:34.92	+1
		Adrian Layt		1000m	Overall	(0:12.00)			
6	9	SHEEZALITTLETORQUE	10	66.2	0:08.16	0:12.03 [6]	5.23L	0:34.80	-2
		Sean Cormack		1000m	Overall	(0:12.03)			
7	2	PAPASITO	9	67.4	0:07.82	0:12.11 [7]	5.71L	0:35.52	+4
		Justin Stanley		1200m	Overall	(0:12.11)			
8	7	CYBER JAM	2	66.2	0:08.00	0:13.16 [9]	12.98L	0:36.20	-4
		Chelsea Jokic		1200m	Overall	(0:13.16)			
9	11	тоники	6	67.1	0:07.90	0:13.39 [8]	14.06L	0:36.79	-1
		Georgina Cartwright		1200m	Overall	(0:13.39)			

Scratched: Flying Maple (#8), Tahkian Bubbles (#4)

Report Created: Fri 26 July 2024 13:38 GMT+10

Ranking at each section and finish No data available at this section

NA No data available

[]

SCN Saddle cloth number

DNF Did not finishDNT Did not track

(Note: Timing is based on position data)



Page 2/11



Horse/Jockey Name Final Rank Fastest Section Time (Section) Top Speed [km/h] (Section) Race State Hangin' Around 0:07.61 (Overall) 66.4 (1000m) Finished



Mackay QLD Professional

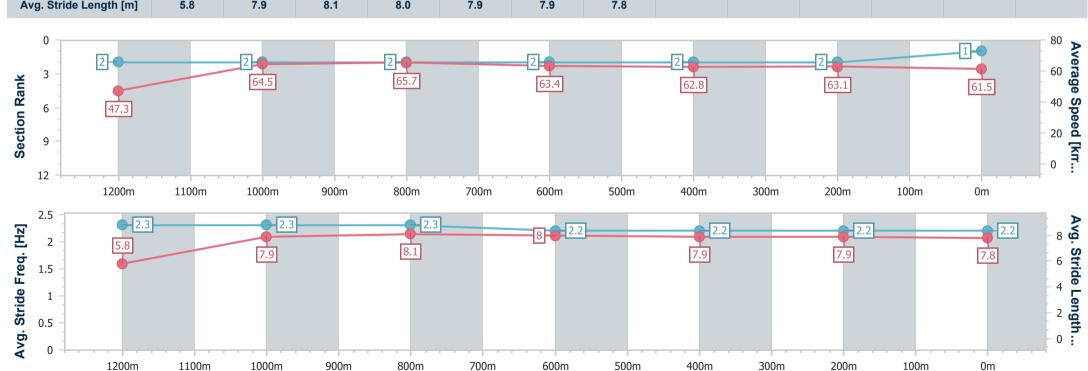
Race 2: PAYNE PRINT QTIS Three-Year-Old Handicap - 1300m



26 July 2024 - 12:54

Track Rating: Good 4, Weather: Fine, Rail Position: True

Section	Overall	1200m	1000m	800m	600m	400m	200m
Section Times	1:15.94 [1] (0:07.61)	1:08.33 [2] (0:11.24)	0:57.09 [2] (0:11.04)	0:46.05 [2] (0:11.40)	0:34.65 [2] (0:11.51)	0:23.14 [2] (0:11.44)	0:11.70 [2] (0:11.70)
Average Speed [km/h]	47.3	64.5	65.7	63.4	62.8	63.1	61.5
Top Speed [km/h]	61.3	66.3	66.4	64.5	63.6	63.8	64.6
Avg. Dist. to Rail [m]	11.6	3.4	1.9	1.2	0.6	2.9	3.7
Avg. Stride Freq. [Hz]	2.3	2.3	2.3	2.2	2.2	2.2	2.2
Avg. Stride Length [m]	5.8	7.9	8.1	8.0	7.9	7.9	7.8



Report Created: Fri 26 July 2024 13:38 GMT+10

[] Ranking at each section and finish

No data available at this section

NA No data available

-0----



Page 3/11



Horse/Jockey Name Final Rank 2 Fastest Section Time (Section) Top Speed [km/h] (Section) Race State Bold Comic 2 66.2 (1200m) Finished



Mackay QLD Professional

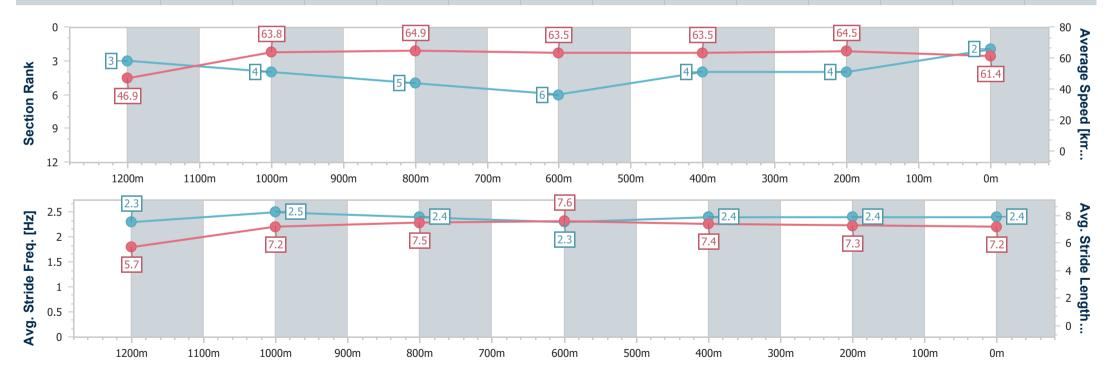
Race 2: PAYNE PRINT QTIS Three-Year-Old Handicap - 1300m



26 July 2024 - 12:54

Track Rating: Good 4, Weather: Fine, Rail Position: True

Section	Overall	1200m	1000m	800m	600m	400m	200m
Section Times	1:16.01 [2] (0:07.71)	1:08.30 [3] (0:11.33)	0:56.97 [4] (0:11.17)	0:45.80 [5] (0:11.41)	0:34.39 [6] (0:11.45)	0:22.94 [4] (0:11.21)	0:11.73 [4] (0:11.73)
Average Speed [km/h]	46.9	63.8	64.9	63.5	63.5	64.5	61.4
Top Speed [km/h]	60.5	66.2	65.9	66.0	65.0	66.0	65.4
Avg. Dist. to Rail [m]	10.2	3.3	2.5	1.8	1.0	4.7	5.6
Avg. Stride Freq. [Hz]	2.3	2.5	2.4	2.3	2.4	2.4	2.4
Avg. Stride Length [m]	5.7	7.2	7.5	7.6	7.4	7.3	7.2



Report Created: Fri 26 July 2024 13:38 GMT+10

[] Ranking at each section and finish

-:--- No data available at this section

NA No data available



Page 4/11



Horse/Jockey Name The Underground Final Rank 3 Fastest Section Time (Section) Top Speed [km/h] (Section) 67.0 (1000m) Race State Finished



Mackay QLD Professional

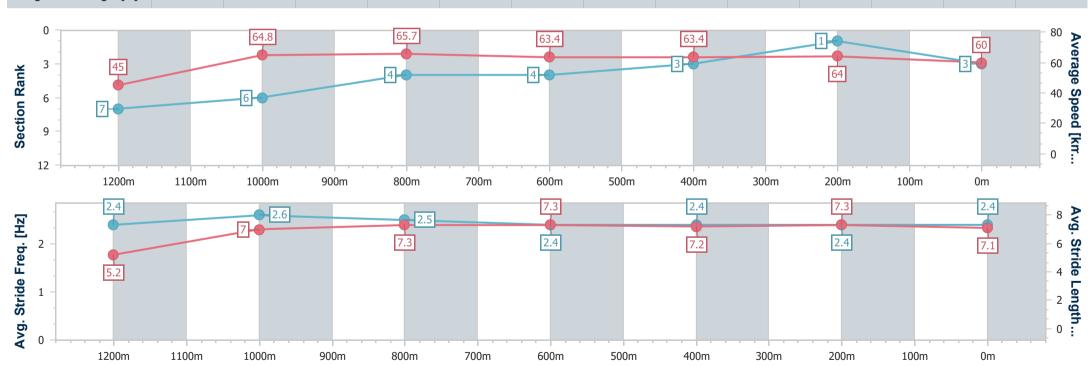
Race 2: PAYNE PRINT QTIS Three-Year-Old Handicap - 1300m



26 July 2024 - 12:54

Track Rating: Good 4, Weather: Fine, Rail Position: True

Section	Overall	1200m	1000m	800m	600m	400m	200m	
Section Times	1:16.19 [3] (0:08.00)	1:08.19 [7] (0:11.16)	0:57.03 [6] (0:10.98)	0:46.05 [4] (0:11.34)	0:34.71 [4] (0:11.41)	0:23.30 [3] (0:11.33)	0:11.97 [1] (0:11.97)	
Average Speed [km/h]	45.0	64.8	65.7	63.4	63.4	64.0	60.0	
Top Speed [km/h]	62.6	66.0	67.0	65.2	65.4	65.0	63.0	
Avg. Dist. to Rail [m]	6.5	1.5	1.1	0.8	1.0	3.0	3.1	
Avg. Stride Freq. [Hz]	2.4	2.6	2.5	2.4	2.4	2.4	2.4	
Avg. Stride Length [m]	5.2	7.0	7.3	7.3	7.2	7.3	7.1	



Report Created: Fri 26 July 2024 13:38 GMT+10

[] Ranking at each section and finish

-:--- No data available at this section

NA No data available



Page 5/11



Horse/Jockey Name Mishani Aviator Final Rank 4 Fastest Section Time (Section) 0:07.57 (Overall) Top Speed [km/h] (Section) 66.3 (1000m) Race State Finished



Mackay QLD Professional

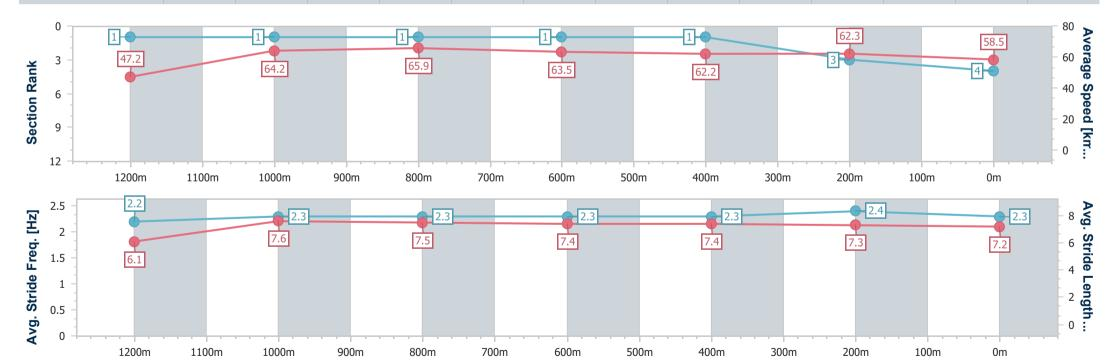
Race 2: PAYNE PRINT QTIS Three-Year-Old Handicap - 1300m



26 July 2024 - 12:54

Track Rating: Good 4, Weather: Fine, Rail Position: True

Section	Overall	1200m	1000m	800m	600m	400m	200m	
Section Times	1:16.60 [4] (0:07.57)	1:09.03 [1] (0:11.21)	0:57.82 [1] (0:10.97)	0:46.85 [1] (0:11.34)	0:35.51 [1] (0:11.62)	0:23.89 [1] (0:11.56)	0:12.33 [3] (0:12.33)	
Average Speed [km/h]	47.2	64.2	65.9	63.5	62.2	62.3	58.5	
Top Speed [km/h]	61.3	66.2	66.3	65.4	62.8	62.9	62.4	
Avg. Dist. to Rail [m]	8.4	1.5	0.9	0.6	0.5	1.7	1.8	
Avg. Stride Freq. [Hz]	2.2	2.3	2.3	2.3	2.3	2.4	2.3	
Avg. Stride Length [m]	6.1	7.6	7.5	7.4	7.4	7.3	7.2	



Report Created: Fri 26 July 2024 13:38 GMT+10

[] Ranking at each section and finish

-:--- No data available at this section

NA No data available



Page 6/11



Horse/Jockey Name	Craicaro
Final Rank	5
Fastest Section Time (Section)	0:08.04 (Overall)
Top Speed [km/h] (Section)	67.5 (1000m)
Race State	Finished



Mackay QLD Professional

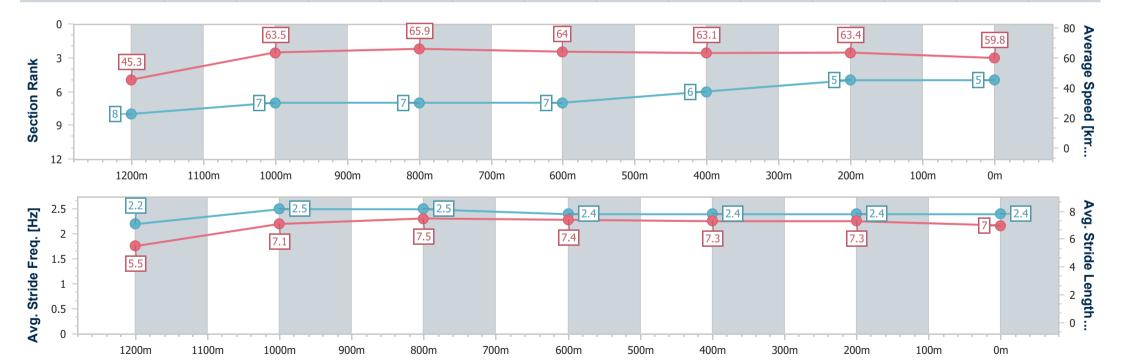
Race 2: PAYNE PRINT QTIS Three-Year-Old Handicap - 1300m



26 July 2024 - 12:54

Track Rating: Good 4, Weather: Fine, Rail Position: True

Section	Overall	1200m	1000m	800m	600m	400m	200m
Section Times	1:16.61 [5] (0:08.04)	1:08.57 [8] (0:11.39)	0:57.18 [7] (0:11.01)	0:46.17 [7] (0:11.25)	0:34.92 [7] (0:11.53)	0:23.39 [6] (0:11.39)	0:12.00 [5] (0:12.00)
Average Speed [km/h]	45.3	63.5	65.9	64.0	63.1	63.4	59.8
Top Speed [km/h]	59.9	66.4	67.5	67.0	65.1	64.3	63.6
Avg. Dist. to Rail [m]	14.4	3.0	2.3	1.5	0.9	2.2	2.6
Avg. Stride Freq. [Hz]	2.2	2.5	2.5	2.4	2.4	2.4	2.4
Avg. Stride Length [m]	5.5	7.1	7.5	7.4	7.3	7.3	7.0



Report Created: Fri 26 July 2024 13:38 GMT+10

[] Ranking at each section and finish

-:--- No data available at this section **NA** No data available





Horse/Jockey Name Final Rank Fastest Section Time (Section) Top Speed [km/h] (Section) Race State Sheezalittletorque 6 0:08.16 (Overall) Finished



Mackay QLD Professional

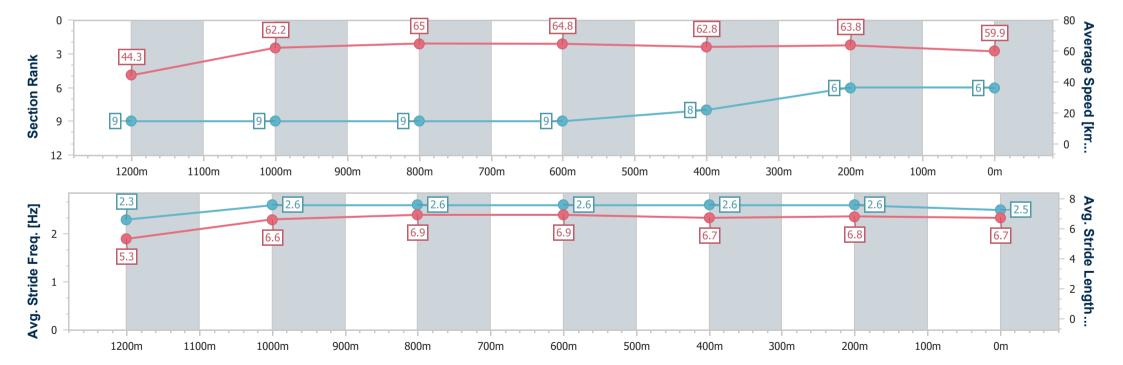
Race 2: PAYNE PRINT QTIS Three-Year-Old Handicap - 1300m



26 July 2024 - 12:54

Track Rating: Good 4, Weather: Fine, Rail Position: True

Section	Overall	1200m	1000m	800m	600m	400m	200m	
Section Times	1:16.83 [6] (0:08.16)	1:08.67 [9] (0:11.59)	0:57.08 [9] (0:11.11)	0:45.97 [9] (0:11.17)	0:34.80 [9] (0:11.47)	0:23.33 [8] (0:11.30)	0:12.03 [6] (0:12.03)	
Average Speed [km/h]	44.3	62.2	65.0	64.8	62.8	63.8	59.9	
Top Speed [km/h]	58.9	65.1	66.2	66.0	65.3	65.4	62.5	
Avg. Dist. to Rail [m]	13.1	2.2	0.7	1.8	0.3	1.7	1.4	
Avg. Stride Freq. [Hz]	2.3	2.6	2.6	2.6	2.6	2.6	2.5	
Avg. Stride Length [m]	5.3	6.6	6.9	6.9	6.7	6.8	6.7	



Report Created: Fri 26 July 2024 13:38 GMT+10

[] Ranking at each section and finish

-:--.- No data available at this section

NA No data available



Page 8/11



Horse/Jockey Name Papasito Final Rank 7 Fastest Section Time (Section) 0:07.82 (Overall) Top Speed [km/h] (Section) 67.4 (1200m) Race State Finished



Mackay QLD Professional

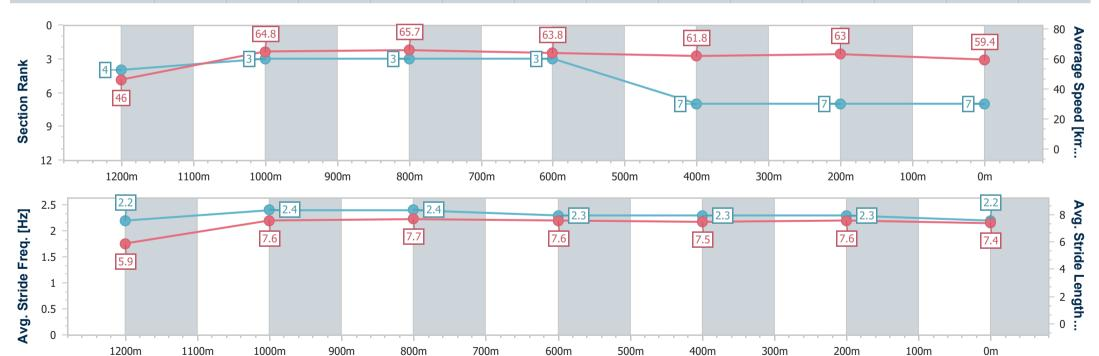
Race 2: PAYNE PRINT QTIS Three-Year-Old Handicap - 1300m



26 July 2024 - 12:54

Track Rating: Good 4, Weather: Fine, Rail Position: True

Section	Overall	1200m	1000m	800m	600m	400m	200m
Section Times	1:16.92 [7] (0:07.82)	1:09.10 [4] (0:11.21)	0:57.89 [3] (0:11.02)	0:46.87 [3] (0:11.35)	0:35.52 [3] (0:11.87)	0:23.65 [7] (0:11.54)	0:12.11 [7] (0:12.11)
Average Speed [km/h]	46.0	64.8	65.7	63.8	61.8	63.0	59.4
Top Speed [km/h]	61.2	67.4	67.1	65.7	62.6	64.2	61.6
Avg. Dist. to Rail [m]	12.9	4.6	2.0	0.8	2.7	4.9	6.7
Avg. Stride Freq. [Hz]	2.2	2.4	2.4	2.3	2.3	2.3	2.2
Avg. Stride Length [m]	5.9	7.6	7.7	7.6	7.5	7.6	7.4



Report Created: Fri 26 July 2024 13:38 GMT+10

[] Ranking at each section and finish

-:--.- No data available at this section

NA No data available





Horse/Jockey Name Final Rank Fastest Section Time (Section) Top Speed [km/h] (Section) Race State Cyber Jam 8 0:08.00 (Overall) 66.2 (1200m) Finished



Mackay QLD Professional

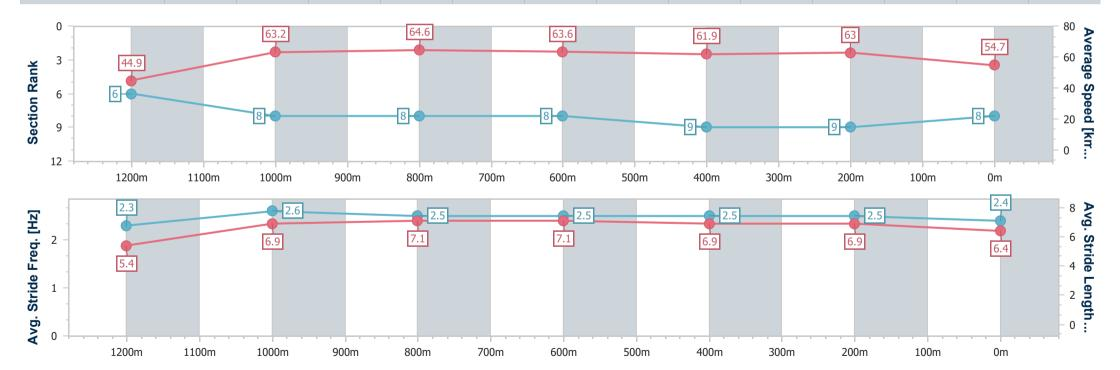
Race 2: PAYNE PRINT QTIS Three-Year-Old Handicap - 1300m



26 July 2024 - 12:54

Track Rating: Good 4, Weather: Fine, Rail Position: True

Section	Overall	1200m	1000m	800m	600m	400m	200m	
Section Times	1:18.15 [8] (0:08.00)	1:10.15 [6] (0:11.45)	0:58.70 [8] (0:11.14)	0:47.56 [8] (0:11.36)	0:36.20 [8] (0:11.57)	0:24.63 [9] (0:11.47)	0:13.16 [9] (0:13.16)	
Average Speed [km/h]	44.9	63.2	64.6	63.6	61.9	63.0	54.7	
Top Speed [km/h]	58.6	66.2	66.2	65.5	64.9	65.3	60.5	
Avg. Dist. to Rail [m]	7.8	1.2	0.2	0.8	0.4	1.1	1.6	
Avg. Stride Freq. [Hz]	2.3	2.6	2.5	2.5	2.5	2.5	2.4	
Avg. Stride Length [m]	5.4	6.9	7.1	7.1	6.9	6.9	6.4	



Report Created: Fri 26 July 2024 13:38 GMT+10

[] Ranking at each section and finish

No data available at this section

NA No data available

-0----



Page 10/11



Horse/Jockey Name Final Rank 9 Fastest Section Time (Section) Top Speed [km/h] (Section) Race State Tohuku 9 67.1 (1200m) Finished



Mackay QLD Professional

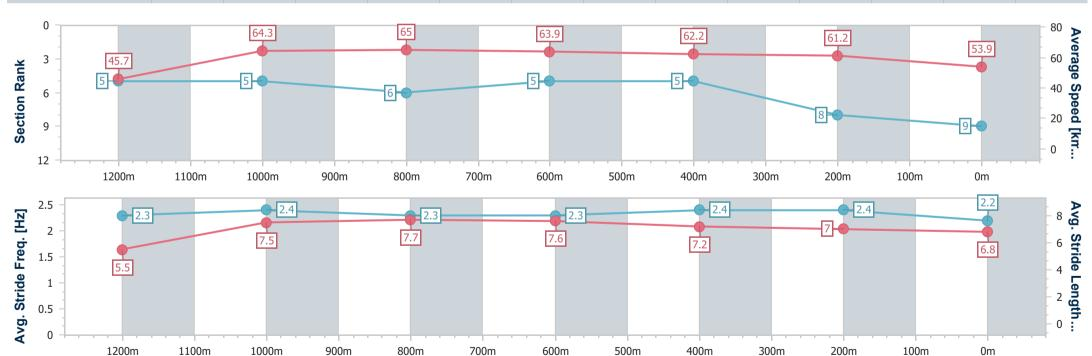
Race 2: PAYNE PRINT QTIS Three-Year-Old Handicap - 1300m



26 July 2024 - 12:54

Track Rating: Good 4, Weather: Fine, Rail Position: True

Section	Overall	1200m	1000m	800m	600m	400m	200m	
Section Times	1:18.33 [9] (0:07.90)	1:10.43 [5] (0:11.25)	0:59.18 [5] (0:11.10)	0:48.08 [6] (0:11.29)	0:36.79 [5] (0:11.63)	0:25.16 [5] (0:11.77)	0:13.39 [8] (0:13.39)	
Average Speed [km/h]	45.7	64.3	65.0	63.9	62.2	61.2	53.9	
Top Speed [km/h]	62.5	67.1	65.8	65.5	64.0	63.3	58.4	
Avg. Dist. to Rail [m]	9.9	2.5	1.1	0.6	0.8	1.2	2.3	
Avg. Stride Freq. [Hz]	2.3	2.4	2.3	2.3	2.4	2.4	2.2	
Avg. Stride Length [m]	5.5	7.5	7.7	7.6	7.2	7.0	6.8	



Report Created: Fri 26 July 2024 13:38 GMT+10

[] Ranking at each section and finish

-:--- No data available at this section

NA No data available



Page 11/11