

# Race 2: MCCAIN SURECRISP - THEY'RE SUPER CRISPY QTIS Two-Year-Old Maiden Handicap - 1050m



27 July 2024 - 13:30

Track Rating: Synthetic, Weather: Fine, Rail Position: True

Rank   TAB   Horse/Jockey   Barrier   Top Speed   Fastest   Km/h   Section   Travelled [r   1 3   MR BUBBALUSKI   5   70.6   0.05.21   1.01.26 [1]   0.56.05 [7]   0.45.30 [5]   0.34.84 [4]   0.23.87 [4]   0.12.25 [1]   1.01.26   0.34.84   1   0.12.25 [1]   1.01.26   0.34.84   1   0.05.25	Section Field		5				Overall 1:01.26 (0:04.89)	1000m 0:56.37 (0:10.55)	800m 0:45.82 (0:10.43)	600m 0:35.39 (0:11.11)	400m 0:24.28 (0:12.03)	200m 0:12.25 (0:12.25)		Last 600m 0:35.39	
Micheal Hellyer   800m   Overall   (0:05.21)   (0:10.75)   (0:10.48)   (0:10.97)   (0:11.62)   (0:11.25)	Rank	TAE	3 Horse/Jockey	Barrier									Margin		Distance Travelled [m]
2 2 HEADLINE LEGEND 4 69.6 0:05.33 1:01.35 [2] 0:56.02 [9] 0.45.03 [7] 0:23.46 [7] 0:11.93 [7] 0.5L 0:34.50 -1 Paul Hammersley 800m Overall (0:05.33) (0:10.99) (0:10.53) (0:11.04) (0.11.53) (0:11.94) (0:11.94) (0:11.94) (0:11.95) (0:11.	1	3	MR BUBBALUSKI	5	70.6	0:05.21	1:01.26 [1]	0:56.05 [7]	0:45.30 [5]	0:34.84 [4]	0:23.87 [4]	0:12.25 [1]	1:01.26	0:34.84	
Paul Hammersley 800m Overall (0:05.33) (0:10.99) (0:10.53) (0:11.04) (0:11.53) (0:11.93)  3 6 AIMA SUN 3 70.2 0:05.02 1:01.47 [3] 0:56.45 [4] 0:45.54 [4] 0:35.00 [5] 0:23.96 [5] 0:12.25 [4] 1.3L 0:35.00 +0  Nozi Tomizawa 800m Overall (0:05.02) (0:10.91) (0:10.54) (0:11.04) (0:11.71) (0:12.25)  4 1 TELL NO GOSSIP 2 69.3 0:05.17 1:01.51 [4] 0:56.34 [6] 0:45.47 [6] 0:34.87 [6] 0:23.72 [6] 0:12.17 [6] 1.5L 0:34.87 -5  Kirk Matheson 800m Overall (0:05.17) (0:10.87) (0:10.80) (0:11.15) (0:11.55) (0:12.17)  5 7 BLIND DESIRE 1 68.6 0:05.13 1:01.73 [5] 0:56.60 [5] 0:45.39 [8] 0:34.84 [8] 0:23.83 [8] 0:12.30 [8] 2.8L 0:34.84 -6  Michael Cahill 800m Overall (0:05.13) (0:11.21) (0:10.55) (0:11.01) (0:11.53) (0:12.30)  6 9 POINT TWO 6 71.0 0:04.89 1:01.93 [6] 0:57.04 [1] 0:46.40 [2] 0:35.99 [2] 0:24.90 [2] 0:12.91 [2] 3.8L 0:35.99 -4  Wanderson D'Avila 800m Overall (0:04.97) (0:10.64) (0:10.73) (0:10.60) (0:11.09) (0:11.09) (0:13.24)  8 12 MERRON DARCY 11 69.0 0:05.26 1:02.67 [8] 0:57.41 [8] 0:46.06 [9] 0:35.53 [9] 0:24.43 [9] 0:12.67 [9] 7.8L 0:35.53 +1  Madeleine Wishart 800m Overall (0:05.26) (0:11.35) (0:10.53) (0:11.10) (0:11.76) (0:12.67)			Micheal Hellyer		800m	Overall	(0:05.21)	(0:10.75)	(0:10.46)	(0:10.97)	(0:11.62)	(0:12.25)			
3 6 AIMA SUN 3 70.2 0:05.02 1:01.47 [3] 0:56.45 [4] 0:45.54 [4] 0:35.00 [5] 0:23.96 [5] 0:12.25 [4] 1.3L 0:35.00 +0 Nozi Tomizawa 800m Overall (0:05.02) (0:10.91) (0:10.91) (0:10.54) (0:11.04) (0:11.71) (0:12.25)  4 1 TELL NO GOSSIP 2 69.3 0:05.17 1:01.51 [4] 0:56.34 [6] 0:45.47 [6] 0:34.87 [6] 0:23.72 [6] 0:12.17 [6] 1.5L 0:34.87 -5 Kirk Matheson 800m Overall (0:05.17) (0:10.87) (0:10.80) (0:11.15) (0:11.55) (0:12.17)  5 7 BLIND DESIRE 1 68.6 0:05.13 1:01.73 [5] 0:56.80 [5] 0:45.39 [8] 0:34.84 [8] 0:23.83 [8] 0:12.30 [8] 2.8L 0:34.84 -6 Michael Cahill 800m Overall (0:05.13) (0:11.21) (0:10.55) (0:11.01) (0:11.53) (0:12.30)  6 9 POINT TWO 6 71.0 0:04.89 1:01.93 [6] 0:57.04 [1] 0:46.40 [2] 0:35.99 [2] 0:24.90 [2] 0:12.91 [2] 3.8L 0:35.99 -4 Wanderson D'Avila 800m Overall (0:04.97) (0:10.64) (0:10.73) (0:10.60) (0:11.09) (0:11.99) (0:12.91)  7 5 SOWILO SIREN 10 70.0 0:04.97 1:02.47 [7] 0:57.50 [3] 0:46.77 [3] 0:36.17 [3] 0:25.14 [3] 0:13.24 [5] 6.8L 0:36.17 -4 Adin Thompson 1000m Overall (0:04.97) (0:10.73) (0:10.60) (0:11.03) (0:11.09) (0:13.24)  8 12 MERRON DARCY 11 69.0 0:05.26 1:02.67 [8] 0:57.41 [8] 0:46.06 [9] 0:35.53 [9] 0:24.43 [9] 0:12.67 [9] 7.8L 0:35.53 +1 Madeleine Wishart 800m Overall (0:05.28) (0:11.35) (0:10.53) (0:11.10) (0:11.76) (0:12.67)	2	2	HEADLINE LEGEND	4	69.6	0:05.33	1:01.35 [2]	0:56.02 [9]	0:45.03 [7]	0:34.50 [7]	0:23.46 [7]	0:11.93 [7]	0.5L	0:34.50	-1
Nozi Tomizawa   800m   Overall   (0:05.02)   (0:10.91)   (0:10.54)   (0:11.04)   (0:11.71)   (0:12.25)			Paul Hammersley		800m	Overall	(0:05.33)	(0:10.99)	(0:10.53)	(0:11.04)	(0:11.53)	(0:11.93)			
4         1         TELL NO GOSSIP Kirk Matheson         2         69.3         0:05.17         1:01.51 [4]         0:56.34 [6]         0:45.47 [6]         0:34.87 [6]         0:23.72 [6]         0:12.17 [6]         1.5L         0:34.87         -5           Kirk Matheson         800m         Overall         (0:05.17)         (0:10.87)         (0:10.60)         (0:11.15)         (0:11.55)         (0:12.17)         0:34.87         -5           5         7         BLIND DESIRE         1         68.6         0:05.13         1:01.73 [5]         0:56.60 [5]         0:45.39 [8]         0:34.84 [8]         0:23.83 [8]         0:12.30 [8]         2.8L         0:34.84         -6           Michael Cahill         800m         Overall         (0:05.13)         (0:11.21)         (0:10.55)         (0:11.03)         (0:12.30 [8]         2.8L         0:34.84         -6           Michael Cahill         800m         Overall         (0:05.13)         (0:11.21)         (0:10.55)         (0:11.01)         (0:12.30 [8]         2.8L         0:34.84         -6           Wanderson D'Avila         6         71.0         0:04.89         1:01.93 [6]         0:57.04 [1]         0:46.40 [2]         0:35.99 [2]         0:24.90 [2]         0:12.91 [2]         3.8L         0:35.99	3	6	AIMA SUN	3	70.2	0:05.02	1:01.47 [3]	0:56.45 [4]	0:45.54 [4]	0:35.00 [5]	0:23.96 [5]	0:12.25 [4]	1.3L	0:35.00	+0
Kirk Matheson   800m   Overall   (0:05.17)   (0:10.87)   (0:10.60)   (0:11.15)   (0:11.55)   (0:12.17)			Nozi Tomizawa		800m	Overall	(0:05.02)	(0:10.91)	(0:10.54)	(0:11.04)	(0:11.71)	(0:12.25)			
5         7         BLIND DESIRE         1         68.6         0:05.13         1:01.73 [5]         0:56.60 [5]         0:45.39 [8]         0:34.84 [8]         0:23.83 [8]         0:12.30 [8]         2.8L         0:34.84         -6           Michael Cahill         800m         Overall         (0:05.13)         (0:11.21)         (0:10.55)         (0:11.01)         (0:11.53)         (0:12.30)           6         9 POINT TWO         6         71.0         0:04.89         1:01.93 [6]         0:57.04 [1]         0:46.40 [2]         0:35.99 [2]         0:24.90 [2]         0:12.91 [2]         3.8L         0:35.99         -4           Wanderson D'Avila         800m         Overall         (0:04.89)         (0:10.64)         (0:10.41)         (0:11.09)         (0:11.99)         (0:12.91)         3.8L         0:35.99         -4           7         5 SOWILO SIREN         10         70.0         0:04.97         1:02.47 [7]         0:57.50 [3]         0:46.77 [3]         0:36.17 [3]         0:25.14 [3]         0:13.24 [5]         6.8L         0:36.17         -4           Adin Thompson         1000m         Overall         (0:04.97)         (0:10.73)         (0:10.60)         (0:11.03)         (0:11.90)         (0:13.24)           8         12 MERRO	4	1	TELL NO GOSSIP	2	69.3	0:05.17	1:01.51 [4]	0:56.34 [6]	0:45.47 [6]	0:34.87 [6]	0:23.72 [6]	0:12.17 [6]	1.5L	0:34.87	-5
Michael Cahill         800m         Overall         (0:5.13)         (0:11.21)         (0:10.55)         (0:11.01)         (0:12.30)           6         9 POINT TWO Wanderson D'Avila         6         71.0         0:04.89         1:01.93 [6]         0:57.04 [1]         0:46.40 [2]         0:35.99 [2]         0:24.90 [2]         0:12.91 [2]         3.8L         0:35.99         -4           Wanderson D'Avila         800m         Overall         (0:04.89)         (0:10.64)         (0:10.41)         (0:11.09)         (0:11.99)         (0:12.91)           7         5 SOWILO SIREN         10         70.0         0:04.97         1:02.47 [7]         0:57.50 [3]         0:46.77 [3]         0:36.17 [3]         0:25.14 [3]         0:13.24 [5]         6.8L         0:36.17         -4           Adin Thompson         1000m         Overall         (0:04.97)         (0:10.73)         (0:10.60)         (0:11.03)         (0:11.90)         (0:13.24)           8         12 MERRON DARCY         11         69.0         0:05.26         1:02.67 [8]         0:57.41 [8]         0:46.06 [9]         0:35.53 [9]         0:24.43 [9]         0:12.67 [9]         7.8L         0:35.53         +1           Madeleine Wishart         800m         Overall         (0:05.26)         (0:11.35)<			Kirk Matheson		800m	Overall	(0:05.17)	(0:10.87)	(0:10.60)	(0:11.15)	(0:11.55)	(0:12.17)			
6 9 POINT TWO 6 71.0 0:04.89 1:01.93 [6] 0:57.04 [1] 0:46.40 [2] 0:35.99 [2] 0:24.90 [2] 0:12.91 [2] 3.8L 0:35.99 -4  Wanderson D'Avila 800m Overall (0:04.89) (0:10.64) (0:10.41) (0:11.09) (0:11.09) (0:12.91)  7 5 SOWILO SIREN 10 70.0 0:04.97 1:02.47 [7] 0:57.50 [3] 0:46.77 [3] 0:36.17 [3] 0:25.14 [3] 0:13.24 [5] 6.8L 0:36.17 -4  Adin Thompson 1000m Overall (0:04.97) (0:10.73) (0:10.60) (0:11.03) (0:11.90) (0:13.24)  8 12 MERRON DARCY 11 69.0 0:05.26 1:02.67 [8] 0:57.41 [8] 0:46.06 [9] 0:35.53 [9] 0:24.43 [9] 0:12.67 [9] 7.8L 0:35.53 +1  Madeleine Wishart 800m Overall (0:05.26) (0:11.35) (0:10.53) (0:11.10) (0:11.76) (0:12.67)  9 4 UPTURN 9 71.7 0:04.89 1:03.18 [9] 0:58.29 [2] 0:47.74 [1] 0:37.31 [1] 0:26.20 [1] 0:13.99 [3] 10.8L 0:37.31 -2	5	7	BLIND DESIRE	1	68.6	0:05.13	1:01.73 [5]	0:56.60 [5]	0:45.39 [8]	0:34.84 [8]	0:23.83 [8]	0:12.30 [8]	2.8L	0:34.84	-6
Wanderson D'Avila         800m         Overall         (0:04.89)         (0:10.64)         (0:11.09)         (0:11.09)         (0:11.99)         (0:12.91)           7         5         SOWILO SIREN         10         70.0         0:04.97         1:02.47 [7]         0:57.50 [3]         0:36.17 [3]         0:25.14 [3]         0:13.24 [5]         6.8L         0:36.17         -4           Adin Thompson         1000m         Overall         (0:04.97)         (0:10.73)         (0:10.60)         (0:11.03)         (0:11.90)         (0:13.24)           8         12         MERRON DARCY         11         69.0         0:05.26         1:02.67 [8]         0:57.41 [8]         0:46.06 [9]         0:35.53 [9]         0:24.43 [9]         0:12.67 [9]         7.8L         0:35.53         +1           Madeleine Wishart         800m         Overall         (0:05.26)         (0:11.35)         (0:10.53)         (0:11.10)         (0:11.76)         (0:12.67)           9         4         UPTURN         9         71.7         0:04.89         1:03.18 [9]         0:58.29 [2]         0:47.74 [1]         0:37.31 [1]         0:26.20 [1]         0:13.99 [3]         10.8L         0:37.31         -2			Michael Cahill		800m	Overall	(0:05.13)	(0:11.21)	(0:10.55)	(0:11.01)	(0:11.53)	(0:12.30)			
7 5 SOWILO SIREN 10 70.0 0:04.97 1:02.47 [7] 0:57.50 [3] 0:46.77 [3] 0:36.17 [3] 0:25.14 [3] 0:13.24 [5] 6.8L 0:36.17 -4  Adin Thompson 1000m Overall (0:04.97) (0:10.73) (0:10.60) (0:11.03) (0:11.90) (0:13.24)  8 12 MERRON DARCY 11 69.0 0:05.26 1:02.67 [8] 0:57.41 [8] 0:46.06 [9] 0:35.53 [9] 0:24.43 [9] 0:12.67 [9] 7.8L 0:35.53 +1  Madeleine Wishart 800m Overall (0:05.26) (0:11.35) (0:10.53) (0:11.10) (0:11.76) (0:12.67)  9 4 UPTURN 9 71.7 0:04.89 1:03.18 [9] 0:58.29 [2] 0:47.74 [1] 0:37.31 [1] 0:26.20 [1] 0:13.99 [3] 10.8L 0:37.31 -2	6	9	POINT TWO	6	71.0	0:04.89	1:01.93 [6]	0:57.04 [1]	0:46.40 [2]	0:35.99 [2]	0:24.90 [2]	0:12.91 [2]	3.8L	0:35.99	-4
Adin Thompson 1000m Overall (0:04.97) (0:10.73) (0:10.60) (0:11.03) (0:11.90) (0:13.24)  8 12 MERRON DARCY 11 69.0 0:05.26 1:02.67 [8] 0:57.41 [8] 0:46.06 [9] 0:35.53 [9] 0:24.43 [9] 0:12.67 [9] 7.8L 0:35.53 +1  Madeleine Wishart 800m Overall (0:05.26) (0:11.35) (0:10.53) (0:11.10) (0:11.76) (0:12.67)  9 4 UPTURN 9 71.7 0:04.89 1:03.18 [9] 0:58.29 [2] 0:47.74 [1] 0:37.31 [1] 0:26.20 [1] 0:13.99 [3] 10.8L 0:37.31 -2			Wanderson D'Avila		800m	Overall	(0:04.89)	(0:10.64)	(0:10.41)	(0:11.09)	(0:11.99)	(0:12.91)			
8 12 MERRON DARCY 11 69.0 0:05.26 1:02.67 [8] 0:57.41 [8] 0:46.06 [9] 0:35.53 [9] 0:24.43 [9] 0:12.67 [9] 7.8L 0:35.53 +1  Madeleine Wishart 800m Overall (0:05.26) (0:11.35) (0:10.53) (0:11.10) (0:11.76) (0:12.67)  9 4 UPTURN 9 71.7 0:04.89 1:03.18 [9] 0:58.29 [2] 0:47.74 [1] 0:37.31 [1] 0:26.20 [1] 0:13.99 [3] 10.8L 0:37.31 -2	7	5	SOWILO SIREN	10	70.0	0:04.97	1:02.47 [7]	0:57.50 [3]	0:46.77 [3]	0:36.17 [3]	0:25.14 [3]	0:13.24 [5]	6.8L	0:36.17	-4
Madeleine Wishart 800m Overall (0:05.26) (0:11.35) (0:10.53) (0:11.10) (0:11.76) (0:12.67)  9 4 UPTURN 9 71.7 0:04.89 1:03.18 [9] 0:58.29 [2] 0:47.74 [1] 0:37.31 [1] 0:26.20 [1] 0:13.99 [3] 10.8L 0:37.31 -2			Adin Thompson		1000m	Overall	(0:04.97)	(0:10.73)	(0:10.60)	(0:11.03)	(0:11.90)	(0:13.24)			
9 4 UPTURN 9 71.7 0:04.89 1:03.18 [9] 0:58.29 [2] 0:47.74 [1] 0:37.31 [1] 0:26.20 [1] 0:13.99 [3] 10.8L 0:37.31 -2	8	12	MERRON DARCY	11	69.0	0:05.26	1:02.67 [8]	0:57.41 [8]	0:46.06 [9]	0:35.53 [9]	0:24.43 [9]	0:12.67 [9]	7.8L	0:35.53	+1
			Madeleine Wishart		800m	Overall	(0:05.26)	(0:11.35)	(0:10.53)	(0:11.10)	(0:11.76)	(0:12.67)			
Jace McMurray 1000m Overall (0:04.89) (0:10.55) (0:10.43) (0:11.11) (0:12.21) (0:13.99)	9	4	UPTURN	9	71.7	0:04.89	1:03.18 [9]	0:58.29 [2]	0:47.74 [1]	0:37.31 [1]	0:26.20 [1]	0:13.99 [3]	10.8L	0:37.31	-2
			Jace McMurray		1000m	Overall	(0:04.89)	(0:10.55)	(0:10.43)	(0:11.11)	(0:12.21)	(0:13.99)			

Scratched: Trevatt Court (#11), Good Girl Polly (#8), Ready To Schipp (#10)

Report Created: Sat 27 July 2024 14:00 GMT+10 (Note: Timing is based on position data)

[] Ranking at each section and finish .:-..- No data available at this section

No data available

NA

SCN Saddle cloth number
DNF Did not finish
DNT Did not track





Horse/Jockey Name	Mr Bubbaluski
Final Rank	1
Fastest Section Time (Section)	0:05.21 (Overall)
Top Speed [km/h] (Section)	70.6 (800m)
Race State	Finished



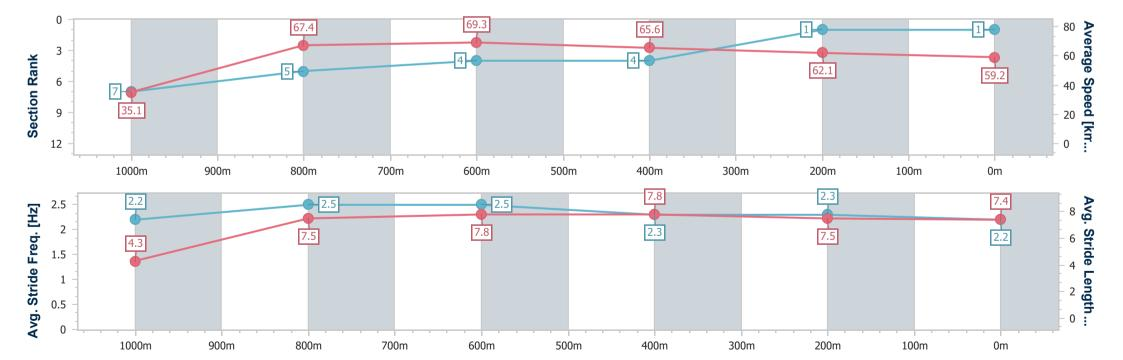
Race 2: MCCAIN SURECRISP - THEY'RE SUPER CRISPY QTIS AQUIS PARK Two-Year-Old Maiden Handicap - 1050m



27 July 2024 - 13:30

Track Rating: Synthetic, Weather: Fine, Rail Position: True

Section	Overall	1000m	800m	600m	400m	200m
Section Times	1:01.26 [1] (0:05.21)	0:56.05 [7] (0:10.75)	0:45.30 [5] (0:10.46)	0:34.84 [4] (0:10.97)	0:23.87 [4] (0:11.62)	0:12.25 [1] (0:12.25)
Average Speed [km/h]	35.1	67.4	69.3	65.6	62.1	59.2
Top Speed [km/h]	57.4	69.9	70.6	68.0	63.6	61.3
Avg. Dist. to Rail [m]	3.7	2.1	1.5	0.3	2.2	3.7
Avg. Stride Freq. [Hz]	2.2	2.5	2.5	2.3	2.3	2.2
Avg. Stride Length [m]	4.3	7.5	7.8	7.8	7.5	7.4



Report Created: Sat 27 July 2024 14:00 GMT+10

Ranking at each section and finish []

No data available at this section -0----

NA No data available



Page 2/10



Horse/Jockey Name	Headline Legend
Final Rank	2
Fastest Section Time (Section)	0:05.33 (Overall)
Top Speed [km/h] (Section)	69.6 (800m)
Race State	Finished



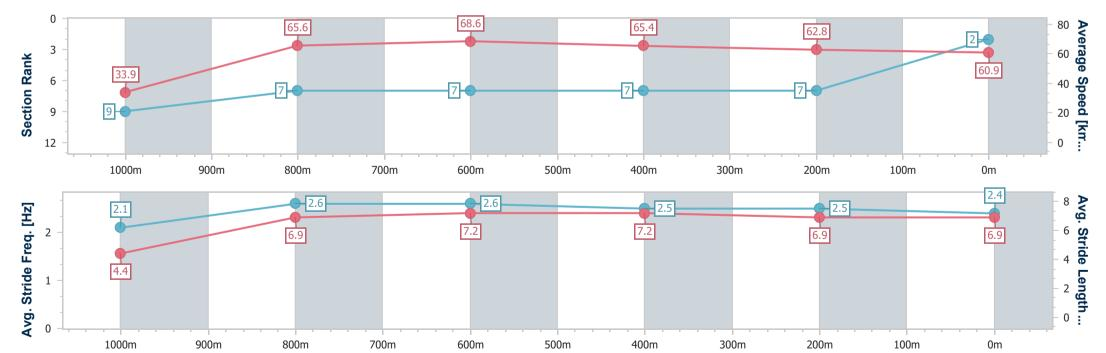
Race 2: MCCAIN SURECRISP - THEY'RE SUPER CRISPY QTIS AQUIS PARK Two-Year-Old Maiden Handicap - 1050m



27 July 2024 - 13:30

Track Rating: Synthetic, Weather: Fine, Rail Position: True

Section	Overall	1000m	800m	600m	400m	200m				
Section Times	1:01.35 [2] (0:05.33)	0:56.02 [9] (0:10.99)	0:45.03 [7] (0:10.53)	0:34.50 [7] (0:11.04)	0:23.46 [7] (0:11.53)	0:11.93 [7] (0:11.93)				
Average Speed [km/h]	33.9	65.6	68.6	65.4	62.8	60.9				
Top Speed [km/h]	57.1	69.0	69.6	69.3	63.6	63.0				
Avg. Dist. to Rail [m]	3.2	0.9	0.5	0.7	5.7	8.1				
Avg. Stride Freq. [Hz]	2.1	2.6	2.6	2.5	2.5	2.4				
Avg. Stride Length [m]	4.4	6.9	7.2	7.2	6.9	6.9				



Report Created: Sat 27 July 2024 14:00 GMT+10

Ranking at each section and finish []

No data available at this section -:----No data available NA



Page 3/10



Horse/Jockey Name	Aima Sun
Final Rank	3
Fastest Section Time (Section)	0:05.02 (Overall)
Top Speed [km/h] (Section)	70.2 (800m)
Race State	Finished



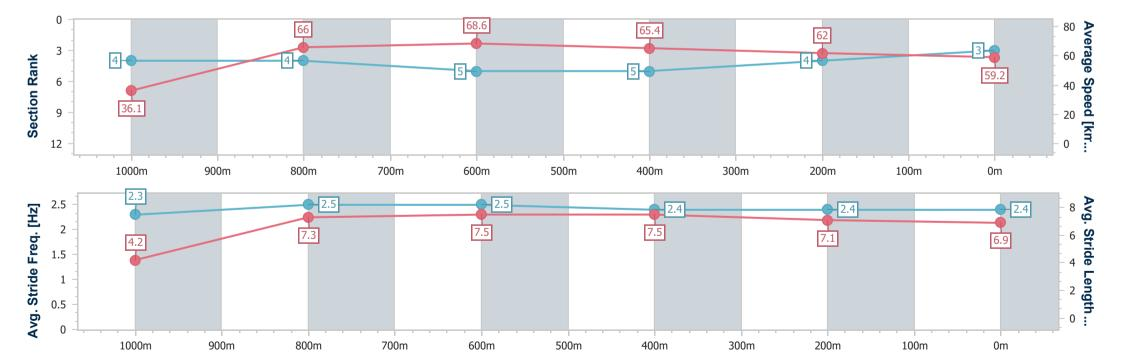
Race 2: MCCAIN SURECRISP - THEY'RE SUPER CRISPY QTIS AQUIS PARK Two-Year-Old Maiden Handicap - 1050m



27 July 2024 - 13:30

Track Rating: Synthetic, Weather: Fine, Rail Position: True

Section	Overall	1000m	800m	600m	400m	200m				
Section Times	1:01.47 [3] (0:05.02)	0:56.45 [4] (0:10.91)	0:45.54 [4] (0:10.54)	0:35.00 [5] (0:11.04)	0:23.96 [5] (0:11.71)	0:12.25 [4] (0:12.25)				
Average Speed [km/h]	36.1	66.0	68.6	65.4	62.0	59.2				
Top Speed [km/h]	56.1	69.9	70.2	66.6	63.4	61.1				
Avg. Dist. to Rail [m]	2.5	1.1	0.7	0.5	4.6	5.3				
Avg. Stride Freq. [Hz]	2.3	2.5	2.5	2.4	2.4	2.4				
Avg. Stride Length [m]	4.2	7.3	7.5	7.5	7.1	6.9				



Report Created: Sat 27 July 2024 14:00 GMT+10

[] Ranking at each section and finish

No data available at this section -0----

NA No data available



Page 4/10



Horse/Jockey Name	Tell No Gossip
Final Rank	4
Fastest Section Time (Section)	0:05.17 (Overall)
Top Speed [km/h] (Section)	69.3 (800m)
Race State	Finished

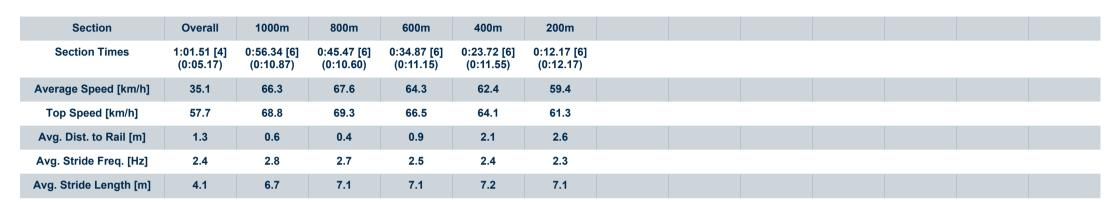


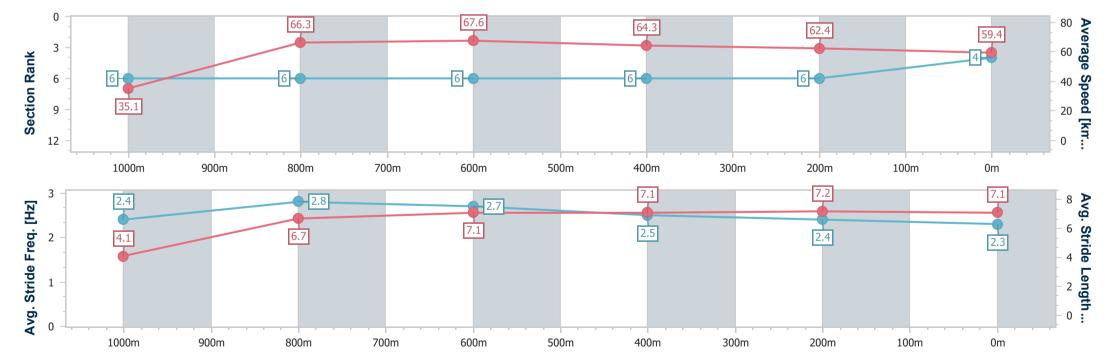
Race 2: MCCAIN SURECRISP - THEY'RE SUPER CRISPY QTIS AQUIS PARK Two-Year-Old Maiden Handicap - 1050m



27 July 2024 - 13:30

Track Rating: Synthetic, Weather: Fine, Rail Position: True





Report Created: Sat 27 July 2024 14:00 GMT+10

[] Ranking at each section and finish

No data available at this section

NA No data available



Page 5/10



Horse/Jockey Name	Blind Desire
Final Rank	5
Fastest Section Time (Section)	0:05.13 (Overall)
Top Speed [km/h] (Section)	68.6 (800m)
Race State	Finished



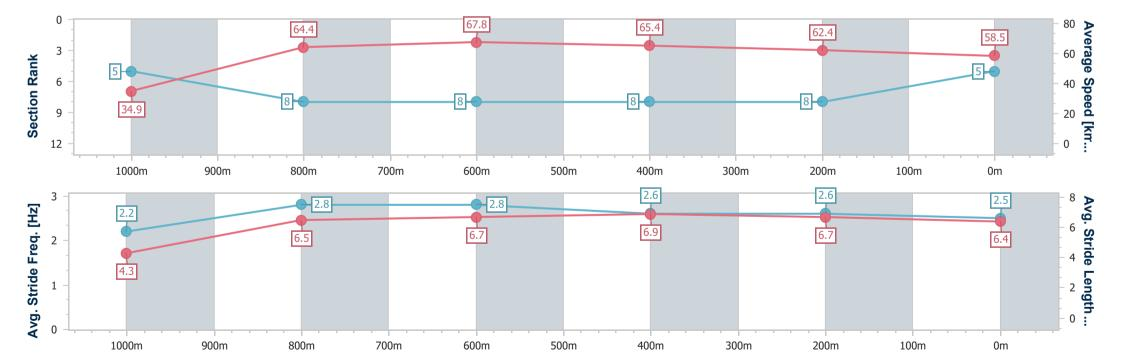
Race 2: MCCAIN SURECRISP - THEY'RE SUPER CRISPY QTIS AQUIS PARK Two-Year-Old Maiden Handicap - 1050m



27 July 2024 - 13:30

Track Rating: Synthetic, Weather: Fine, Rail Position: True

Section	Overall	1000m	800m	600m	400m	200m				
Section Times	1:01.73 [5] (0:05.13)	0:56.60 [5] (0:11.21)	0:45.39 [8] (0:10.55)	0:34.84 [8] (0:11.01)	0:23.83 [8] (0:11.53)	0:12.30 [8] (0:12.30)				
Average Speed [km/h]	34.9	64.4	67.8	65.4	62.4	58.5				
Top Speed [km/h]	56.1	67.7	68.6	67.7	63.8	62.0				
Avg. Dist. to Rail [m]	0.7	0.6	0.9	0.5	2.5	5.7				
Avg. Stride Freq. [Hz]	2.2	2.8	2.8	2.6	2.6	2.5				
Avg. Stride Length [m]	4.3	6.5	6.7	6.9	6.7	6.4				



Report Created: Sat 27 July 2024 14:00 GMT+10

Ranking at each section and finish []

No data available at this section -0----

NA No data available



Page 6/10



Horse/Jockey Name	Point Two
Final Rank	6
Fastest Section Time (Section)	0:04.89 (Overall)
Top Speed [km/h] (Section)	71.0 (800m)
Race State	Finished



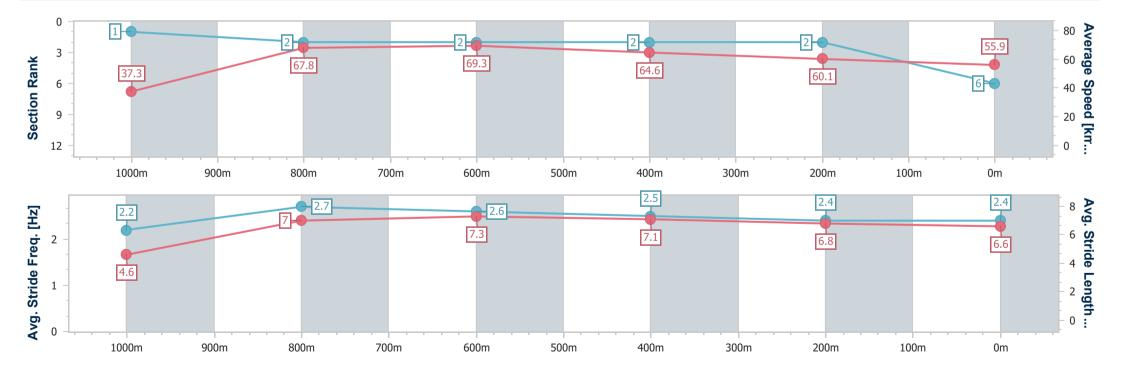
Race 2: MCCAIN SURECRISP - THEY'RE SUPER CRISPY QTIS AQUIS PARK Two-Year-Old Maiden Handicap - 1050m



27 July 2024 - 13:30

Track Rating: Synthetic, Weather: Fine, Rail Position: True

Section	Overall	1000m	800m	600m	400m	200m
Section Times	1:01.93 [6] (0:04.89)	0:57.04 [1] (0:10.64)	0:46.40 [2] (0:10.41)	0:35.99 [2] (0:11.09)	0:24.90 [2] (0:11.99)	0:12.91 [2] (0:12.91)
Average Speed [km/h]	37.3	67.8	69.3	64.6	60.1	55.9
Top Speed [km/h]	58.4	70.5	71.0	69.2	61.5	58.5
Avg. Dist. to Rail [m]	4.2	1.1	0.3	0.7	0.8	0.6
Avg. Stride Freq. [Hz]	2.2	2.7	2.6	2.5	2.4	2.4
Avg. Stride Length [m]	4.6	7.0	7.3	7.1	6.8	6.6



Report Created: Sat 27 July 2024 14:00 GMT+10

Ranking at each section and finish []

No data available at this section -0----

NA No data available



Page 7/10



Horse/Jockey Name	Sowilo Siren
Final Rank	7
Fastest Section Time (Section)	0:04.97 (Overall)
Top Speed [km/h] (Section)	70.0 (1000m)
Race State	Finished



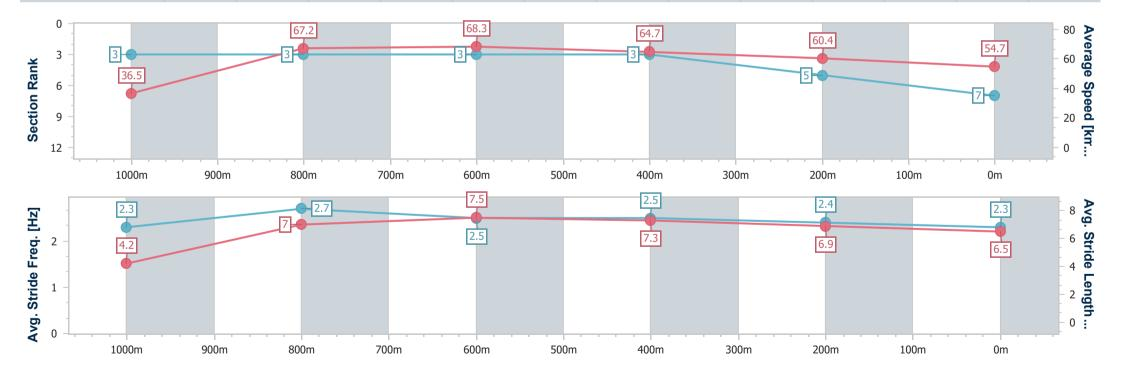
Race 2: MCCAIN SURECRISP - THEY'RE SUPER CRISPY QTIS AQUIS PARK Two-Year-Old Maiden Handicap - 1050m



27 July 2024 - 13:30

Track Rating: Synthetic, Weather: Fine, Rail Position: True

Section	Overall	1000m	800m	600m	400m	200m
Section Times	1:02.47 [7] (0:04.97)	0:57.50 [3] (0:10.73)	0:46.77 [3] (0:10.60)	0:36.17 [3] (0:11.03)	0:25.14 [3] (0:11.90)	0:13.24 [5] (0:13.24)
Average Speed [km/h]	36.5	67.2	68.3	64.7	60.4	54.7
Top Speed [km/h]	58.0	70.0	69.5	67.8	63.0	58.7
Avg. Dist. to Rail [m]	6.6	2.7	0.8	1.1	1.4	1.9
Avg. Stride Freq. [Hz]	2.3	2.7	2.5	2.5	2.4	2.3
Avg. Stride Length [m]	4.2	7.0	7.5	7.3	6.9	6.5



Report Created: Sat 27 July 2024 14:00 GMT+10

Ranking at each section and finish []

No data available at this section -0----

NA No data available



Page 8/10



Horse/Jockey Name	Merron Darcy
Final Rank	8
Fastest Section Time (Section)	0:05.26 (Overall)
Top Speed [km/h] (Section)	69.0 (800m)
Race State	Finished



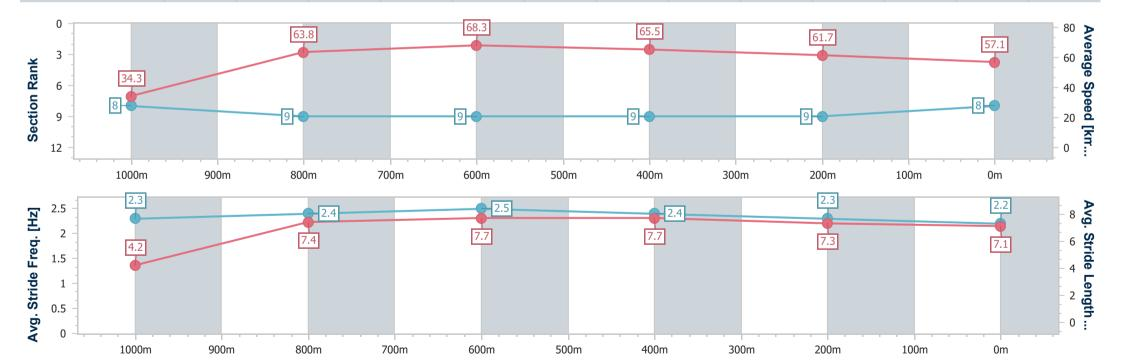
Race 2: MCCAIN SURECRISP - THEY'RE SUPER CRISPY QTIS AQUIS PARK Two-Year-Old Maiden Handicap - 1050m



27 July 2024 - 13:30

Track Rating: Synthetic, Weather: Fine, Rail Position: True

Section	Overall	1000m	800m	600m	400m	200m
Section Times	1:02.67 [8] (0:05.26)	0:57.41 [8] (0:11.35)	0:46.06 [9] (0:10.53)	0:35.53 [9] (0:11.10)	0:24.43 [9] (0:11.76)	0:12.67 [9] (0:12.67)
Average Speed [km/h]	34.3	63.8	68.3	65.5	61.7	57.1
Top Speed [km/h]	53.5	68.2	69.0	68.2	63.3	59.5
Avg. Dist. to Rail [m]	7.9	2.9	0.4	1.8	2.0	4.2
Avg. Stride Freq. [Hz]	2.3	2.4	2.5	2.4	2.3	2.2
Avg. Stride Length [m]	4.2	7.4	7.7	7.7	7.3	7.1



Report Created: Sat 27 July 2024 14:00 GMT+10

[] Ranking at each section and finish

No data available at this section -0----

NA No data available



Page 9/10



Horse/Jockey Name	Upturn
Final Rank	9
Fastest Section Time (Section)	0:04.89 (Overall)
Top Speed [km/h] (Section)	71.7 (1000m)
Race State	Finished



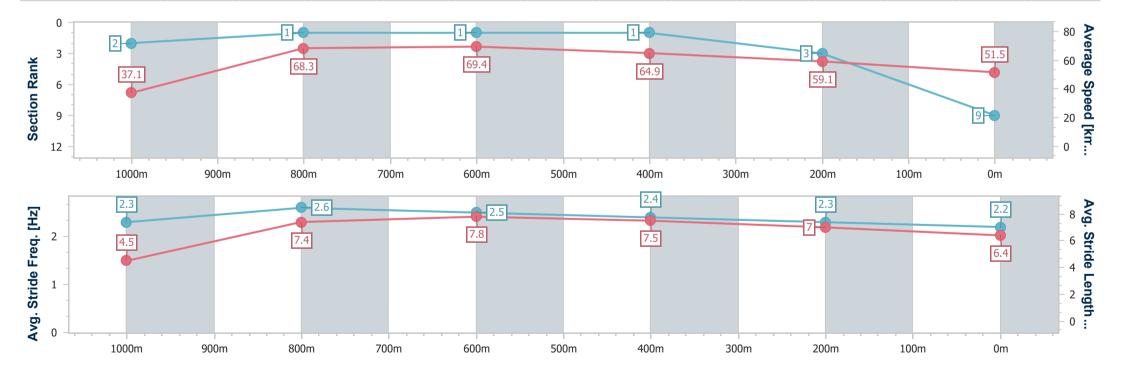
Race 2: MCCAIN SURECRISP - THEY'RE SUPER CRISPY QTIS AQUIS PARK Two-Year-Old Maiden Handicap - 1050m



27 July 2024 - 13:30

Track Rating: Synthetic, Weather: Fine, Rail Position: True

Section	Overall	1000m	800m	600m	400m	200m
Section Times	1:03.18 [9] (0:04.89)	0:58.29 [2] (0:10.55)	0:47.74 [1] (0:10.43)	0:37.31 [1] (0:11.11)	0:26.20 [1] (0:12.21)	0:13.99 [3] (0:13.99)
Average Speed [km/h]	37.1	68.3	69.4	64.9	59.1	51.5
Top Speed [km/h]	58.1	71.7	70.2	67.5	62.5	55.7
Avg. Dist. to Rail [m]	6.0	2.4	0.9	0.5	1.3	2.5
Avg. Stride Freq. [Hz]	2.3	2.6	2.5	2.4	2.3	2.2
Avg. Stride Length [m]	4.5	7.4	7.8	7.5	7.0	6.4



Report Created: Sat 27 July 2024 14:00 GMT+10

[] Ranking at each section and finish

No data available at this section -0----

NA No data available



Page 10/10