

# Race 1: ZARRAFFA'S COFFEE SHOWGROUND AND EDMONTON QTIS Three-Year-Old Handicap - 950m

01 August 2024 - 12:50



Track Rating: Soft 6, Weather: Overcast, Rail Position: +1.5 Entire

| Section Field Times |     |                 |         |                     |                    | Overall<br>0:55.83<br>(0:10.24) | 800m<br>0:45.59<br>(0:10.51) | 600m<br>0:35.08<br>(0:11.23) | 400m<br>0:23.85<br>(0:11.80) | 200m<br>0:12.05<br>(0:12.05) |         | Last 600m<br>0:35.08      |
|---------------------|-----|-----------------|---------|---------------------|--------------------|---------------------------------|------------------------------|------------------------------|------------------------------|------------------------------|---------|---------------------------|
| Rank                | TAE | B Horse/Jockey  | Barrier | Top Speed<br>[km/h] | Fastest<br>Section |                                 |                              |                              |                              |                              | Margin  | Distance<br>Travelled [m] |
| 1                   | 1   | I'LLTELLYOUGO   | 4       | 69.6                | 0:10.24            | 0:55.83 [1]                     | 0:45.59 [1]                  | 0:35.08 [1]                  | 0:23.80 [2]                  | 0:12.05 [1]                  | 0:55.83 | 0:35.08                   |
|                     |     | Ryan Wiggins    |         | 600m                | Overall            | (0:10.24)                       | (0:10.51)                    | (0:11.28)                    | (0:11.75)                    | (0:12.05)                    |         |                           |
| 2                   | 2   | HAND GRENADE    | 7       | 70.2                | 0:10.36            | 0:56.30 [2]                     | 0:45.94 [3]                  | 0:35.31 [3]                  | 0:23.92 [3]                  | 0:12.12 [3]                  | 2.75L   | 0:35.31 -2                |
|                     |     | Zac Sprie       |         | 800m                | Overall            | (0:10.36)                       | (0:10.63)                    | (0:11.39)                    | (0:11.80)                    | (0:12.12)                    |         |                           |
| 3                   | 3   | VALENTINO MISS  | 1       | 70.6                | 0:10.31            | 0:56.66 [3]                     | 0:46.35 [2]                  | 0:35.90 [2]                  | 0:24.68 [1]                  | 0:12.87 [2]                  | 4.86L   | 0:35.90 -3                |
|                     |     | Lacey Morrison  |         | 800m                | Overall            | (0:10.31)                       | (0:10.45)                    | (0:11.22)                    | (0:11.81)                    | (0:12.87)                    |         |                           |
| 4                   | 5   | DON'TLEAVEMENOW | 6       | 69.8                | 0:10.40            | 0:57.12 [4]                     | 0:46.72 [4]                  | 0:36.09 [4]                  | 0:24.65 [4]                  | 0:12.87 [4]                  | 7.6L    | 0:35.89 -4                |
|                     |     | Jackson Murphy  |         | 800m                | Overall            | (0:10.40)                       | (0:10.63)                    | (0:11.24)                    | (0:11.78)                    | (0:12.87)                    |         |                           |

Scratched: Parvulus (#7), Combat Medic (#4), Miss Rambler (#6)



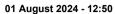




| Horse/Jockey Name              | l'Iltellyougo     |
|--------------------------------|-------------------|
| Final Rank                     | 1                 |
| Fastest Section Time (Section) | 0:10.24 (Overall) |
| Top Speed [km/h] (Section)     | 69.6 (600m)       |
| Pace State                     | Finished          |



Race 1: ZARRAFFA'S COFFEE SHOWGROUND AND EDMONTON QTIS Three-Year-Old Handicap - 950m







|                          |                          |                          |                          |                          |                          |       |      | g. 2011 0, 11044 |     |     |            |                              |
|--------------------------|--------------------------|--------------------------|--------------------------|--------------------------|--------------------------|-------|------|------------------|-----|-----|------------|------------------------------|
| Section                  | Overall                  | 800m                     | 600m                     | 400m                     | 200m                     |       |      |                  |     |     |            |                              |
| Section Times            | 0:55.83 [1]<br>(0:10.24) | 0:45.59 [1]<br>(0:10.51) | 0:35.08 [1]<br>(0:11.28) | 0:23.80 [2]<br>(0:11.75) | 0:12.05 [1]<br>(0:12.05) |       | '    |                  |     |     |            |                              |
| verage Speed [km/h]      | 51.5                     | 66.2                     | 66.2                     | 63.6                     | 59.2                     |       |      |                  |     |     |            |                              |
| Top Speed [km/h]         | 67.3                     | 69.6                     | 69.6                     | 66.8                     | 64.3                     |       |      |                  |     |     |            |                              |
| Avg. Dist. to Rail [m]   | 2.8                      | 4.3                      | 4.5                      | 5.3                      | 5.8                      |       |      |                  |     |     |            |                              |
| vg. Stride Freq. [Hz]    | 2.6                      | 2.6                      | 2.5                      | 2.5                      | 2.4                      |       |      |                  |     |     |            |                              |
| vg. Stride Length [m]    | 5.2                      | 6.9                      | 7.0                      | 7.0                      | 6.9                      |       |      |                  |     |     |            |                              |
| 2 - 51.5<br>4 - 6 - 800m | 700                      | 0m                       | 66.2<br>600m             | 50                       | Dm                       | 400m  | 300m | 63.6<br>200m     | 100 | )m  | 59.2<br>Om | - 80<br>- 60<br>- 40<br>- 20 |
| 2 - 2.6 5.2              |                          |                          | 6.9                      |                          |                          | 7 2.5 |      | 7 2.5            |     |     | 6.9        | - 8<br>- 6<br>- 4<br>- 2     |
| 2 - 5.2<br>1 - 0<br>800m | 70                       | 0m                       | 600m                     | 50                       | 00m                      | 400m  | 300m | 200m             | 10  | 00m | 0m         |                              |

Report Created: Thu 1 August 2024 13:33 GMT+10

[] Ranking at each section and finish

-:--- No data available at this section

NA No data available

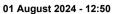




| Horse/Jockey Name              | Hand Grenade      |
|--------------------------------|-------------------|
| Final Rank                     | 2                 |
| Fastest Section Time (Section) | 0:10.36 (Overall) |
| Top Speed [km/h] (Section)     | 70.2 (800m)       |
| Race State                     | Finished          |



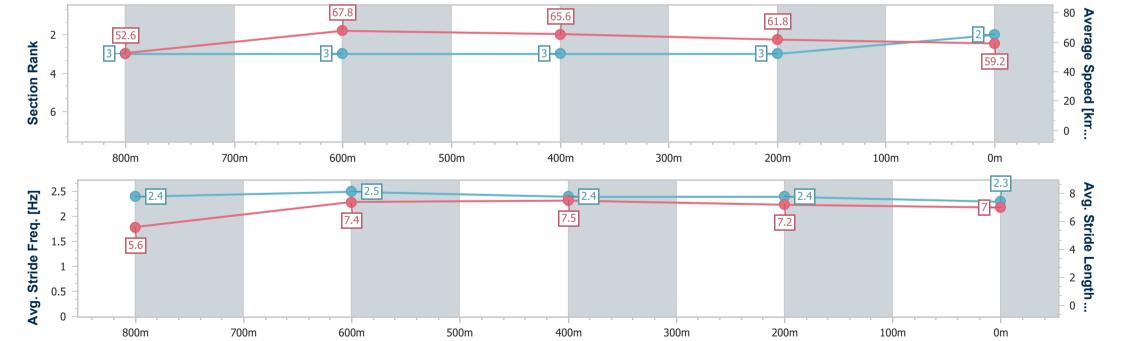
Race 1: ZARRAFFA'S COFFEE SHOWGROUND AND EDMONTON QTIS Three-Year-Old Handicap - 950m





Track Rating: Soft 6, Weather: Overcast, Rail Position: +1.5 Entire

| Section                | Overall                  | 800m                     | 600m                     | 400m                     | 200m                     |
|------------------------|--------------------------|--------------------------|--------------------------|--------------------------|--------------------------|
| Section Times          | 0:56.30 [2]<br>(0:10.36) | 0:45.94 [3]<br>(0:10.63) | 0:35.31 [3]<br>(0:11.39) | 0:23.92 [3]<br>(0:11.80) | 0:12.12 [3]<br>(0:12.12) |
| Average Speed [km/h]   | 52.6                     | 67.8                     | 65.6                     | 61.8                     | 59.2                     |
| Top Speed [km/h]       | 68.0                     | 70.2                     | 70.1                     | 66.2                     | 62.5                     |
| Avg. Dist. to Rail [m] | 4.4                      | 3.0                      | 2.9                      | 5.2                      | 7.1                      |
| Avg. Stride Freq. [Hz] | 2.4                      | 2.5                      | 2.4                      | 2.4                      | 2.3                      |
| Avg. Stride Length [m] | 5.6                      | 7.4                      | 7.5                      | 7.2                      | 7.0                      |



Report Created: Thu 1 August 2024 13:33 GMT+10

[] Ranking at each section and finish

-:---- No data available at this section

NA No data available

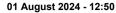




| Horse/Jockey Name              | Valentino Miss    |
|--------------------------------|-------------------|
| Final Rank                     | 3                 |
| Fastest Section Time (Section) | 0:10.31 (Overall) |
| Top Speed [km/h] (Section)     | 70.6 (800m)       |
| Race State                     | Finished          |



Race 1: ZARRAFFA'S COFFEE SHOWGROUND AND EDMONTON QTIS Three-Year-Old Handicap - 950m







|                        |                          |                          |                          |                          |                          |              |        | raamg. con c, rroumer |        | =       |                              |
|------------------------|--------------------------|--------------------------|--------------------------|--------------------------|--------------------------|--------------|--------|-----------------------|--------|---------|------------------------------|
| Section                | Overall                  | 800m                     | 600m                     | 400m                     | 200m                     |              |        |                       |        |         |                              |
| Section Times          | 0:56.66 [3]<br>(0:10.31) | 0:46.35 [2]<br>(0:10.45) | 0:35.90 [2]<br>(0:11.22) | 0:24.68 [1]<br>(0:11.81) | 0:12.87 [2]<br>(0:12.87) |              |        |                       |        |         |                              |
| Average Speed [km/h]   | 52.6                     | 69.0                     | 64.5                     | 61.7                     | 55.8                     |              |        |                       |        |         |                              |
| Top Speed [km/h]       | 68.2                     | 70.6                     | 68.7                     | 63.1                     | 59.6                     |              |        |                       |        |         |                              |
| Avg. Dist. to Rail [m] | 1.2                      | 0.3                      | 1.1                      | 4.7                      | 4.6                      |              |        |                       |        |         |                              |
| Avg. Stride Freq. [Hz] | 2.4                      | 2.7                      | 2.6                      | 2.6                      | 2.4                      |              |        |                       |        |         |                              |
| vg. Stride Length [m]  | 5.7                      | 7.2                      | 7.1                      | 6.7                      | 6.4                      |              |        |                       |        |         |                              |
| 4 - 52.6<br>6 - 800m   | 700                      | Om.                      | 600m                     | 50                       | 0m                       | 64.5<br>400m | 300m   | 61.7<br>200m          | 100m   | 3<br>Om | - 80<br>- 60<br>- 40<br>- 20 |
| 2.4                    | 700                      | OIII                     | 2.7                      | 50                       | OIII                     |              | 300111 |                       | 100111 | 2.4     | - :                          |
| 1 - 5.7                |                          |                          | 7.2                      |                          |                          | 7.1          |        | 6.7                   |        | 6.4     | - (                          |
| 0                      | 70                       |                          | 600                      |                          | 100                      | 100          | 200    | 200                   | 100    |         | -                            |

400m

300m

200m

Report Created: Thu 1 August 2024 13:33 GMT+10

Ranking at each section and finish [] No data available at this section

800m

No data available NA



0m

100m

700m

600m

500m



| Horse/Jockey Name              | Don'tleavemenow   |
|--------------------------------|-------------------|
| Final Rank                     | 4                 |
| Fastest Section Time (Section) | 0:10.40 (Overall) |
| Top Speed [km/h] (Section)     | 69.8 (800m)       |
| Race State                     | Finished          |



Race 1: ZARRAFFA'S COFFEE SHOWGROUND AND EDMONTON QTIS Three-Year-Old Handicap - 950m







|                                                |                          |                          |                          |                          |                          |      | Hac  | K Rating: Soft 6, Weather: Ov | reicasi, Kali Positioi | i. +1.5 Entile |                                      |
|------------------------------------------------|--------------------------|--------------------------|--------------------------|--------------------------|--------------------------|------|------|-------------------------------|------------------------|----------------|--------------------------------------|
| Section                                        | Overall                  | 800m                     | 600m                     | 400m                     | 200m                     |      |      |                               |                        |                |                                      |
| Section Times                                  | 0:57.12 [4]<br>(0:10.40) | 0:46.72 [4]<br>(0:10.63) | 0:36.09 [4]<br>(0:11.24) | 0:24.65 [4]<br>(0:11.78) | 0:12.87 [4]<br>(0:12.87) |      |      | '                             | ·                      |                |                                      |
| Average Speed [km/h]                           | 51.8                     | 67.9                     | 64.4                     | 60.8                     | 55.8                     |      |      |                               |                        |                |                                      |
| Top Speed [km/h]                               | 68.4                     | 69.8                     | 68.3                     | 63.0                     | 58.9                     |      |      |                               |                        |                |                                      |
| Avg. Dist. to Rail [m]                         | 3.9                      | 2.4                      | 1.3                      | 4.8                      | 4.9                      |      |      |                               |                        |                |                                      |
| Avg. Stride Freq. [Hz]                         | 2.4                      | 2.5                      | 2.4                      | 2.4                      | 2.3                      |      |      |                               |                        |                |                                      |
| Avg. Stride Length [m]                         | 5.7                      | 7.6                      | 7.5                      | 7.2                      | 6.9                      |      |      |                               |                        |                |                                      |
| 2 - 51.8                                       |                          |                          | 67.9                     |                          |                          | 64.4 |      | 60.8                          |                        | 55.8           | - 80 )<br>- 60 g<br>- 40 C<br>- 20 C |
| 800m                                           | 700                      | 0m                       | 600m                     | 50                       | )m                       | 400m | 300m | 200m                          | 100m                   | 0m             |                                      |
| 2.5<br>2 - 2.4<br>2 - 1.5 - 5.7<br>1 - 0.5 - 0 |                          |                          | 7.6                      |                          |                          | 7.5  |      | 7.2                           |                        | 6.9            | - 8 C                                |
| 0 - 800m                                       | 7                        | 700m                     | 600m                     | 5                        | 00m                      | 400m | 300m | 200m                          | 100m                   | 0m             |                                      |

Report Created: Thu 1 August 2024 13:33 GMT+10

[] Ranking at each section and finish

-:--- No data available at this section

NA No data available

