

Race 2: NORWELD AUSTRALIA QTIS Three-Year-Old Maiden Handicap -1250m

01 August 2024 - 13:26



Track Rating: Soft 6, Weather: Overcast, Rail Position: +1.5 Entire

Section Field		5				Overall 1:16.04 (0:16.13)	1000m 0:59.91 (0:11.21)	800m 0:48.70 (0:11.58)	600m 0:37.12 (0:12.26)	400m 0:24.86 (0:12.52)	200m 0:12.34 (0:12.34)		Last 600m 0:37.12	
Rank	TAB	Horse/Jockey	Barrier	Top Speed [km/h]	Fastest Section							Margin		Distance Travelled [m]
1	4	MISHANI DESTINY	10	68.9	0:10.90	1:16.04 [1]	0:58.19 [10]	0:47.29 [10]	0:35.81 [10]	0:24.21 [10]	0:12.34 [1]	1:16.04	0:35.81	
		Justin Huxtable		Overall	1000m	(0:17.85)	(0:10.90)	(0:11.48)	(0:11.60)	(0:11.87)	(0:12.34)			
2	3	MARCH MADNESS	7	67.1	0:11.02	1:16.29 [2]	0:59.24 [5]	0:48.22 [5]	0:36.71 [5]	0:24.82 [4]	0:12.55 [2]	1.47L	0:36.71	-1
		Chris Whiteley		Overall	1000m	(0:17.05)	(0:11.02)	(0:11.51)	(0:11.89)	(0:12.27)	(0:12.55)			
3	6	MR GRUMBLER	3	70.5	0:11.03	1:16.35 [3]	0:59.82 [3]	0:48.79 [3]	0:37.06 [3]	0:24.93 [3]	0:12.61 [3]	1.87L	0:37.06	-5
		Tyler Leslight		Overall	1000m	(0:16.53)	(0:11.03)	(0:11.73)	(0:12.13)	(0:12.32)	(0:12.61)			
4	5	MISHANI OPAL	9	66.1	0:11.10	1:16.57 [4]	0:59.48 [7]	0:48.38 [7]	0:36.65 [8]	0:24.87 [8]	0:12.62 [6]	3.16L	0:36.65	+1
		Lacey Morrison		Overall	1000m	(0:17.09)	(0:11.10)	(0:11.73)	(0:11.78)	(0:12.25)	(0:12.62)			
5	8	COACHMAN	8	67.3	0:11.16	1:16.98 [5]	1:00.22 [4]	0:49.06 [4]	0:37.50 [4]	0:25.60 [2]	0:13.14 [4]	5.54L	0:37.50	-1
		Ryan Wiggins		Overall	1000m	(0:16.76)	(0:11.16)	(0:11.56)	(0:11.90)	(0:12.46)	(0:13.14)			
6	7	TELEKI	1	70.4	0:10.86	1:17.36 [6]	1:00.88 [2]	0:50.02 [1]	0:38.41 [2]	0:26.18 [1]	0:13.45 [5]	7.76L	0:38.41	-12
		Jackson Murphy		Overall	1000m	(0:16.48)	(0:10.86)	(0:11.61)	(0:12.23)	(0:12.73)	(0:13.45)			
7	10	HEROIC NIC	5	65.8	0:11.11	1:17.37 [7]	1:00.05 [8]	0:48.94 [8]	0:37.30 [9]	0:25.57 [9]	0:13.18 [8]	7.83L	0:37.30	-6
		Scott Sheargold		1000m	1000m	(0:17.32)	(0:11.11)	(0:11.64)	(0:11.73)	(0:12.39)	(0:13.18)			
8	9	THE GENERAL TALKS	4	67.9	0:11.04	1:17.94 [8]	1:00.88 [6]	0:49.84 [6]	0:38.25 [6]	0:26.33 [7]	0:13.49 [9]	11.2L	0:38.25	-4
		Pietro Romeo		Overall	1000m	(0:17.06)	(0:11.04)	(0:11.59)	(0:11.92)	(0:12.84)	(0:13.49)			
9	2	SECRET BOOM	11	65.9	0:11.16	1:18.33 [9]	1:01.01 [9]	0:49.85 [9]	0:38.45 [7]	0:26.74 [6]	0:14.32 [7]	13.51L	0:38.45	+2
		Corey Sutherland		1000m	1000m	(0:17.32)	(0:11.16)	(0:11.40)	(0:11.71)	(0:12.42)	(0:14.32)			
10	11	GOOD 'N' DEVINE	6	70.0	0:11.21	1:19.20 [10]	1:03.07 [1]	0:51.86 [2]	0:40.28 [1]	0:27.70 [5]	0:14.40 [10]	18.62L	0:40.28	+3
		Chelsea Jokic		Overall	1000m	(0:16.13)	(0:11.21)	(0:11.58)	(0:12.58)	(0:13.30)	(0:14.40)			

Scratched: Almighty Jab (#1)

Report Created: Thu 1 August 2024 13:48 GMT+10 (Note: Timing is based on position data)

[] Ranking at each section and finish No data available at this section

No data available NA

SCN Saddle cloth number DNF Did not finish Did not track

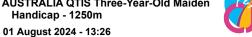
DNT



Horse/Jockey Name	Mishani Destiny
Final Rank	1
Fastest Section Time (Section)	0:10.90 (1000m)
Top Speed [km/h] (Section)	68.9 (Overall)
Race State	Finished



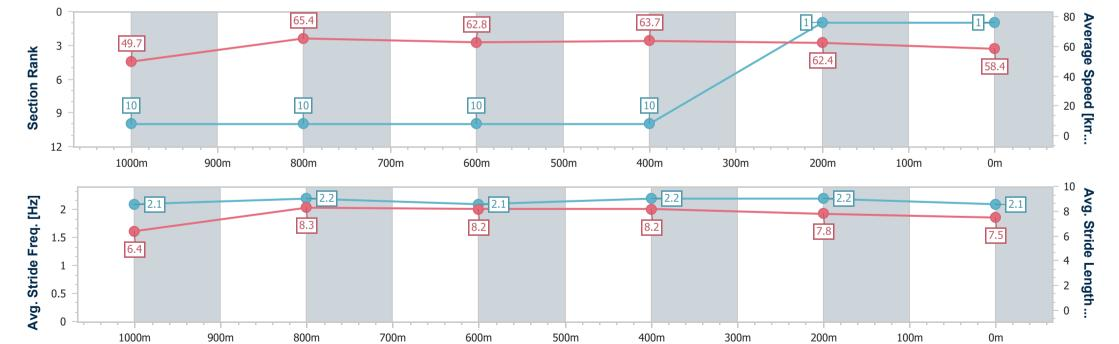
Race 2: NORWELD AUSTRALIA QTIS Three-Year-Old Maiden Handicap - 1250m





Track Rating: Soft 6, Weather: Overcast, Rail Position: +1.5 Entire

Section	Overall	1000m	800m	600m	400m	200m
Section Times	1:16.04 [1] (0:17.85)	0:58.19 [10] (0:10.90)	0:47.29 [10] (0:11.48)	0:35.81 [10] (0:11.60)	0:24.21 [10] (0:11.87)	0:12.34 [1] (0:12.34)
Average Speed [km/h]	49.7	65.4	62.8	63.7	62.4	58.4
Top Speed [km/h]	68.9	68.3	65.1	66.8	63.6	62.4
Avg. Dist. to Rail [m]	4.8	1.7	1.4	3.8	9.8	7.0
Avg. Stride Freq. [Hz]	2.1	2.2	2.1	2.2	2.2	2.1
Avg. Stride Length [m]	6.4	8.3	8.2	8.2	7.8	7.5



Report Created: Thu 1 August 2024 13:48 GMT+10

Ranking at each section and finish []

No data available at this section -:----

No data available NA

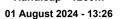




Horse/Jockey Name	March Madness
Final Rank	2
Fastest Section Time (Section)	0:11.02 (1000m)
Top Speed [km/h] (Section)	67.1 (Overall)
Race State	Finished



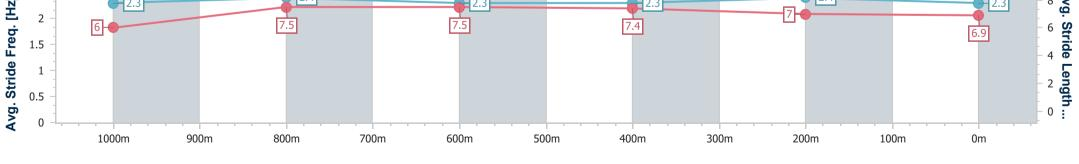
Race 2: NORWELD AUSTRALIA QTIS Three-Year-Old Maiden Handicap - 1250m







								rruck realing. 00	it o, weather. Overcas	t, Ruii i Ositioii.	1.0 Little	
Section	Overall	1000m	800m	600m	400m	200m						
Section Times	1:16.29 [2] (0:17.05)	0:59.24 [5] (0:11.02)	0:48.22 [5] (0:11.51)	0:36.71 [5] (0:11.89)	0:24.82 [4] (0:12.27)	0:12.55 [2] (0:12.55)			·			
Average Speed [km/h]	52.4	64.8	62.8	61.7	60.0	57.2						
Top Speed [km/h]	67.1	65.9	64.3	64.3	60.9	59.6						
Avg. Dist. to Rail [m]	2.4	1.4	2.4	3.5	6.4	6.0						
Avg. Stride Freq. [Hz]	2.3	2.4	2.3	2.3	2.4	2.3						
Avg. Stride Length [m]	6.0	7.5	7.5	7.4	7.0	6.9						
0 3 5 5 9	00000	5		700m	62.8	E00m	61.7	200m	200m	100m	57.2	- 80 - 60 - 40 - 20 - 0
1000m	900m	800)m	700m	600m	500m	400m	300m	200m	100m	0m	
2.5			2.4		2.3		2.3		7 2.4		2.3] - 8



Report Created: Thu 1 August 2024 13:48 GMT+10

[] Ranking at each section and finish

-:--- No data available at this section

NA No data available



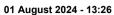
Page 3/11



Horse/Jockey Name	Mr Grumbler
Final Rank	3
Fastest Section Time (Section)	0:11.03 (1000m)
Top Speed [km/h] (Section)	70.5 (Overall)
Race State	Finished



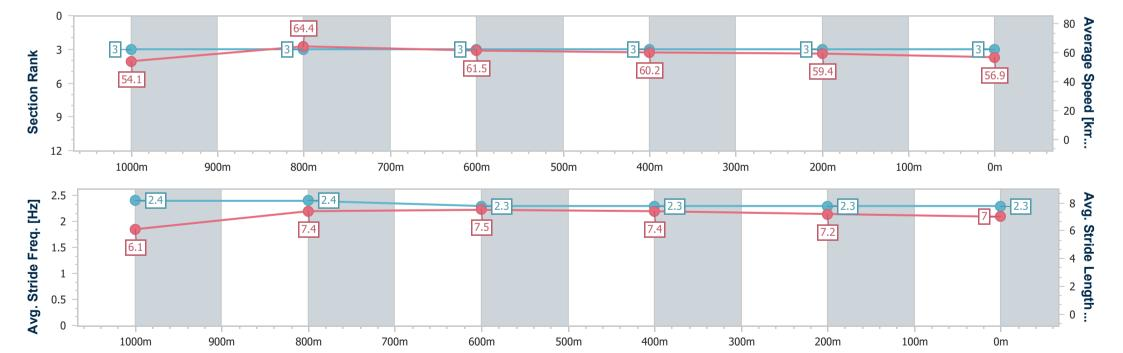
Race 2: NORWELD AUSTRALIA QTIS Three-Year-Old Maiden Handicap - 1250m





Track Rating: Soft 6, Weather: Overcast, Rail Position: +1.5 Entire

Section	Overall	1000m	800m	600m	400m	200m
Section Times	1:16.35 [3] (0:16.53)	0:59.82 [3] (0:11.03)	0:48.79 [3] (0:11.73)	0:37.06 [3] (0:12.13)	0:24.93 [3] (0:12.32)	0:12.61 [3] (0:12.61)
Average Speed [km/h]	54.1	64.4	61.5	60.2	59.4	56.9
Top Speed [km/h]	70.5	67.1	63.0	62.3	60.1	58.5
Avg. Dist. to Rail [m]	3.5	1.7	1.0	2.3	5.0	5.2
Avg. Stride Freq. [Hz]	2.4	2.4	2.3	2.3	2.3	2.3
Avg. Stride Length [m]	6.1	7.4	7.5	7.4	7.2	7.0



Report Created: Thu 1 August 2024 13:48 GMT+10

[] Ranking at each section and finish

-:--- No data available at this section

NA No data available



Page 4/11



Horse/Jockey Name	Mishani Opal
Final Rank	4
Fastest Section Time (Section)	0:11.10 (1000m)
Top Speed [km/h] (Section)	66.1 (Overall)
Race State	Finished



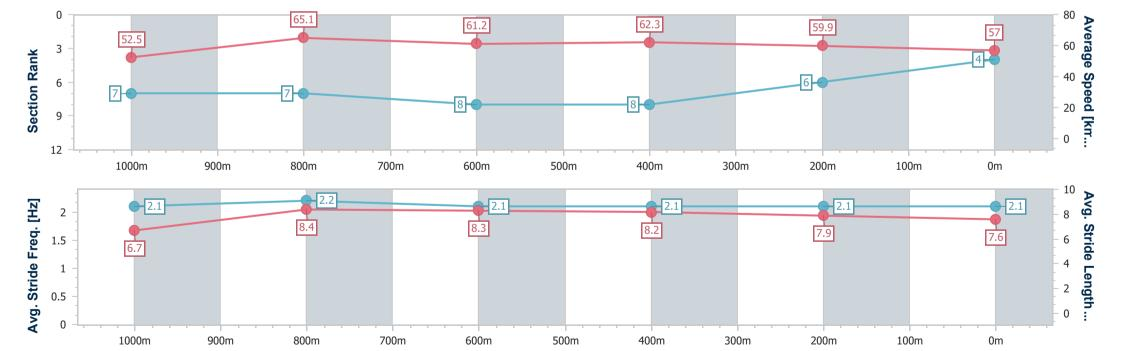
Race 2: NORWELD AUSTRALIA QTIS Three-Year-Old Maiden Handicap - 1250m





Track Rating: Soft 6, Weather: Overcast, Rail Position: +1.5 Entire

Section	Overall	1000m	800m	600m	400m	200m
Section Times	1:16.57 [4] (0:17.09)	0:59.48 [7] (0:11.10)	0:48.38 [7] (0:11.73)	0:36.65 [8] (0:11.78)	0:24.87 [8] (0:12.25)	0:12.62 [6] (0:12.62)
Average Speed [km/h]	52.5	65.1	61.2	62.3	59.9	57.0
Top Speed [km/h]	66.1	66.1	64.4	64.7	61.3	59.2
Avg. Dist. to Rail [m]	2.2	0.6	1.2	2.7	5.7	3.6
Avg. Stride Freq. [Hz]	2.1	2.2	2.1	2.1	2.1	2.1
Avg. Stride Length [m]	6.7	8.4	8.3	8.2	7.9	7.6



Report Created: Thu 1 August 2024 13:48 GMT+10

[] Ranking at each section and finish

-:--- No data available at this section

NA No data available



Page 5/11



Horse/Jockey Name	Coachman
Final Rank	5
Fastest Section Time (Section)	0:11.16 (1000m)
Top Speed [km/h] (Section)	67.3 (Overall)
Race State	Finished



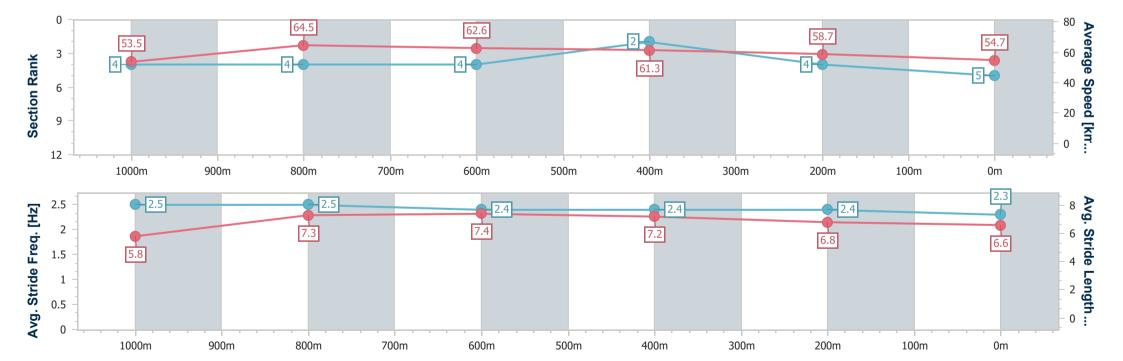
Race 2: NORWELD AUSTRALIA QTIS Three-Year-Old Maiden Handicap - 1250m







Section	Overall	1000m	800m	600m	400m	200m					
Section Times	1:16.98 [5] (0:16.76)	1:00.22 [4] (0:11.16)	0:49.06 [4] (0:11.56)	0:37.50 [4] (0:11.90)	0:25.60 [2] (0:12.46)	0:13.14 [4] (0:13.14)					
Average Speed [km/h]	53.5	64.5	62.6	61.3	58.7	54.7					
Top Speed [km/h]	67.3	66.2	63.1	63.4	59.5	57.1			·		
Avg. Dist. to Rail [m]	2.5	0.9	1.5	2.0	6.2	7.1					
Avg. Stride Freq. [Hz]	2.5	2.5	2.4	2.4	2.4	2.3			·		
Avg. Stride Length [m]	5.8	7.3	7.4	7.2	6.8	6.6					



Report Created: Thu 1 August 2024 13:48 GMT+10

[] Ranking at each section and finish

-:--- No data available at this section

NA No data available



Page 6/11



Horse/Jockey Name	Teleki
Final Rank	6
Fastest Section Time (Section)	0:10.86 (1000m)
Top Speed [km/h] (Section)	70.4 (Overall)
Race State	Finished



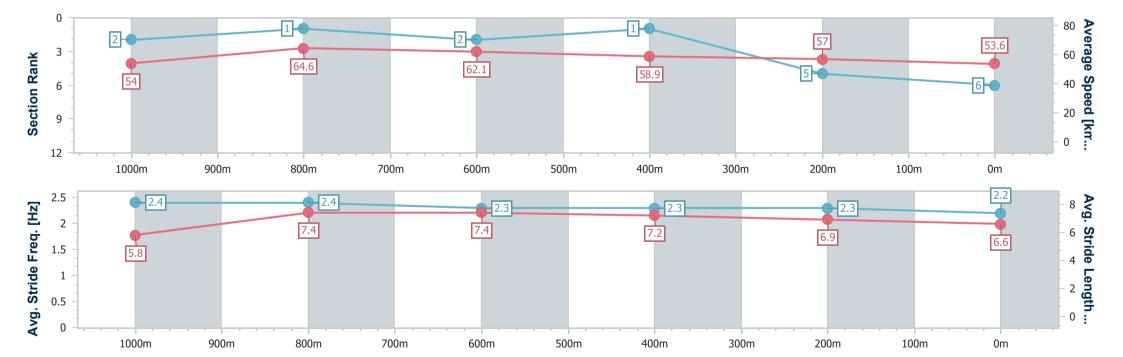
Race 2: NORWELD AUSTRALIA QTIS Three-Year-Old Maiden Handicap - 1250m





Track Rating: Soft 6, Weather: Overcast, Rail Position: +1.5 Entire

Section	Overall	1000m	800m	600m	400m	200m
Section Times	1:17.36 [6] (0:16.48)	1:00.88 [2] (0:10.86)	0:50.02 [1] (0:11.61)	0:38.41 [2] (0:12.23)	0:26.18 [1] (0:12.73)	0:13.45 [5] (0:13.45)
Average Speed [km/h]	54.0	64.6	62.1	58.9	57.0	53.6
Top Speed [km/h]	70.4	66.4	62.8	61.2	58.0	56.8
Avg. Dist. to Rail [m]	5.1	3.9	2.1	1.4	3.7	3.2
Avg. Stride Freq. [Hz]	2.4	2.4	2.3	2.3	2.3	2.2
Avg. Stride Length [m]	5.8	7.4	7.4	7.2	6.9	6.6



Report Created: Thu 1 August 2024 13:48 GMT+10

[] Ranking at each section and finish

-:--- No data available at this section

NA No data available



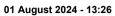
Page 7/11



Horse/Jockey Name	Heroic Nic
Final Rank	7
Fastest Section Time (Section)	0:11.11 (1000m)
Top Speed [km/h] (Section)	65.8 (1000m)
Race State	Finished



Race 2: NORWELD AUSTRALIA QTIS Three-Year-Old Maiden Handicap - 1250m







Section Section Tin		Overall 1:17.37 [7] (0:17.32)	1000m 1:00.05 [8] (0:11.11)	800m 0:48.94 [8] (0:11.64)	600m 0:37.30 [9] (0:11.73)	400m 0:25.57 [9] (0:12.39)	200m 0:13.18 [8] (0:13.18)						
Average Speed	l [km/h]	51.6	63.9	61.8	62.0	58.7	54.6						
Top Speed [l	km/h]	65.2	65.8	63.3	63.2	60.0	57.7	'	'				
Avg. Dist. to R	ail [m]	3.3	1.7	0.3	1.6	3.5	5.0						
Avg. Stride Fre	eq. [Hz]	2.2	2.3	2.3	2.3	2.3	2.2						
Avg. Stride Len	gth [m]	6.3	7.5	7.6	7.5	7.2	6.9						
Section Rank	51.6		8	.9		61.8		9		58.7		54.6	80 Average Speed [km
12	1000m	900m	800)m	700m	600m	500m	400m	300m	200m	100m	0m	
2.5 Exercise Fred: 1.5 - 0.5	6.3		7	2.3		7.6		7.5		7.2		6.9	Avg. Stride Length
4 0 —	1000m	900m	80	0m	700m	600m	500m	400m	300m	200m	100m	0m	

Report Created: Thu 1 August 2024 13:48 GMT+10

No data available at this section

[] Ranking at each section and finish

NA No data available





Horse/Jockey Name	The General Talks
Final Rank	8
Fastest Section Time (Section)	0:11.04 (1000m)
Top Speed [km/h] (Section)	67.9 (Overall)
Race State	Finished



Race 2: NORWELD AUSTRALIA QTIS Three-Year-Old Maiden Handicap - 1250m

01 August 2024 - 13:26





S	Section	Overall	1000m	800m	600m	400m	200m						
Sect	tion Times	1:17.94 [8] (0:17.06)	1:00.88 [6] (0:11.04)	0:49.84 [6] (0:11.59)	0:38.25 [6] (0:11.92)	0:26.33 [7] (0:12.84)	0:13.49 [9] (0:13.49)						
Average	Speed [km/h]	52.2	64.6	62.2	61.2	57.2	53.4						
Top S	peed [km/h]	67.9	66.4	65.2	63.6	58.0	56.0						
Avg. Di	st. to Rail [m]	3.0	1.5	0.6	2.1	5.9	6.2						
Avg. Str	ride Freq. [Hz]	2.2	2.3	2.2	2.2	2.2	2.1						
Avg. Stri	ide Length [m]	6.4	7.9	7.9	7.7	7.4	7.1						
3 - 6 - 9 - 12	52.2		64.			62.2		7		57.2		53.4	- 80 - 60 - 40 - 20
	1000m	900m	800	m	700m	600m	500m	400m	300m	200m	100m	0m	
2.5 - 2 - 3 - 3 - 3 - 3 - 3 - 3 - 3 - 3 - 3	6.4		7	.9		7.9		7.7		7.4		7.1	- 8 d - 6 d - 4 d - 2 d

500m

400m

300m

200m

Report Created: Thu 1 August 2024 13:48 GMT+10

900m

800m

700m

600m

[] Ranking at each section and finish

-:--- No data available at this section

1000m

NA No data available



0m

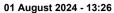
100m

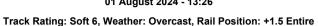


Horse/Jockey Name	Secret Boom
Final Rank	9
Fastest Section Time (Section)	0:11.16 (1000m)
Top Speed [km/h] (Section)	65.9 (1000m)
Race State	Finished



Race 2: NORWELD AUSTRALIA QTIS Three-Year-Old Maiden Handicap - 1250m







Section	Overall	1000m	800m	600m	400m	200m						
Section Times	1:18.33 [9] (0:17.32)	1:01.01 [9] (0:11.16)	0:49.85 [9] (0:11.40)	0:38.45 [7] (0:11.71)	0:26.74 [6] (0:12.42)	0:14.32 [7] (0:14.32)						
Average Speed [km/h]	51.9	64.2	63.1	63.3	59.0	50.2						
Top Speed [km/h]	65.6	65.9	64.0	65.4	61.1	56.6						
Avg. Dist. to Rail [m]	2.9	1.4	2.7	4.2	7.5	8.2						
Avg. Stride Freq. [Hz]	2.4	2.5	2.5	2.5	2.4	2.2						
Avg. Stride Length [m]	5.8	7.2	7.1	7.0	6.8	6.2						
0	900m	9		700m	63.1 7	500m	63.3 6	300m	7 200m	100m	9 0m	80 Average Speed [km
2.5 - 2.8 -			2.5	700111	7.1	300111	7 2.5	300111	2.4	10011	6.2	8 6 4 2 0 0

500m

400m

300m

200m

Report Created: Thu 1 August 2024 13:48 GMT+10

900m

800m

700m

600m

Ranking at each section and finish []

No data available at this section

1000m

No data available NA



0m

Page 10/11

100m



Horse/Jockey Name	Good 'N' Devine
Final Rank	10
Fastest Section Time (Section)	0:11.21 (1000m)
Top Speed [km/h] (Section)	70.0 (Overall)
Race State	Finished



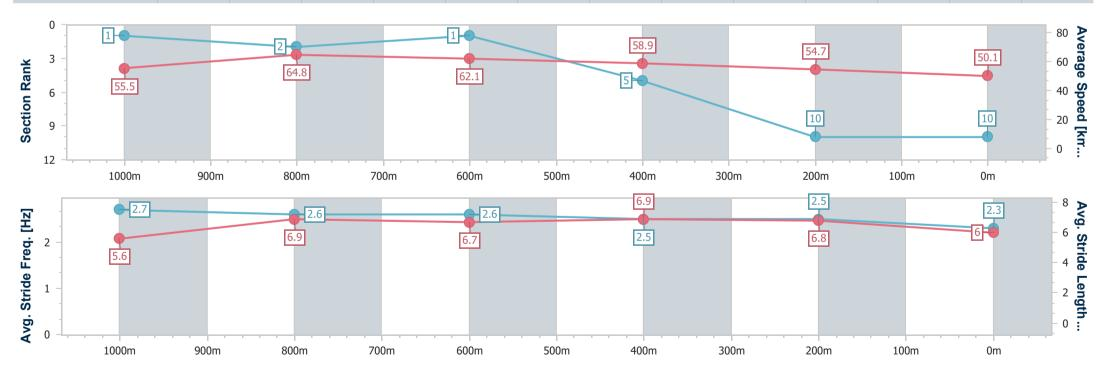
Race 2: NORWELD AUSTRALIA QTIS Three-Year-Old Maiden Handicap - 1250m







Section	Overall	1000m	800m	600m	400m	200m				
Section Times	1:19.20 [10] (0:16.13)	1:03.07 [1] (0:11.21)	0:51.86 [2] (0:11.58)	0:40.28 [1] (0:12.58)	0:27.70 [5] (0:13.30)	0:14.40 [10] (0:14.40)				
Average Speed [km/h]	55.5	64.8	62.1	58.9	54.7	50.1				
Top Speed [km/h]	70.0	67.4	62.9	61.0	56.1	53.2				
Avg. Dist. to Rail [m]	1.9	3.0	3.0	4.6	4.0	5.5				
Avg. Stride Freq. [Hz]	2.7	2.6	2.6	2.5	2.5	2.3				
Avg. Stride Length [m]	5.6	6.9	6.7	6.9	6.8	6.0				



Report Created: Thu 1 August 2024 13:48 GMT+10

[] Ranking at each section and finish

-:--- No data available at this section

NA No data available



Page 11/11