

Doomben QLD Professional Race 3: CELEBRATING HORSES' BIRTHDAY BENCHMARK 78 Handicap - 1110m 03 August 2024 - 12:48



Track Rating: Soft 5, Weather: Fine, Rail Position: +4.5m Entire

| Section Field | | 5 | | | | Overall 1:04.05 (0:08.20) | 1000m 0:55.85 (0:10.18) | 800m 0:45.67 (0:10.95) | 600m 0:34.72 (0:11.24) | 400m 0:23.48 (0:11.47) | 200m 0:12.01 (0:12.01) | | Last 600m 0:34.72 | |
|------------------|-----|--------------------|---------|---------------------|--------------------|---------------------------------|-------------------------------|------------------------------|------------------------------|------------------------------|------------------------------|---------|----------------------|---------------------------|
| Rank | TAE | B Horse/Jockey | Barrier | Top Speed [km/h] | Fastest Section | | | | | | | Margin | | Distance Travelled [m] |
| 1 | 5 | BRERETON | 9 | 69.6 | 0:08.33 | 1:04.05 [1] | 0:55.72 [4] | 0:45.10 [4] | 0:34.16 [4] | 0:22.93 [4] | 0:11.83 [2] | 1:04.05 | 0:34.16 | |
| | | Ryan Maloney | | 1000m | Overall | (0:08.33) | (0:10.62) | (0:10.94) | (0:11.23) | (0:11.10) | (0:11.83) | | | |
| 2 | 14 | JAYANTHI | 8 | 68.3 | 0:09.05 | 1:04.08 [2] | 0:55.03 [10] | 0:44.26 [9] | 0:33.52 [10] | 0:22.56 [8] | 0:11.69 [4] | 0.15L | 0:33.52 | +1 |
| | | Boris Thornton | | 400m | Overall | (0:09.05) | (0:10.77) | (0:10.74) | (0:10.96) | (0:10.87) | (0:11.69) | | | |
| 3 | 9 | MUSCHIALLI | 10 | 68.9 | 0:08.91 | 1:04.31 [3] | 0:55.40 [9] | 0:44.44 [10] | 0:33.83 [9] | 0:22.65 [10] | 0:11.64 [8] | 1.54L | 0:33.83 | +3 |
| | | Emily Lang | | 800m | Overall | (0:08.91) | (0:10.96) | (0:10.61) | (0:11.18) | (0:11.01) | (0:11.64) | | | |
| 4 | 15 | MISS MIDDLE PARK | 6 | 68.9 | 0:08.79 | 1:04.33 [4] | 0:55.54 [8] | 0:44.84 [8] | 0:34.08 [7] | 0:22.74 [9] | 0:11.65 [9] | 1.62L | 0:34.08 | +8 |
| | | Angela Jones | | 1000m | Overall | (0:08.79) | (0:10.70) | (0:10.76) | (0:11.34) | (0:11.09) | (0:11.65) | | | |
| 5 | 10 | NANAGUI | 4 | 69.8 | 0:08.66 | 1:04.42 [5] | 0:55.76 [6] | 0:45.12 [6] | 0:34.34 [6] | 0:23.04 [6] | 0:11.99 [5] | 2.19L | 0:34.34 | +5 |
| | | James Orman | | 1000m | Overall | (0:08.66) | (0:10.64) | (0:10.78) | (0:11.30) | (0:11.05) | (0:11.99) | | | |
| 6 | 3 | RALPHIE | 3 | 68.3 | 0:08.68 | 1:04.82 [6] | 0:56.14 [7] | 0:45.50 [7] | 0:34.56 [8] | 0:23.42 [7] | 0:12.18 [7] | 4.5L | 0:34.56 | -2 |
| | | Bailey Wheeler | | 1000m | Overall | (0:08.68) | (0:10.64) | (0:10.94) | (0:11.14) | (0:11.24) | (0:12.18) | | | |
| 7 | 8 | INTRODUCING | 7 | 72.5 | 0:08.33 | 1:04.89 [7] | 0:56.56 [3] | 0:46.37 [2] | 0:35.45 [3] | 0:23.90 [3] | 0:12.41 [6] | 4.96L | 0:35.45 | +4 |
| | | Cody Collis | | 1000m | Overall | (0:08.33) | (0:10.19) | (0:10.92) | (0:11.55) | (0:11.49) | (0:12.41) | | | |
| 8 | 16 | LENNIC | 14 | 72.9 | 0:08.20 | 1:05.10 [8] | 0:56.90 [1] | 0:46.72 [1] | 0:35.77 [1] | 0:24.53 [1] | 0:13.06 [1] | 6.19L | 0:35.77 | -2 |
| | | Nozi Tomizawa | | 1000m | Overall | (0:08.20) | (0:10.18) | (0:10.95) | (0:11.24) | (0:11.47) | (0:13.06) | | | |
| 9 | 12 | MATILLY | 1 | 72.2 | 0:08.28 | 1:05.36 [9] | 0:57.08 [2] | 0:46.81 [3] | 0:35.94 [2] | 0:24.39 [2] | 0:13.00 [3] | 7.69L | 0:35.94 | +1 |
| | | Kyle Wilson-Taylor | | 1000m | Overall | (0:08.28) | (0:10.27) | (0:10.87) | (0:11.55) | (0:11.39) | (0:13.00) | | | |
| 10 | 11 | BURNISH GOLD | 5 | 69.2 | 0:08.46 | 1:06.27 [10] | 0:57.81 [5] | 0:47.25 [5] | 0:36.36 [5] | 0:25.05 [5] | 0:13.26 [10] | 13.07L | 0:36.36 | -4 |
| | | Melea Castle | | 1000m | Overall | (0:08.46) | (0:10.56) | (0:10.89) | (0:11.31) | (0:11.79) | (0:13.26) | | | |

Scratched: Glorious Ruby (#13), Rejoiced (#4), Immoral (#2), Vodka Martini (#1), Liquor (#7), Defiant Spirit (#6), Depth Charge (#17)

Report Created: Sat 3 August 2024 13:06 GMT+10 (Note: Timing is based on position data)

- [] Ranking at each section and finish
- -:--.-- No data available at this section

NA No data available

SCN Saddle cloth number

DNF Did not finish

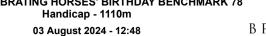
DNT Did not track



| Horse/Jockey Name | Brereton |
|--------------------------------|-------------------|
| Final Rank | 1 |
| Fastest Section Time (Section) | 0:08.33 (Overall) |
| Top Speed [km/h] (Section) | 69.6 (1000m) |
| Race State | Finished |



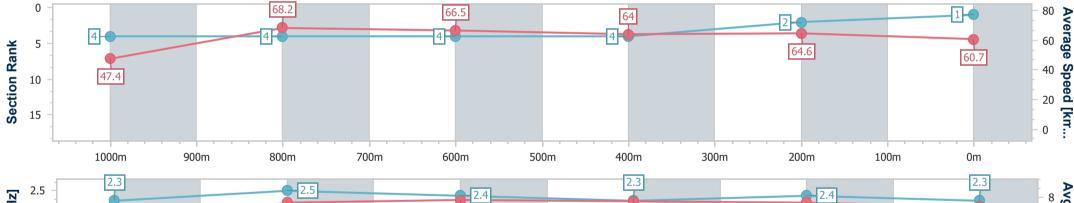
Doomben QLD Professional Race 3: CELEBRATING HORSES' BIRTHDAY BENCHMARK 78

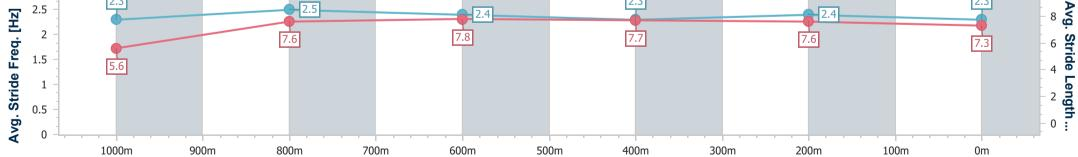




Track Rating: Soft 5, Weather: Fine, Rail Position: +4.5m Entire

| Section | Overall | 1000m | 800m | 600m | 400m | 200m | | | |
|------------------------|--------------------------|--------------------------|--------------------------|--------------------------|--------------------------|--------------------------|--|--|--|
| Section Times | 1:04.05 [1] (0:08.33) | 0:55.72 [4] (0:10.62) | 0:45.10 [4] (0:10.94) | 0:34.16 [4] (0:11.23) | 0:22.93 [4] (0:11.10) | 0:11.83 [2] (0:11.83) | | | |
| Average Speed [km/h] | 47.4 | 68.2 | 66.5 | 64.0 | 64.6 | 60.7 | | | |
| Top Speed [km/h] | 67.7 | 69.6 | 67.6 | 66.0 | 66.5 | 64.2 | | | |
| Avg. Dist. to Rail [m] | 7.6 | 2.8 | 1.6 | 0.9 | 1.8 | 1.1 | | | |
| Avg. Stride Freq. [Hz] | 2.3 | 2.5 | 2.4 | 2.3 | 2.4 | 2.3 | | | |
| Avg. Stride Length [m] | 5.6 | 7.6 | 7.8 | 7.7 | 7.6 | 7.3 | | | |





Report Created: Sat 3 August 2024 13:06 GMT+10

[] Ranking at each section and finish

-:--- No data available at this section

NA No data available



Page 2/11

| Horse/Jockey Name | Jayanthi |
|--------------------------------|-------------------|
| Final Rank | 2 |
| Fastest Section Time (Section) | 0:09.05 (Overall) |
| Top Speed [km/h] (Section) | 68.3 (400m) |
| Race State | Finished |

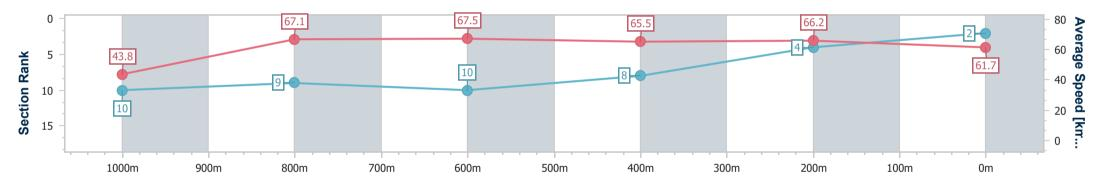


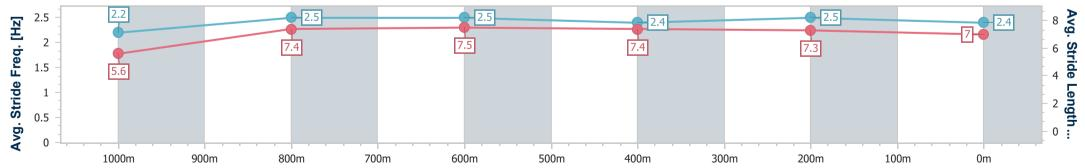
Doomben QLD Professional **Race 3: CELEBRATING HORSES' BIRTHDAY BENCHMARK 78** Handicap - 1110m



03 August 2024 - 12:48 Track Rating: Soft 5, Weather: Fine, Rail Position: +4.5m Entire

| | Section | Overall | 1000m | 800m | 600m | 400m | 200m | | | |
|---|------------------------|--------------------------|---------------------------|--------------------------|---------------------------|--------------------------|--------------------------|--|--|--|
| | Section Times | 1:04.08 [2] (0:09.05) | 0:55.03 [10] (0:10.77) | 0:44.26 [9] (0:10.74) | 0:33.52 [10] (0:10.96) | 0:22.56 [8] (0:10.87) | 0:11.69 [4] (0:11.69) | | | |
| - | Average Speed [km/h] | 43.8 | 67.1 | 67.5 | 65.5 | 66.2 | 61.7 | | | |
| | Top Speed [km/h] | 63.9 | 68.1 | 67.9 | 67.6 | 68.3 | 65.9 | | | |
| | Avg. Dist. to Rail [m] | 5.7 | 1.9 | 1.1 | 0.6 | 1.6 | 3.9 | | | |
| | Avg. Stride Freq. [Hz] | 2.2 | 2.5 | 2.5 | 2.4 | 2.5 | 2.4 | | | |
| | Avg. Stride Length [m] | 5.6 | 7.4 | 7.5 | 7.4 | 7.3 | 7.0 | | | |





Report Created: Sat 3 August 2024 13:06 GMT+10

Ranking at each section and finish []

No data available at this section (-1) =

No data available NA



Page 3/11

| Horse/Jockey Name | Muschialli |
|--------------------------------|-------------------|
| Final Rank | 3 |
| Fastest Section Time (Section) | 0:08.91 (Overall) |
| Top Speed [km/h] (Section) | 68.9 (800m) |
| Race State | Finished |

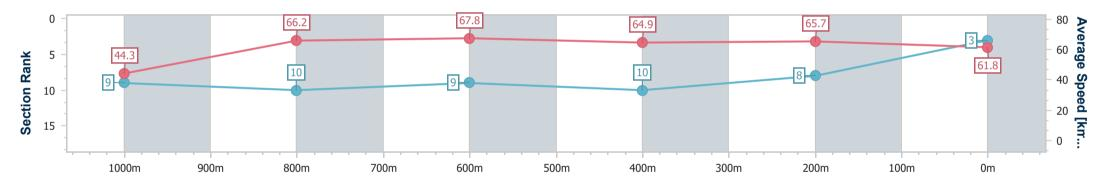


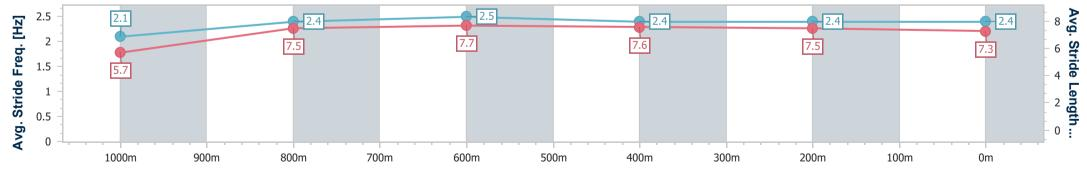


03 August 2024 - 12:48 Track Rating: Soft 5, Weather: Fine, Rail Position: +4.5m Entire

| Section | Overall | 1000m | 800m | 600m | 400m | 200m | | | | |
|------------------------|--------------------------|--------------------------|---------------------------|--------------------------|---------------------------|--------------------------|--|--|--|--|
| Section Times | 1:04.31 [3] (0:08.91) | 0:55.40 [9] (0:10.96) | 0:44.44 [10] (0:10.61) | 0:33.83 [9] (0:11.18) | 0:22.65 [10] (0:11.01) | 0:11.64 [8] (0:11.64) | | | | |
| Average Speed [km/h] | 44.3 | 66.2 | 67.8 | 64.9 | 65.7 | 61.8 | | | | |
| Top Speed [km/h] | 61.5 | 68.6 | 68.9 | 66.6 | 67.9 | 64.7 | | | | |
| Avg. Dist. to Rail [m] | 6.6 | 1.7 | 0.4 | 1.3 | 4.7 | 7.6 | | | | |
| Avg. Stride Freq. [Hz] | 2.1 | 2.4 | 2.5 | 2.4 | 2.4 | 2.4 | | | | |
| Avg. Stride Length [m] | 5.7 | 7.5 | 7.7 | 7.6 | 7.5 | 7.3 | | | | |

TAB





Report Created: Sat 3 August 2024 13:06 GMT+10

[] Ranking at each section and finish

-:--- No data available at this section

NA No data available



Page 4/11

| Horse/Jockey Name | Miss Middle Park |
|--------------------------------|-------------------|
| Final Rank | 4 |
| Fastest Section Time (Section) | 0:08.79 (Overall) |
| Top Speed [km/h] (Section) | 68.9 (1000m) |
| Race State | Finished |



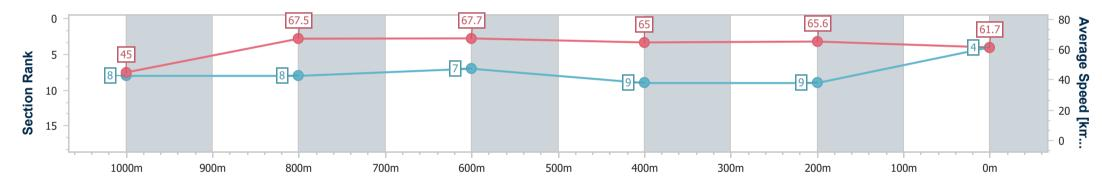
Doomben QLD Professional Race 3: CELEBRATING HORSES' BIRTHDAY BENCHMARK 78

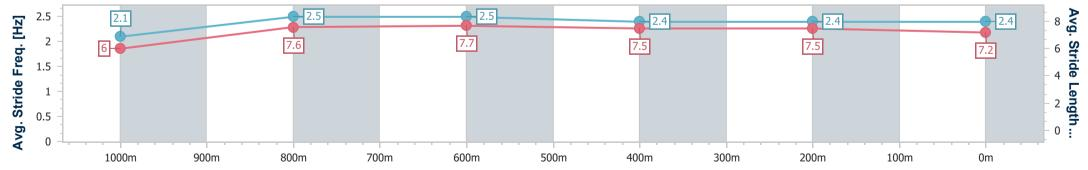
ELEBRATING HORSES' BIRTHDAY BENCHMARK 78 Handicap - 1110m 03 August 2024 - 12:48 B



Track Rating: Soft 5, Weather: Fine, Rail Position: +4.5m Entire

| Section | Overall | 1000m | 800m | 600m | 400m | 200m |
|------------------------|--------------------------|--------------------------|--------------------------|--------------------------|--------------------------|--------------------------|
| Section Times | 1:04.33 [4] (0:08.79) | 0:55.54 [8] (0:10.70) | 0:44.84 [8] (0:10.76) | 0:34.08 [7] (0:11.34) | 0:22.74 [9] (0:11.09) | 0:11.65 [9] (0:11.65) |
| Average Speed [km/h] | 45.0 | 67.5 | 67.7 | 65.0 | 65.6 | 61.7 |
| Top Speed [km/h] | 65.9 | 68.9 | 68.8 | 67.3 | 66.7 | 66.5 |
| Avg. Dist. to Rail [m] | 3.8 | 0.8 | 2.7 | 4.1 | 5.5 | 5.4 |
| Avg. Stride Freq. [Hz] | 2.1 | 2.5 | 2.5 | 2.4 | 2.4 | 2.4 |
| Avg. Stride Length [m] | 6.0 | 7.6 | 7.7 | 7.5 | 7.5 | 7.2 |





Report Created: Sat 3 August 2024 13:06 GMT+10

[] Ranking at each section and finish

-:--- No data available at this section

NA No data available



Page 5/11

| Horse/Jockey Name | Nanagui |
|--------------------------------|-------------------|
| Final Rank | 5 |
| Fastest Section Time (Section) | 0:08.66 (Overall) |
| Гор Speed [km/h] (Section) | 69.8 (1000m) |
| Race State | Finished |

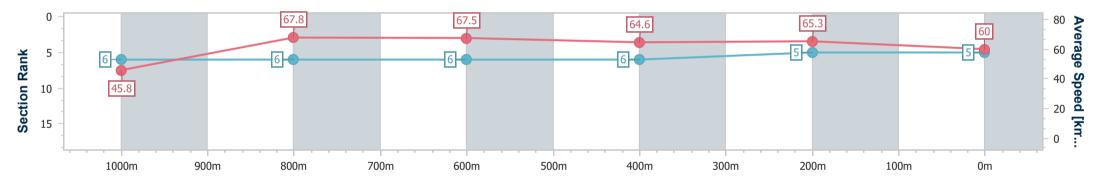


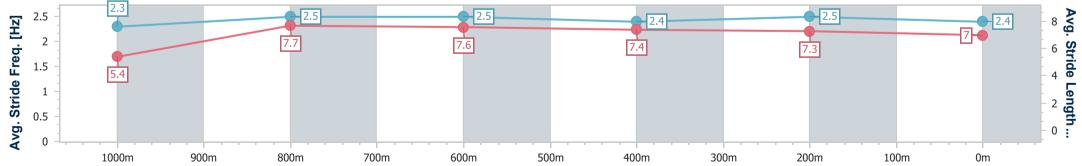
Doomben QLD Professional Race 3: CELEBRATING HORSES' BIRTHDAY BENCHMARK 78 Handicap - 1110m



03 August 2024 - 12:48 Track Rating: Soft 5, Weather: Fine, Rail Position: +4.5m Entire

| Section | Overall | 1000m | 800m | 600m | 400m | 200m | | | | |
|------------------------|--------------------------|--------------------------|--------------------------|--------------------------|--------------------------|--------------------------|--|--|--|--|
| Section Times | 1:04.42 [5] (0:08.66) | 0:55.76 [6] (0:10.64) | 0:45.12 [6] (0:10.78) | 0:34.34 [6] (0:11.30) | 0:23.04 [6] (0:11.05) | 0:11.99 [5] (0:11.99) | | | | |
| Average Speed [km/h] | 45.8 | 67.8 | 67.5 | 64.6 | 65.3 | 60.0 | | | | |
| Top Speed [km/h] | 65.8 | 69.8 | 69.0 | 66.1 | 66.3 | 64.7 | | | | |
| Avg. Dist. to Rail [m] | 2.4 | 1.0 | 2.3 | 2.0 | 2.6 | 3.4 | | | | |
| Avg. Stride Freq. [Hz] | 2.3 | 2.5 | 2.5 | 2.4 | 2.5 | 2.4 | | | | |
| Avg. Stride Length [m] | 5.4 | 7.7 | 7.6 | 7.4 | 7.3 | 7.0 | | | | |





Report Created: Sat 3 August 2024 13:06 GMT+10

[] Ranking at each section and finish

-:--- No data available at this section

NA No data available



Page 6/11

| Horse/Jockey Name | Ralphie |
|--------------------------------|-------------------|
| Final Rank | 6 |
| Fastest Section Time (Section) | 0:08.68 (Overall) |
| Top Speed [km/h] (Section) | 68.3 (1000m) |
| Race State | Finished |

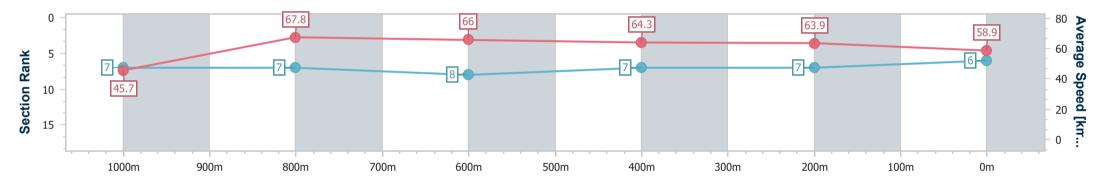


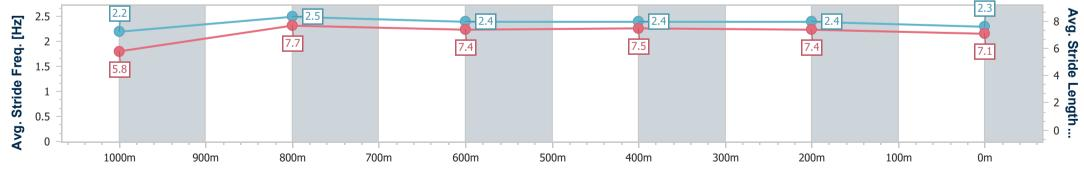


03 August 2024 - 12:48 Track Rating: Soft 5, Weather: Fine, Rail Position: +4.5m Entire

| Section | Overall | 1000m | 800m | 600m | 400m | 200m | | | |
|------------------------|--------------------------|--------------------------|--------------------------|--------------------------|--------------------------|--------------------------|--|--|--|
| Section Times | 1:04.82 [6] (0:08.68) | 0:56.14 [7] (0:10.64) | 0:45.50 [7] (0:10.94) | 0:34.56 [8] (0:11.14) | 0:23.42 [7] (0:11.24) | 0:12.18 [7] (0:12.18) | | | |
| Average Speed [km/h] | 45.7 | 67.8 | 66.0 | 64.3 | 63.9 | 58.9 | | | |
| Top Speed [km/h] | 66.7 | 68.3 | 68.2 | 66.6 | 65.7 | 62.4 | | | |
| Avg. Dist. to Rail [m] | 1.7 | 0.9 | 0.5 | 1.1 | 1.0 | 0.5 | | | |
| Avg. Stride Freq. [Hz] | 2.2 | 2.5 | 2.4 | 2.4 | 2.4 | 2.3 | | | |
| Avg. Stride Length [m] | 5.8 | 7.7 | 7.4 | 7.5 | 7.4 | 7.1 | | | |

TAB





Report Created: Sat 3 August 2024 13:06 GMT+10

[] Ranking at each section and finish

-:--- No data available at this section

NA No data available



Page 7/11

| Horse/Jockey Name | Introducing |
|--------------------------------|-------------------|
| Final Rank | 7 |
| Fastest Section Time (Section) | 0:08.33 (Overall) |
| Top Speed [km/h] (Section) | 72.5 (1000m) |
| Race State | Finished |



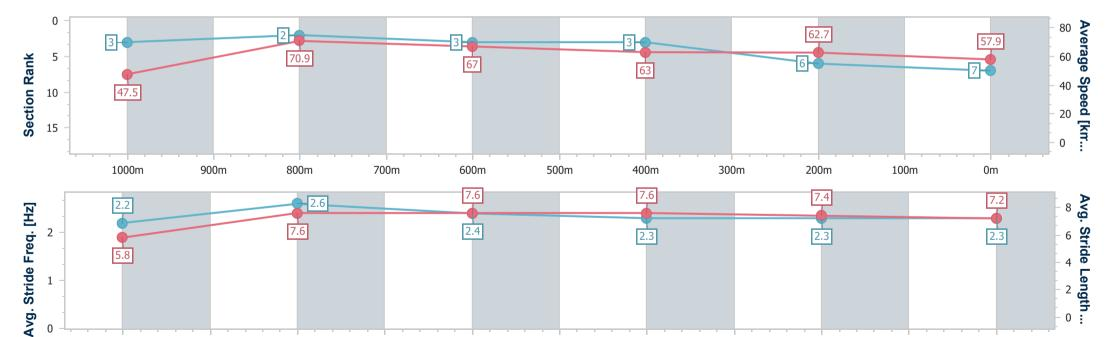
Doomben QLD Professional Race 3: CELEBRATING HORSES' BIRTHDAY BENCHMARK 78

Handicap - 1110m 03 August 2024 - 12:48 BRIS



Track Rating: Soft 5, Weather: Fine, Rail Position: +4.5m Entire

| Section | Overall | 1000m | 800m | 600m | 400m | 200m | | | | |
|------------------------|--------------------------|--------------------------|--------------------------|--------------------------|--------------------------|--------------------------|--|--|--|--|
| Section Times | 1:04.89 [7] (0:08.33) | 0:56.56 [3] (0:10.19) | 0:46.37 [2] (0:10.92) | 0:35.45 [3] (0:11.55) | 0:23.90 [3] (0:11.49) | 0:12.41 [6] (0:12.41) | | | | |
| Average Speed [km/h] | 47.5 | 70.9 | 67.0 | 63.0 | 62.7 | 57.9 | | | | |
| Top Speed [km/h] | 68.9 | 72.5 | 68.5 | 64.6 | 63.9 | 61.8 | | | | |
| Avg. Dist. to Rail [m] | 5.2 | 1.0 | 3.0 | 2.1 | 0.5 | 0.7 | | | | |
| Avg. Stride Freq. [Hz] | 2.2 | 2.6 | 2.4 | 2.3 | 2.3 | 2.3 | | | | |
| Avg. Stride Length [m] | 5.8 | 7.6 | 7.6 | 7.6 | 7.4 | 7.2 | | | | |



Report Created: Sat 3 August 2024 13:06 GMT+10

[] Ranking at each section and finish

-:--- No data available at this section

NA No data available



0m

Page 8/11

100m

| Horse/Jockey Name | Lennic |
|--------------------------------|-------------------|
| Final Rank | 8 |
| Fastest Section Time (Section) | 0:08.20 (Overall) |
| Top Speed [km/h] (Section) | 72.9 (1000m) |
| Race State | Finished |

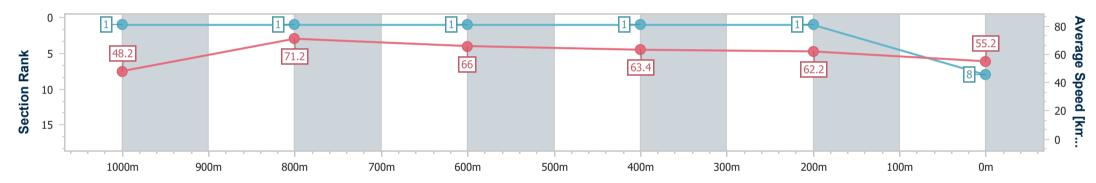


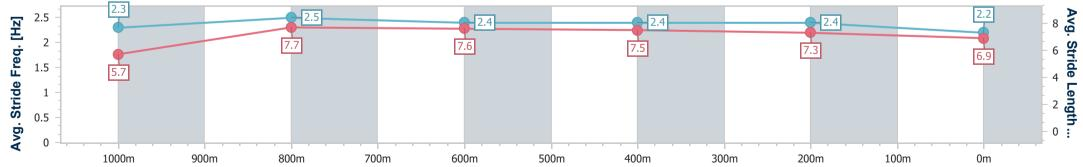


RACING CLUB

Track Rating: Soft 5, Weather: Fine, Rail Position: +4.5m Entire

| Section | Overall | 1000m | 800m | 600m | 400m | 200m | | | |
|------------------------|--------------------------|--------------------------|--------------------------|--------------------------|--------------------------|--------------------------|--|--|--|
| Section Times | 1:05.10 [8] (0:08.20) | 0:56.90 [1] (0:10.18) | 0:46.72 [1] (0:10.95) | 0:35.77 [1] (0:11.24) | 0:24.53 [1] (0:11.47) | 0:13.06 [1] (0:13.06) | | | |
| Average Speed [km/h] | 48.2 | 71.2 | 66.0 | 63.4 | 62.2 | 55.2 | | | |
| Top Speed [km/h] | 69.3 | 72.9 | 69.4 | 65.6 | 64.9 | 59.1 | | | |
| Avg. Dist. to Rail [m] | 10.0 | 3.5 | 0.5 | 1.7 | 2.5 | 1.4 | | | |
| Avg. Stride Freq. [Hz] | 2.3 | 2.5 | 2.4 | 2.4 | 2.4 | 2.2 | | | |
| Avg. Stride Length [m] | 5.7 | 7.7 | 7.6 | 7.5 | 7.3 | 6.9 | | | |





Report Created: Sat 3 August 2024 13:06 GMT+10

Ranking at each section and finish []

No data available at this section (-1) =

No data available NA



Page 9/11

| Horse/Jockey Name | Matilly |
|--------------------------------|-------------------|
| Final Rank | 9 |
| Fastest Section Time (Section) | 0:08.28 (Overall) |
| Top Speed [km/h] (Section) | 72.2 (1000m) |
| Race State | Finished |

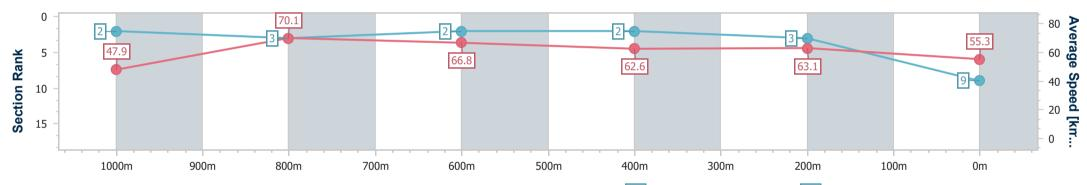


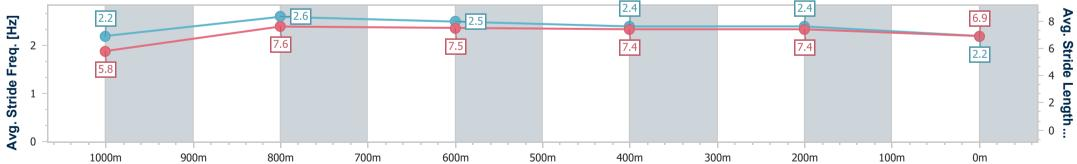
Doomben QLD Professional Race 3: CELEBRATING HORSES' BIRTHDAY BENCHMARK 78 Handicap - 1110m



03 August 2024 - 12:48 Track Rating: Soft 5, Weather: Fine, Rail Position: +4.5m Entire

| Section | Overall | 1000m | 800m | 600m | 400m | 200m | | | | |
|------------------------|--------------------------|--------------------------|--------------------------|--------------------------|--------------------------|--------------------------|--|--|--|--|
| Section Times | 1:05.36 [9] (0:08.28) | 0:57.08 [2] (0:10.27) | 0:46.81 [3] (0:10.87) | 0:35.94 [2] (0:11.55) | 0:24.39 [2] (0:11.39) | 0:13.00 [3] (0:13.00) | | | | |
| Average Speed [km/h] | 47.9 | 70.1 | 66.8 | 62.6 | 63.1 | 55.3 | | | | |
| Top Speed [km/h] | 66.6 | 72.2 | 68.5 | 63.5 | 64.6 | 61.1 | | | | |
| Avg. Dist. to Rail [m] | 1.5 | 0.3 | 1.6 | 1.3 | 1.0 | 0.9 | | | | |
| Avg. Stride Freq. [Hz] | 2.2 | 2.6 | 2.5 | 2.4 | 2.4 | 2.2 | | | | |
| Avg. Stride Length [m] | 5.8 | 7.6 | 7.5 | 7.4 | 7.4 | 6.9 | | | | |





Report Created: Sat 3 August 2024 13:06 GMT+10

[] Ranking at each section and finish

-:--- No data available at this section

NA No data available



Page 10/11

E

Т

| lorse/Jockey Name | Burnish Gold |
|--------------------------------|-------------------|
| Final Rank | 10 |
| Fastest Section Time (Section) | 0:08.46 (Overall) |
| [op Speed [km/h] (Section) | 69.2 (1000m) |
| Race State | Finished |

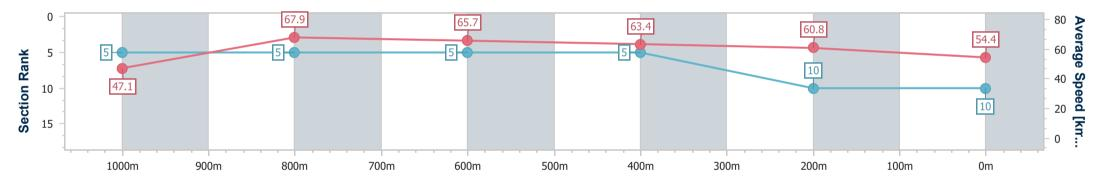


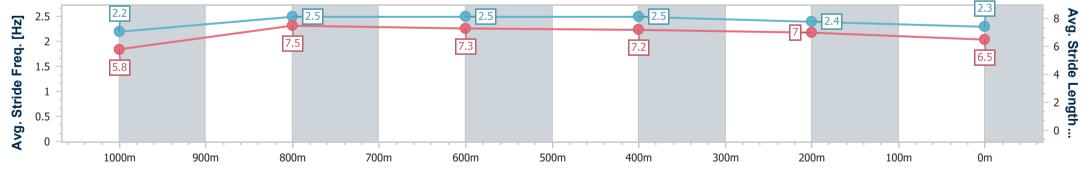


03 August 2024 - 12:48 Track Rating: Soft 5, Weather: Fine, Rail Position: +4.5m Entire

| Section | Overall | 1000m | 800m | 600m | 400m | 200m | | | |
|------------------------|---------------------------|--------------------------|--------------------------|--------------------------|--------------------------|---------------------------|--|--|--|
| Section Times | 1:06.27 [10] (0:08.46) | 0:57.81 [5] (0:10.56) | 0:47.25 [5] (0:10.89) | 0:36.36 [5] (0:11.31) | 0:25.05 [5] (0:11.79) | 0:13.26 [10] (0:13.26) | | | |
| Average Speed [km/h] | 47.1 | 67.9 | 65.7 | 63.4 | 60.8 | 54.4 | | | |
| Top Speed [km/h] | 65.7 | 69.2 | 67.8 | 65.3 | 61.6 | 59.7 | | | |
| Avg. Dist. to Rail [m] | 2.4 | 0.9 | 1.1 | 1.3 | 1.7 | 1.9 | | | |
| Avg. Stride Freq. [Hz] | 2.2 | 2.5 | 2.5 | 2.5 | 2.4 | 2.3 | | | |
| Avg. Stride Length [m] | 5.8 | 7.5 | 7.3 | 7.2 | 7.0 | 6.5 | | | |

TAB





Report Created: Sat 3 August 2024 13:06 GMT+10

[] Ranking at each section and finish

-:--- No data available at this section

NA No data available



Page 11/11