

## Toowoomba QLD Professional

## Race 2: EMPIRE OF JAPAN BENCHMARK 70 Handicap - 1300m

03 August 2024 - 17:45



Track Rating: Good 4, Weather: Fine, Rail Position: True

Section Field		5				Overall 1:18.79 (0:08.23)	1200m 1:10.56 (0:10.64)	1000m 0:59.92 (0:11.32)	800m 0:48.60 (0:11.71)	600m 0:36.89 (0:12.12)	400m 0:24.77 (0:12.40)	Last 600m 0:36.89	
Rank	TAB	B Horse/Jockey	Barrier	Top Speed [km/h]	Fastest Section								Distance Travelled [m]
1	7	TIJUANA TWO STEP	2	68.1	0:08.48	1:18.79 [1]	1:10.31 [5]	0:59.56 [4]	0:48.15 [4]	0:36.49 [3]	0:24.50 [4]	0:36.49	
		Melea Castle		1200m	Overall	(0:08.48)	(0:10.75)	(0:11.41)	(0:11.66)	(0:11.99)	(0:12.30)		
2	2	PERFECT ENCOUNTER	9	67.1	0:08.50	1:19.01 [2]	1:10.51 [6]	0:59.50 [5]	0:47.98 [6]	0:36.34 [5]	0:24.37 [5]	0:36.34	+6
		Dylan Bennett		1200m	Overall	(0:08.50)	(0:11.01)	(0:11.52)	(0:11.64)	(0:11.97)	(0:12.19)		
3	6	ENABLER	4	68.9	0:08.31	1:19.15 [3]	1:10.84 [2]	1:00.23 [2]	0:48.89 [2]	0:37.15 [2]	0:25.13 [1]	0:37.15	+8
		Anthony Allen		1200m	Overall	(0:08.31)	(0:10.61)	(0:11.34)	(0:11.74)	(0:12.02)	(0:12.40)		
4	3	TELEPHONE BOOTH	8	66.1	0:08.61	1:19.30 [4]	1:10.69 [7]	0:59.57 [7]	0:48.22 [7]	0:36.53 [7]	0:24.45 [7]	0:36.53	-2
		Landan Sykes		1200m	Overall	(0:08.61)	(0:11.12)	(0:11.35)	(0:11.69)	(0:12.08)	(0:12.08)		
5	5	VONZITHER	6	68.5	0:08.34	1:19.35 [5]	1:11.01 [3]	1:00.12 [3]	0:48.73 [3]	0:37.00 [4]	0:25.11 [3]	0:37.00	+6
		Les Tilley		1200m	Overall	(0:08.34)	(0:10.89)	(0:11.39)	(0:11.73)	(0:11.89)	(0:12.33)		
6	4	WOWIT'S WILLYWONKA	5	66.8	0:08.47	1:19.95 [6]	1:11.48 [4]	1:00.43 [6]	0:49.02 [5]	0:37.24 [6]	0:25.14 [6]	0:37.24	+1
		Kenji Yoshida		1200m	Overall	(0:08.47)	(0:11.05)	(0:11.41)	(0:11.78)	(0:12.10)	(0:12.40)		
7	1	FUN SPONGE	3	69.8	0:08.23	1:20.49 [7]	1:12.26 [1]	1:01.62 [1]	0:50.30 [1]	0:38.59 [1]	0:26.33 [2]	0:38.59	+2
		Stacey Callow		1200m	Overall	(0:08.23)	(0:10.64)	(0:11.32)	(0:11.71)	(0:12.26)	(0:12.79)		

Scratched: Applecross (#9), Tattle (#8)

Report Created: Sat 3 August 2024 18:34 GMT+10 (Note: Timing is based on position data)

[] Ranking at each section and finish No data available at this section

No data available

NA

DNF DNT

SCN Saddle cloth number Did not finish Did not track





## Toowoomba QLD Professional

## Race 2: EMPIRE OF JAPAN BENCHMARK 70 Handicap - 1300m

03 August 2024 - 17:45



Track Rating: Good 4, Weather: Fine, Rail Position: True

Section 200m Last 600m **Field Times** 0:12.37 0:36.89 (0:12.37)

Rank	TAB	B Horse/Jockey	Barrier	Top Speed [km/h]	Fastest Section		Margin		Distance Travelled [m]
1	7	TIJUANA TWO STEP	2	68.1	0:08.48	0:12.20 [3]	1:18.79	0:36.49	
		Melea Castle		1200m	Overall	(0:12.20)			
2	2	PERFECT ENCOUNTER	9	67.1	0:08.50	0:12.18 [4]	1.3L	0:36.34	+6
		Dylan Bennett		1200m	Overall	(0:12.18)			
3	6	ENABLER	4	68.9	0:08.31	0:12.73 [1]	2.1L	0:37.15	+8
		Anthony Allen		1200m	Overall	(0:12.73)			
4	3	TELEPHONE BOOTH	8	66.1	0:08.61	0:12.37 [5]	2.9L	0:36.53	-2
		Landan Sykes		1200m	Overall	(0:12.37)			
5	5	VONZITHER	6	68.5	0:08.34	0:12.78 [2]	3.1L	0:37.00	+6
		Les Tilley		1200m	Overall	(0:12.78)			
6	4	WOWIT'S WILLYWONKA	5	66.8	0:08.47	0:12.74 [7]	6.6L	0:37.24	+1
		Kenji Yoshida		1200m	Overall	(0:12.74)			
7	1	FUN SPONGE	3	69.8	0:08.23	0:13.54 [6]	9.6L	0:38.59	+2
		Stacey Callow		1200m	Overall	(0:13.54)			

Scratched: Applecross (#9), Tattle (#8)



No data available

NA





# Horse/Jockey Name Tijuana Two Step Final Rank 1 Fastest Section Time (Section) Top Speed [km/h] (Section) 68.1 (1200m) Race State Finished



## Toowoomba QLD Professional

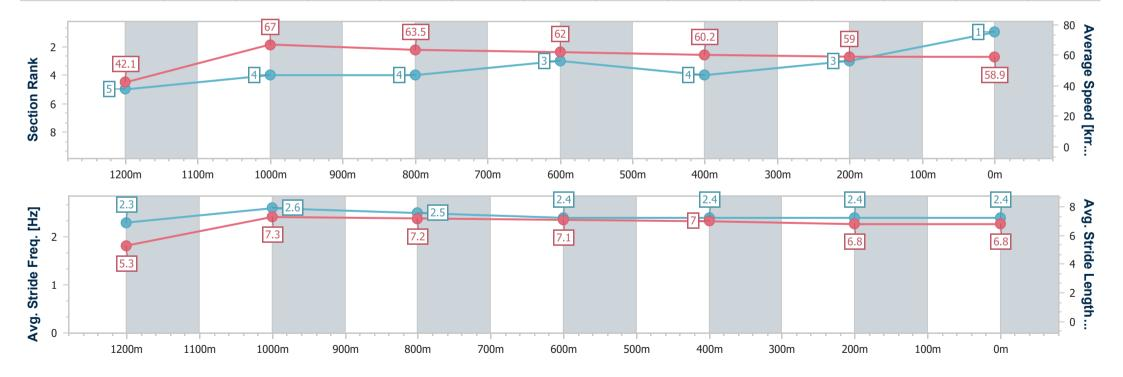
Race 2: EMPIRE OF JAPAN BENCHMARK 70 Handicap - 1300m



03 August 2024 - 17:45

Track Rating: Good 4, Weather: Fine, Rail Position: True

Section	Overall	1200m	1000m	800m	600m	400m	200m
Section Times	1:18.79 [1] (0:08.48)	1:10.31 [5] (0:10.75)	0:59.56 [4] (0:11.41)	0:48.15 [4] (0:11.66)	0:36.49 [3] (0:11.99)	0:24.50 [4] (0:12.30)	0:12.20 [3] (0:12.20)
Average Speed [km/h]	42.1	67.0	63.5	62.0	60.2	59.0	58.9
Top Speed [km/h]	64.9	68.1	65.4	63.1	62.9	60.3	59.5
Avg. Dist. to Rail [m]	1.8	1.0	0.9	1.3	0.7	2.1	1.5
Avg. Stride Freq. [Hz]	2.3	2.6	2.5	2.4	2.4	2.4	2.4
Avg. Stride Length [m]	5.3	7.3	7.2	7.1	7.0	6.8	6.8



Report Created: Sat 3 August 2024 18:34 GMT+10

[] Ranking at each section and finish

-:--- No data available at this section





# Horse/Jockey Name Perfect Encounter Final Rank 2 Fastest Section Time (Section) 0:08.50 (Overall) Top Speed [km/h] (Section) 67.1 (1200m) Race State Finished



## Toowoomba QLD Professional

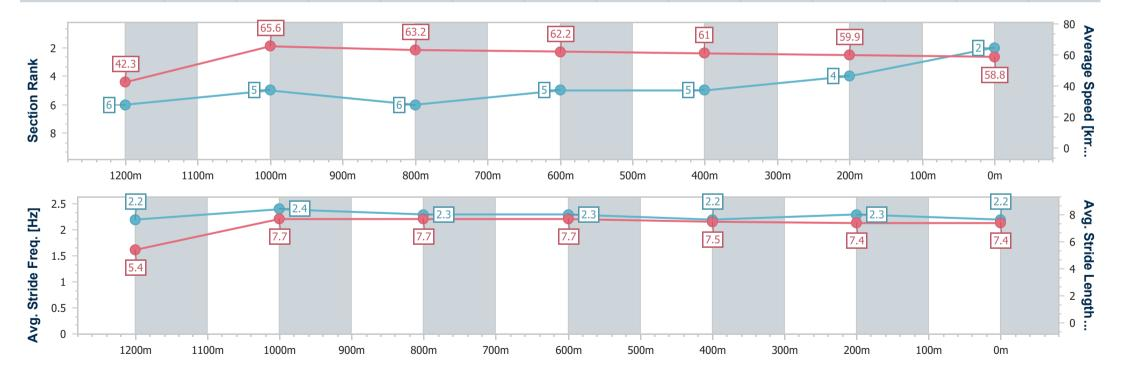
Race 2: EMPIRE OF JAPAN BENCHMARK 70 Handicap - 1300m



03 August 2024 - 17:45

Track Rating: Good 4, Weather: Fine, Rail Position: True

Section	Overall	1200m	1000m	800m	600m	400m	200m
Occuon	Overall	1200111	1000111	000111	000111	400111	200111
Section Times	1:19.01 [2] (0:08.50)	1:10.51 [6] (0:11.01)	0:59.50 [5] (0:11.52)	0:47.98 [6] (0:11.64)	0:36.34 [5] (0:11.97)	0:24.37 [5] (0:12.19)	0:12.18 [4] (0:12.18)
Average Speed [km/h]	42.3	65.6	63.2	62.2	61.0	59.9	58.8
Top Speed [km/h]	63.3	67.1	65.4	62.7	62.7	61.1	60.1
Avg. Dist. to Rail [m]	11.0	4.2	2.6	2.0	3.3	3.7	4.1
Avg. Stride Freq. [Hz]	2.2	2.4	2.3	2.3	2.2	2.3	2.2
Avg. Stride Length [m]	5.4	7.7	7.7	7.7	7.5	7.4	7.4



Report Created: Sat 3 August 2024 18:34 GMT+10

[] Ranking at each section and finish

-:--- No data available at this section





# Horse/Jockey Name Enabler Final Rank 3 Fastest Section Time (Section) 0:08.31 (Overall) Top Speed [km/h] (Section) 68.9 (1200m) Race State Finished



### Toowoomba QLD Professional

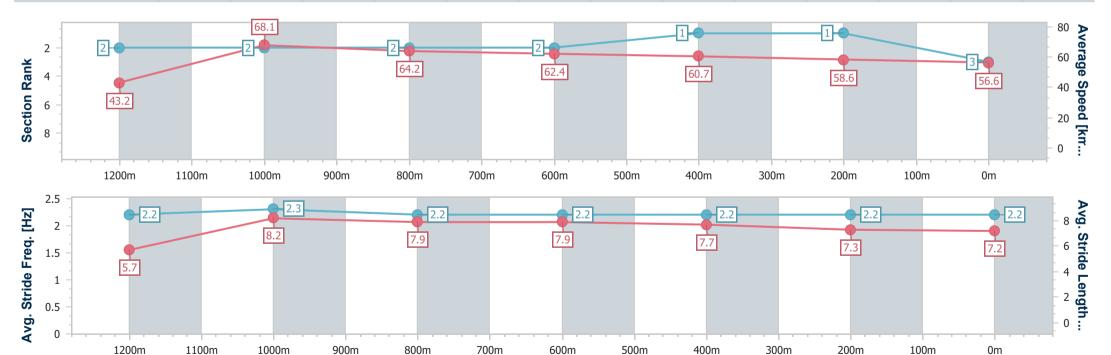
Race 2: EMPIRE OF JAPAN BENCHMARK 70 Handicap - 1300m



03 August 2024 - 17:45

Track Rating: Good 4, Weather: Fine, Rail Position: True

Section	Overall	1200m	1000m	800m	600m	400m	200m
Section Times	1:19.15 [3] (0:08.31)	1:10.84 [2] (0:10.61)	1:00.23 [2] (0:11.34)	0:48.89 [2] (0:11.74)	0:37.15 [2] (0:12.02)	0:25.13 [1] (0:12.40)	0:12.73 [1] (0:12.73)
Average Speed [km/h]	43.2	68.1	64.2	62.4	60.7	58.6	56.6
Top Speed [km/h]	65.7	68.9	66.2	63.8	62.1	60.2	57.8
Avg. Dist. to Rail [m]	6.0	3.3	3.4	4.7	2.8	2.0	0.3
Avg. Stride Freq. [Hz]	2.2	2.3	2.2	2.2	2.2	2.2	2.2
Avg. Stride Length [m]	5.7	8.2	7.9	7.9	7.7	7.3	7.2



Report Created: Sat 3 August 2024 18:34 GMT+10

[] Ranking at each section and finish

-:--- No data available at this section





# Horse/Jockey Name Final Rank Fastest Section Time (Section) Top Speed [km/h] (Section) Race State Telephone Booth 4 0:08.61 (Overall) 66.1 (1200m) Finished



## Toowoomba QLD Professional

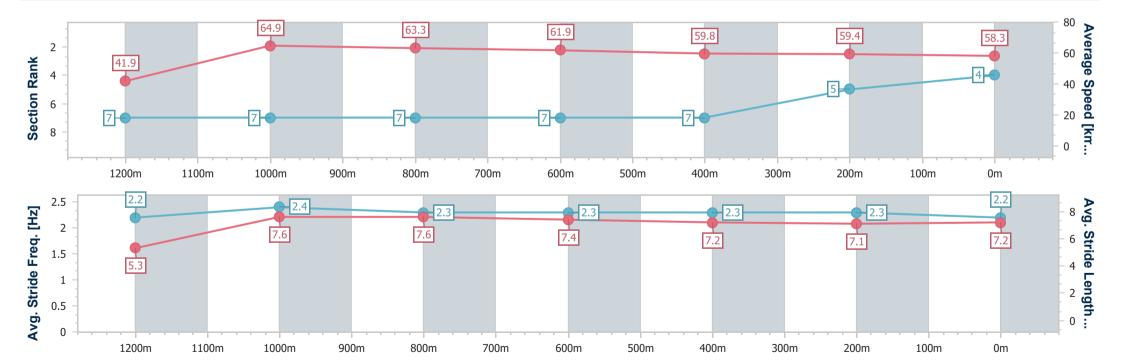
Race 2: EMPIRE OF JAPAN BENCHMARK 70 Handicap - 1300m



03 August 2024 - 17:45

Track Rating: Good 4, Weather: Fine, Rail Position: True

Section	Overall	1200m	1000m	800m	600m	400m	200m
Section Times	1:19.30 [4] (0:08.61)	1:10.69 [7] (0:11.12)	0:59.57 [7] (0:11.35)	0:48.22 [7] (0:11.69)	0:36.53 [7] (0:12.08)	0:24.45 [7] (0:12.08)	0:12.37 [5] (0:12.37)
Average Speed [km/h]	41.9	64.9	63.3	61.9	59.8	59.4	58.3
Top Speed [km/h]	61.3	66.1	64.4	62.4	61.3	60.3	59.7
Avg. Dist. to Rail [m]	7.4	1.7	1.2	1.2	0.7	0.8	3.4
Avg. Stride Freq. [Hz]	2.2	2.4	2.3	2.3	2.3	2.3	2.2
Avg. Stride Length [m]	5.3	7.6	7.6	7.4	7.2	7.1	7.2



Report Created: Sat 3 August 2024 18:34 GMT+10

[] Ranking at each section and finish

-:--- No data available at this section

NA No data available



Page 6/9



# Horse/Jockey Name Final Rank Fastest Section Time (Section) Top Speed [km/h] (Section) Race State Vonzither 5 0:08.34 (Overall) 68.5 (1200m) Finished



## Toowoomba QLD Professional

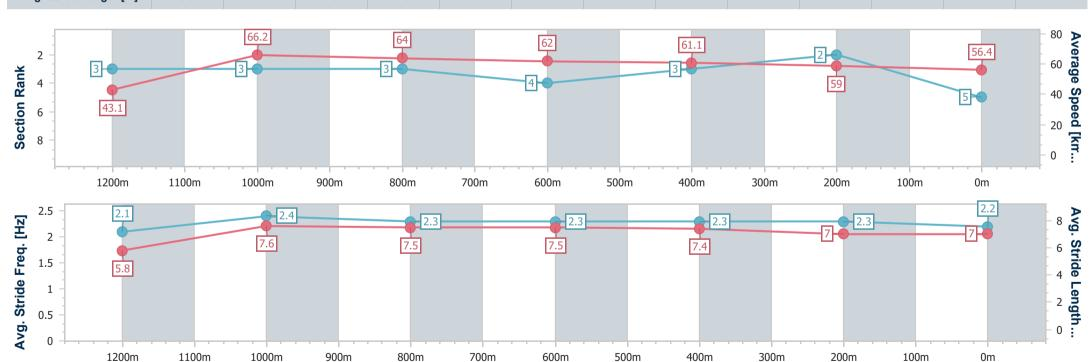
Race 2: EMPIRE OF JAPAN BENCHMARK 70 Handicap - 1300m



03 August 2024 - 17:45

Track Rating: Good 4, Weather: Fine, Rail Position: True

Section	Overall	1200m	1000m	800m	600m	400m	200m
Section Times	1:19.35 [5] (0:08.34)	1:11.01 [3] (0:10.89)	1:00.12 [3] (0:11.39)	0:48.73 [3] (0:11.73)	0:37.00 [4] (0:11.89)	0:25.11 [3] (0:12.33)	0:12.78 [2] (0:12.78)
Average Speed [km/h]	43.1	66.2	64.0	62.0	61.1	59.0	56.4
Top Speed [km/h]	62.9	68.5	65.1	62.6	62.7	61.1	57.8
Avg. Dist. to Rail [m]	8.1	3.2	2.7	2.9	2.0	3.6	3.6
Avg. Stride Freq. [Hz]	2.1	2.4	2.3	2.3	2.3	2.3	2.2
Avg. Stride Length [m]	5.8	7.6	7.5	7.5	7.4	7.0	7.0



Report Created: Sat 3 August 2024 18:34 GMT+10

[] Ranking at each section and finish

-:--- No data available at this section





# Horse/Jockey Name Wowit's Willywonka Final Rank 6 Fastest Section Time (Section) 0:08.47 (Overall) Top Speed [km/h] (Section) 66.8 (1200m) Race State Finished



### Toowoomba QLD Professional

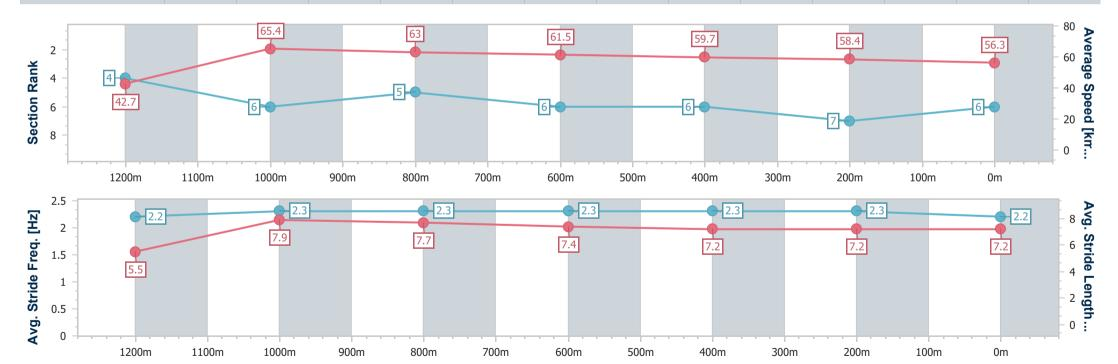
Race 2: EMPIRE OF JAPAN BENCHMARK 70 Handicap - 1300m



03 August 2024 - 17:45

Track Rating: Good 4, Weather: Fine, Rail Position: True

Section	Overall	1200m	1000m	800m	600m	400m	200m
Section Times	1:19.95 [6] (0:08.47)	1:11.48 [4] (0:11.05)	1:00.43 [6] (0:11.41)	0:49.02 [5] (0:11.78)	0:37.24 [6] (0:12.10)	0:25.14 [6] (0:12.40)	0:12.74 [7] (0:12.74)
Average Speed [km/h]	42.7	65.4	63.0	61.5	59.7	58.4	56.3
Top Speed [km/h]	61.3	66.8	65.2	62.7	61.7	60.4	58.4
Avg. Dist. to Rail [m]	8.3	2.0	0.4	1.5	1.8	1.9	4.0
Avg. Stride Freq. [Hz]	2.2	2.3	2.3	2.3	2.3	2.3	2.2
Avg. Stride Length [m]	5.5	7.9	7.7	7.4	7.2	7.2	7.2



Report Created: Sat 3 August 2024 18:34 GMT+10

[] Ranking at each section and finish

-:--- No data available at this section

NA No data available



Page 8/9



# Horse/Jockey Name Fun Sponge Final Rank 7 Fastest Section Time (Section) 0:08.23 (Overall) Top Speed [km/h] (Section) 69.8 (1200m) Race State Finished



### Toowoomba QLD Professional

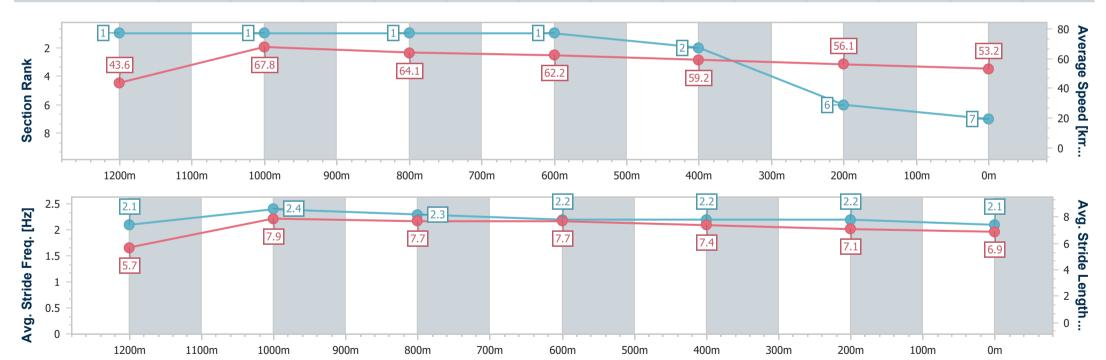
Race 2: EMPIRE OF JAPAN BENCHMARK 70 Handicap - 1300m



03 August 2024 - 17:45

Track Rating: Good 4, Weather: Fine, Rail Position: True

Section	Overall	1200m	1000m	800m	600m	400m	200m
Section Times	1:20.49 [7] (0:08.23)	1:12.26 [1] (0:10.64)	1:01.62 [1] (0:11.32)	0:50.30 [1] (0:11.71)	0:38.59 [1] (0:12.26)	0:26.33 [2] (0:12.79)	0:13.54 [6] (0:13.54)
Average Speed [km/h]	43.6	67.8	64.1	62.2	59.2	56.1	53.2
Top Speed [km/h]	66.0	69.8	66.9	63.1	62.0	57.3	54.7
Avg. Dist. to Rail [m]	4.1	2.5	2.7	3.0	1.8	1.3	2.1
Avg. Stride Freq. [Hz]	2.1	2.4	2.3	2.2	2.2	2.2	2.1
Avg. Stride Length [m]	5.7	7.9	7.7	7.7	7.4	7.1	6.9



Report Created: Sat 3 August 2024 18:34 GMT+10

[] Ranking at each section and finish

-:--- No data available at this section

