

Race 1: CANADIAN CLUB QTIS Three-Year-Old Maiden Handicap - 1200m

04 August 2024 - 12:24



Track Rating: Soft 5, Weather: Fine, Rail Position: +8m Entire

Section Field		S				Overall 1:12.35 (0:13.77)	1000m 0:58.58 (0:11.41)	800m 0:47.17 (0:12.10)	600m 0:35.07 (0:11.74)	400m 0:23.33 (0:11.36)	200m 0:11.97 (0:11.97)		Last 600m 0:35.07	
Rank	TAB	Horse/Jockey	Barrier	Top Speed [km/h]	Fastest Section							Margin		Distance Travelled [m]
1	2	HOFFMAN	3	65.2	0:11.19	1:12.35 [1]	0:58.14 [6]	0:46.38 [6]	0:34.69 [4]	0:23.04 [4]	0:11.85 [2]	1:12.35	0:34.69	
		James Orman		400m	400m	(0:14.21)	(0:11.76)	(0:11.69)	(0:11.65)	(0:11.19)	(0:11.85)			
2	4	KING SPIRIT	2	65.8	0:11.17	1:12.37 [2]	0:58.39 [4]	0:46.82 [3]	0:34.82 [3]	0:23.16 [3]	0:11.99 [1]	0.1L	0:34.82	-7
		Bailey Wheeler		400m	400m	(0:13.98)	(0:11.57)	(0:12.00)	(0:11.66)	(0:11.17)	(0:11.99)			
3	10	CREATIVITY MISS	6	65.2	0:11.26	1:12.48 [3]	0:57.92 [9]	0:46.15 [8]	0:34.32 [8]	0:22.67 [9]	0:11.41 [8]	0.6L	0:34.32	-3
		Cody Collis		400m	400m	(0:14.56)	(0:11.77)	(0:11.83)	(0:11.65)	(0:11.26)	(0:11.41)			
4	12	TARIFA	4	66.1	0:11.49	1:12.66 [4]	0:58.73 [3]	0:46.97 [4]	0:34.84 [5]	0:23.35 [5]	0:11.81 [4]	1.6L	0:34.84	-5
		Kyle Wilson-Taylor		400m	600m	(0:13.93)	(0:11.76)	(0:12.13)	(0:11.49)	(0:11.54)	(0:11.81)			
5	8	BLAKEMORE AVENUE	7	65.9	0:11.37	1:12.67 [5]	0:58.79 [2]	0:47.42 [2]	0:35.39 [1]	0:23.64 [2]	0:12.14 [3]	1.7L	0:35.39	-3
		Angela Jones		Overall	1000m	(0:13.88)	(0:11.37)	(0:12.03)	(0:11.75)	(0:11.50)	(0:12.14)			
6	7	MOET AT MIDNIGHT	8	65.4	0:11.24	1:12.88 [6]	0:58.37 [8]	0:46.44 [9]	0:34.67 [9]	0:23.26 [6]	0:12.02 [5]	2.7L	0:34.67	-1
		Kirk Matheson		400m	400m	(0:14.51)	(0:11.93)	(0:11.77)	(0:11.41)	(0:11.24)	(0:12.02)			
7	11	SILVER TAP	12	64.2	0:11.30	1:12.98 [7]	0:58.71 [7]	0:46.86 [7]	0:35.05 [6]	0:23.35 [7]	0:12.05 [7]	3.1L	0:35.05	+1
		Trudy Thornton		400m	400m	(0:14.27)	(0:11.85)	(0:11.81)	(0:11.70)	(0:11.30)	(0:12.05)			
8	6	HE'S A WEAPON	9	67.5	0:11.41	1:13.49 [8]	0:59.72 [1]	0:48.31 [1]	0:36.19 [2]	0:24.47 [1]	0:12.63 [6]	5.9L	0:36.19	-6
		Madeleine Wishart		1000m	1000m	(0:13.77)	(0:11.41)	(0:12.12)	(0:11.72)	(0:11.84)	(0:12.63)			
9	9	CHAMPAGNE ROUGE	10	64.5	0:11.38	1:13.53 [9]	0:58.88 [10]	0:46.95 [10]	0:35.00 [10]	0:23.42 [10]	0:12.04 [10]	6.1L	0:35.00	-1
		Samantha Collett		400m	400m	(0:14.65)	(0:11.93)	(0:11.95)	(0:11.58)	(0:11.38)	(0:12.04)			
10	14	WANTCHOO	1	63.3	0:11.73	1:14.15 [10]	0:59.99 [5]	0:48.21 [5]	0:36.19 [7]	0:24.40 [8]	0:12.67 [9]	9.6L	0:36.19	-3
		Cejay Graham		Overall	400m	(0:14.16)	(0:11.78)	(0:12.02)	(0:11.79)	(0:11.73)	(0:12.67)			

Scratched: Warrior Head (#1), Best Coffee (#5), Trevatt Court (#13), King Potter (#3)

Report Created: Sun 4 August 2024 12:45 GMT+10 (Note: Timing is based on position data)

[] Ranking at each section and finish .:-..- No data available at this section

NA No data available

SCN Saddle cloth number
DNF Did not finish

DNF Did not finish **DNT** Did not track



Page 1/11



Horse/Jockey Name	Hoffman
Final Rank	1
Fastest Section Time (Section)	0:11.19 (400m)
Top Speed [km/h] (Section)	65.2 (400m)
Race State	Finished



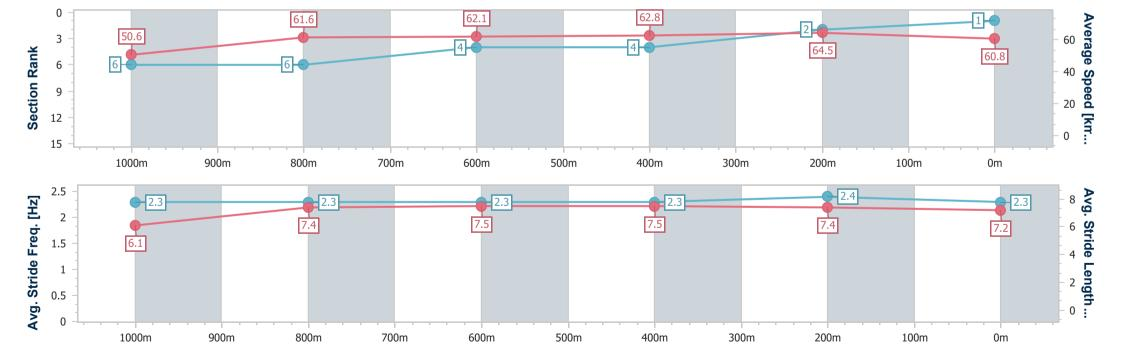
Race 1: CANADIAN CLUB QTIS Three-Year-Old Maiden Handicap - 1200m



04 August 2024 - 12:24

Track Rating: Soft 5, Weather: Fine, Rail Position: +8m Entire

Section	Overall	1000m	800m	600m	400m	200m				
Section Times	1:12.35 [1] (0:14.21)	0:58.14 [6] (0:11.76)	0:46.38 [6] (0:11.69)	0:34.69 [4] (0:11.65)	0:23.04 [4] (0:11.19)	0:11.85 [2] (0:11.85)				
Average Speed [km/h]	50.6	61.6	62.1	62.8	64.5	60.8				
Top Speed [km/h]	63.5	63.2	63.3	64.5	65.2	63.6				
Avg. Dist. to Rail [m]	3.3	2.5	1.4	2.7	5.1	5.9				
Avg. Stride Freq. [Hz]	2.3	2.3	2.3	2.3	2.4	2.3				
Avg. Stride Length [m]	6.1	7.4	7.5	7.5	7.4	7.2				



Report Created: Sun 4 August 2024 12:45 GMT+10

[] Ranking at each section and finish

-:--- No data available at this section

NA No data available



Page 2/11



Horse/Jockey Name	King Spirit
Final Rank	2
Fastest Section Time (Section)	0:11.17 (400m)
Top Speed [km/h] (Section)	65.8 (400m)
Race State	Finished



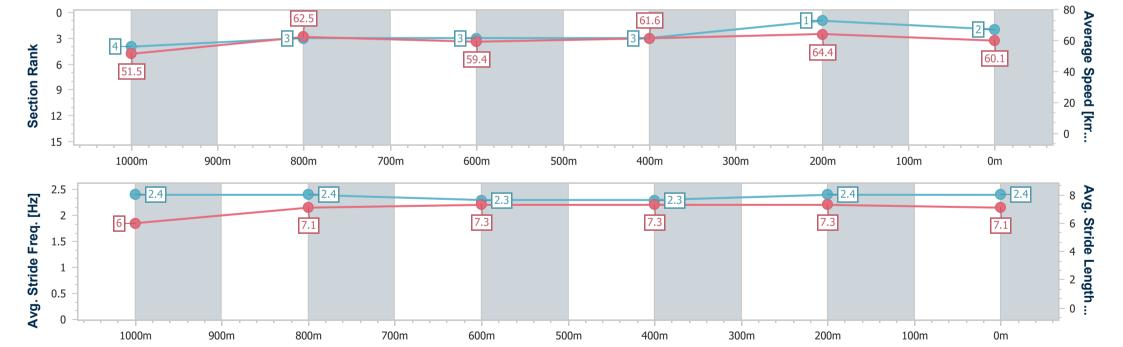
Race 1: CANADIAN CLUB QTIS Three-Year-Old Maiden Handicap - 1200m



04 August 2024 - 12:24

Track Rating: Soft 5, Weather: Fine, Rail Position: +8m Entire

Section	Overall	1000m	800m	600m	400m	200m
Section Times	1:12.37 [2] (0:13.98)	0:58.39 [4] (0:11.57)	0:46.82 [3] (0:12.00)	0:34.82 [3] (0:11.66)	0:23.16 [3] (0:11.17)	0:11.99 [1] (0:11.99)
Average Speed [km/h]	51.5	62.5	59.4	61.6	64.4	60.1
Top Speed [km/h]	63.3	65.2	60.2	64.2	65.8	62.8
Avg. Dist. to Rail [m]	2.7	1.3	0.9	1.0	0.5	1.5
Avg. Stride Freq. [Hz]	2.4	2.4	2.3	2.3	2.4	2.4
Avg. Stride Length [m]	6.0	7.1	7.3	7.3	7.3	7.1



Report Created: Sun 4 August 2024 12:45 GMT+10

[] Ranking at each section and finish

-:--- No data available at this section

NA No data available





Horse/Jockey Name	Creativity Miss
Final Rank	3
Fastest Section Time (Section)	0:11.26 (400m)
Top Speed [km/h] (Section)	65.2 (400m)
Race State	Finished



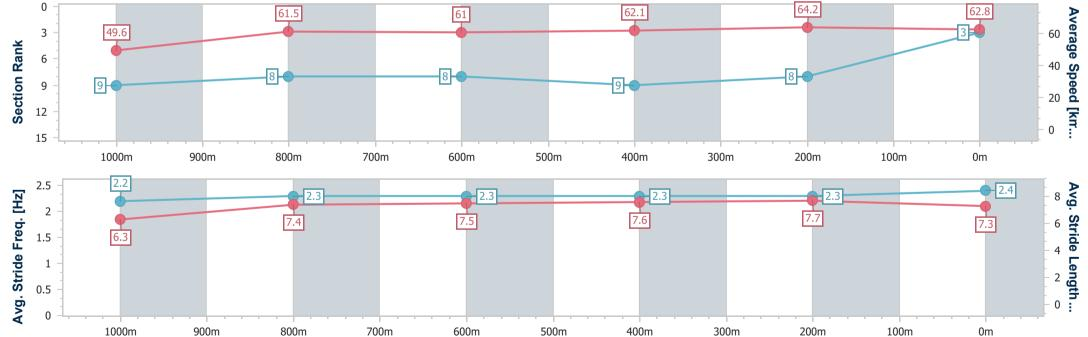
Race 1: CANADIAN CLUB QTIS Three-Year-Old Maiden Handicap - 1200m



04 August 2024 - 12:24

Track Rating: Soft 5, Weather: Fine, Rail Position: +8m Entire

Section	Overall	1000m	800m	600m	400m	200m				
Section Times	1:12.48 [3] (0:14.56)	0:57.92 [9] (0:11.77)	0:46.15 [8] (0:11.83)	0:34.32 [8] (0:11.65)	0:22.67 [9] (0:11.26)	0:11.41 [8] (0:11.41)		'		
Average Speed [km/h]	49.6	61.5	61.0	62.1	64.2	62.8				
Top Speed [km/h]	62.8	63.0	62.2	63.2	65.2	64.1				
Avg. Dist. to Rail [m]	4.5	1.5	0.8	0.9	3.8	6.4				
Avg. Stride Freq. [Hz]	2.2	2.3	2.3	2.3	2.3	2.4				
Avg. Stride Length [m]	6.3	7.4	7.5	7.6	7.7	7.3				



Report Created: Sun 4 August 2024 12:45 GMT+10

[] Ranking at each section and finish

-:--- No data available at this section

NA No data available



Page 4/11



Horse/Jockey Name	Tarifa
Final Rank	4
Fastest Section Time (Section)	0:11.49 (600m)
Top Speed [km/h] (Section)	66.1 (400m)
Race State	Finished



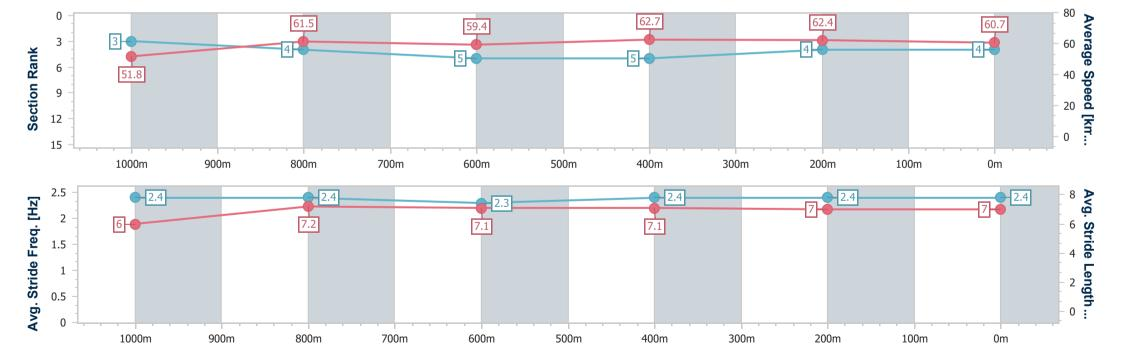
Race 1: CANADIAN CLUB QTIS Three-Year-Old Maiden Handicap - 1200m



04 August 2024 - 12:24

Track Rating: Soft 5, Weather: Fine, Rail Position: +8m Entire

Section	Overall	1000m	800m	600m	400m	200m				
Section Times	1:12.66 [4] (0:13.93)	0:58.73 [3] (0:11.76)	0:46.97 [4] (0:12.13)	0:34.84 [5] (0:11.49)	0:23.35 [5] (0:11.54)	0:11.81 [4] (0:11.81)				
Average Speed [km/h]	51.8	61.5	59.4	62.7	62.4	60.7				
Top Speed [km/h]	64.0	63.7	61.5	65.5	66.1	63.3				
Avg. Dist. to Rail [m]	3.9	1.5	0.7	0.2	0.7	2.1				
Avg. Stride Freq. [Hz]	2.4	2.4	2.3	2.4	2.4	2.4				
Avg. Stride Length [m]	6.0	7.2	7.1	7.1	7.0	7.0				



Report Created: Sun 4 August 2024 12:45 GMT+10

[] Ranking at each section and finish

-:--- No data available at this section

NA No data available





Horse/Jockey Name Final Rank 5 Fastest Section Time (Section) Top Speed [km/h] (Section) Race State Blakemore Avenue 5 0:11.37 (1000m) Finished



Sunshine Coast QLD Professional

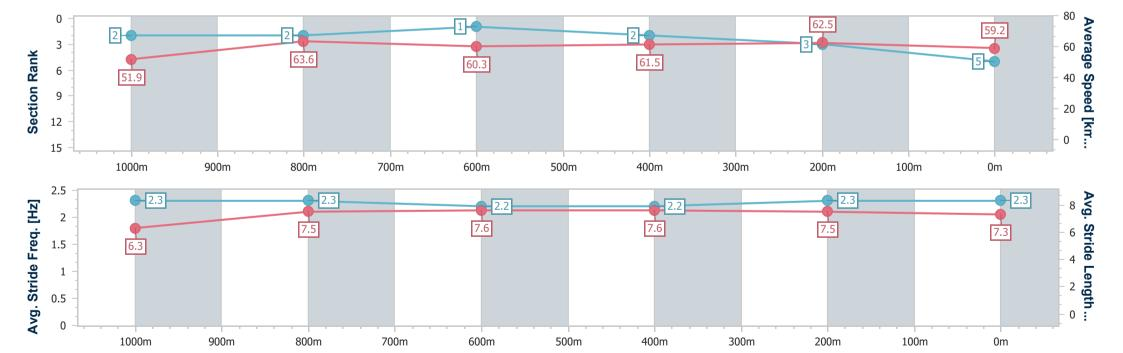
Race 1: CANADIAN CLUB QTIS Three-Year-Old Maiden Handicap - 1200m



04 August 2024 - 12:24

Track Rating: Soft 5, Weather: Fine, Rail Position: +8m Entire

Section	Overall	1000m	800m	600m	400m	200m
Section Times	1:12.67 [5] (0:13.88)	0:58.79 [2] (0:11.37)	0:47.42 [2] (0:12.03)	0:35.39 [1] (0:11.75)	0:23.64 [2] (0:11.50)	0:12.14 [3] (0:12.14)
Average Speed [km/h]	51.9	63.6	60.3	61.5	62.5	59.2
Top Speed [km/h]	65.9	65.7	61.3	62.5	64.1	61.0
Avg. Dist. to Rail [m]	5.1	2.4	1.3	0.5	1.1	0.7
Avg. Stride Freq. [Hz]	2.3	2.3	2.2	2.2	2.3	2.3
Avg. Stride Length [m]	6.3	7.5	7.6	7.6	7.5	7.3



Report Created: Sun 4 August 2024 12:45 GMT+10

[] Ranking at each section and finish

-:--- No data available at this section

NA No data available



Page 6/11



Horse/Jockey Name	Moet At Midnight
Final Rank	6
Fastest Section Time (Section)	0:11.24 (400m)
Top Speed [km/h] (Section)	65.4 (400m)
Race State	Finished



Race 1: CANADIAN CLUB QTIS Three-Year-Old Maiden Handicap - 1200m



04 August 2024 - 12:24

Track Rating: Soft 5, Weather: Fine, Rail Position: +8m Entire

Overall	1000m	800m	600m	400m	200m						
1:12.88 [6] (0:14.51)	0:58.37 [8] (0:11.93)	0:46.44 [9] (0:11.77)	0:34.67 [9] (0:11.41)	0:23.26 [6] (0:11.24)	0:12.02 [5] (0:12.02)						
49.6	61.0	61.7	63.6	63.8	60.1						
64.3	64.2	64.0	64.8	65.4	62.3						
6.2	3.0	1.4	1.0	2.1	2.6						
2.2	2.2	2.2	2.3	2.3	2.2		'				
6.2	7.8	7.7	7.8	7.7	7.5						
	9			9		6		5		6	- 6 - 4 - 2 - 0
900m	800)m	700m	600m	500m	400m	300m	200m	100m	0m	
		2.2		2.2		2.3		2.3		2.2	- 8
	7	7.8		7.7		7.8		7.7		7.5	
	1:12.88 [6] (0:14.51) 49.6 64.3 6.2 2.2 6.2	1:12.88 [6] 0:58.37 [8] (0:14.51) 49.6 61.0 64.3 64.2 6.2 3.0 2.2 2.2 6.2 7.8	1:12.88 [6] 0:58.37 [8] 0:46.44 [9] (0:11.77) 49.6 61.0 61.7 64.3 64.2 64.0 6.2 3.0 1.4 2.2 2.2 2.2 6.2 7.8 7.7	1:12.88 [6] 0:58.37 [8] 0:46.44 [9] 0:34.67 [9] (0:11.45) 49.6 61.0 61.7 63.6 64.3 64.2 64.0 64.8 6.2 3.0 1.4 1.0 2.2 2.2 2.2 2.3 6.2 7.8 7.7 7.8	1:12.88 [6] 0:58.37 [8] 0:46.44 [9] 0:34.67 [9] 0:23.26 [6] (0:14.51) (0:11.93) (0:11.77) (0:11.41) (0:11.24) 49.6 61.0 61.7 63.6 63.8 64.3 64.2 64.0 64.8 65.4 6.2 3.0 1.4 1.0 2.1 2.2 2.2 2.2 2.3 2.3 6.2 7.8 7.7 7.8 7.7	1:12.88 [6] 0:58.37 [8] 0:46.44 [9] 0:34.67 [9] 0:23.26 [6] 0:12.02 [5] (0:14.51) (0:11.93) (0:11.77) (0:11.41) (0:11.24) (0:12.02) 49.6 61.0 61.7 63.6 63.8 60.1 64.3 64.2 64.0 64.8 65.4 62.3 6.2 3.0 1.4 1.0 2.1 2.6 2.2 2.2 2.2 2.3 2.3 2.2 6.2 7.8 7.7 7.8 7.7 7.5	1:12.88 [6] 0:58.37 [8] 0:46.44 [9] 0:34.67 [9] 0:23.26 [6] 0:12.02 [5] (0:14.51) (0:11.93) (0:11.77) (0:11.41) (0:11.24) (0:12.02) (0:1	1:12.88 [6] 0:58.37 [8] 0:46.44 [9] 0:34.67 [9] 0:21.202 [5] (0:11.51) (0:11.93) (0:11.77) (0:11.41) (0:11.24) (0:12.02) (0:12.02) (0:12.02) (0:11.51) (0:11.93) (0:11.77) (0:11.41) (0:11.24) (0:12.02) (0:12	1:12.88 [6] 0:58.37 [8] 0:46.44 [9] 0:34.67 [9] 0:23.26 [6] 0:12.02 [5] (0:14.51) (0:11.93) (0:11.77) (0:11.41) (0:11.24) (0:12.02) 49.6 61.0 61.7 63.6 63.8 60.1 64.3 64.2 64.0 64.8 65.4 62.3 6.2 3.0 1.4 1.0 2.1 2.6 2.2 2.2 2.2 2.3 2.3 2.2 6.2 7.8 7.7 7.8 7.7 7.5	1:12.88 [6] 0:58.37 [8] 0:46.44 [9] 0:34.67 [9] 0:22.26 [6] 0:12.02 [5] (0:14.51) (0:11.93) (0:11.77) (0:11.41) (0:11.24) (0:12.02) (0:1	1:12.88 [6] (0:14.51)

500m

400m

300m

200m

Report Created: Sun 4 August 2024 12:45 GMT+10

900m

800m

700m

600m

[] Ranking at each section and finish

-:--- No data available at this section

1000m

NA No data available



0m

100m



Horse/Jockey Name	Silver Tap
Final Rank	7
Fastest Section Time (Section)	0:11.30 (400m)
Top Speed [km/h] (Section)	64.2 (400m)
Race State	Finished



Race 1: CANADIAN CLUB QTIS Three-Year-Old Maiden Handicap - 1200m



04 August 2024 - 12:24

Track Rating: Soft 5, Weather: Fine, Rail Position: +8m Entire

Section Section Times	Overall 1:12.98 [7] (0:14.27)	1000m 0:58.71 [7] (0:11.85)	800m 0:46.86 [7] (0:11.81)	600m 0:35.05 [6] (0:11.70)	400m 0:23.35 [7] (0:11.30)	200m 0:12.05 [7] (0:12.05)						
Average Speed [km/h]	50.6	61.3	61.8	62.0	63.7	59.8						
Top Speed [km/h]	63.4	63.0	62.9	62.7	64.2	62.7						
Avg. Dist. to Rail [m]	7.8	3.7	2.5	1.4	2.0	2.6						
Avg. Stride Freq. [Hz]	2.3	2.3	2.3	2.3	2.3	2.3						
Avg. Stride Length [m]	6.0	7.3	7.5	7.6	7.6	7.4						
0 3 3 50.6 7 1000m	900m	7		700m	61.8 600m	500m	62 7 400m	300m	7 200m	100m	59.8 7	Average Speed [km
2.5 2 2 3 4 4 4 4 4 4 4 4 4	3	7	.3		7.5		7.6		7.6		7.4	Avg. Stride Length

500m

400m

300m

200m

Report Created: Sun 4 August 2024 12:45 GMT+10

900m

800m

700m

600m

[] Ranking at each section and finish

-:--- No data available at this section

1000m

NA No data available



0m

100m



Horse/Jockey Name He's A Weapon Final Rank Fastest Section Time (Section) Top Speed [km/h] (Section) Race State He's A Weapon 0:11.41 (1000m) Finished



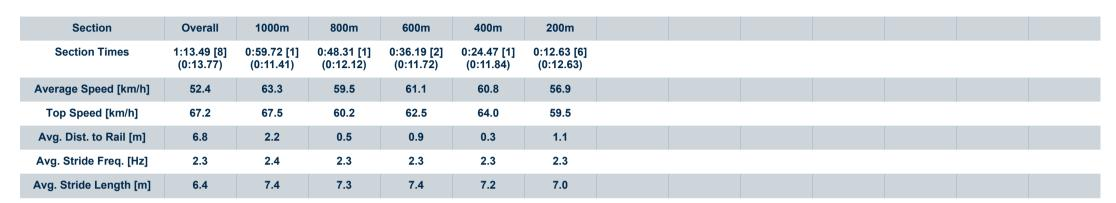
Sunshine Coast QLD Professional

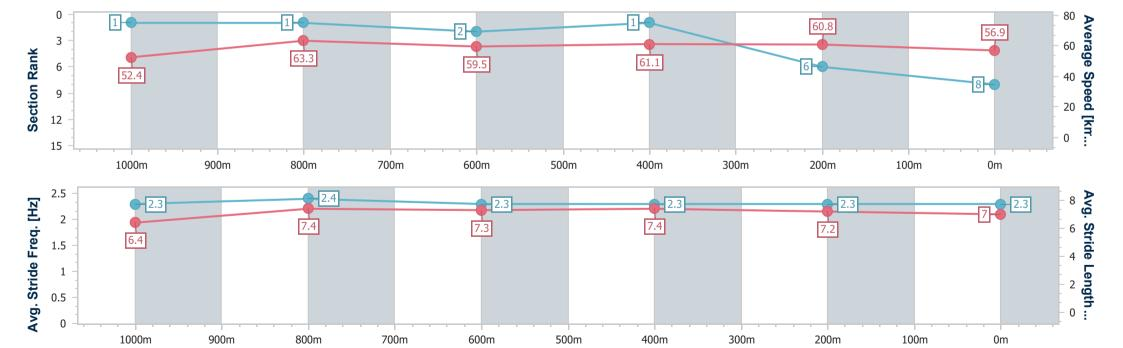
Race 1: CANADIAN CLUB QTIS Three-Year-Old Maiden Handicap - 1200m



04 August 2024 - 12:24

Track Rating: Soft 5, Weather: Fine, Rail Position: +8m Entire





Report Created: Sun 4 August 2024 12:45 GMT+10

[] Ranking at each section and finish

-:--.- No data available at this section

NA No data available



Page 9/11



Horse/Jockey Name	Champagne Rouge
Final Rank	9
Fastest Section Time (Section)	0:11.38 (400m)
Top Speed [km/h] (Section)	64.5 (400m)
Race State	Finished



Race 1: CANADIAN CLUB QTIS Three-Year-Old Maiden Handicap - 1200m



04 August 2024 - 12:24

Track Rating: Soft 5, Weather: Fine, Rail Position: +8m Entire

Section Section Times	Overall 1:13.53 [9]	1000m 0:58.88 [10]	800m 0:46.95 [10]	600m 0:35.00 [10]	400m 0:23.42 [10]	200m 0:12.04 [10]						
Codion Times	(0:14.65)	(0:11.93)	(0:11.95)	(0:11.58)	(0:11.38)	(0:12.04)						
Average Speed [km/h]	49.3	60.8	60.6	62.7	63.1	59.9						
Top Speed [km/h]	61.9	63.2	62.6	64.1	64.5	63.0						
Avg. Dist. to Rail [m]	7.3	2.8	1.5	0.9	1.7	3.3						
Avg. Stride Freq. [Hz]	2.2	2.3	2.3	2.3	2.3	2.3						
Avg. Stride Length [m]	6.1	7.4	7.4	7.6	7.5	7.2						
8 Coction Rank 3 49.3 49.3 10 10 10 10 10 10 10 10 10 10 10 10 10 1		10			10		10		10		59.9	Average Speed [km
2.5 2.2 2.2 2.2 2.2 2.2 2.2 2.2 2.2 2.2	900m	800	2.3	700m	600m	500m	400m 2.3 7.6	300m	200m 2.3 7.5	100m	0m 2.3 7.2	Avg. Stride Length

500m

400m

300m

200m

Report Created: Sun 4 August 2024 12:45 GMT+10

900m

800m

700m

600m

[] Ranking at each section and finish

-:--- No data available at this section

1000m

NA No data available



0m

100m



Horse/Jockey Name	Wantchoo
Final Rank	10
Fastest Section Time (Section)	0:11.73 (400m)
Top Speed [km/h] (Section)	63.3 (Overall)
Race State	Finished



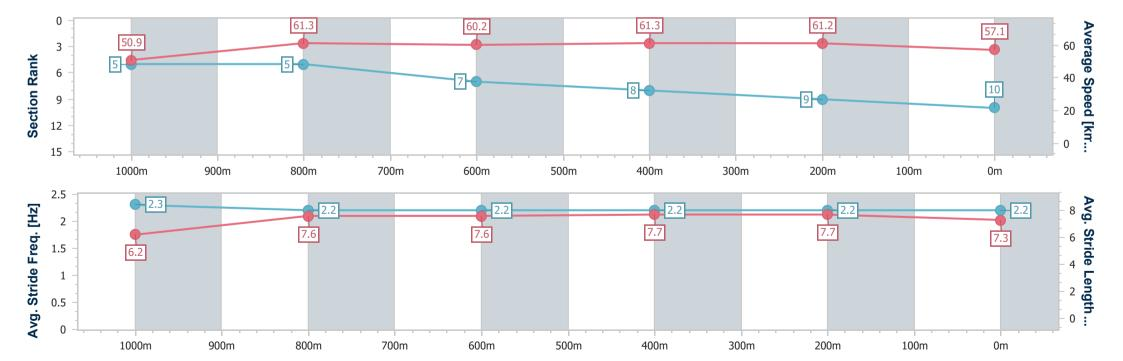
Race 1: CANADIAN CLUB QTIS Three-Year-Old Maiden Handicap - 1200m



04 August 2024 - 12:24

Track Rating: Soft 5, Weather: Fine, Rail Position: +8m Entire

Section	Overall	1000m	800m	600m	400m	200m
Section Times	1:14.15 [10] (0:14.16)	0:59.99 [5] (0:11.78)	0:48.21 [5] (0:12.02)	0:36.19 [7] (0:11.79)	0:24.40 [8] (0:11.73)	0:12.67 [9] (0:12.67)
Average Speed [km/h]	50.9	61.3	60.2	61.3	61.2	57.1
Top Speed [km/h]	63.3	63.2	61.3	62.2	62.8	60.3
Avg. Dist. to Rail [m]	1.7	1.1	0.8	0.5	1.1	2.0
Avg. Stride Freq. [Hz]	2.3	2.2	2.2	2.2	2.2	2.2
Avg. Stride Length [m]	6.2	7.6	7.6	7.7	7.7	7.3



Report Created: Sun 4 August 2024 12:45 GMT+10

[] Ranking at each section and finish

-:--- No data available at this section

NA No data available



Page 11/11