

Race 5: BOOK FOR CLASSIC RACEDAY SATURDAY 28TH SEPTEMBER BENCHMARK 55 Handicap - 1100m

22 August 2024 - 15:22



Track Rating: Good 4, Weather: Fine, Rail Position: +3m Entire

Section Field		3				Overall 1:04.73 (0:08.37)	1000m 0:56.36 (0:11.11)	800m 0:45.25 (0:11.20)	600m 0:34.05 (0:11.13)	400m 0:22.92 (0:11.14)	200m 0:11.78 (0:11.78)		Last 600m 0:34.05	
Rank	TAB	B Horse/Jockey	Barrier	Top Speed [km/h]	Fastest Section							Margin		Distance Travelled [m]
1	9	SUPER FAST	1	67.3	0:08.50	1:04.73 [1]	0:56.23 [2]	0:45.25 [2]	0:34.05 [1]	0:22.92 [1]	0:11.78 [1]	1:04.73	0:34.05	
		Carl Spry		1000m	Overall	(0:08.50)	(0:10.98)	(0:11.20)	(0:11.13)	(0:11.14)	(0:11.78)			
2	6	FLYING SHAMUS	2	66.7	0:08.52	1:04.77 [2]	0:56.25 [3]	0:45.17 [3]	0:33.94 [3]	0:22.59 [3]	0:11.65 [2]	0.22L	0:33.94	+5
		Michael Murphy		400m	Overall	(0:08.52)	(0:11.08)	(0:11.23)	(0:11.35)	(0:10.94)	(0:11.65)			
3	4	WHOSHOTTHEMAGICIAN	3	66.2	0:08.37	1:04.87 [3]	0:56.50 [1]	0:45.39 [1]	0:34.15 [2]	0:22.90 [2]	0:11.69 [3]	0.81L	0:34.15	+5
		Ryan Wiggins		1000m	Overall	(0:08.37)	(0:11.11)	(0:11.24)	(0:11.25)	(0:11.21)	(0:11.69)			
4	11	SENSATIONABULL	10	67.3	0:08.58	1:04.91 [4]	0:56.33 [4]	0:45.10 [6]	0:33.61 [6]	0:22.36 [6]	0:11.34 [4]	1.08L	0:33.61	+0
		Chelsea Jokic		400m	Overall	(0:08.58)	(0:11.23)	(0:11.49)	(0:11.25)	(0:11.02)	(0:11.34)			
5	8	ROY'S ROAD	7	68.3	0:08.97	1:04.95 [5]	0:55.98 [10]	0:44.96 [8]	0:33.35 [8]	0:22.05 [8]	0:11.21 [7]	1.26L	0:33.35	+9
		Sean Cormack		400m	Overall	(0:08.97)	(0:11.02)	(0:11.61)	(0:11.30)	(0:10.84)	(0:11.21)			
6	5	ACOUSTIX	4	66.1	0:08.69	1:05.45 [6]	0:56.76 [5]	0:45.68 [5]	0:34.20 [5]	0:22.91 [5]	0:11.73 [6]	4.2L	0:34.20	+4
		Shae Nielson		1000m	Overall	(0:08.69)	(0:11.08)	(0:11.48)	(0:11.29)	(0:11.18)	(0:11.73)			
7	1	HIGHGROUND	12	67.2	0:08.71	1:05.46 [7]	0:56.75 [6]	0:45.76 [4]	0:34.54 [4]	0:23.12 [4]	0:11.86 [5]	4.29L	0:34.54	+11
		Nikki Olzard		1000m	Overall	(0:08.71)	(0:10.99)	(0:11.22)	(0:11.42)	(0:11.26)	(0:11.86)			
8	3	CAVENTE	11	66.9	0:08.76	1:05.52 [8]	0:56.76 [7]	0:45.60 [7]	0:34.03 [7]	0:22.75 [7]	0:11.73 [8]	4.64L	0:34.03	+10
		Zac Sprie		400m	Overall	(0:08.76)	(0:11.16)	(0:11.57)	(0:11.28)	(0:11.02)	(0:11.73)			
9	10	SEISME	13	66.4	0:08.76	1:05.72 [9]	0:56.96 [8]	0:45.67 [9]	0:34.02 [9]	0:22.76 [9]	0:11.67 [9]	5.79L	0:34.02	+9
		Georgina Cartwright		1000m	Overall	(0:08.76)	(0:11.29)	(0:11.65)	(0:11.26)	(0:11.09)	(0:11.67)			
10	2	DESERT MOON	15	66.5	0:08.78	1:07.07 [10]	0:58.29 [9]	0:46.82 [10]	0:35.20 [10]	0:23.88 [10]	0:12.60 [10]	13.75L	0:35.20	+9
		Jackson Murphy		600m	Overall	(0:08.78)	(0:11.47)	(0:11.62)	(0:11.32)	(0:11.28)	(0:12.60)			

Scratched: Tornado Torque (#12), Orca (#14), Chalkley (#16), Mil Ciento (#7), Harcasion (#15), Sheez Marvellous (#13)

Report Created: Thu 22 August 2024 15:46 GMT+1 (Note: Timing is based on position data)

[] Ranking at each section and finish .:-..- No data available at this section

NA No data available

SCN Saddle cloth number
DNF Did not finish
DNT Did not track

data processed by TRIPLESDATA



Horse/Jockey Name Super Fast Final Rank 1 Fastest Section Time (Section) Top Speed [km/h] (Section) Race State Super Fast 67.3 (1000m) Finished



Mackay QLD Professional

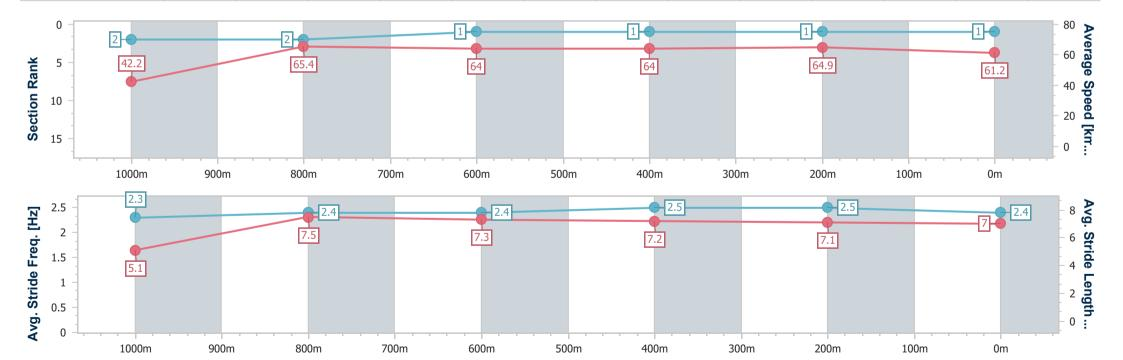
Race 5: BOOK FOR CLASSIC RACEDAY SATURDAY 28TH SEPTEMBER BENCHMARK 55 Handicap - 1100m



22 August 2024 - 15:22

Track Rating: Good 4, Weather: Fine, Rail Position: +3m Entire

Section	Overall	1000m	800m	600m	400m	200m			
Section Times	1:04.73 [1] (0:08.50)	0:56.23 [2] (0:10.98)	0:45.25 [2] (0:11.20)	0:34.05 [1] (0:11.13)	0:22.92 [1] (0:11.14)	0:11.78 [1] (0:11.78)			
Average Speed [km/h]	42.2	65.4	64.0	64.0	64.9	61.2			
Top Speed [km/h]	65.3	67.3	65.2	65.6	66.2	64.2			
Avg. Dist. to Rail [m]	2.1	1.4	1.4	1.1	2.1	2.0			
Avg. Stride Freq. [Hz]	2.3	2.4	2.4	2.5	2.5	2.4			
Avg. Stride Length [m]	5.1	7.5	7.3	7.2	7.1	7.0			



Report Created: Thu 22 August 2024 15:46 GMT+10

[] Ranking at each section and finish

-:--- No data available at this section





Horse/Jockey Name Flying Shamus Final Rank 2 Fastest Section Time (Section) 0:08.52 (Overall) Top Speed [km/h] (Section) 66.7 (400m) Race State Finished



Mackay QLD Professional

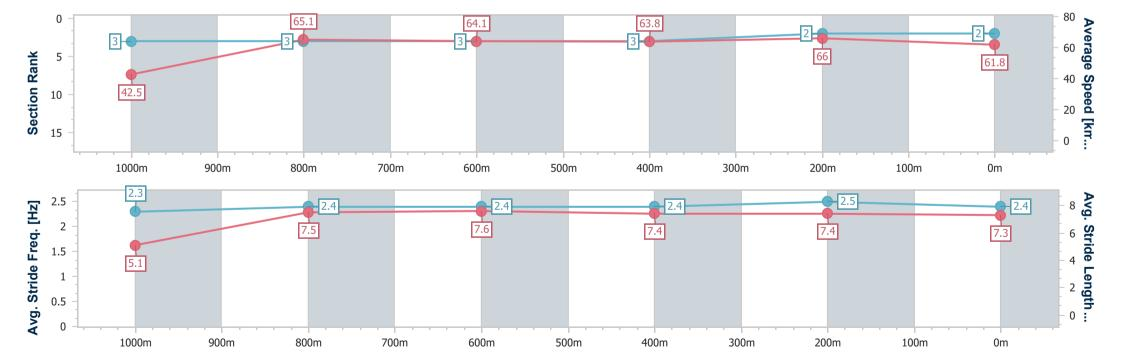
Race 5: BOOK FOR CLASSIC RACEDAY SATURDAY 28TH SEPTEMBER BENCHMARK 55 Handicap - 1100m



22 August 2024 - 15:22

Track Rating: Good 4, Weather: Fine, Rail Position: +3m Entire

0 4	0	4000	000	000	400	000
Section	Overall	1000m	800m	600m	400m	200m
Section Times	1:04.77 [2] (0:08.52)	0:56.25 [3] (0:11.08)	0:45.17 [3] (0:11.23)	0:33.94 [3] (0:11.35)	0:22.59 [3] (0:10.94)	0:11.65 [2] (0:11.65)
Average Speed [km/h]	42.5	65.1	64.1	63.8	66.0	61.8
Top Speed [km/h]	64.3	66.2	65.2	66.0	66.7	64.9
Avg. Dist. to Rail [m]	2.0	0.4	0.6	0.9	1.2	1.0
Avg. Stride Freq. [Hz]	2.3	2.4	2.4	2.4	2.5	2.4
Avg. Stride Length [m]	5.1	7.5	7.6	7.4	7.4	7.3



Report Created: Thu 22 August 2024 15:46 GMT+10

[] Ranking at each section and finish

-:--- No data available at this section





Horse/Jockey Name Whoshotthemagician Final Rank 3 Fastest Section Time (Section) Top Speed [km/h] (Section) Race State Whoshotthemagician 6.02 (1000m) Finished



Mackay QLD Professional

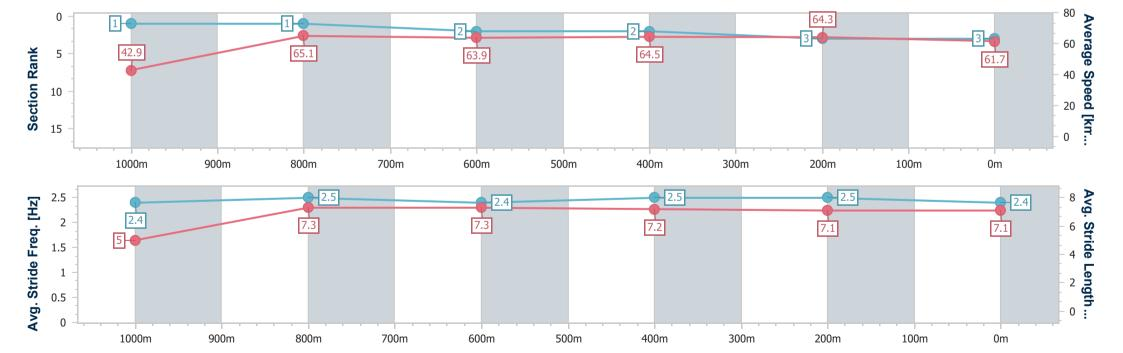
Race 5: BOOK FOR CLASSIC RACEDAY SATURDAY 28TH SEPTEMBER BENCHMARK 55 Handicap - 1100m



22 August 2024 - 15:22

Track Rating: Good 4, Weather: Fine, Rail Position: +3m Entire

	Section	Overall	1000m	800m	600m	400m	200m
	Section Times	1:04.87 [3] (0:08.37)	0:56.50 [1] (0:11.11)	0:45.39 [1] (0:11.24)	0:34.15 [2] (0:11.25)	0:22.90 [2] (0:11.21)	0:11.69 [3] (0:11.69)
	Average Speed [km/h]	42.9	65.1	63.9	64.5	64.3	61.7
	Top Speed [km/h]	64.2	66.2	65.0	65.9	65.1	64.3
	Avg. Dist. to Rail [m]	3.5	0.7	0.3	1.1	1.9	2.8
Ī	Avg. Stride Freq. [Hz]	2.4	2.5	2.4	2.5	2.5	2.4
	Avg. Stride Length [m]	5.0	7.3	7.3	7.2	7.1	7.1



Report Created: Thu 22 August 2024 15:46 GMT+10

[] Ranking at each section and finish

-:--- No data available at this section

NA No data available



Page 4/11



Horse/Jockey Name Final Rank Fastest Section Time (Section) Top Speed [km/h] (Section) Race State Sensationabull 4 67.3 (400m) Finished



Mackay QLD Professional

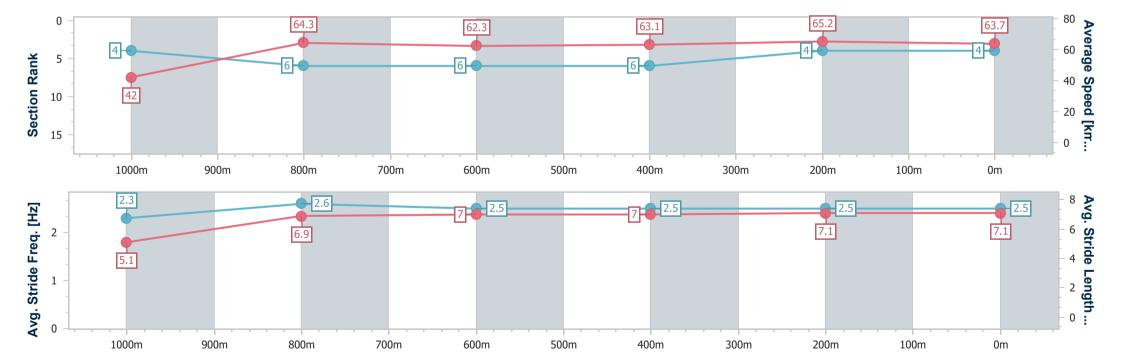
Race 5: BOOK FOR CLASSIC RACEDAY SATURDAY 28TH SEPTEMBER BENCHMARK 55 Handicap - 1100m



22 August 2024 - 15:22

Track Rating: Good 4, Weather: Fine, Rail Position: +3m Entire

Section	Overall	1000m	800m	600m	400m	200m		
Section Times	1:04.91 [4]	0:56.33 [4]	0:45.10 [6]	0:33.61 [6]	0:22.36 [6]	0:11.34 [4]		
	(0:08.58)	(0:11.23)	(0:11.49)	(0:11.25)	(0:11.02)	(0:11.34)		
Average Speed [km/h]	42.0	64.3	62.3	63.1	65.2	63.7		
Top Speed [km/h]	61.7	66.6	65.1	64.4	67.3	65.8		
Avg. Dist. to Rail [m]	4.4	1.0	0.8	2.0	2.4	4.6		
Avg. Stride Freq. [Hz]	2.3	2.6	2.5	2.5	2.5	2.5		
Avg. Stride Length [m]	5.1	6.9	7.0	7.0	7.1	7.1		



Report Created: Thu 22 August 2024 15:46 GMT+10

[] Ranking at each section and finish

-:--- No data available at this section

NA No data available



Page 5/11



Horse/Jockey Name	Roy's Road
Final Rank	5
Fastest Section Time (Section)	0:08.97 (Overall)
Top Speed [km/h] (Section)	68.3 (400m)
Race State	Finished



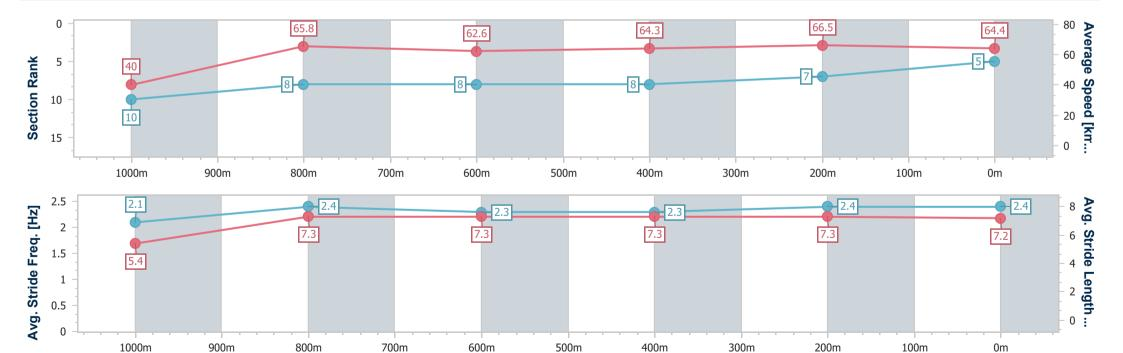
Race 5: BOOK FOR CLASSIC RACEDAY SATURDAY 28TH SEPTEMBER BENCHMARK 55 Handicap - 1100m



22 August 2024 - 15:22

Track Rating: Good 4, Weather: Fine, Rail Position: +3m Entire

Section	Overall	1000m	800m	600m	400m	200m			
Section Times	1:04.95 [5] (0:08.97)	0:55.98 [10] (0:11.02)	0:44.96 [8] (0:11.61)	0:33.35 [8] (0:11.30)	0:22.05 [8] (0:10.84)	0:11.21 [7] (0:11.21)			
Average Speed [km/h]	40.0	65.8	62.6	64.3	66.5	64.4			
Top Speed [km/h]	62.3	67.4	65.5	65.4	68.3	66.5			
Avg. Dist. to Rail [m]	4.8	1.4	3.5	1.7	0.8	0.6			
Avg. Stride Freq. [Hz]	2.1	2.4	2.3	2.3	2.4	2.4			
Avg. Stride Length [m]	5.4	7.3	7.3	7.3	7.3	7.2			



Report Created: Thu 22 August 2024 15:46 GMT+10

[] Ranking at each section and finish

No data available at this section -0----

NA No data available



0m



Horse/Jockey Name Acoustix Final Rank 6 Fastest Section Time (Section) Top Speed [km/h] (Section) Race State Acoustix 6 0:08.69 (Overall) Finished



Mackay QLD Professional

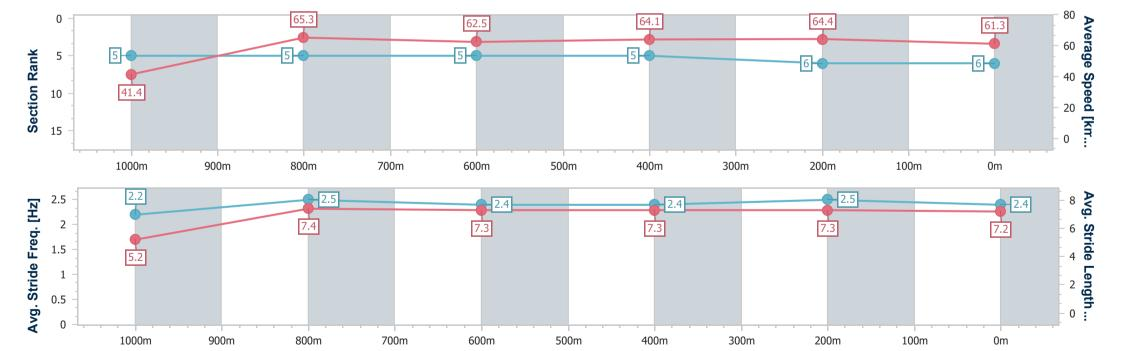
Race 5: BOOK FOR CLASSIC RACEDAY SATURDAY 28TH SEPTEMBER BENCHMARK 55 Handicap - 1100m



22 August 2024 - 15:22

Track Rating: Good 4, Weather: Fine, Rail Position: +3m Entire

Section	Overall	1000m	800m	600m	400m	200m
Section Times	1:05.45 [6] (0:08.69)	0:56.76 [5] (0:11.08)	0:45.68 [5] (0:11.48)	0:34.20 [5] (0:11.29)	0:22.91 [5] (0:11.18)	0:11.73 [6] (0:11.73)
Average Speed [km/h]	41.4	65.3	62.5	64.1	64.4	61.3
Top Speed [km/h]	63.6	66.1	63.7	64.6	65.5	65.6
Avg. Dist. to Rail [m]	4.0	0.9	0.4	0.7	1.1	1.1
Avg. Stride Freq. [Hz]	2.2	2.5	2.4	2.4	2.5	2.4
Avg. Stride Length [m]	5.2	7.4	7.3	7.3	7.3	7.2



Report Created: Thu 22 August 2024 15:46 GMT+10

[] Ranking at each section and finish

-:--- No data available at this section





Horse/Jockey Name	Highground
Final Rank	7
Fastest Section Time (Section)	0:08.71 (Overall)
Top Speed [km/h] (Section)	67.2 (1000m)
Race State	Finished



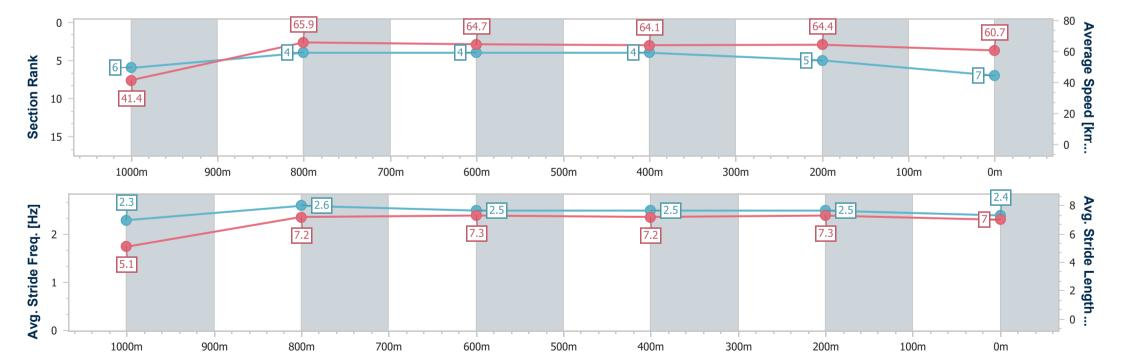
Race 5: BOOK FOR CLASSIC RACEDAY SATURDAY 28TH SEPTEMBER BENCHMARK 55 Handicap - 1100m



22 August 2024 - 15:22

Track Rating: Good 4, Weather: Fine, Rail Position: +3m Entire

Section	Overall	1000m	800m	600m	400m	200m				
Section Times	1:05.46 [7] (0:08.71)	0:56.75 [6] (0:10.99)	0:45.76 [4] (0:11.22)	0:34.54 [4] (0:11.42)	0:23.12 [4] (0:11.26)	0:11.86 [5] (0:11.86)				
Average Speed [km/h]	41.4	65.9	64.7	64.1	64.4	60.7				
Top Speed [km/h]	63.6	67.2	67.2	65.6	65.0	63.3				
Avg. Dist. to Rail [m]	7.0	2.9	2.2	2.6	2.6	2.9				
Avg. Stride Freq. [Hz]	2.3	2.6	2.5	2.5	2.5	2.4				
Avg. Stride Length [m]	5.1	7.2	7.3	7.2	7.3	7.0				



Report Created: Thu 22 August 2024 15:46 GMT+10

[] Ranking at each section and finish

-:--- No data available at this section

NA No data available



Page 8/11



Horse/Jockey Name Cavente Final Rank 8 Fastest Section Time (Section) 0:08.76 (Overall) Top Speed [km/h] (Section) 66.9 (400m) Race State Finished



Mackay QLD Professional

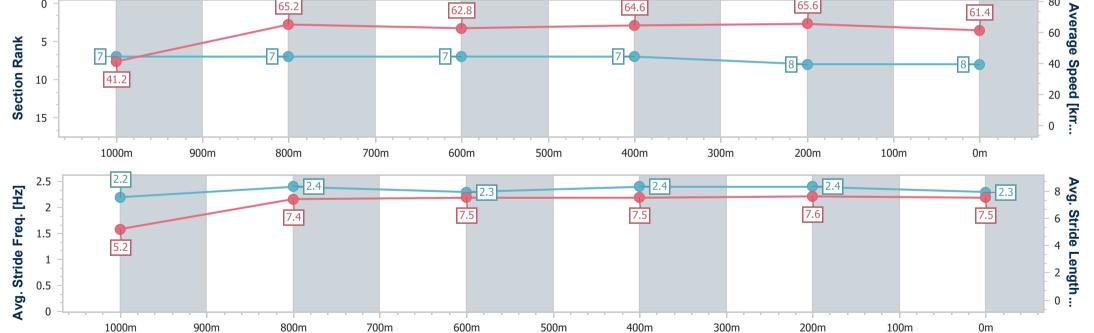
Race 5: BOOK FOR CLASSIC RACEDAY SATURDAY 28TH SEPTEMBER BENCHMARK 55 Handicap - 1100m



22 August 2024 - 15:22

Track Rating: Good 4, Weather: Fine, Rail Position: +3m Entire

Section	Overall	1000m	800m	600m	400m	200m					
Section Times	1:05.52 [8] (0:08.76)	0:56.76 [7] (0:11.16)	0:45.60 [7] (0:11.57)	0:34.03 [7] (0:11.28)	0:22.75 [7] (0:11.02)	0:11.73 [8] (0:11.73)					
Average Speed [km/h]	41.2	65.2	62.8	64.6	65.6	61.4					
Top Speed [km/h]	62.3	66.9	64.5	66.6	66.9	64.6					
Avg. Dist. to Rail [m]	5.9	2.6	3.6	1.6	2.3	4.6					
Avg. Stride Freq. [Hz]	2.2	2.4	2.3	2.4	2.4	2.3					
Avg. Stride Length [m]	5.2	7.4	7.5	7.5	7.6	7.5					
											90
0 -		65.	.2		62.8		64.6		65.6	61.4	80



Report Created: Thu 22 August 2024 15:46 GMT+10

[] Ranking at each section and finish

-:--- No data available at this section

NA No data available



Page 9/11



Horse/Jockey Name	Seisme
Final Rank	9
Fastest Section Time (Section)	0:08.76 (Overall)
Top Speed [km/h] (Section)	66.4 (1000m)
Race State	Finished



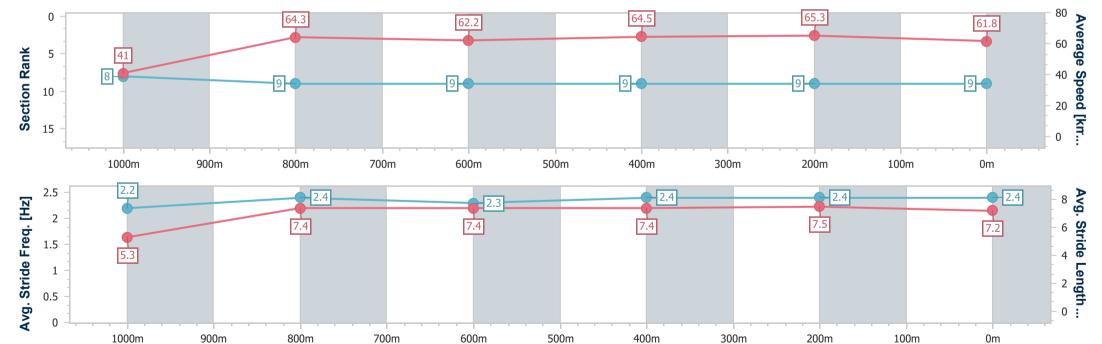
Race 5: BOOK FOR CLASSIC RACEDAY SATURDAY 28TH SEPTEMBER BENCHMARK 55 Handicap - 1100m



22 August 2024 - 15:22

Track Rating: Good 4, Weather: Fine, Rail Position: +3m Entire

Section	Overall	1000m	800m	600m	400m	200m
Section Times	1:05.72 [9] (0:08.76)	0:56.96 [8] (0:11.29)	0:45.67 [9] (0:11.65)	0:34.02 [9] (0:11.26)	0:22.76 [9] (0:11.09)	0:11.67 [9] (0:11.67)
Average Speed [km/h]	41.0	64.3	62.2	64.5	65.3	61.8
Top Speed [km/h]	62.8	66.4	64.7	65.8	66.0	65.7
Avg. Dist. to Rail [m]	7.1	2.5	1.6	1.6	3.3	5.4
Avg. Stride Freq. [Hz]	2.2	2.4	2.3	2.4	2.4	2.4
Avg. Stride Length [m]	5.3	7.4	7.4	7.4	7.5	7.2



Report Created: Thu 22 August 2024 15:46 GMT+10

[] Ranking at each section and finish

-:--- No data available at this section

NA No data available



Page 10/11



Horse/Jockey Name	Desert Moon			
Final Rank	10			
Fastest Section Time (Section)	0:08.78 (Overall)			
Top Speed [km/h] (Section)	66.5 (600m)			
Race State	Finished			

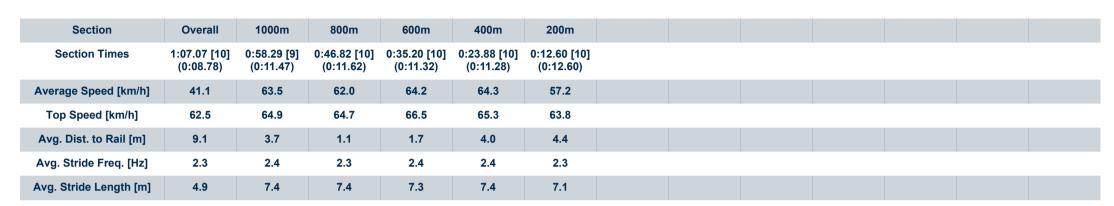


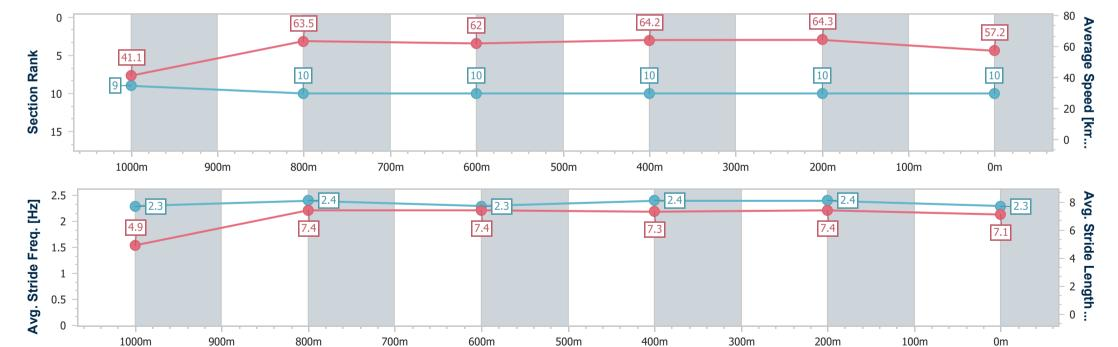
Race 5: BOOK FOR CLASSIC RACEDAY SATURDAY 28TH SEPTEMBER BENCHMARK 55 Handicap - 1100m



22 August 2024 - 15:22

Track Rating: Good 4, Weather: Fine, Rail Position: +3m Entire





Report Created: Thu 22 August 2024 15:46 GMT+10

[] Ranking at each section and finish

-:--.- No data available at this section

