

Sunshine Coast QLD Professional Race 1: MARTIN COLLINS POLYTRACK QTIS Three-Year-Old Maiden Handicap - 1200m 01 September 2024 - 13:15



Track Rating: Good 4, Weather: Fine, Rail Position: +7m Entire

Sectio Field						Overall 1:11.95 (0:13.17)	1000m 0:58.78 (0:11.31)	800m 0:47.47 (0:12.40)	600m 0:35.07 (0:12.12)	400m 0:22.95 (0:11.25)	200m 0:11.70 (0:11.70)		Last 600m 0:35.07	
Rank	TAE	Horse/Jockey	Barrier	Top Speed [km/h]	Fastest Section							Margin		Distance Travelled [m]
1	11	HEART AND SPIRIT	16	70.4	0:11.25	1:11.95 [1]	0:58.78 [1]	0:47.47 [1]	0:35.07 [1]	0:22.95 [1]	0:11.70 [1]	1:11.95	0:35.07	
		Cody Collis		Overall	400m	(0:13.17)	(0:11.31)	(0:12.40)	(0:12.12)	(0:11.25)	(0:11.70)			
2	14	KETTLEBELL	1	67.5	0:11.36	1:12.22 [2]	0:58.83 [3]	0:47.47 [3]	0:35.18 [3]	0:23.08 [3]	0:11.71 [3]	1.5L	0:35.18	-5
		Dale Smith		1000m	1000m	(0:13.39)	(0:11.36)	(0:12.29)	(0:12.10)	(0:11.37)	(0:11.71)			
3	8	WYNETTE	9	66.6	0:11.29	1:12.34 [3]	0:59.02 [2]	0:47.67 [2]	0:35.35 [2]	0:23.21 [2]	0:11.92 [2]	2L	0:35.35	-4
		Angela Jones		1000m	400m	(0:13.32)	(0:11.35)	(0:12.32)	(0:12.14)	(0:11.29)	(0:11.92)			
4	4	ROCK THE SUNRISE	4	65.8	0:11.31	1:12.38 [4]	0:58.77 [5]	0:47.36 [5]	0:35.17 [5]	0:23.09 [6]	0:11.78 [4]	2.2L	0:35.17	-7
		Boris Thornton		1000m	400m	(0:13.61)	(0:11.41)	(0:12.19)	(0:12.08)	(0:11.31)	(0:11.78)			
5	16	BETTER DRAW	11	66.8	0:11.09	1:12.60 [5]	0:58.25 [12]	0:47.02 [12]	0:34.86 [12]	0:22.94 [11]	0:11.85 [8]	3.5L	0:34.86	-1
		James Orman		1000m	400m	(0:14.35)	(0:11.23)	(0:12.16)	(0:11.92)	(0:11.09)	(0:11.85)			
6	13	FIREUPZOUS	3	66.1	0:11.23	1:12.84 [6]	0:58.73 [10]	0:47.50 [11]	0:35.30 [10]	0:23.22 [10]	0:11.96 [9]	4.8L	0:35.30	-8
		Samantha Collett		1000m	1000m	(0:14.11)	(0:11.23)	(0:12.20)	(0:12.08)	(0:11.26)	(0:11.96)			
7	3	OUR BENEFACTOR	5	67.2	0:11.26	1:12.86 [7]	0:59.01 [8]	0:47.75 [8]	0:35.48 [7]	0:23.40 [9]	0:11.97 [10]	4.9L	0:35.48	-5
		Michael Cahill		1000m	1000m	(0:13.85)	(0:11.26)	(0:12.27)	(0:12.08)	(0:11.43)	(0:11.97)			
8	5	ROYAL GLADIATOR	13	67.5	0:11.21	1:13.02 [8]	0:59.44 [4]	0:48.23 [4]	0:35.97 [4]	0:23.86 [4]	0:12.36 [5]	5.7L	0:35.97	-3
		Justin Huxtable		1000m	1000m	(0:13.58)	(0:11.21)	(0:12.26)	(0:12.11)	(0:11.50)	(0:12.36)			
9	17	PUMICESTONE ROAD	6	66.1	0:11.26	1:13.03 [9]	0:59.21 [7]	0:47.95 [7]	0:35.68 [6]	0:23.76 [5]	0:12.29 [7]	5.8L	0:35.68	-1
		Sean Cormack		1000m	1000m	(0:13.82)	(0:11.26)	(0:12.27)	(0:11.92)	(0:11.47)	(0:12.29)			
10	2	NINJITZOU	8	66.0	0:11.20	1:13.05 [10]	0:58.93 [11]	0:47.73 [10]	0:35.38 [11]	0:23.38 [12]	0:11.99 [12]	5.9L	0:35.38	-4
		Ron Stewart		1000m	1000m	(0:14.12)	(0:11.20)	(0:12.35)	(0:12.00)	(0:11.39)	(0:11.99)			

Scratched: Neo Vici (#1), The Torque Factor (#6), Mishy (#7), Ready To Schipp (#15), Blind Desire (#9)

Report Created: Sun 1 September 2024 13:34 GMT (Note: Timing is based on position data)

- [] Ranking at each section and finish
- -:---- No data available at this section
- NA No data available

- SCN Saddle cloth number DNF Did not finish
- DNT Did not track





Sunshine Coast QLD Professional Race 1: MARTIN COLLINS POLYTRACK QTIS Three-Year-Old Maiden Handicap - 1200m 01 September 2024 - 13:15



Track Rating: Good 4, Weather: Fine, Rail Position: +7m Entire

Sectio Field		5				Overall 1:11.95 (0:13.17)	1000m 0:58.78 (0:11.31)	800m 0:47.47 (0:12.40)	600m 0:35.07 (0:12.12)	400m 0:22.95 (0:11.25)	200m 0:11.70 (0:11.70)		Last 600m 0:35.07	
Rank	TAB	B Horse/Jockey	Barrier	Top Speed [km/h]	Fastest Section							Margin		Distance Travelled [m]
11	10	HACKING	10	66.8	0:11.19	1:13.23 [11]	0:59.20 [9]	0:48.01 [9]	0:35.77 [9]	0:23.84 [7]	0:12.52 [6]	6.9L	0:35.77	-2
		Nikita Beriman		1000m	1000m	(0:14.03)	(0:11.19)	(0:12.24)	(0:11.93)	(0:11.32)	(0:12.52)			
12	12	MARGOT'S STAR	2	66.4	0:11.39	1:13.24 [12]	0:59.57 [6]	0:48.18 [6]	0:35.85 [8]	0:23.83 [8]	0:12.35 [11]	7L	0:35.85	-2
		Jag Guthmann-Chester		Overall	1000m	(0:13.67)	(0:11.39)	(0:12.33)	(0:12.02)	(0:11.48)	(0:12.35)			

Scratched: Neo Vici (#1), The Torque Factor (#6), Mishy (#7), Ready To Schipp (#15), Blind Desire (#9)

Report Created: Sun 1 September 2024 13:34 GMT (Note: Timing is based on position data)

- [] Ranking at each section and finish
- -:--- No data available at this section

NA No data available

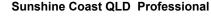
SCN Saddle cloth number DNF Did not finish

DNT Did not track



Page 2/14

Horse/Jockey Name	Heart And Spirit
Final Rank	1
Fastest Section Time (Section)	0:11.25 (400m)
Top Speed [km/h] (Section)	70.4 (Overall)
Race State	Finished

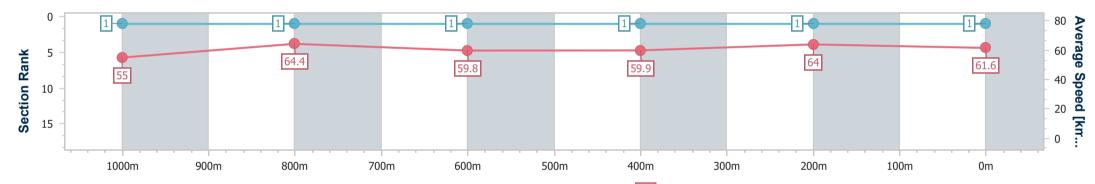


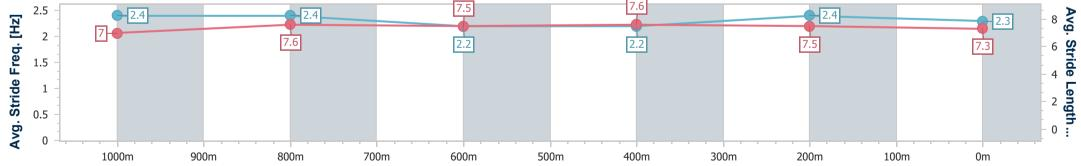
Race 1: MARTIN COLLINS POLYTRACK QTIS Three-Year-Old Maiden Handicap - 1200m 01 September 2024 - 13:15



Track Rating: Good 4, Weather: Fine, Rail Position: +7m Entire

Section	Overall	1000m	800m	600m	400m	200m
Section Times	1:11.95 [1] (0:13.17)	0:58.78 [1] (0:11.31)	0:47.47 [1] (0:12.40)	0:35.07 [1] (0:12.12)	0:22.95 [1] (0:11.25)	0:11.70 [1] (0:11.70)
Average Speed [km/h]	55.0	64.4	59.8	59.9	64.0	61.6
Top Speed [km/h]	70.4	70.1	62.1	61.9	65.4	64.4
Avg. Dist. to Rail [m]	10.3	4.2	5.5	1.7	1.7	1.5
Avg. Stride Freq. [Hz]	2.4	2.4	2.2	2.2	2.4	2.3
Avg. Stride Length [m]	7.0	7.6	7.5	7.6	7.5	7.3





Report Created: Sun 1 September 2024 13:34 GMT+10

[] Ranking at each section and finish

-:--- No data available at this section

NA No data available



Page 3/14

Т

lorse/Jockey Name	Kettlebell
Final Rank	2
astest Section Time (Section)	0:11.36 (1000m)
[op Speed [km/h] (Section)	67.5 (1000m)
Race State	Finished

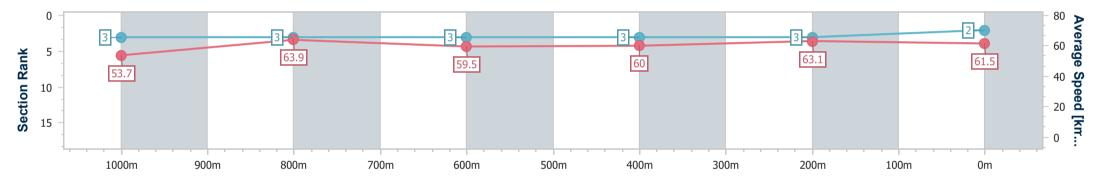


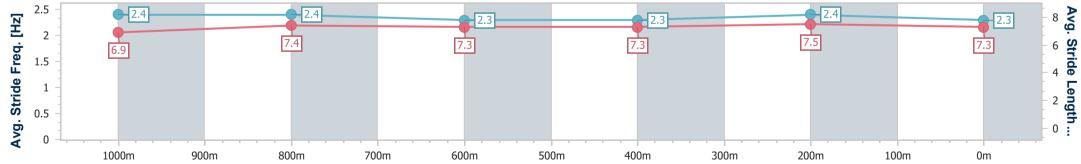
Race 1: MARTIN COLLINS POLYTRACK QTIS Three-Year-Old Maiden Handicap - 1200m 01 September 2024 - 13:15



Track Rating: Good 4, Weather: Fine, Rail Position: +7m Entire

Section	Overall	1000m	800m	600m	400m	200m			
Section Times	1:12.22 [2] (0:13.39)	0:58.83 [3] (0:11.36)	0:47.47 [3] (0:12.29)	0:35.18 [3] (0:12.10)	0:23.08 [3] (0:11.37)	0:11.71 [3] (0:11.71)			
Average Speed [km/h]	53.7	63.9	59.5	60.0	63.1	61.5			
Top Speed [km/h]	67.4	67.5	61.0	61.3	64.4	63.5			
Avg. Dist. to Rail [m]	1.9	2.6	2.7	1.0	0.8	0.9			
Avg. Stride Freq. [Hz]	2.4	2.4	2.3	2.3	2.4	2.3			
Avg. Stride Length [m]	6.9	7.4	7.3	7.3	7.5	7.3			





Report Created: Sun 1 September 2024 13:34 GMT+10

[] Ranking at each section and finish

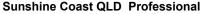
-:--- No data available at this section

NA No data available



Page 4/14

Horse/Jockey Name	Wynette
Final Rank	3
Fastest Section Time (Section)	0:11.29 (400m)
Top Speed [km/h] (Section)	66.6 (1000m)
Race State	Finished



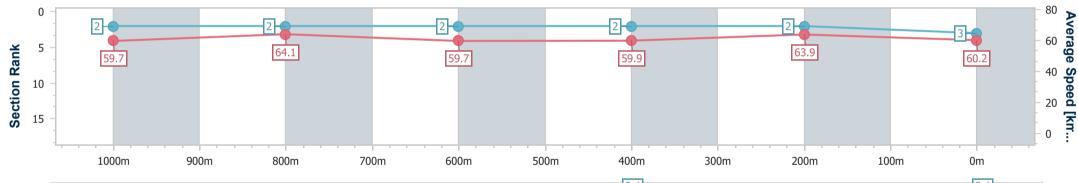
Race 1: MARTIN COLLINS POLYTRACK QTIS Three-Year-Old Maiden Handicap - 1200m 01 September 2024 - 13:15

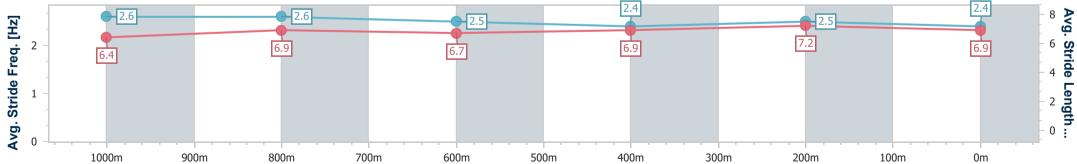


Track Rating: Good 4, Weather: Fine, Rail Position: +7m Entire

Section	Overall	1000m	800m	600m	400m	200m				
Section Times	1:12.34 [3] (0:13.32)	0:59.02 [2] (0:11.35)	0:47.67 [2] (0:12.32)	0:35.35 [2] (0:12.14)	0:23.21 [2] (0:11.29)	0:11.92 [2] (0:11.92)				
Average Speed [km/h]	59.7	64.1	59.7	59.9	63.9	60.2				
Top Speed [km/h]	62.7	66.6	64.4	60.7	64.7	64.6				
Avg. Dist. to Rail [m]	7.2	3.3	2.8	2.0	3.0	2.3				
Avg. Stride Freq. [Hz]	2.6	2.6	2.5	2.4	2.5	2.4				
Avg. Stride Length [m]	6.4	6.9	6.7	6.9	7.2	6.9				

RACING





Report Created: Sun 1 September 2024 13:34 GMT+10

[] Ranking at each section and finish

No data available at this section -0----

NA No data available



Page 5/14

1	

Horse/Jockey Name	Rock The Sunrise
Final Rank	4
Fastest Section Time (Section)	0:11.31 (400m)
Top Speed [km/h] (Section)	65.8 (1000m)
Race State	Finished



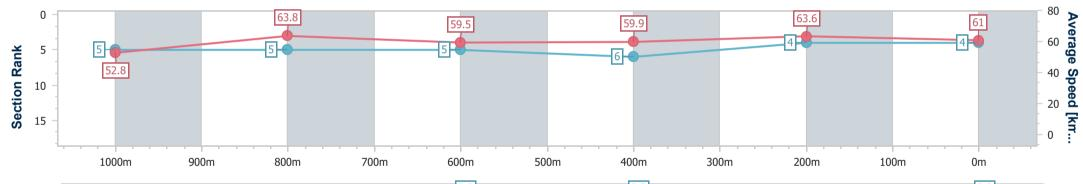
Race 1: MARTIN COLLINS POLYTRACK QTIS Three-Year-Old Maiden Handicap - 1200m 01 September 2024 - 13:15

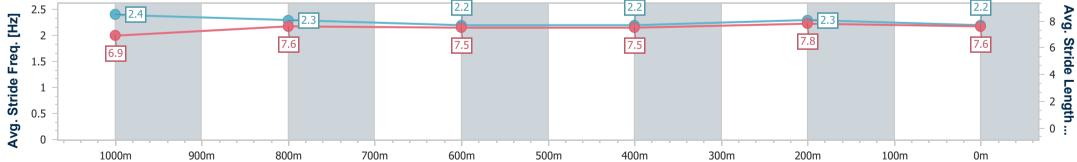


Track Rating: Good 4, Weather: Fine, Rail Position: +7m Entire

Section	Overall	1000m	800m	600m	400m	200m			
Section Times	1:12.38 [4] (0:13.61)	0:58.77 [5] (0:11.41)	0:47.36 [5] (0:12.19)	0:35.17 [5] (0:12.08)	0:23.09 [6] (0:11.31)	0:11.78 [4] (0:11.78)			
Average Speed [km/h]	52.8	63.8	59.5	59.9	63.6	61.0			
Top Speed [km/h]	65.5	65.8	60.8	62.2	64.7	63.2			
Avg. Dist. to Rail [m]	5.0	3.5	1.6	0.4	2.5	3.5			
Avg. Stride Freq. [Hz]	2.4	2.3	2.2	2.2	2.3	2.2			
Avg. Stride Length [m]	6.9	7.6	7.5	7.5	7.8	7.6			

RACING





Report Created: Sun 1 September 2024 13:34 GMT+10

[] Ranking at each section and finish

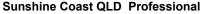
-:--- No data available at this section

NA No data available



Page 6/14

Horse/Jockey Name	Better Draw
Final Rank	5
Fastest Section Time (Section)	0:11.09 (400m)
Top Speed [km/h] (Section)	66.8 (1000m)
Race State	Finished

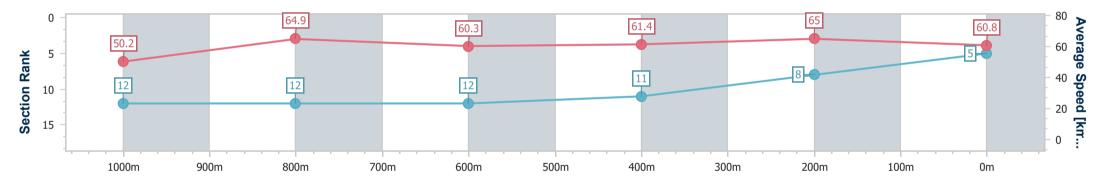


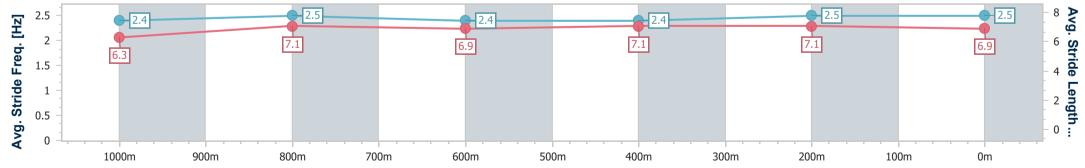
Race 1: MARTIN COLLINS POLYTRACK QTIS Three-Year-Old Maiden Handicap - 1200m 01 September 2024 - 13:15



Track Rating: Good 4, Weather: Fine, Rail Position: +7m Entire

Section	Overall	1000m	800m	600m	400m	200m				
Section Times	1:12.60 [5] (0:14.35)	0:58.25 [12] (0:11.23)	0:47.02 [12] (0:12.16)	0:34.86 [12] (0:11.92)	0:22.94 [11] (0:11.09)	0:11.85 [8] (0:11.85)				
Average Speed [km/h]	50.2	64.9	60.3	61.4	65.0	60.8				
Top Speed [km/h]	64.1	66.8	62.7	64.3	65.6	64.4				
Avg. Dist. to Rail [m]	7.9	3.6	3.4	2.6	6.6	6.2				
Avg. Stride Freq. [Hz]	2.4	2.5	2.4	2.4	2.5	2.5				
Avg. Stride Length [m]	6.3	7.1	6.9	7.1	7.1	6.9				





Report Created: Sun 1 September 2024 13:34 GMT+10

Ranking at each section and finish []

No data available at this section -0----

No data available NA



Page 7/14

T

Horse/Jockey Name	Fireupzous
Final Rank	6
Fastest Section Time (Section)	0:11.23 (1000m)
Top Speed [km/h] (Section)	66.1 (1000m)
Race State	Finished

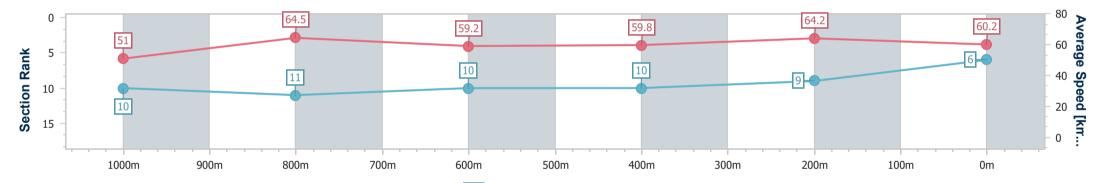


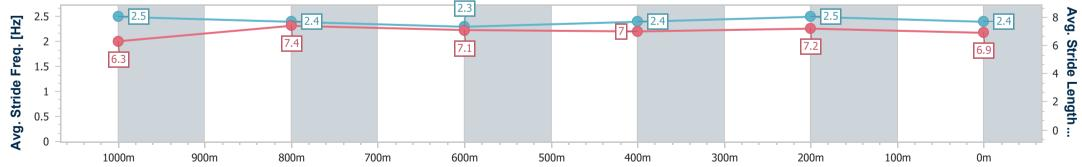
Race 1: MARTIN COLLINS POLYTRACK QTIS Three-Year-Old Maiden Handicap - 1200m 01 September 2024 - 13:15



Track Rating: Good 4, Weather: Fine, Rail Position: +7m Entire

Section	Overall	1000m	800m	600m	400m	200m				
Section Times	1:12.84 [6] (0:14.11)	0:58.73 [10] (0:11.23)	0:47.50 [11] (0:12.20)	0:35.30 [10] (0:12.08)	0:23.22 [10] (0:11.26)	0:11.96 [9] (0:11.96)				
Average Speed [km/h]	51.0	64.5	59.2	59.8	64.2	60.2				
Top Speed [km/h]	65.4	66.1	60.7	63.2	64.6	62.8				
Avg. Dist. to Rail [m]	2.9	1.7	0.7	1.1	3.8	2.6				
Avg. Stride Freq. [Hz]	2.5	2.4	2.3	2.4	2.5	2.4				
Avg. Stride Length [m]	6.3	7.4	7.1	7.0	7.2	6.9				





Report Created: Sun 1 September 2024 13:34 GMT+10

[] Ranking at each section and finish

No data available at this section -0----

No data available NA



Page 8/14

Our Benefactor
7
0:11.26 (1000m)
67.2 (1000m)
Finished

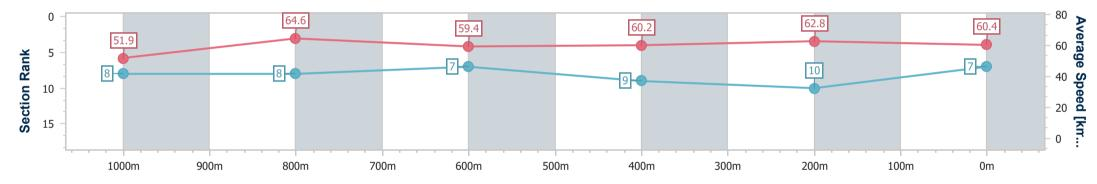


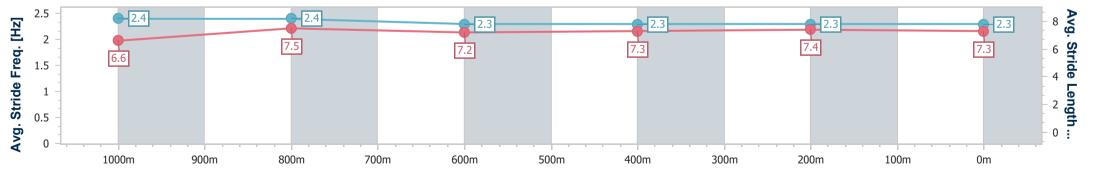
Race 1: MARTIN COLLINS POLYTRACK QTIS Three-Year-Old Maiden Handicap - 1200m 01 September 2024 - 13:15



Track Rating: Good 4, Weather: Fine, Rail Position: +7m Entire

Section	Overall	1000m	800m	600m	400m	200m			
Section Times	1:12.86 [7] (0:13.85)	0:59.01 [8] (0:11.26)	0:47.75 [8] (0:12.27)	0:35.48 [7] (0:12.08)	0:23.40 [9] (0:11.43)	0:11.97 [10] (0:11.97)			
Average Speed [km/h]	51.9	64.6	59.4	60.2	62.8	60.4			
Top Speed [km/h]	64.5	67.2	60.3	64.1	64.2	61.9			
Avg. Dist. to Rail [m]	5.0	2.6	2.6	1.5	5.2	7.1			
Avg. Stride Freq. [Hz]	2.4	2.4	2.3	2.3	2.3	2.3			
Avg. Stride Length [m]	6.6	7.5	7.2	7.3	7.4	7.3			





Report Created: Sun 1 September 2024 13:34 GMT+10

[] Ranking at each section and finish

-:--- No data available at this section


NA No data available



Page 9/14

7	

Horse/Jockey Name	Royal Gladiator
Final Rank	8
Fastest Section Time (Section)	0:11.21 (1000m)
Top Speed [km/h] (Section)	67.5 (1000m)
Race State	Finished

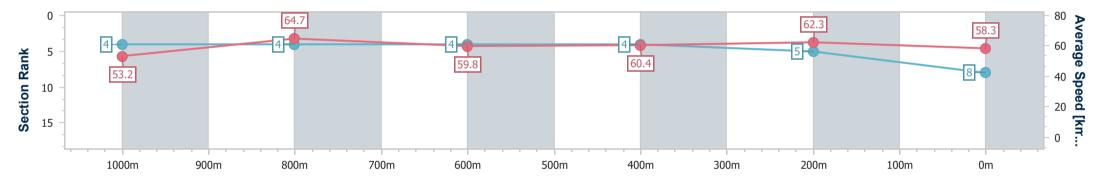


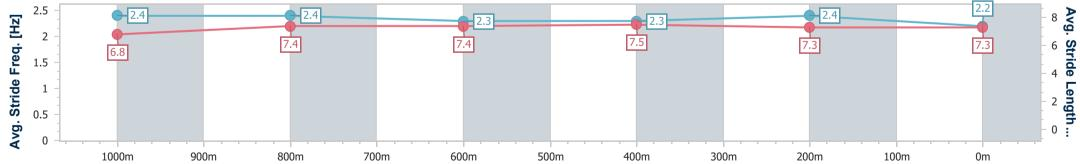
Race 1: MARTIN COLLINS POLYTRACK QTIS Three-Year-Old Maiden Handicap - 1200m 01 September 2024 - 13:15



Track Rating: Good 4, Weather: Fine, Rail Position: +7m Entire

Section	Overall	1000m	800m	600m	400m	200m				
Section Times	1:13.02 [8] (0:13.58)	0:59.44 [4] (0:11.21)	0:48.23 [4] (0:12.26)	0:35.97 [4] (0:12.11)	0:23.86 [4] (0:11.50)	0:12.36 [5] (0:12.36)				
Average Speed [km/h]	53.2	64.7	59.8	60.4	62.3	58.3				
Top Speed [km/h]	66.8	67.5	61.5	62.4	63.6	60.8				
Avg. Dist. to Rail [m]	7.9	3.7	3.2	1.9	4.1	3.5				
Avg. Stride Freq. [Hz]	2.4	2.4	2.3	2.3	2.4	2.2				
Avg. Stride Length [m]	6.8	7.4	7.4	7.5	7.3	7.3				





Report Created: Sun 1 September 2024 13:34 GMT+10

[] Ranking at each section and finish

No data available at this section -0----

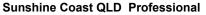
NA No data available



Page 10/14

|--|

Horse/Jockey Name	Pumicestone Road
Final Rank	9
Fastest Section Time (Section)	0:11.26 (1000m)
Top Speed [km/h] (Section)	66.1 (1000m)
Race State	Finished



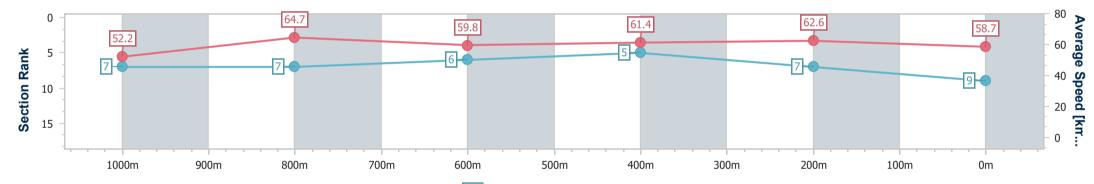
Race 1: MARTIN COLLINS POLYTRACK QTIS Three-Year-Old Maiden Handicap - 1200m 01 September 2024 - 13:15

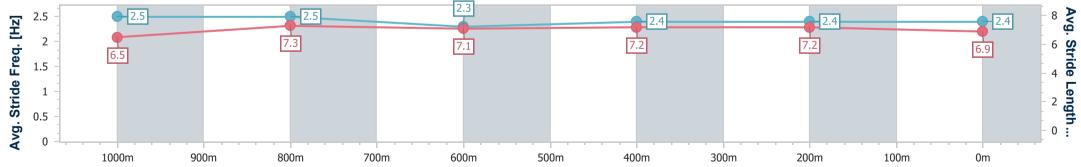


Track Rating: Good 4, Weather: Fine, Rail Position: +7m Entire

Section	Overall	1000m	800m	600m	400m	200m				
Section Times	1:13.03 [9] (0:13.82)	0:59.21 [7] (0:11.26)	0:47.95 [7] (0:12.27)	0:35.68 [6] (0:11.92)	0:23.76 [5] (0:11.47)	0:12.29 [7] (0:12.29)				
Average Speed [km/h]	52.2	64.7	59.8	61.4	62.6	58.7				
Top Speed [km/h]	65.0	66.1	61.3	63.5	64.3	60.9				
Avg. Dist. to Rail [m]	6.3	4.3	3.2	2.3	5.1	5.0				
Avg. Stride Freq. [Hz]	2.5	2.5	2.3	2.4	2.4	2.4				
Avg. Stride Length [m]	6.5	7.3	7.1	7.2	7.2	6.9				

RACING





Report Created: Sun 1 September 2024 13:34 GMT+10

[] Ranking at each section and finish

No data available at this section $\{a_i^*\}_{i=1,\dots,n-1}$

NA No data available



Page 11/14

Horse/Jockey Name	Ninjitzou
Final Rank	10
Fastest Section Time (Section)	0:11.20 (1000m)
Top Speed [km/h] (Section)	66.0 (1000m)
Race State	Finished

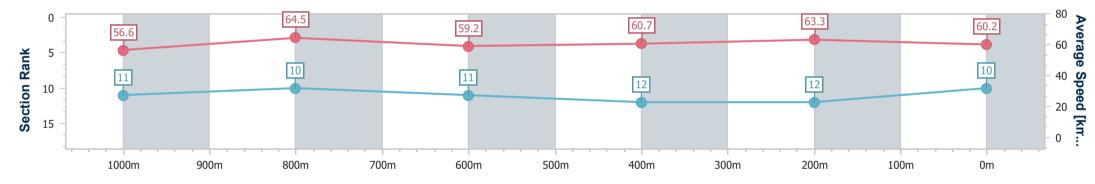


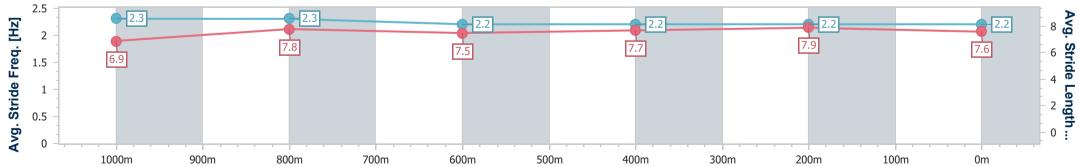
Race 1: MARTIN COLLINS POLYTRACK QTIS Three-Year-Old Maiden Handicap - 1200m 01 September 2024 - 13:15



Track Rating: Good 4, Weather: Fine, Rail Position: +7m Entire

Section	Overall	1000m	800m	600m	400m	200m			
Section Times	1:13.05 [10] (0:14.12)	0:58.93 [11] (0:11.20)	0:47.73 [10] (0:12.35)	0:35.38 [11] (0:12.00)	0:23.38 [12] (0:11.39)	0:11.99 [12] (0:11.99)			
Average Speed [km/h]	56.6	64.5	59.2	60.7	63.3	60.2			
Top Speed [km/h]	60.7	66.0	65.7	61.5	64.1	63.9			
Avg. Dist. to Rail [m]	6.1	3.2	2.4	1.7	6.2	9.4			
Avg. Stride Freq. [Hz]	2.3	2.3	2.2	2.2	2.2	2.2			
Avg. Stride Length [m]	6.9	7.8	7.5	7.7	7.9	7.6			





Report Created: Sun 1 September 2024 13:34 GMT+10

[] Ranking at each section and finish

No data available at this section -0----

No data available NA



Page 12/14

Т

Horse/Jockey Name	Hacking
Final Rank	11
Fastest Section Time (Section)	0:11.19 (1000m)
Гор Speed [km/h] (Section)	66.8 (1000m)
Race State	Finished

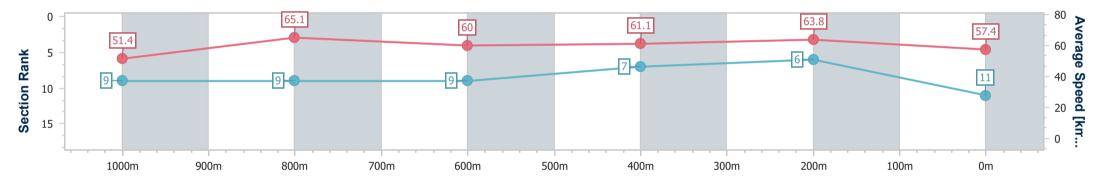


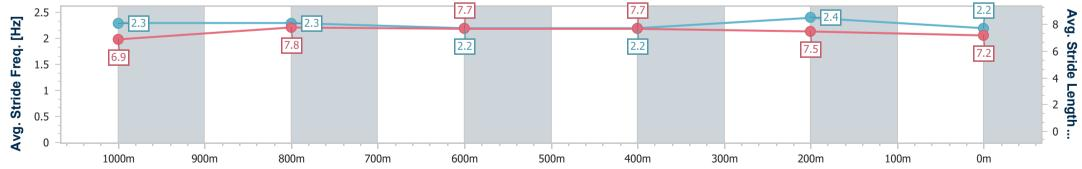
Race 1: MARTIN COLLINS POLYTRACK QTIS Three-Year-Old Maiden Handicap - 1200m 01 September 2024 - 13:15



Track Rating: Good 4, Weather: Fine, Rail Position: +7m Entire

Section	Overall	1000m	800m	600m	400m	200m				
Section Times	1:13.23 [11] (0:14.03)	0:59.20 [9] (0:11.19)	0:48.01 [9] (0:12.24)	0:35.77 [9] (0:11.93)	0:23.84 [7] (0:11.32)	0:12.52 [6] (0:12.52)				
Average Speed [km/h]	51.4	65.1	60.0	61.1	63.8	57.4				
Top Speed [km/h]	63.9	66.8	61.6	64.6	64.9	61.5				
Avg. Dist. to Rail [m]	7.2	3.9	3.5	2.6	5.7	5.8				
Avg. Stride Freq. [Hz]	2.3	2.3	2.2	2.2	2.4	2.2				
Avg. Stride Length [m]	6.9	7.8	7.7	7.7	7.5	7.2				





Report Created: Sun 1 September 2024 13:34 GMT+10

[] Ranking at each section and finish

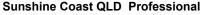
-:--- No data available at this section

NA No data available



Page 13/14

Horse/Jockey Name	Margot's Star
Final Rank	12
Fastest Section Time (Section)	0:11.39 (1000m)
Top Speed [km/h] (Section)	66.4 (Overall)
Race State	Finished

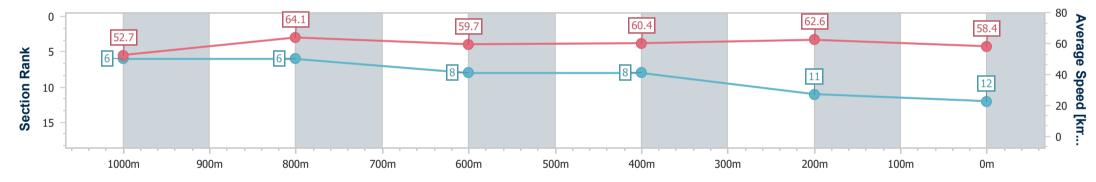


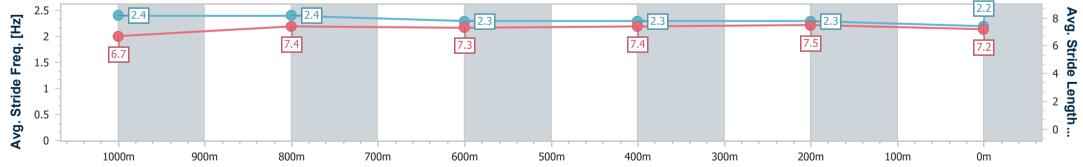
Race 1: MARTIN COLLINS POLYTRACK QTIS Three-Year-Old Maiden Handicap - 1200m 01 September 2024 - 13:15



Track Rating: Good 4, Weather: Fine, Rail Position: +7m Entire

Section	Overall	1000m	800m	600m	400m	200m			
Section Times	1:13.24 [12] (0:13.67)	0:59.57 [6] (0:11.39)	0:48.18 [6] (0:12.33)	0:35.85 [8] (0:12.02)	0:23.83 [8] (0:11.48)	0:12.35 [11] (0:12.35)			
Average Speed [km/h]	52.7	64.1	59.7	60.4	62.6	58.4			
Top Speed [km/h]	66.4	65.9	60.4	62.1	63.7	62.1			
Avg. Dist. to Rail [m]	4.4	4.3	3.8	1.3	1.9	2.2			
Avg. Stride Freq. [Hz]	2.4	2.4	2.3	2.3	2.3	2.2			
Avg. Stride Length [m]	6.7	7.4	7.3	7.4	7.5	7.2			





Report Created: Sun 1 September 2024 13:34 GMT+10

[] Ranking at each section and finish

No data available at this section -0----

No data available NA



Page 14/14