

Race 3: MORETON HIRE Class 3 Plate - 1110m

07 September 2024 - 13:08



Track Rating: Good 4, Weather: Fine, Rail Position: +1m Entire

| Sectio Field | | 5 | | | | Overall 1:03.71 (0:08.24) | 1000m 0:55.47 (0:10.66) | 800m 0:44.81 (0:10.91) | 600m 0:33.90 (0:11.29) | 400m 0:22.61 (0:11.04) | 200m 0:11.57 (0:11.57) | | Last 600m 0:33.90 | |
|-----------------|-----|--------------------|---------|---------------------|--------------------|---------------------------------|-------------------------------|------------------------------|------------------------------|------------------------------|------------------------------|---------|----------------------|---------------------------|
| Rank | TAI | 3 Horse/Jockey | Barrier | Top Speed [km/h] | Fastest Section | | | | | | | Margin | | Distance Travelled [m] |
| 1 | 5 | SIMBU | 9 | 68.5 | 0:08.32 | 1:03.71 [1] | 0:55.39 [4] | 0:44.72 [2] | 0:33.77 [2] | 0:22.44 [2] | 0:11.49 [2] | 1:03.71 | 0:33.77 | |
| | | Angela Jones | | 1000m | Overall | (0:08.32) | (0:10.67) | (0:10.95) | (0:11.33) | (0:10.95) | (0:11.49) | | | |
| 2 | 10 | CATWALK CRIMINAL | 8 | 69.0 | 0:08.24 | 1:03.83 [2] | 0:55.59 [1] | 0:44.93 [1] | 0:34.02 [1] | 0:22.73 [1] | 0:11.69 [1] | 0.68L | 0:34.02 | +0 |
| | | Ryan Maloney | | 1000m | Overall | (0:08.24) | (0:10.66) | (0:10.91) | (0:11.29) | (0:11.04) | (0:11.69) | | | |
| 3 | 2 | HELLUVA BARTY | 1 | 68.1 | 0:08.46 | 1:03.86 [3] | 0:55.40 [5] | 0:44.42 [5] | 0:33.52 [5] | 0:22.34 [5] | 0:11.58 [3] | 0.86L | 0:33.52 | +1 |
| | | Boris Thornton | | 800m | Overall | (0:08.46) | (0:10.98) | (0:10.90) | (0:11.18) | (0:10.76) | (0:11.58) | | | |
| 4 | 7 | RUSSIAN SUB | 4 | 68.2 | 0:08.28 | 1:03.90 [4] | 0:55.62 [2] | 0:44.72 [3] | 0:33.79 [3] | 0:22.56 [3] | 0:11.53 [4] | 1.09L | 0:33.79 | -7 |
| | | Marnu Potgieter | | 1000m | Overall | (0:08.28) | (0:10.90) | (0:10.93) | (0:11.23) | (0:11.03) | (0:11.53) | | | |
| 5 | 8 | THELWELL | 2 | 67.7 | 0:08.61 | 1:03.95 [5] | 0:55.34 [6] | 0:44.28 [7] | 0:33.39 [7] | 0:22.29 [7] | 0:11.50 [5] | 1.38L | 0:33.39 | -6 |
| | | Justin Stanley | | 400m | Overall | (0:08.61) | (0:11.06) | (0:10.89) | (0:11.10) | (0:10.79) | (0:11.50) | | | |
| 6 | 1 | DEVASTATING | 3 | 69.5 | 0:08.65 | 1:04.05 [6] | 0:55.40 [7] | 0:44.24 [9] | 0:33.25 [10] | 0:21.97 [10] | 0:11.30 [10] | 2.01L | 0:33.25 | +3 |
| | | Emily Lang | | 400m | Overall | (0:08.65) | (0:11.16) | (0:10.99) | (0:11.28) | (0:10.67) | (0:11.30) | | | |
| 7 | 12 | INSTAGOOD | 5 | 69.2 | 0:08.81 | 1:04.12 [7] | 0:55.31 [10] | 0:44.53 [6] | 0:33.77 [6] | 0:22.59 [6] | 0:11.48 [7] | 2.39L | 0:33.77 | -6 |
| | | James Orman | | 1000m | Overall | (0:08.81) | (0:10.78) | (0:10.76) | (0:11.18) | (0:11.11) | (0:11.48) | | | |
| 8 | 4 | RAINBOW CONNECTION | 10 | 68.9 | 0:08.78 | 1:04.23 [8] | 0:55.45 [9] | 0:44.34 [10] | 0:33.61 [9] | 0:22.42 [9] | 0:11.50 [9] | 3.04L | 0:33.61 | +3 |
| | | Andrew Mallyon | | 800m | Overall | (0:08.78) | (0:11.11) | (0:10.73) | (0:11.19) | (0:10.92) | (0:11.50) | | | |
| 9 | 3 | HIGHBAR | 11 | 68.6 | 0:08.68 | 1:04.50 [9] | 0:55.82 [8] | 0:44.74 [8] | 0:33.90 [8] | 0:22.73 [8] | 0:11.87 [6] | 4.63L | 0:33.90 | +5 |
| | | Stacey Callow | | 800m | Overall | (0:08.68) | (0:11.08) | (0:10.84) | (0:11.17) | (0:10.86) | (0:11.87) | | | |
| 10 | 6 | INTRODUCING | 6 | 67.8 | 0:08.32 | 1:04.64 [10] | 0:56.32 [3] | 0:45.44 [4] | 0:34.43 [4] | 0:23.14 [4] | 0:11.92 [8] | 5.43L | 0:34.43 | -2 |
| | | Cody Collis | | 1000m | Overall | (0:08.32) | (0:10.88) | (0:11.01) | (0:11.29) | (0:11.22) | (0:11.92) | | | |

Scratched: Beachside Babe (#9), Helikedempretty (#11), Wingardium (#13)

Report Created: Sat 7 September 2024 13:30 GMT (Note: Timing is based on position data)

- [] Ranking at each section and finish
- -:--- No data available at this section

NA No data available

SCN Saddle cloth number DNF Did not finish

DNT Did not track



Page 1/11

| Horse/Jockey Name | Simbu |
|--------------------------------|-------------------|
| Final Rank | 1 |
| Fastest Section Time (Section) | 0:08.32 (Overall) |
| Top Speed [km/h] (Section) | 68.5 (1000m) |
| Race State | Finished |

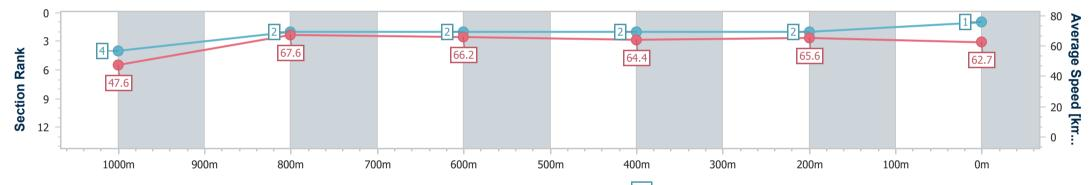
Race 3: MORETON HIRE Class 3 Plate - 1110m 07 September 2024 - 13:08

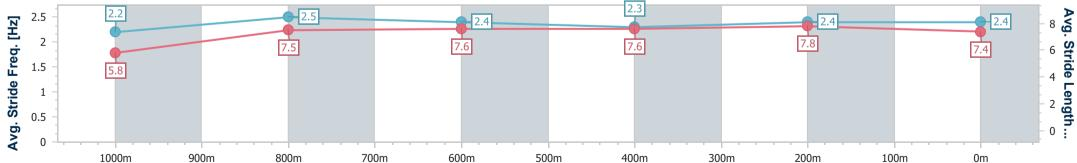


Track Rating: Good 4, Weather: Fine, Rail Position: +1m Entire

| Section | Overall | 1000m | 800m | 600m | 400m | 200m | | | | |
|------------------------|--------------------------|--------------------------|--------------------------|--------------------------|--------------------------|--------------------------|--|--|--|--|
| Section Times | 1:03.71 [1] (0:08.32) | 0:55.39 [4] (0:10.67) | 0:44.72 [2] (0:10.95) | 0:33.77 [2] (0:11.33) | 0:22.44 [2] (0:10.95) | 0:11.49 [2] (0:11.49) | | | | |
| Average Speed [km/h] | 47.6 | 67.6 | 66.2 | 64.4 | 65.6 | 62.7 | | | | |
| Top Speed [km/h] | 66.4 | 68.5 | 67.3 | 65.5 | 66.8 | 65.4 | | | | |
| Avg. Dist. to Rail [m] | 7.7 | 1.9 | 1.8 | 2.2 | 0.7 | 0.3 | | | | |
| Avg. Stride Freq. [Hz] | 2.2 | 2.5 | 2.4 | 2.3 | 2.4 | 2.4 | | | | |
| Avg. Stride Length [m] | 5.8 | 7.5 | 7.6 | 7.6 | 7.8 | 7.4 | | | | |

TAB





Report Created: Sat 7 September 2024 13:30 GMT+10

[] Ranking at each section and finish

-:--- No data available at this section

NA No data available



Page 2/11

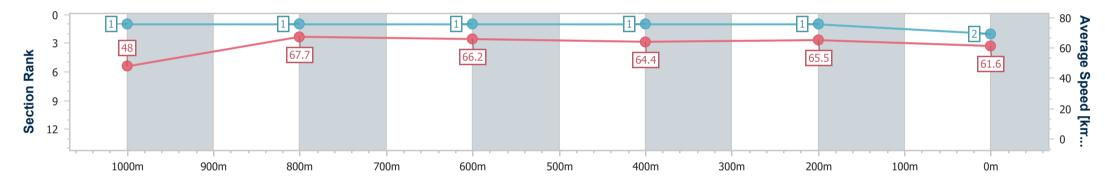
| | Horse/Jockey Name | Catwalk Criminal | |
|---|--------------------------------|-------------------|-----|
| Ч | Final Rank | 2 | |
| | Fastest Section Time (Section) | 0:08.24 (Overall) | TAB |
| | Top Speed [km/h] (Section) | 69.0 (1000m) | |
| | Race State | Finished | |

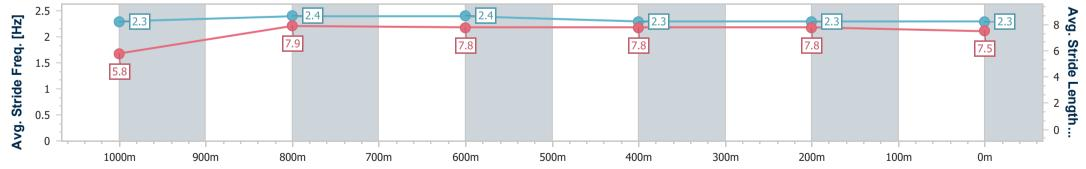
Race 3: MORETON HIRE Class 3 Plate - 1110m 07 September 2024 - 13:08



Track Rating: Good 4, Weather: Fine, Rail Position: +1m Entire

| Section | Overall | 1000m | 800m | 600m | 400m | 200m | | | |
|------------------------|--------------------------|--------------------------|--------------------------|--------------------------|--------------------------|--------------------------|--|--|--|
| Section Times | 1:03.83 [2] (0:08.24) | 0:55.59 [1] (0:10.66) | 0:44.93 [1] (0:10.91) | 0:34.02 [1] (0:11.29) | 0:22.73 [1] (0:11.04) | 0:11.69 [1] (0:11.69) | | | |
| Average Speed [km/h] | 48.0 | 67.7 | 66.2 | 64.4 | 65.5 | 61.6 | | | |
| Top Speed [km/h] | 66.4 | 69.0 | 68.5 | 66.0 | 67.6 | 64.9 | | | |
| Avg. Dist. to Rail [m] | 7.1 | 1.6 | 1.4 | 2.3 | 1.2 | 0.7 | | | |
| Avg. Stride Freq. [Hz] | 2.3 | 2.4 | 2.4 | 2.3 | 2.3 | 2.3 | | | |
| Avg. Stride Length [m] | 5.8 | 7.9 | 7.8 | 7.8 | 7.8 | 7.5 | | | |





Report Created: Sat 7 September 2024 13:30 GMT+10

[] Ranking at each section and finish

-:--- No data available at this section

NA No data available



Page 3/11

| · \ | |
|-----|--|
| | |

| Horse/Jockey Name | Helluva Barty |
|--------------------------------|-------------------|
| Final Rank | 3 |
| Fastest Section Time (Section) | 0:08.46 (Overall) |
| Top Speed [km/h] (Section) | 68.1 (800m) |
| Race State | Finished |



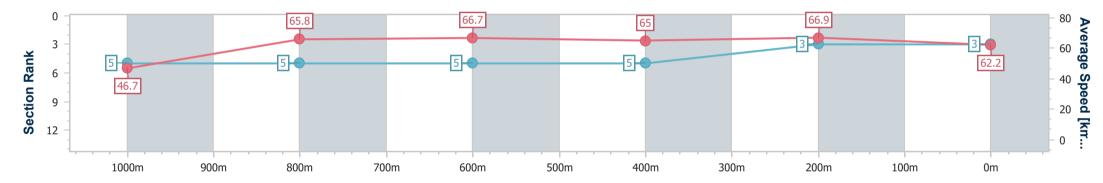
Race 3: MORETON HIRE Class 3 Plate - 1110m 07 September 2024 - 13:08

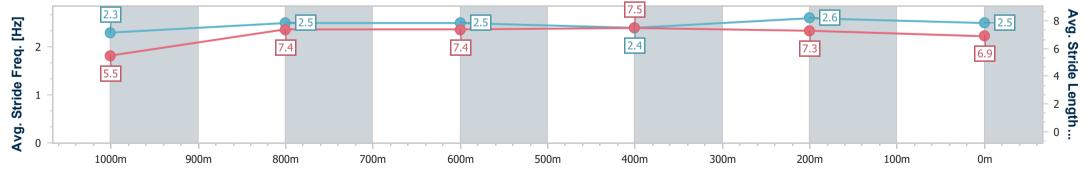


Track Rating: Good 4, Weather: Fine, Rail Position: +1m Entire

| Section | Overall | 1000m | 800m | 600m | 400m | 200m | | | |
|------------------------|--------------------------|--------------------------|--------------------------|--------------------------|--------------------------|--------------------------|--|--|--|
| Section Times | 1:03.86 [3] (0:08.46) | 0:55.40 [5] (0:10.98) | 0:44.42 [5] (0:10.90) | 0:33.52 [5] (0:11.18) | 0:22.34 [5] (0:10.76) | 0:11.58 [3] (0:11.58) | | | |
| Average Speed [km/h] | 46.7 | 65.8 | 66.7 | 65.0 | 66.9 | 62.2 | | | |
| Top Speed [km/h] | 62.6 | 66.8 | 68.1 | 66.6 | 67.6 | 66.6 | | | |
| Avg. Dist. to Rail [m] | 1.3 | 0.6 | 1.9 | 2.1 | 0.8 | 1.6 | | | |
| Avg. Stride Freq. [Hz] | 2.3 | 2.5 | 2.5 | 2.4 | 2.6 | 2.5 | | | |
| Avg. Stride Length [m] | 5.5 | 7.4 | 7.4 | 7.5 | 7.3 | 6.9 | | | |

TAB





Report Created: Sat 7 September 2024 13:30 GMT+10

[] Ranking at each section and finish

-:--- No data available at this section

NA No data available



Page 4/11

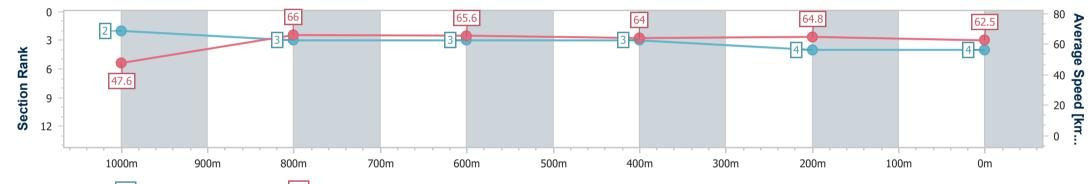
| Horse/Jockey Name | Russian Sub | |
|--------------------------------|-------------------|-----|
| Final Rank | 4 | |
| Fastest Section Time (Section) | 0:08.28 (Overall) | TAB |
| Top Speed [km/h] (Section) | 68.2 (1000m) | |
| Race State | Finished | |

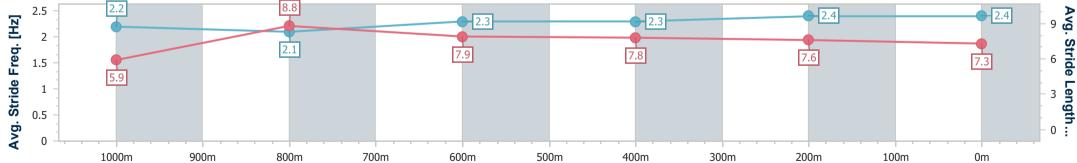
Race 3: MORETON HIRE Class 3 Plate - 1110m 07 September 2024 - 13:08



Track Rating: Good 4, Weather: Fine, Rail Position: +1m Entire

| Section | Overall | 1000m | 800m | 600m | 400m | 200m |
|------------------------|--------------------------|--------------------------|--------------------------|--------------------------|--------------------------|--------------------------|
| Section Times | 1:03.90 [4] (0:08.28) | 0:55.62 [2] (0:10.90) | 0:44.72 [3] (0:10.93) | 0:33.79 [3] (0:11.23) | 0:22.56 [3] (0:11.03) | 0:11.53 [4] (0:11.53) |
| Average Speed [km/h] | 47.6 | 66.0 | 65.6 | 64.0 | 64.8 | 62.5 |
| Top Speed [km/h] | 64.5 | 68.2 | 67.4 | 64.9 | 66.1 | 64.6 |
| Avg. Dist. to Rail [m] | 3.4 | 1.0 | 0.8 | 0.8 | 1.9 | 1.3 |
| Avg. Stride Freq. [Hz] | 2.2 | 2.1 | 2.3 | 2.3 | 2.4 | 2.4 |
| Avg. Stride Length [m] | 5.9 | 8.8 | 7.9 | 7.8 | 7.6 | 7.3 |





Report Created: Sat 7 September 2024 13:30 GMT+10

[] Ranking at each section and finish

-:--- No data available at this section

NA No data available



Page 5/11

| Horse/Jockey Name | Thelwell |
|--------------------------------|-------------------|
| Final Rank | 5 |
| Fastest Section Time (Section) | 0:08.61 (Overall) |
| Top Speed [km/h] (Section) | 67.7 (400m) |
| Race State | Finished |

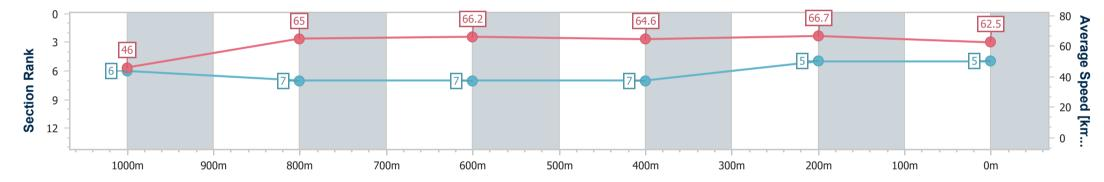
Race 3: MORETON HIRE Class 3 Plate - 1110m 07 September 2024 - 13:08

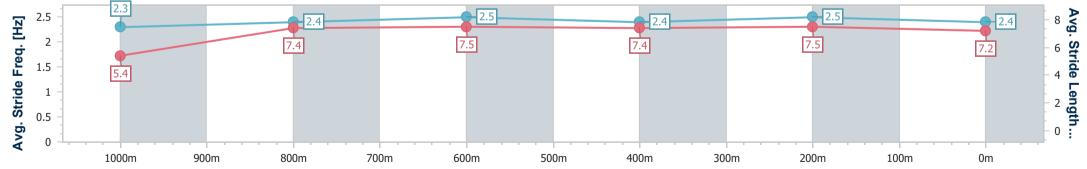


Track Rating: Good 4, Weather: Fine, Rail Position: +1m Entire

| Section | Overall | 1000m | 800m | 600m | 400m | 200m |
|------------------------|--------------------------|--------------------------|--------------------------|--------------------------|--------------------------|--------------------------|
| Section Times | 1:03.95 [5] (0:08.61) | 0:55.34 [6] (0:11.06) | 0:44.28 [7] (0:10.89) | 0:33.39 [7] (0:11.10) | 0:22.29 [7] (0:10.79) | 0:11.50 [5] (0:11.50) |
| Average Speed [km/h] | 46.0 | 65.0 | 66.2 | 64.6 | 66.7 | 62.5 |
| Top Speed [km/h] | 64.2 | 66.8 | 67.5 | 67.3 | 67.7 | 65.7 |
| Avg. Dist. to Rail [m] | 2.0 | 0.8 | 0.6 | 0.7 | 1.0 | 2.4 |
| Avg. Stride Freq. [Hz] | 2.3 | 2.4 | 2.5 | 2.4 | 2.5 | 2.4 |
| Avg. Stride Length [m] | 5.4 | 7.4 | 7.5 | 7.4 | 7.5 | 7.2 |

TAB





Report Created: Sat 7 September 2024 13:30 GMT+10

[] Ranking at each section and finish

-:--.- No data available at this section

NA No data available



Page 6/11

| Horse/Jockey Name | Devastating |
|--------------------------------|-------------------|
| Final Rank | 6 |
| Fastest Section Time (Section) | 0:08.65 (Overall) |
| Top Speed [km/h] (Section) | 69.5 (400m) |
| Race State | Finished |

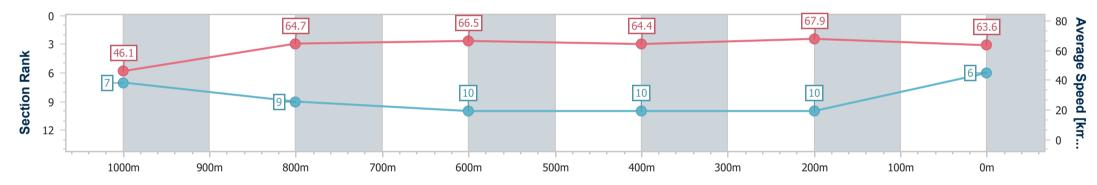
Race 3: MORETON HIRE Class 3 Plate - 1110m 07 September 2024 - 13:08

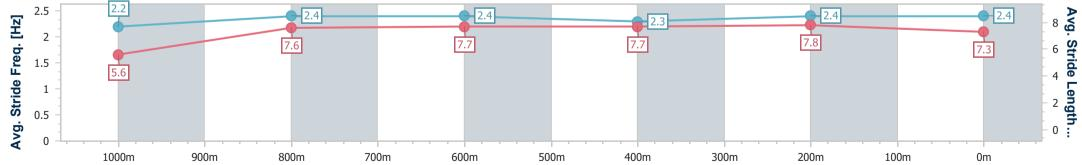


Track Rating: Good 4, Weather: Fine, Rail Position: +1m Entire

| Section | Overall | 1000m | 800m | 600m | 400m | 200m | | | | |
|------------------------|--------------------------|--------------------------|--------------------------|---------------------------|---------------------------|---------------------------|--|--|--|--|
| Section Times | 1:04.05 [6] (0:08.65) | 0:55.40 [7] (0:11.16) | 0:44.24 [9] (0:10.99) | 0:33.25 [10] (0:11.28) | 0:21.97 [10] (0:10.67) | 0:11.30 [10] (0:11.30) | | | | |
| Average Speed [km/h] | 46.1 | 64.7 | 66.5 | 64.4 | 67.9 | 63.6 | | | | |
| Top Speed [km/h] | 63.2 | 66.1 | 67.6 | 67.2 | 69.5 | 67.9 | | | | |
| Avg. Dist. to Rail [m] | 3.0 | 2.1 | 2.4 | 2.3 | 3.4 | 4.6 | | | | |
| Avg. Stride Freq. [Hz] | 2.2 | 2.4 | 2.4 | 2.3 | 2.4 | 2.4 | | | | |
| Avg. Stride Length [m] | 5.6 | 7.6 | 7.7 | 7.7 | 7.8 | 7.3 | | | | |

TAB





Report Created: Sat 7 September 2024 13:30 GMT+10

[] Ranking at each section and finish

-:--- No data available at this section

NA No data available



Page 7/11

| A. | |
|-----|--|
| - 8 | |

| Horse/Jockey Name | Instagood |
|--------------------------------|-------------------|
| Final Rank | 7 |
| Fastest Section Time (Section) | 0:08.81 (Overall) |
| Top Speed [km/h] (Section) | 69.2 (1000m) |
| Race State | Finished |

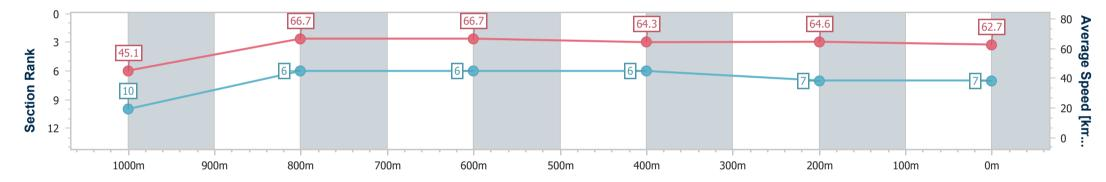
Race 3: MORETON HIRE Class 3 Plate - 1110m 07 September 2024 - 13:08

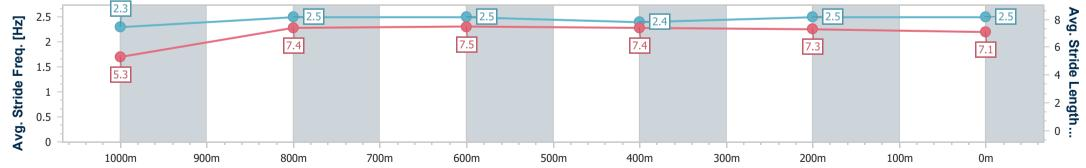


Track Rating: Good 4, Weather: Fine, Rail Position: +1m Entire

| Sectio | on | Overall | 1000m | 800m | 600m | 400m | 200m |
|---------------|-----------|--------------------------|---------------------------|--------------------------|--------------------------|--------------------------|--------------------------|
| Section 1 | imes | 1:04.12 [7] (0:08.81) | 0:55.31 [10] (0:10.78) | 0:44.53 [6] (0:10.76) | 0:33.77 [6] (0:11.18) | 0:22.59 [6] (0:11.11) | 0:11.48 [7] (0:11.48) |
| Average Spe | ed [km/h] | 45.1 | 66.7 | 66.7 | 64.3 | 64.6 | 62.7 |
| Top Speed | [km/h] | 60.8 | 69.2 | 67.5 | 66.2 | 65.6 | 67.1 |
| Avg. Dist. to | Rail [m] | 5.0 | 0.2 | 0.5 | 0.4 | 1.0 | 0.5 |
| Avg. Stride F | req. [Hz] | 2.3 | 2.5 | 2.5 | 2.4 | 2.5 | 2.5 |
| Avg. Stride L | ength [m] | 5.3 | 7.4 | 7.5 | 7.4 | 7.3 | 7.1 |

TAB





Report Created: Sat 7 September 2024 13:30 GMT+10

[] Ranking at each section and finish

-:--.- No data available at this section

NA No data available



Page 8/11

| | Horse/Jockey Name | Rainbow Connection |
|--|--------------------------------|--------------------|
| | Final Rank | 8 |
| | Fastest Section Time (Section) | 0:08.78 (Overall) |
| | Top Speed [km/h] (Section) | 68.9 (800m) |
| | Race State | Finished |



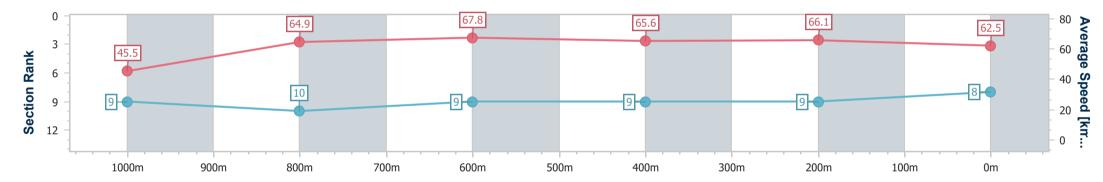
Race 3: MORETON HIRE Class 3 Plate - 1110m 07 September 2024 - 13:08

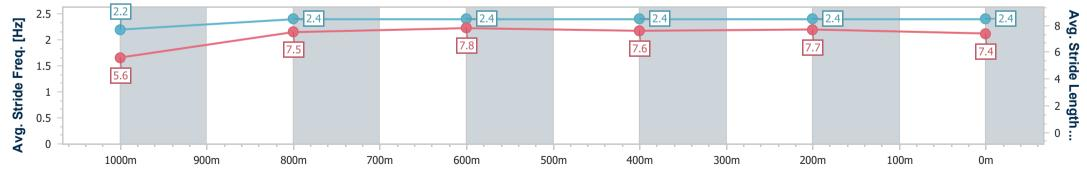


Track Rating: Good 4, Weather: Fine, Rail Position: +1m Entire

| Section | Overall | 1000m | 800m | 600m | 400m | 200m | | | | |
|------------------------|--------------------------|--------------------------|---------------------------|--------------------------|--------------------------|--------------------------|--|--|--|--|
| Section Times | 1:04.23 [8] (0:08.78) | 0:55.45 [9] (0:11.11) | 0:44.34 [10] (0:10.73) | 0:33.61 [9] (0:11.19) | 0:22.42 [9] (0:10.92) | 0:11.50 [9] (0:11.50) | | | | |
| Average Speed [km/h] | 45.5 | 64.9 | 67.8 | 65.6 | 66.1 | 62.5 | | | | |
| Top Speed [km/h] | 62.6 | 68.5 | 68.9 | 68.5 | 67.3 | 65.4 | | | | |
| Avg. Dist. to Rail [m] | 8.0 | 1.1 | 2.5 | 3.0 | 2.9 | 4.0 | | | | |
| Avg. Stride Freq. [Hz] | 2.2 | 2.4 | 2.4 | 2.4 | 2.4 | 2.4 | | | | |
| Avg. Stride Length [m] | 5.6 | 7.5 | 7.8 | 7.6 | 7.7 | 7.4 | | | | |

TAB





Report Created: Sat 7 September 2024 13:30 GMT+10

[] Ranking at each section and finish

-:--- No data available at this section

NA No data available



Page 9/11

| Horse/Jockey Name | Highbar |
|--------------------------------|-------------------|
| Final Rank | 9 |
| Fastest Section Time (Section) | 0:08.68 (Overall) |
| Fop Speed [km/h] (Section) | 68.6 (800m) |
| Race State | Finished |

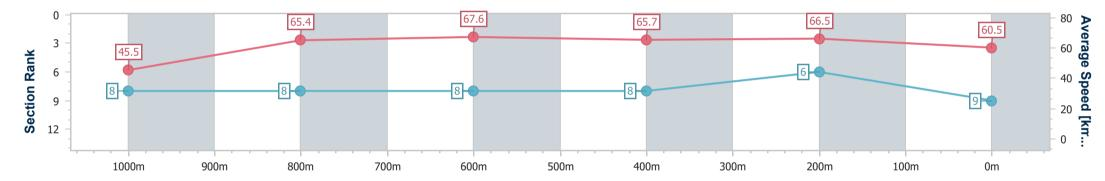
Race 3: MORETON HIRE Class 3 Plate - 1110m 07 September 2024 - 13:08

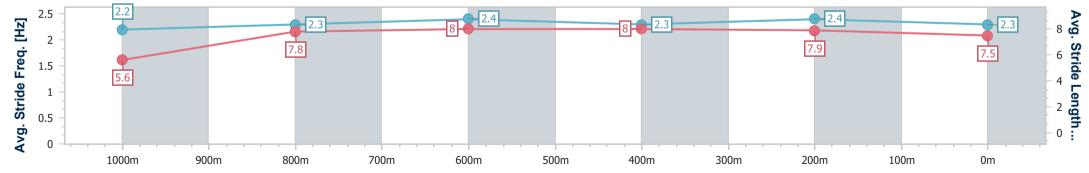


Track Rating: Good 4, Weather: Fine, Rail Position: +1m Entire

| | Section | Overall | 1000m | 800m | 600m | 400m | 200m |
|---|------------------------|--------------------------|--------------------------|--------------------------|--------------------------|--------------------------|--------------------------|
| | Section Times | 1:04.50 [9] (0:08.68) | 0:55.82 [8] (0:11.08) | 0:44.74 [8] (0:10.84) | 0:33.90 [8] (0:11.17) | 0:22.73 [8] (0:10.86) | 0:11.87 [6] (0:11.87) |
| A | verage Speed [km/h] | 45.5 | 65.4 | 67.6 | 65.7 | 66.5 | 60.5 |
| | Top Speed [km/h] | 63.4 | 65.9 | 68.6 | 67.7 | 68.6 | 64.1 |
| ł | Avg. Dist. to Rail [m] | 9.4 | 2.0 | 3.6 | 3.1 | 3.1 | 3.7 |
| A | vg. Stride Freq. [Hz] | 2.2 | 2.3 | 2.4 | 2.3 | 2.4 | 2.3 |
| A | vg. Stride Length [m] | 5.6 | 7.8 | 8.0 | 8.0 | 7.9 | 7.5 |

TAB





Report Created: Sat 7 September 2024 13:30 GMT+10

[] Ranking at each section and finish

-:--- No data available at this section

NA No data available



Page 10/11

| Horse/Jockey Name | Introducing | | | | | | |
|--------------------------------|-------------------|--|--|--|--|--|--|
| Final Rank | 10 | | | | | | |
| Fastest Section Time (Section) | 0:08.32 (Overall) | | | | | | |
| Top Speed [km/h] (Section) | 67.8 (1000m) | | | | | | |
| Race State | Finished | | | | | | |



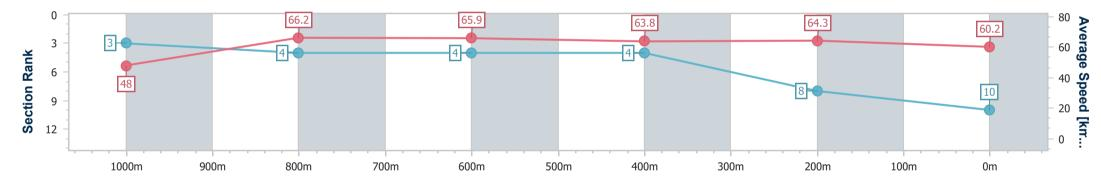
Race 3: MORETON HIRE Class 3 Plate - 1110m 07 September 2024 - 13:08

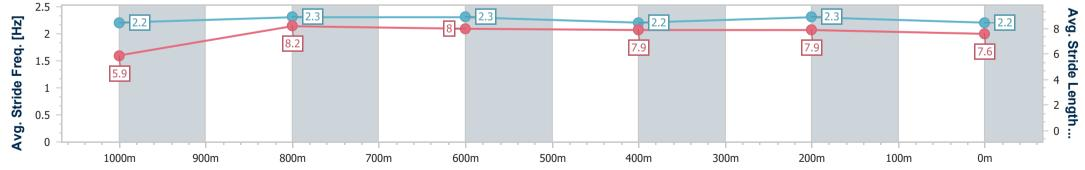


Track Rating: Good 4, Weather: Fine, Rail Position: +1m Entire

| Section | Overall | 1000m | 800m | 600m | 400m | 200m | | | | |
|------------------------|---------------------------|--------------------------|--------------------------|--------------------------|--------------------------|--------------------------|--|--|--|--|
| Section Times | 1:04.64 [10] (0:08.32) | 0:56.32 [3] (0:10.88) | 0:45.44 [4] (0:11.01) | 0:34.43 [4] (0:11.29) | 0:23.14 [4] (0:11.22) | 0:11.92 [8] (0:11.92) | | | | |
| Average Speed [km/h] | 48.0 | 66.2 | 65.9 | 63.8 | 64.3 | 60.2 | | | | |
| Top Speed [km/h] | 64.5 | 67.8 | 66.9 | 66.2 | 64.7 | 63.1 | | | | |
| Avg. Dist. to Rail [m] | 4.9 | 0.5 | 1.3 | 1.0 | 0.8 | 0.8 | | | | |
| Avg. Stride Freq. [Hz] | 2.2 | 2.3 | 2.3 | 2.2 | 2.3 | 2.2 | | | | |
| Avg. Stride Length [m] | 5.9 | 8.2 | 8.0 | 7.9 | 7.9 | 7.6 | | | | |

TAB





Report Created: Sat 7 September 2024 13:30 GMT+10

[] Ranking at each section and finish

-:--- No data available at this section

NA No data available



Page 11/11