

# Race 2: RODNEY FITCHETT MEMORIAL QTIS Three-Year-Old Maiden Handicap - 950m

13 September 2024 - 12:47



Track Rating: Soft 5, Weather: Fine, Rail Position: True

Section Field		5				Overall 0:54.98 (0:09.87)	800m 0:45.11 (0:10.49)	600m 0:34.62 (0:10.84)	400m 0:23.78 (0:11.35)	200m 0:12.43 (0:12.43)		Last 600m 0:34.62	
Rank	TAE	3 Horse/Jockey	Barrier	Top Speed [km/h]	Fastest Section						Margin		Distance Travelled [m]
1	3	MISS RAMBLER	1	70.8	0:10.20	0:54.98 [1]	0:44.78 [4]	0:34.46 [3]	0:23.78 [1]	0:12.43 [1]	0:54.98	0:34.46	
		Ryan Wiggins		800m	Overall	(0:10.20)	(0:10.32)	(0:10.68)	(0:11.35)	(0:12.43)			
2	7	WAIT IN THE TRUCK	4	69.1	0:10.35	0:55.10 [2]	0:44.75 [8]	0:34.18 [8]	0:23.19 [5]	0:11.90 [3]	0.73L	0:34.18	+3
		Lacey Morrison		600m	Overall	(0:10.35)	(0:10.57)	(0:10.99)	(0:11.29)	(0:11.90)			
3	8	ITHINKBETTA	10	70.7	0:09.87	0:55.58 [3]	0:45.71 [1]	0:35.22 [1]	0:23.88 [4]	0:12.36 [4]	3.53L	0:35.22	+7
		Michael Murphy		800m	Overall	(0:09.87)	(0:10.49)	(0:11.34)	(0:11.52)	(0:12.36)			
4	1	BLUE TOES	8	71.9	0:10.18	0:55.76 [4]	0:45.58 [3]	0:35.20 [4]	0:24.26 [2]	0:12.71 [2]	4.6L	0:35.20	+1
		Georgina Cartwright		Overall	Overall	(0:10.18)	(0:10.38)	(0:10.94)	(0:11.55)	(0:12.71)			
5	5	ALLEZ PARIS	6	69.4	0:10.22	0:55.93 [5]	0:45.71 [6]	0:35.16 [6]	0:23.93 [7]	0:12.17 [6]	5.59L	0:35.16	+5
		Justin Huxtable		800m	Overall	(0:10.22)	(0:10.55)	(0:11.23)	(0:11.76)	(0:12.17)			
6	10	ISLA GIRL	11	70.7	0:10.09	0:55.95 [6]	0:45.86 [2]	0:35.53 [2]	0:24.35 [3]	0:12.71 [5]	5.69L	0:35.53	+7
		Chris Whiteley		800m	Overall	(0:10.09)	(0:10.33)	(0:11.18)	(0:11.64)	(0:12.71)			
7	11	WEBS	2	69.0	0:10.21	0:56.03 [7]	0:45.82 [5]	0:35.29 [5]	0:24.04 [6]	0:12.23 [7]	6.18L	0:35.29	+2
		Nathan Thomas		800m	Overall	(0:10.21)	(0:10.53)	(0:11.25)	(0:11.81)	(0:12.23)			
8	9	MISHANI BURN	3	68.6	0:10.66	0:56.11 [8]	0:45.37 [10]	0:34.71 [10]	0:23.69 [9]	0:12.08 [8]	6.68L	0:34.71	+1
		Adrian Layt		800m	800m	(0:10.74)	(0:10.66)	(0:11.02)	(0:11.61)	(0:12.08)			
9	2	BRAVE EDDY	9	71.5	0:10.38	0:56.57 [9]	0:46.19 [9]	0:35.79 [7]	0:24.33 [8]	0:12.52 [9]	9.38L	0:35.79	+7
		Tyler Leslight		800m	Overall	(0:10.38)	(0:10.40)	(0:11.46)	(0:11.81)	(0:12.52)			
10	12	DON'TLEAVEMENOW	12	69.0	0:10.34	0:56.63 [10]	0:46.29 [7]	0:35.62 [9]	0:24.18 [10]	0:12.43 [10]	9.7L	0:35.62	+7
		Corey Bayliss		800m	Overall	(0:10.34)	(0:10.67)	(0:11.44)	(0:11.75)	(0:12.43)			

Scratched: Mr Grumbler (#4), She's Dapper (#6)

Report Created: Fri 13 September 2024 13:08 GMT (Note: Timing is based on position data)

[] Ranking at each section and finish .:-..- No data available at this section

NA No data available

SCN Saddle cloth number
DNF Did not finish

DNT Did not track



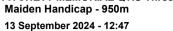
Page 1/11



Horse/Jockey Name	Miss Rambler
Final Rank	1
Fastest Section Time (Section)	0:10.20 (Overall)
Top Speed [km/h] (Section)	70.8 (800m)
Race State	Finished



### Race 2: RODNEY FITCHETT MEMORIAL QTIS Three-Year-Old Maiden Handicap - 950m







Section	Overall	800m	600m	400m	200m						
Section Times	0:54.98 [1] (0:10.20)	0:44.78 [4] (0:10.32)	0:34.46 [3] (0:10.68)	0:23.78 [1] (0:11.35)	0:12.43 [1] (0:12.43)						
Average Speed [km/h]	53.2	69.7	68.0	64.3	57.8						
Top Speed [km/h]	68.9	70.8	70.4	65.8	61.8						
Avg. Dist. to Rail [m]	1.5	0.3	1.5	4.5	2.6						
Avg. Stride Freq. [Hz]	2.5	2.7	2.6	2.6	2.5				'		
Avg. Stride Length [m]	5.9	7.1	7.2	6.9	6.5						
Section Rank  3 - 4 - 53.2  12 - 53.2			69.7			68		64.3		57.8	80 Average Speed [km
800m	70	00m	600m	50	00m	400m	300m	200m	100m	0m	
2.5 2 4 4 5 5.9 5.9 5.9 5.9 5.9 5.9 5.9 5.9 5.9 5			7.1			7.2		6.9		6.5	Avg. Stride Length.

400m

300m

200m

Report Created: Fri 13 September 2024 13:08 GMT+10

700m

600m

500m

[] Ranking at each section and finish

-:--- No data available at this section

800m

NA No data available



0m

Page 2/11



Horse/Jockey Name	Wait In The Truck
Final Rank	2
Fastest Section Time (Section)	0:10.35 (Overall)
Top Speed [km/h] (Section)	69.1 (600m)
Race State	Finished



### Race 2: RODNEY FITCHETT MEMORIAL QTIS Three-Year-Old Maiden Handicap - 950m

13 September 2024 - 12:47







Report Created: Fri 13 September 2024 13:08 GMT+10

[] Ranking at each section and finish

-:--- No data available at this section

NA No data available



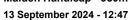
Page 3/11




Horse/Jockey Name	Ithinkbetta
Final Rank	3
Fastest Section Time (Section)	0:09.87 (Overall)
Top Speed [km/h] (Section)	70.7 (800m)
Race State	Finished



# Race 2: RODNEY FITCHETT MEMORIAL QTIS Three-Year-Old Maiden Handicap - 950m







Section	Overall	800m	600m	400m	200m							
Section Times	0:55.58 [3] (0:09.87)	0:45.71 [1] (0:10.49)	0:35.22 [1] (0:11.34)	0:23.88 [4] (0:11.52)	0:12.36 [4] (0:12.36)							
Average Speed [km/h]	54.9	68.6	66.0	63.4	58.1							
Top Speed [km/h]	69.2	70.7	70.7	64.7	61.7							
Avg. Dist. to Rail [m]	10.2	5.4	6.0	4.3	4.0							
Avg. Stride Freq. [Hz]	2.4	2.4	2.4	2.3	2.2						'	
Avg. Stride Length [m]	6.4	7.7	7.6	7.4	7.2							
Section Sank  3 - 54.9  12 - 54.9	70	00m	68.6	50	00m	400m	300	)m	200m	100m	58.1 Om	80 Average Speed [km
2.5 - 2.4 -			7.7			7.6			7.4		7.2	Avg. Stride Length.

400m

300m

200m

Report Created: Fri 13 September 2024 13:08 GMT+10

700m

600m

500m

[] Ranking at each section and finish

-:--- No data available at this section

800m

NA No data available



0m

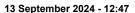
Page 4/11



Horse/Jockey Name	Blue Toes
Final Rank	4
Fastest Section Time (Section)	0:10.18 (Overall)
Top Speed [km/h] (Section)	71.9 (Overall)
Race State	Finished



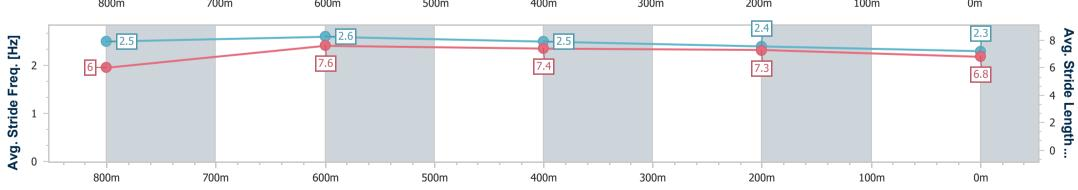
# Race 2: RODNEY FITCHETT MEMORIAL QTIS Three-Year-Old Maiden Handicap - 950m







										,			
Section	Overall	800m	600m	400m	200m								
Section Times	0:55.76 [4] (0:10.18)	0:45.58 [3] (0:10.38)	0:35.20 [4] (0:10.94)	0:24.26 [2] (0:11.55)	0:12.71 [2] (0:12.71)								
Average Speed [km/h]	53.0	69.3	67.0	62.9	56.6								
Top Speed [km/h]	71.9	71.8	71.2	64.7	61.4								
Avg. Dist. to Rail [m]	6.7	1.2	2.1	4.0	3.0								
Avg. Stride Freq. [Hz]	2.5	2.6	2.5	2.4	2.3								
vg. Stride Length [m]	6.0	7.6	7.4	7.3	6.8								
0 3 - 3 6 - 53 9 - 12 -			69.3			67			62.9			56.6	- 80 - 60 - 40 - 20
800m	70	00m	600m	50	)0m	400m	30	)0m	200m	10	)0m	0m	



Report Created: Fri 13 September 2024 13:08 GMT+10

[] Ranking at each section and finish

-:--- No data available at this section

NA No data available



Page 5/11



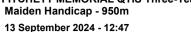
12

Horse/Jockey Name	Allez Paris
Final Rank	5
Fastest Section Time (Section)	0:10.22 (Overall)
Top Speed [km/h] (Section)	69.4 (800m)
Race State	Finished



#### Ladbrokes Cannon Park QLD Professional

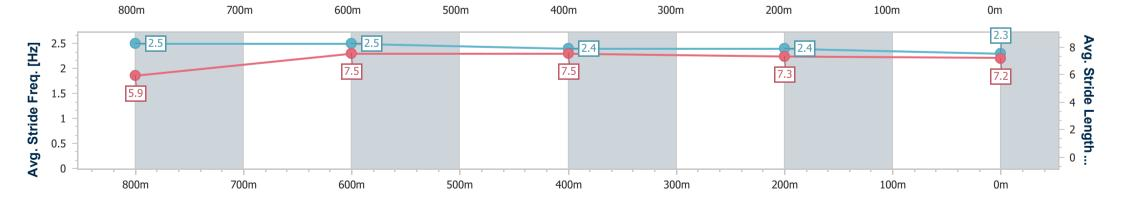
### Race 2: RODNEY FITCHETT MEMORIAL QTIS Three-Year-Old Maiden Handicap - 950m





Track Rating: Soft 5, Weather: Fine, Rail Position: True

								,	,		
Section	Overall	800m	600m	400m	200m						
Section Times	0:55.93 [5] (0:10.22)	0:45.71 [6] (0:10.55)	0:35.16 [6] (0:11.23)	0:23.93 [7] (0:11.76)	0:12.17 [6] (0:12.17)						
Average Speed [km/h]	52.7	68.4	65.9	62.1	59.2						
Top Speed [km/h]	67.0	69.4	69.4	63.5	61.7						
Avg. Dist. to Rail [m]	7.0	4.2	4.6	5.6	5.3						
Avg. Stride Freq. [Hz]	2.5	2.5	2.4	2.4	2.3						
Avg. Stride Length [m]	5.9	7.5	7.5	7.3	7.2						
3 - 52.7 3 - 6 - 6 - 6 - 6 - 6 - 6 - 6 - 6 - 6 -			68.4			65.9		62.1		59.2	- 80 Average Speed   - 40   - 20   K



Report Created: Fri 13 September 2024 13:08 GMT+10

[] Ranking at each section and finish

-:---- No data available at this section

NA No data available



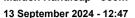
Page 6/11



Horse/Jockey Name	Isla Girl
Final Rank	6
Fastest Section Time (Section)	0:10.09 (Overall)
Top Speed [km/h] (Section)	70.7 (800m)
Race State	Finished



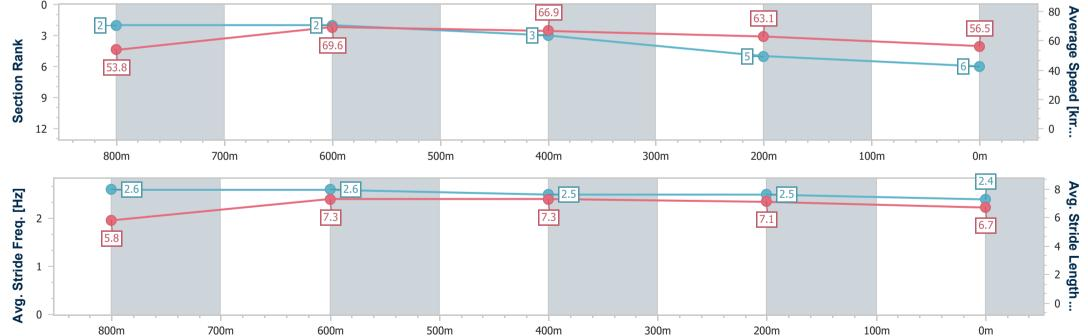
# Race 2: RODNEY FITCHETT MEMORIAL QTIS Three-Year-Old Maiden Handicap - 950m







Section	Overall	800m	600m	400m	200m					
Section Times	0:55.95 [6] (0:10.09)	0:45.86 [2] (0:10.33)	0:35.53 [2] (0:11.18)	0:24.35 [3] (0:11.64)	0:12.71 [5] (0:12.71)					
Average Speed [km/h]	53.8	69.6	66.9	63.1	56.5					
Top Speed [km/h]	70.0	70.7	69.8	64.6	60.3					
Avg. Dist. to Rail [m]	10.2	4.6	5.4	6.8	7.0					
Avg. Stride Freq. [Hz]	2.6	2.6	2.5	2.5	2.4					
Avg. Stride Length [m]	5.8	7.3	7.3	7.1	6.7					
0						66.9		63.1		



Report Created: Fri 13 September 2024 13:08 GMT+10

[] Ranking at each section and finish

-:--- No data available at this section

NA No data available



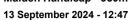
Page 7/11

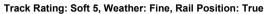


Horse/Jockey Name	Webs
Final Rank	7
Fastest Section Time (Section)	0:10.21 (Overall)
Top Speed [km/h] (Section)	69.0 (800m)
Race State	Finished



# Race 2: RODNEY FITCHETT MEMORIAL QTIS Three-Year-Old Maiden Handicap - 950m







Section	Overall	800m	600m	400m	200m						
Section Times	0:56.03 [7] (0:10.21)	0:45.82 [5] (0:10.53)	0:35.29 [5] (0:11.25)	0:24.04 [6] (0:11.81)	0:12.23 [7] (0:12.23)						
Average Speed [k	m/h] 52.8	68.4	65.0	61.7	59.0						
Top Speed [km/	h] 67.2	69.0	68.1	63.5	61.5						
Avg. Dist. to Rail	[m] 5.5	2.2	1.8	5.7	6.3						
Avg. Stride Freq.	[Hz] 2.4	2.6	2.5	2.4	2.4						
Avg. Stride Lengtl	n [m] 6.0	7.3	7.2	6.9	6.7						
Section Rank  3 - 5 - 6 - 7 - 7 - 7 - 7 - 7 - 7 - 7 - 7 - 7	2.8		5			65		7		7	80 Average Speed [krr
80	00m	700m	600m	50	00m	400m	300m	200m	100m	0m	
Avg. Stride Freq. [Hz]	4		7.3			7.2		6.9		6.7	Avg. Stride Length
80	Dm 7	00m	600m	50	)0m	400m	300m	200m	100m	0m	

Report Created: Fri 13 September 2024 13:08 GMT+10

[] Ranking at each section and finish

-:--- No data available at this section

NA No data available



Page 8/11



Horse/Jockey Name	Mishani Burn
Final Rank	8
Fastest Section Time (Section)	0:10.66 (800m)
Top Speed [km/h] (Section)	68.6 (800m)
Race State	Finished



# Race 2: RODNEY FITCHETT MEMORIAL QTIS Three-Year-Old Maiden Handicap - 950m



13 September 2024 - 12:47

Track Rating: Soft 5, Weather: Fine, Rail Position: True

Section	Overall	800m	600m	400m	200m								
Section Times	0:56.11 [8] (0:10.74)	0:45.37 [10] (0:10.66)	0:34.71 [10] (0:11.02)	0:23.69 [9] (0:11.61)	0:12.08 [8] (0:12.08)								
Average Speed [km/h]	50.5	67.5	65.6	63.0	59.7								
Top Speed [km/h]	67.1	68.6	67.9	64.5	62.5						·		
Avg. Dist. to Rail [m]	4.7	1.4	1.3	6.2	8.1								
Avg. Stride Freq. [Hz]	2.2	2.4	2.3	2.3	2.2								
Avg. Stride Length [m]	6.4	8.0	7.9	7.6	7.4								
Section Rank  9 - 10  12 - 10			10			9			8			59.7	80 Average Speed [km
800m	79	00m	600m	50	00m	400m	300	Om	200m	100m		0m	
2.5 - 2.2 Per 1.5 - 6.4 6.4 6.4 6.4 6.4 6.4 6.4 6.4 6.4 6.4			8 2.4	]		7.9			7.6			7.4	8 9 6 4 4 2 2 0 0 0 0 0 0 0 0 0 0 0 0 0 0 0 0

400m

300m

200m

Report Created: Fri 13 September 2024 13:08 GMT+10

700m

600m

500m

[] Ranking at each section and finish

-:--- No data available at this section

800m

NA No data available



0m

Page 9/11



Horse/Jockey Name	Brave Eddy
Final Rank	9
Fastest Section Time (Section)	0:10.38 (Overall)
Top Speed [km/h] (Section)	71.5 (800m)
Race State	Finished



### Race 2: RODNEY FITCHETT MEMORIAL QTIS Three-Year-Old Maiden Handicap - 950m









Report Created: Fri 13 September 2024 13:08 GMT+10

[] Ranking at each section and finish

-:--.- No data available at this section

NA No data available



Page 10/11



Horse/Jockey Name	Don'tleavemenow
Final Rank	10
Fastest Section Time (Section)	0:10.34 (Overall)
Top Speed [km/h] (Section)	69.0 (800m)
Race State	Finished



# Race 2: RODNEY FITCHETT MEMORIAL QTIS Three-Year-Old Maiden Handicap - 950m



13 September 2024 - 12:47

Track Rating: Soft 5, Weather: Fine, Rail Position: True

Section		Overall	800m	600m	400m	200m							
Section Times	,	0:56.63 [10] (0:10.34)	0:46.29 [7] (0:10.67)	0:35.62 [9] (0:11.44)	0:24.18 [10] (0:11.75)	0:12.43 [10] (0:12.43)							
Average Speed [kr	m/h]	52.1	67.7	65.0	62.6	57.9							
Top Speed [km/l	h]	67.7	69.0	67.3	64.5	60.6				·			
Avg. Dist. to Rail	[m]	10.2	6.0	5.7	8.1	8.8							
Avg. Stride Freq. [	[Hz]	2.5	2.5	2.4	2.4	2.3							
Avg. Stride Length	n [m]	5.9	7.5	7.6	7.3	7.0							
0 —													
<b>Section Rank</b> 3 -	2.1			9			10		10			57.9	80 Average Speed [km
¥ 2.5 -	2.5 5.9	70	00m	600m		00m	400m 2.4 7.6	00m	200m	100n	1	0m 2.3	Avg. Stride Length

400m

300m

200m

Report Created: Fri 13 September 2024 13:08 GMT+10

700m

600m

500m

[] Ranking at each section and finish

-:---- No data available at this section

800m

NA No data available



0m

Page 11/11