

Race 4: CAIRNS KEY REAL ESTATE Class 3 Handicap - 1400m

13 September 2024 - 13:56

CAIRNS
JOCKEY CLUB
australia's hottest racing

Track Rating: Soft 5, Weather: Fine, Rail Position: True

Travelle 1	Section Field		s				Overall 1:23.18 (0:13.83)	1200m 1:09.35 (0:10.56)	1000m 0:58.79 (0:11.42)	800m 0:47.37 (0:11.60)	600m 0:35.77 (0:11.97)	400m 0:23.80 (0:11.74)	Last 600m 0:35.77	
Sean Cormack 1200m 1200m (0:13.83) (0:10.66) (0:11.42) (0:11.60) (0:11.97) (0:11.74) (0:11.74) (0:11.74) (0:11.74) (0:11.74) (0:11.74) (0:11.74) (0:11.74) (0:11.97) (0:11.74) (0:11.97) (0:11.74) (0:11.97) (0:11.97) (0:11.74) (0:11.97)	Rank	TAI	B Horse/Jockey	Barrier										Distance Travelled [m]
2 2 SIR MAXIMUS 10 70.2 0:10.72 1:23.44 [2] 1:09.54 [2] 0:58.82 [2] 0:47.61 [2] 0:35.81 [3] 0:23.91 [3] 0:35.81 -7 Chris Whiteley 1200m 1200m (0:13.90) (0:10.72) (0:11.21) (0:11.80) (0:11.90) (0:11.95) 3 5 THE SHERPA 8 69.8 0:10.69 1:23.59 [3] 1:09.40 [5] 0:58.71 [5] 0:47.30 [4] 0:35.86 [4] 0:24.09 [2] 0:35.86 -1 Nathan Thomas 1200m 1200m (0:14.19) (0:10.69) (0:11.41) (0:11.44) (0:11.77) (0:11.76) 4 7 CITY OF BOULDER 5 69.5 0:10.52 1:23.60 [4] Ryan Wiggins 1200m 1200m (0:14.40) (0:10.52) (0:11.58) (0:11.58) (0:11.40) (0:11.86) (0:11.80) 5 4 THE REAL THING 6 68.4 0:10.66 1:23.69 [5] 1:09.09 [9] 0:58.43 [9] 0:46.98 [9] 0:35.60 [8] 0:23.75 [7] 0:35.60 -3 Pietro Romeo 1200m 1200m (0:14.60) (0:10.66) (0:11.45) (0:11.38) (0:11.85) (0:11.85) (0:11.82) 6 3 YOU ARE KING 7 70.5 0:10.73 1:23.72 [6] 1:09.79 [3] 0:59.06 [3] 0:47.65 [3] 0:36.09 [2] 0:24.15 [4] 0:36.09 +1 Frank Edwards 1200m 1200m (0:14.54) (0:10.66) (0:11.24) (0:11.24) (0:11.43) (0:11.87) (0:11.83) 7 8 BRADSHAW 9 69.3 0:10.66 1:23.90 [7] 1:09.36 [8] 0:58.70 [8] 0:47.46 [6] 0:36.03 [5] 0:24.16 [5] 0:36.03 -1 Jason Taylor 1200m (0:14.54) (0:10.66) (0:11.24) (0:11.43) (0:11.87) (0:12.01) 8 6 WITNESS ATTACK 1 69.5 0:10.77 1:24.06 [8] 1:09.80 [6] 0:59.03 [7] 0:47.51 [8] 0:35.87 [9] 0:23.90 [9] 0:35.87 +0 Graham Kliese 1200m 1200m (0:14.26) (0:10.77) (0:11.52) (0:11.52) (0:11.64) (0:11.97) (0:11.63)	1	1	BATTLE ROYALE	3	71.1	0:10.56	1:23.18 [1]	1:09.35 [1]	0:58.79 [1]	0:47.37 [1]	0:35.77 [1]	0:23.80 [1]	0:35.77	
Chris Whiteley 1200m 1200m (0:13.90) (0:10.72) (0:11.21) (0:11.80) (0:11.90) (0:11.95) 3 5 THE SHERPA 8 69.8 0:10.69 1:23.59 [3] 1:09.40 [5] 0:58.71 [5] 0:47.30 [4] 0:35.86 [4] 0:24.09 [2] 0:35.86 -1 0:47.30 [4] 0:47.40 [6] 0:47.40 [7] 0:47.40 [7] 0:47.40 [8] 0:47.40 [7] 0:47.40 [Sean Cormack		1200m	1200m	(0:13.83)	(0:10.56)	(0:11.42)	(0:11.60)	(0:11.97)	(0:11.74)		
3 5 THE SHERPA Nathan Thomas 1200m 1200m 1200m (0:14.19) (0:10.69) (0:11.41) (0:11.44) (0:11.47) (0:11.77) (0:11.76) 4 7 CITY OF BOULDER 5 69.5 0:10.52 1:23.60 [4] 1:09.20 [7] Ryan Wiggins 1200m 1200m 1200m (0:14.40) (0:14.40) (0:10.52) (0:11.58) (0:11.58) (0:11.41) (0:11.44) (0:11.47) (0:11.77) (0:11.76) 4 7 CITY OF BOULDER 5 69.5 0:10.52 1:23.60 [4] 1:09.20 [7] 0:58.68 [6] 0:47.10 [7] 0:35.70 [6] 0:23.84 [6] 0:32.84 [6] 0:35.70 -3 Ryan Wiggins 1200m 1200m (0:14.40) (0:10.52) (0:11.58) (0:11.86) (0:11.86) (0:11.86) (0:11.86) (0:11.80) 5 4 THE REAL THING 6 68.4 0:10.66 1:23.69 [5] 1:09.09 [9] 0:58.43 [9] 0:36.98 [9] 0:35.60 [8] 0:23.75 [7] 0:35.60 -3 Pietro Romeo 1200m 1200m (0:14.60) (0:14.60) (0:10.66) (0:11.45) (0:11.38) (0:11.89) (0:11.81) (0:11.82) 0:36.09 [2] 0:24.15 [4] 0:36.09 41 Frank Edwards 1200m 1200m (0:13.93) (0:10.73) (0:11.41) (0:11.56) (0:11.94) (0:11.83) 7 8 BRADSHAW 9 69.3 0:10.66 1:23.90 [7] 1:09.36 [8] 0:58.70 [8] 0:47.46 [6] 0:36.03 [5] 0:24.16 [5] 0:36.03 -1 Jason Taylor 1200m 1200m (0:14.54) (0:10.66) (0:11.24) (0:11.43) (0:11.87) (0:11.87) (0:12.01) 8 6 WITNESS ATTACK 1 69.5 0:10.77 1:24.06 [8] 1:09.80 [6] 0:59.03 [7] 0:47.51 [8] 0:35.87 [9] 0:35.87 [9] 0:35.87 9 9 THEGIRLSGOTTHIS 2 69.6 0:10.69 1:24.21 [9] 1:10.20 [4] 0:59.51 [4] 0:47.88 [5] 0:36.15 [7] 0:24.16 [8] 0:36.15 [7] 0:24.16 [8] 0:36.15 [7] 0:24.16 [8]	2	2	SIR MAXIMUS	10	70.2	0:10.72	1:23.44 [2]	1:09.54 [2]	0:58.82 [2]	0:47.61 [2]	0:35.81 [3]	0:23.91 [3]	0:35.81	-7
Nathan Thomas 1200m 1200m (0:14.19) (0:10.69) (0:11.41) (0:11.44) (0:11.77) (0:11.76)			Chris Whiteley		1200m	1200m	(0:13.90)	(0:10.72)	(0:11.21)	(0:11.80)	(0:11.90)	(0:11.95)		
4 7 CITY OF BOULDER Ryan Wiggins 1200m 1200m 1200m (0:14.40) (0:10.52) (0:11.58) (0:11.40) (0:11.58) (0:11.40) (0:11.86) (0:11.80) 5 4 THE REAL THING 6 68.4 0:10.66 1:23.69 [5] 1:09.09 [9] 0:58.43 [9] 0:46.98 [9] 0:35.60 [8] 0:23.75 [7] 0:35.60 3 YOU ARE KING 7 70.5 0:10.73 1:23.72 [6] 1:09.79 [3] 0:59.06 [3] 0:47.65 [3] 0:36.09 [2] 0:24.15 [4] 0:36.09 41 Frank Edwards 1200m 1200m (0:14.60) (0:13.93) (0:10.73) (0:11.41) (0:11.56) (0:11.82) 7 8 BRADSHAW 9 69.3 0:10.66 1:23.90 [7] 1:09.36 [8] 0:58.70 [8] 0:47.46 [6] 0:36.03 [5] 0:24.16 [5] 0:36.03 4 Jason Taylor 1200m 1200m (0:14.54) (0:10.66) (0:11.24) (0:11.43) (0:11.83) (0:11.87) (0:12.01) 8 6 WITNESS ATTACK 1 69.5 0:10.77 1:24.06 [8] 1:09.80 [6] 0:59.03 [7] 0:47.51 [8] 0:35.87 [9] 0:23.90 [9] 0:23.90 [9] 0:35.87 40 0:36.15 40	3	5	THE SHERPA	8	69.8	0:10.69	1:23.59 [3]	1:09.40 [5]	0:58.71 [5]	0:47.30 [4]	0:35.86 [4]	0:24.09 [2]	0:35.86	-1
Ryan Wiggins 1200m 1200m (0:14.40) (0:10.52) (0:11.58) (0:11.40) (0:11.86) (0:11.80) 5 4 THE REAL THING 6 68.4 0:10.66 1:23.69 [5] 1:09.09 [9] 0:58.43 [9] 0:46.98 [9] 0:35.60 [8] 0:23.75 [7] 0:35.60 -3 Pietro Romeo 1200m 1200m (0:14.60) (0:10.66) (0:11.45) (0:11.38) (0:11.85) (0:11.82) 6 3 YOU ARE KING 7 70.5 0:10.73 1:23.72 [6] 1:09.79 [3] 0:59.06 [3] 0:47.65 [3] 0:36.09 [2] 0:24.15 [4] 0:36.09 +1 Frank Edwards 1200m 1200m (0:13.93) (0:10.73) (0:11.41) (0:11.56) (0:11.94) (0:11.83) 7 8 BRADSHAW 9 69.3 0:10.66 1:23.90 [7] 1:09.36 [8] 0:58.70 [8] 0:47.46 [6] 0:36.03 [5] 0:24.16 [5] 0:36.03 -1 Jason Taylor 1200m 1200m (0:14.54) (0:10.66) (0:11.24) (0:11.43) (0:11.87) (0:12.01) 8 6 WITNESS ATTACK 1 69.5 0:10.77 1:24.06 [8] 1:09.80 [6] 0:59.03 [7] 0:47.51 [8] 0:35.87 [9] 0:23.90 [9] 0:35.87 +0 Graham Kliese 1200m 1200m (0:14.26) (0:10.77) (0:11.52) (0:11.64) (0:11.97) (0:11.63) 9 9 THEGIRLSGOTTHIS 2 69.6 0:10.69 1:24.21 [9] 1:10.20 [4] 0:59.51 [4] 0:47.88 [5] 0:36.15 [7] 0:24.16 [8] 0:36.15 -6			Nathan Thomas		1200m	1200m	(0:14.19)	(0:10.69)	(0:11.41)	(0:11.44)	(0:11.77)	(0:11.76)		
5 4 THE REAL THING 6 68.4 0:10.66 1:23.69 [5] 1:09.09 [9] 0:58.43 [9] 0:35.60 [8] 0:23.75 [7] 0:35.60 -3 Pietro Romeo 1200m 1200m (0:14.60) (0:10.66) (0:11.45) (0:11.38) (0:11.82) 6 3 YOU ARE KING 7 70.5 0:10.73 1:23.72 [6] 1:09.79 [3] 0:59.06 [3] 0:47.65 [3] 0:36.09 [2] 0:24.15 [4] 0:36.09 +1 Frank Edwards 1200m 1200m (0:13.93) (0:10.73) (0:11.41) (0:11.56) (0:11.94) (0:11.83) 7 8 BRADSHAW 9 69.3 0:10.66 1:23.90 [7] 1:09.36 [8] 0:58.70 [8] 0:47.46 [6] 0:36.03 [5] 0:24.16 [5] 0:36.03 -1 Jason Taylor 1200m 1200m (0:14.54) (0:10.66) (0:11.24) (0:11.43) (0:11.87) (0:12.01) 8 WITNESS ATTACK 1 69.5 0:10.77 1:24.06 [8] 1:09.80 [6] 0:59.03 [7] 0:47.51 [8] 0:35.87 [9] 0:23.90 [9] 0:35.87 +0 Graham Kliese	4	7	CITY OF BOULDER	5	69.5	0:10.52	1:23.60 [4]	1:09.20 [7]	0:58.68 [6]	0:47.10 [7]	0:35.70 [6]	0:23.84 [6]	0:35.70	-3
Pietro Romeo 1200m 1200m (0:14.60) (0:10.66) (0:11.45) (0:11.38) (0:11.85) (0:11.82) 6 3 YOU ARE KING 7 70.5 0:10.73 1:23.72 [6] 1:09.79 [3] 0:59.06 [3] 0:47.65 [3] 0:36.09 [2] 0:24.15 [4] 0:36.09 +1 Frank Edwards 1200m 1200m (0:13.93) (0:10.73) (0:11.41) (0:11.56) (0:11.94) (0:11.83) 7 8 BRADSHAW 9 69.3 0:10.66 1:23.90 [7] 1:09.36 [8] 0:58.70 [8] 0:47.46 [6] 0:36.03 [5] 0:24.16 [5] 0:36.03 -1 Jason Taylor 1200m 1200m (0:14.54) (0:10.66) (0:11.24) (0:11.43) (0:11.87) (0:12.01) 8 6 WITNESS ATTACK 1 69.5 0:10.77 1:24.06 [8] 1:09.80 [6] 0:59.03 [7] 0:47.51 [8] 0:35.87 [9] 0:23.90 [9] Graham Kliese 1200m 1200m (0:14.26) (0:10.77) (0:11.52) (0:11.64) (0:11.97) (0:11.63) 9 9 THEGIRLSGOTTHIS 2 69.6 0:10.69 1:24.21 [9] 1:10.20 [4] 0:59.51 [4] 0:47.88 [5] 0:36.15 [7] 0:24.16 [8] 0:36.15 -6			Ryan Wiggins		1200m	1200m	(0:14.40)	(0:10.52)	(0:11.58)	(0:11.40)	(0:11.86)	(0:11.80)		
6 3 YOU ARE KING 7 70.5 0:10.73 1:23.72 [6] 1:09.79 [3] 0:59.06 [3] 0:47.65 [3] 0:36.09 [2] 0:24.15 [4] 0:36.09 +1 Frank Edwards 1200m 1200m (0:13.93) (0:10.73) (0:11.41) (0:11.56) (0:11.94) (0:11.83) 7 8 BRADSHAW 9 69.3 0:10.66 1:23.90 [7] 1:09.36 [8] 0:58.70 [8] 0:47.46 [6] 0:36.03 [5] 0:24.16 [5] 0:36.03 -1 Jason Taylor 1200m 1200m (0:14.54) (0:10.66) (0:11.24) (0:11.43) (0:11.87) (0:12.01) 8 6 WITNESS ATTACK 1 69.5 0:10.77 1:24.06 [8] 1:09.80 [6] 0:59.03 [7] 0:47.51 [8] 0:35.87 [9] 0:23.90 [9] Graham Kliese 1200m 1200m (0:14.26) (0:10.77) (0:11.52) (0:11.64) (0:11.97) (0:11.63) 9 9 THEGIRLSGOTTHIS 2 69.6 0:10.69 1:24.21 [9] 1:10.20 [4] 0:59.51 [4] 0:47.88 [5] 0:36.15 [7] 0:24.16 [8] 0:36.15 -6	5	4	THE REAL THING	6	68.4	0:10.66	1:23.69 [5]	1:09.09 [9]	0:58.43 [9]	0:46.98 [9]	0:35.60 [8]	0:23.75 [7]	0:35.60	-3
Frank Edwards 1200m 1200m (0:13.93) (0:10.73) (0:11.41) (0:11.56) (0:11.94) (0:11.83) 7 8 BRADSHAW 9 69.3 0:10.66 1:23.90 [7] 1:09.36 [8] 0:58.70 [8] 0:47.46 [6] 0:36.03 [5] 0:24.16 [5] 0:36.03 -1 Jason Taylor 1200m 1200m (0:14.54) (0:10.66) (0:11.24) (0:11.43) (0:11.87) (0:12.01) 8 6 WITNESS ATTACK 1 69.5 0:10.77 1:24.06 [8] 1:09.80 [6] 0:59.03 [7] 0:47.51 [8] 0:35.87 [9] 0:23.90 [9] 0:35.87 +0 Graham Kliese 1200m 1200m (0:14.26) (0:10.77) (0:11.52) (0:11.64) (0:11.97) (0:11.63) 9 9 THEGIRLSGOTTHIS 2 69.6 0:10.69 1:24.21 [9] 1:10.20 [4] 0:59.51 [4] 0:47.88 [5] 0:36.15 [7] 0:24.16 [8] 0:36.15 -6			Pietro Romeo		1200m	1200m	(0:14.60)	(0:10.66)	(0:11.45)	(0:11.38)	(0:11.85)	(0:11.82)		
7 8 BRADSHAW 9 69.3 0:10.66 1:23.90 [7] 1:09.36 [8] 0:58.70 [8] 0:47.46 [6] 0:36.03 [5] 0:24.16 [5] 0:36.03 -1 Jason Taylor 1200m 1200m (0:14.54) (0:10.66) (0:11.24) (0:11.43) (0:11.87) (0:12.01) 8 6 WITNESS ATTACK 1 69.5 0:10.77 1:24.06 [8] 1:09.80 [6] 0:59.03 [7] 0:47.51 [8] 0:35.87 [9] 0:23.90 [9] Graham Kliese 1200m 1200m (0:14.26) (0:10.77) (0:11.52) (0:11.64) (0:11.97) (0:11.63) 9 9 THEGIRLSGOTTHIS 2 69.6 0:10.69 1:24.21 [9] 1:10.20 [4] 0:59.51 [4] 0:47.88 [5] 0:36.15 [7] 0:24.16 [8] 0:36.03 -1	6	3	YOU ARE KING	7	70.5	0:10.73	1:23.72 [6]	1:09.79 [3]	0:59.06 [3]	0:47.65 [3]	0:36.09 [2]	0:24.15 [4]	0:36.09	+1
Jason Taylor 1200m 1200m (0:14.54) (0:10.66) (0:11.24) (0:11.43) (0:11.87) (0:12.01) 8 6 WITNESS ATTACK 1 69.5 0:10.77 1:24.06 [8] 1:09.80 [6] 0:59.03 [7] 0:47.51 [8] 0:35.87 [9] 0:23.90 [9] 0:35.87 +0 Graham Kliese 1200m 1200m (0:14.26) (0:10.77) (0:11.52) (0:11.64) (0:11.97) (0:11.63) 9 9 THEGIRLSGOTTHIS 2 69.6 0:10.69 1:24.21 [9] 1:10.20 [4] 0:59.51 [4] 0:47.88 [5] 0:36.15 [7] 0:24.16 [8] 0:36.15 -6			Frank Edwards		1200m	1200m	(0:13.93)	(0:10.73)	(0:11.41)	(0:11.56)	(0:11.94)	(0:11.83)		
8 6 WITNESS ATTACK 1 69.5 0:10.77 1:24.06 [8] 1:09.80 [6] 0:59.03 [7] 0:47.51 [8] 0:35.87 [9] 0:23.90 [9] 0:35.87 +0 Graham Kliese 1200m 1200m (0:14.26) (0:10.77) (0:11.52) (0:11.64) (0:11.97) (0:11.63) 9 9 THEGIRLSGOTTHIS 2 69.6 0:10.69 1:24.21 [9] 1:10.20 [4] 0:59.51 [4] 0:47.88 [5] 0:36.15 [7] 0:24.16 [8] 0:36.15 -6	7	8	BRADSHAW	9	69.3	0:10.66	1:23.90 [7]	1:09.36 [8]	0:58.70 [8]	0:47.46 [6]	0:36.03 [5]	0:24.16 [5]	0:36.03	-1
Graham Kliese 1200m 1200m (0:14.26) (0:10.77) (0:11.52) (0:11.64) (0:11.97) (0:11.63) 9 9 THEGIRLSGOTTHIS 2 69.6 0:10.69 1:24.21 [9] 1:10.20 [4] 0:59.51 [4] 0:47.88 [5] 0:36.15 [7] 0:24.16 [8] 0:36.15 -6			Jason Taylor		1200m	1200m	(0:14.54)	(0:10.66)	(0:11.24)	(0:11.43)	(0:11.87)	(0:12.01)		
9 9 THEGIRLSGOTTHIS 2 69.6 0:10.69 1:24.21 [9] 1:10.20 [4] 0:59.51 [4] 0:47.88 [5] 0:36.15 [7] 0:24.16 [8] 0:36.15 -6	8	6	WITNESS ATTACK	1	69.5	0:10.77	1:24.06 [8]	1:09.80 [6]	0:59.03 [7]	0:47.51 [8]	0:35.87 [9]	0:23.90 [9]	0:35.87	+0
			Graham Kliese		1200m	1200m	(0:14.26)	(0:10.77)	(0:11.52)	(0:11.64)	(0:11.97)	(0:11.63)		
Isabella Teh 1200m 1200m (0:14.01) (0:10.69) (0:11.63) (0:11.73) (0:11.99) (0:11.88)	9	9	THEGIRLSGOTTHIS	2	69.6	0:10.69	1:24.21 [9]	1:10.20 [4]	0:59.51 [4]	0:47.88 [5]	0:36.15 [7]	0:24.16 [8]	0:36.15	-6
			Isabella Teh		1200m	1200m	(0:14.01)	(0:10.69)	(0:11.63)	(0:11.73)	(0:11.99)	(0:11.88)		

Scratched: Alexandra Margaret (#10)

Report Created: Fri 13 September 2024 14:24 GMT (Note: Timing is based on position data)

[] Ranking at each section and finish .:-..- No data available at this section

NA No data available

SCN Saddle cloth number
DNF Did not finish
DNT Did not track





Race 4: CAIRNS KEY REAL ESTATE Class 3 Handicap - 1400m

13 September 2024 - 13:56



Track Rating: Soft 5, Weather: Fine, Rail Position: True

 Section
 200m
 Last 600m

 Field Times
 0:12.06 (0:12.06)
 0:35.77

						(0.12.00)			
Rank	TAB	Horse/Jockey	Barrier	Top Speed [km/h]	Fastest Section		Margin		Distance Travelled [m]
1	1	BATTLE ROYALE	3	71.1	0:10.56	0:12.06 [1]	1:23.18	0:35.77	
		Sean Cormack		1200m	1200m	(0:12.06)			
2	2	SIR MAXIMUS	10	70.2	0:10.72	0:11.96 [4]	1.49L	0:35.81	-7
		Chris Whiteley		1200m	1200m	(0:11.96)			
3	5	THE SHERPA	8	69.8	0:10.69	0:12.33 [2]	2.38L	0:35.86	-1
		Nathan Thomas		1200m	1200m	(0:12.33)			
4	7	CITY OF BOULDER	5	69.5	0:10.52	0:12.04 [5]	2.48L	0:35.70	-3
		Ryan Wiggins		1200m	1200m	(0:12.04)			
5	4	THE REAL THING	6	68.4	0:10.66	0:11.93 [7]	2.98L	0:35.60	-3
		Pietro Romeo		1200m	1200m	(0:11.93)			
6	3	YOU ARE KING	7	70.5	0:10.73	0:12.32 [3]	3.14L	0:36.09	+1
		Frank Edwards		1200m	1200m	(0:12.32)			
7	8	BRADSHAW	9	69.3	0:10.66	0:12.15 [6]	4.21L	0:36.03	-1
		Jason Taylor		1200m	1200m	(0:12.15)			
8	6	WITNESS ATTACK	1	69.5	0:10.77	0:12.27 [8]	5.16L	0:35.87	+0
		Graham Kliese		1200m	1200m	(0:12.27)			
9	9	THEGIRLSGOTTHIS	2	69.6	0:10.69	0:12.28 [9]	6.07L	0:36.15	-6
		Isabella Teh		1200m	1200m	(0:12.28)			

Scratched: Alexandra Margaret (#10)

NA

Report Created: Fri 13 September 2024 14:24 GMT (Note: Timing is based on position data)

[] Ranking at each section and finish
---- No data available at this section

No data available at this section No data available SCN Saddle cloth number
DNF Did not finish
DNT Did not track





Horse/Jockey Name	Battle Royale
Final Rank	1
Fastest Section Time (Section)	0:10.56 (1200m)
Top Speed [km/h] (Section)	71.1 (1200m)
Race State	Finished



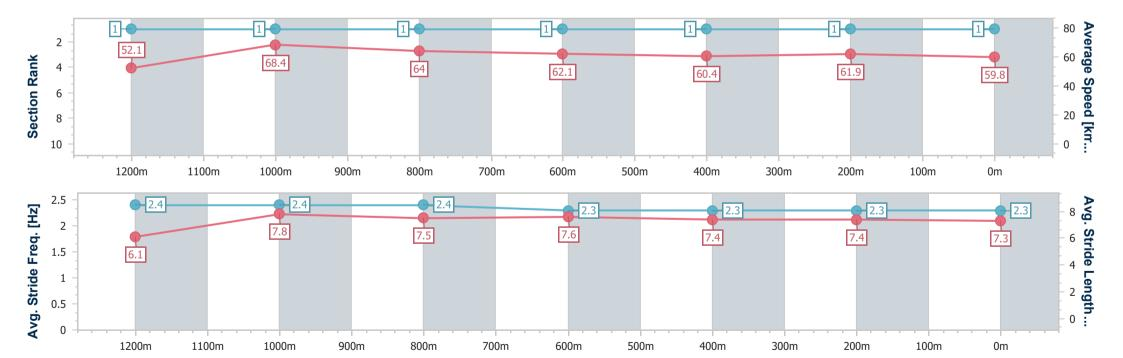
Race 4: CAIRNS KEY REAL ESTATE Class 3 Handicap - 1400m



13 September 2024 - 13:56

Track Rating: Soft 5, Weather: Fine, Rail Position: True

Section	Overall	1200m	1000m	800m	600m	400m	200m
Section Times	1:23.18 [1] (0:13.83)	1:09.35 [1] (0:10.56)	0:58.79 [1] (0:11.42)	0:47.37 [1] (0:11.60)	0:35.77 [1] (0:11.97)	0:23.80 [1] (0:11.74)	0:12.06 [1] (0:12.06)
Average Speed [km/h]	52.1	68.4	64.0	62.1	60.4	61.9	59.8
Top Speed [km/h]	69.9	71.1	65.5	63.6	61.4	62.4	62.1
Avg. Dist. to Rail [m]	2.5	1.6	2.6	1.5	0.9	2.6	1.5
Avg. Stride Freq. [Hz]	2.4	2.4	2.4	2.3	2.3	2.3	2.3
Avg. Stride Length [m]	6.1	7.8	7.5	7.6	7.4	7.4	7.3



Report Created: Fri 13 September 2024 14:24 GMT+10

[] Ranking at each section and finish

-:--- No data available at this section

NA No data available



Page 3/11



Horse/Jockey Name	Sir Maximus
Final Rank	2
Fastest Section Time (Section)	0:10.72 (1200m)
Top Speed [km/h] (Section)	70.2 (1200m)
Race State	Finished



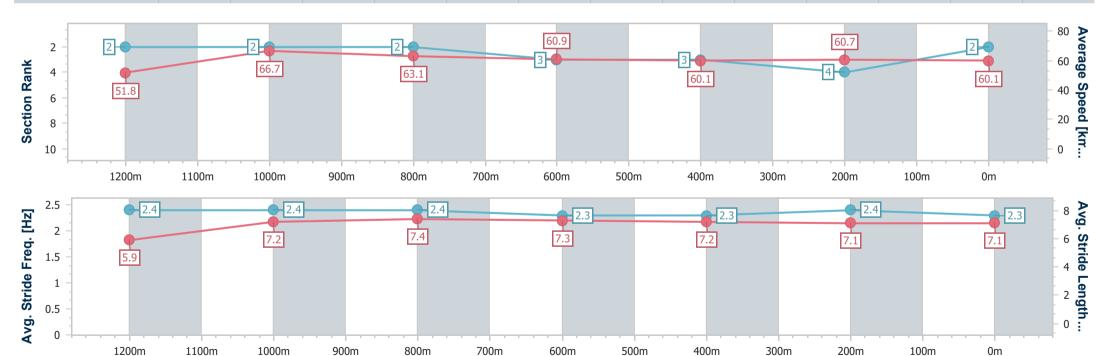
Race 4: CAIRNS KEY REAL ESTATE Class 3 Handicap - 1400m



13 September 2024 - 13:56

Track Rating: Soft 5, Weather: Fine, Rail Position: True

Section	Overall	1200m	1000m	800m	600m	400m	200m
Section Times	1:23.44 [2] (0:13.90)	1:09.54 [2] (0:10.72)	0:58.82 [2] (0:11.21)	0:47.61 [2] (0:11.80)	0:35.81 [3] (0:11.90)	0:23.91 [3] (0:11.95)	0:11.96 [4] (0:11.96)
Average Speed [km/h]	51.8	66.7	63.1	60.9	60.1	60.7	60.1
Top Speed [km/h]	68.4	70.2	66.5	62.0	61.7	62.0	61.7
Avg. Dist. to Rail [m]	4.0	2.4	3.3	4.5	2.5	3.5	2.5
Avg. Stride Freq. [Hz]	2.4	2.4	2.4	2.3	2.3	2.4	2.3
Avg. Stride Length [m]	5.9	7.2	7.4	7.3	7.2	7.1	7.1



Report Created: Fri 13 September 2024 14:24 GMT+10

[] Ranking at each section and finish

-:--- No data available at this section

NA No data available



Page 4/11



Horse/Jockey Name Final Rank Fastest Section Time (Section) Top Speed [km/h] (Section) Race State The Sherpa 0:10.69 (1200m) 69.8 (1200m) Finished



Ladbrokes Cannon Park QLD Professional

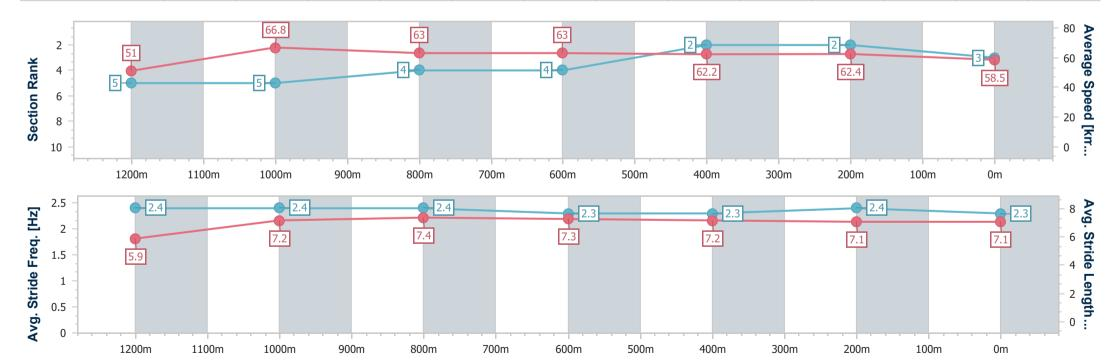
Race 4: CAIRNS KEY REAL ESTATE Class 3 Handicap - 1400m



13 September 2024 - 13:56

Track Rating: Soft 5, Weather: Fine, Rail Position: True

Section	Overall	1200m	1000m	800m	600m	400m	200m
Section Times	1:23.59 [3] (0:14.19)	1:09.40 [5] (0:10.69)	0:58.71 [5] (0:11.41)	0:47.30 [4] (0:11.44)	0:35.86 [4] (0:11.77)	0:24.09 [2] (0:11.76)	0:12.33 [2] (0:12.33)
Average Speed [km/h]	51.0	66.8	63.0	63.0	62.2	62.4	58.5
Top Speed [km/h]	68.4	69.8	64.5	63.9	63.1	64.1	62.1
Avg. Dist. to Rail [m]	3.2	1.3	0.8	0.9	2.5	6.7	6.2
Avg. Stride Freq. [Hz]	2.4	2.4	2.4	2.3	2.3	2.4	2.3
Avg. Stride Length [m]	5.9	7.2	7.4	7.3	7.2	7.1	7.1



Report Created: Fri 13 September 2024 14:24 GMT+10

[] Ranking at each section and finish

-:--- No data available at this section

NA No data available



Page 5/11



Horse/Jockey Name	City Of Boulder
Final Rank	4
Fastest Section Time (Section)	0:10.52 (1200m)
Top Speed [km/h] (Section)	69.5 (1200m)
Race State	Finished



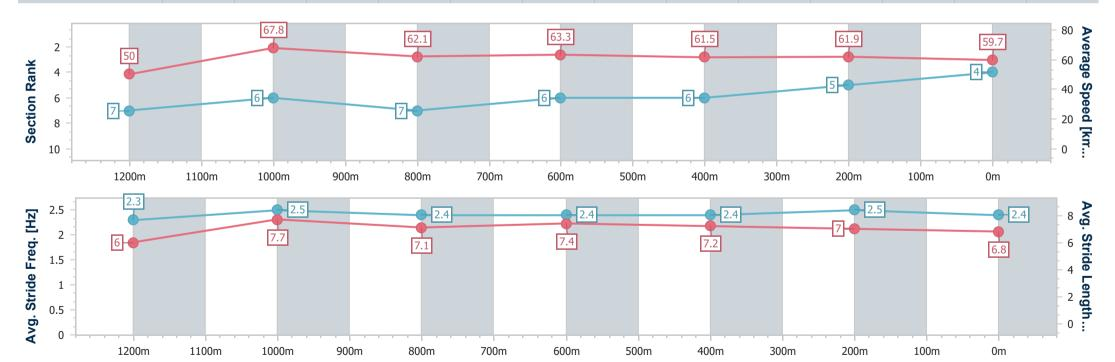
Race 4: CAIRNS KEY REAL ESTATE Class 3 Handicap - 1400m



13 September 2024 - 13:56

Track Rating: Soft 5, Weather: Fine, Rail Position: True

Section	Overall	1200m	1000m	800m	600m	400m	200m
Section	Overall	1200111	1000111	000111	000111	400111	200111
Section Times	1:23.60 [4] (0:14.40)	1:09.20 [7] (0:10.52)	0:58.68 [6] (0:11.58)	0:47.10 [7] (0:11.40)	0:35.70 [6] (0:11.86)	0:23.84 [6] (0:11.80)	0:12.04 [5] (0:12.04)
Average Speed [km/h]	50.0	67.8	62.1	63.3	61.5	61.9	59.7
Top Speed [km/h]	68.9	69.5	65.1	65.2	62.3	62.5	61.9
Avg. Dist. to Rail [m]	3.8	3.5	1.1	1.8	2.4	5.4	6.2
Avg. Stride Freq. [Hz]	2.3	2.5	2.4	2.4	2.4	2.5	2.4
Avg. Stride Length [m]	6.0	7.7	7.1	7.4	7.2	7.0	6.8



Report Created: Fri 13 September 2024 14:24 GMT+10

[] Ranking at each section and finish

-:--- No data available at this section

NA No data available



Page 6/11



Horse/Jockey Name	The Real Thing
Final Rank	5
Fastest Section Time (Section)	0:10.66 (1200m)
Top Speed [km/h] (Section)	68.4 (1200m)
Race State	Finished



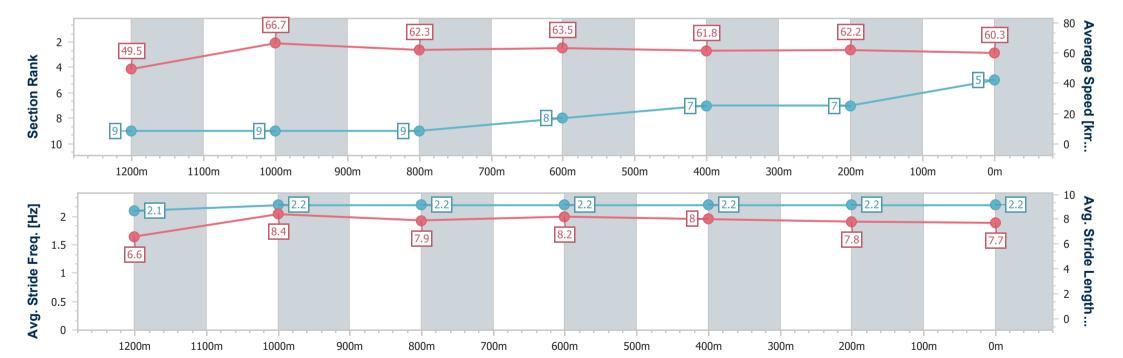
Race 4: CAIRNS KEY REAL ESTATE Class 3 Handicap - 1400m



13 September 2024 - 13:56

Track Rating: Soft 5, Weather: Fine, Rail Position: True

Section	Overall	1200m	1000m	800m	600m	400m	200m
Section Times	1:23.69 [5] (0:14.60)	1:09.09 [9] (0:10.66)	0:58.43 [9] (0:11.45)	0:46.98 [9] (0:11.38)	0:35.60 [8] (0:11.85)	0:23.75 [7] (0:11.82)	0:11.93 [7] (0:11.93)
Average Speed [km/h]	49.5	66.7	62.3	63.5	61.8	62.2	60.3
Top Speed [km/h]	68.2	68.4	64.4	65.2	62.6	63.0	61.9
Avg. Dist. to Rail [m]	2.3	1.3	1.6	1.7	3.2	7.0	10.1
Avg. Stride Freq. [Hz]	2.1	2.2	2.2	2.2	2.2	2.2	2.2
Avg. Stride Length [m]	6.6	8.4	7.9	8.2	8.0	7.8	7.7



Report Created: Fri 13 September 2024 14:24 GMT+10

[] Ranking at each section and finish

-:--- No data available at this section

NA No data available



Page 7/11



Horse/Jockey Name	You Are King
Final Rank	6
Fastest Section Time (Section)	0:10.73 (1200m)
Top Speed [km/h] (Section)	70.5 (1200m)
Race State	Finished



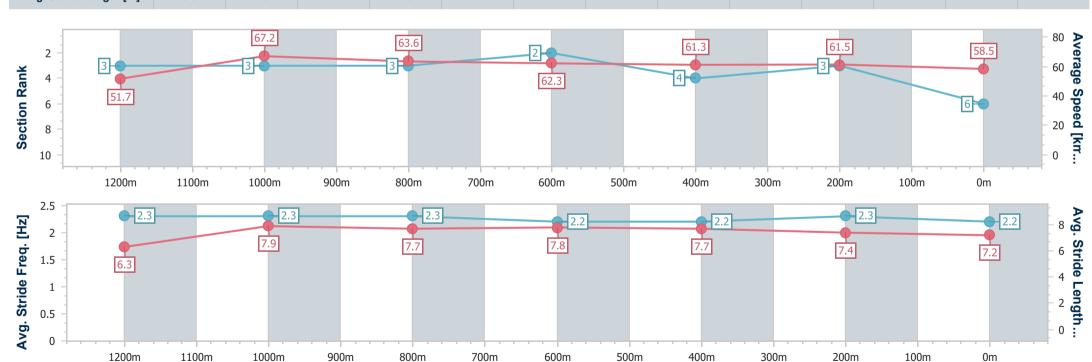
Race 4: CAIRNS KEY REAL ESTATE Class 3 Handicap - 1400m



13 September 2024 - 13:56

Track Rating: Soft 5, Weather: Fine, Rail Position: True

Section	Overall	1200m	1000m	800m	600m	400m	200m
Section Times	1:23.72 [6] (0:13.93)	1:09.79 [3] (0:10.73)	0:59.06 [3] (0:11.41)	0:47.65 [3] (0:11.56)	0:36.09 [2] (0:11.94)	0:24.15 [4] (0:11.83)	0:12.32 [3] (0:12.32)
Average Speed [km/h]	51.7	67.2	63.6	62.3	61.3	61.5	58.5
Top Speed [km/h]	69.6	70.5	64.7	63.4	62.1	63.2	61.7
Avg. Dist. to Rail [m]	2.4	0.9	1.4	1.3	1.8	4.1	3.5
Avg. Stride Freq. [Hz]	2.3	2.3	2.3	2.2	2.2	2.3	2.2
Avg. Stride Length [m]	6.3	7.9	7.7	7.8	7.7	7.4	7.2



Report Created: Fri 13 September 2024 14:24 GMT+10

[] Ranking at each section and finish

-:--- No data available at this section

NA No data available



Page 8/11



Horse/Jockey Name	Bradshaw
Final Rank	7
Fastest Section Time (Section)	0:10.66 (1200m)
Top Speed [km/h] (Section)	69.3 (1200m)
Race State	Finished



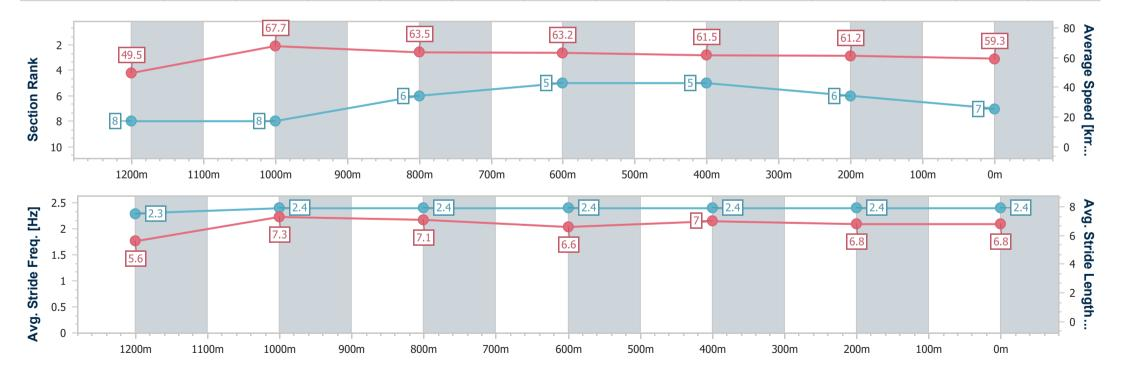
Race 4: CAIRNS KEY REAL ESTATE Class 3 Handicap - 1400m



13 September 2024 - 13:56

Track Rating: Soft 5, Weather: Fine, Rail Position: True

Section	Overall	1200m	1000m	800m	600m	400m	200m
Section Times	1:23.90 [7] (0:14.54)	1:09.36 [8] (0:10.66)	0:58.70 [8] (0:11.24)	0:47.46 [6] (0:11.43)	0:36.03 [5] (0:11.87)	0:24.16 [5] (0:12.01)	0:12.15 [6] (0:12.15)
Average Speed [km/h]	49.5	67.7	63.5	63.2	61.5	61.2	59.3
Top Speed [km/h]	68.0	69.3	65.8	65.9	62.5	62.9	60.1
Avg. Dist. to Rail [m]	4.1	0.5	1.1	0.6	2.2	8.3	10.9
Avg. Stride Freq. [Hz]	2.3	2.4	2.4	2.4	2.4	2.4	2.4
Avg. Stride Length [m]	5.6	7.3	7.1	6.6	7.0	6.8	6.8



Report Created: Fri 13 September 2024 14:24 GMT+10

[] Ranking at each section and finish

-:--- No data available at this section

NA No data available



Page 9/11



Horse/Jockey Name	Witness Attack
Final Rank	8
Fastest Section Time (Section)	0:10.77 (1200m)
Top Speed [km/h] (Section)	69.5 (1200m)
Race State	Finished



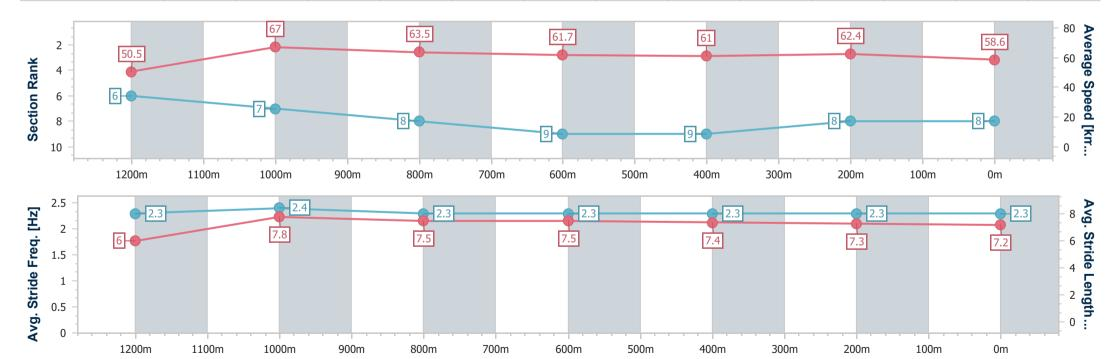
Race 4: CAIRNS KEY REAL ESTATE Class 3 Handicap - 1400m



13 September 2024 - 13:56

Track Rating: Soft 5, Weather: Fine, Rail Position: True

Section	Overall	1200m	1000m	800m	600m	400m	200m
Section Times	1:24.06 [8] (0:14.26)	1:09.80 [6] (0:10.77)	0:59.03 [7] (0:11.52)	0:47.51 [8] (0:11.64)	0:35.87 [9] (0:11.97)	0:23.90 [9] (0:11.63)	0:12.27 [8] (0:12.27)
Average Speed [km/h]	50.5	67.0	63.5	61.7	61.0	62.4	58.6
Top Speed [km/h]	68.6	69.5	65.0	63.9	62.4	63.8	61.3
Avg. Dist. to Rail [m]	2.2	0.8	2.4	1.1	1.6	4.4	4.4
Avg. Stride Freq. [Hz]	2.3	2.4	2.3	2.3	2.3	2.3	2.3
Avg. Stride Length [m]	6.0	7.8	7.5	7.5	7.4	7.3	7.2



Report Created: Fri 13 September 2024 14:24 GMT+10

[] Ranking at each section and finish

-:--- No data available at this section

NA No data available



Page 10/11



Horse/Jockey Name Thegirlsgotthis Final Rank 9 Fastest Section Time (Section) Top Speed [km/h] (Section) Race State Thegirlsgotthis 6 61200m) Finished



Ladbrokes Cannon Park QLD Professional

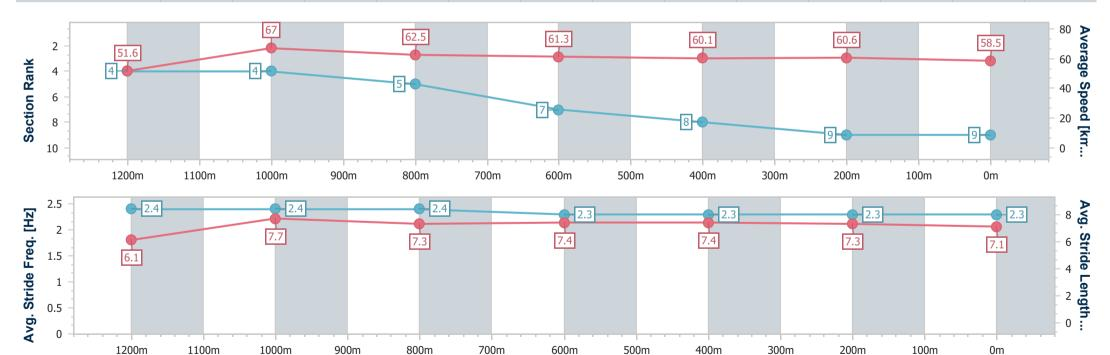
Race 4: CAIRNS KEY REAL ESTATE Class 3 Handicap - 1400m



13 September 2024 - 13:56

Track Rating: Soft 5, Weather: Fine, Rail Position: True

Section	Overall	1200m	1000m	800m	600m	400m	200m
Section Times	1:24.21 [9] (0:14.01)	1:10.20 [4] (0:10.69)	0:59.51 [4] (0:11.63)	0:47.88 [5] (0:11.73)	0:36.15 [7] (0:11.99)	0:24.16 [8] (0:11.88)	0:12.28 [9] (0:12.28)
Average Speed [km/h]	51.6	67.0	62.5	61.3	60.1	60.6	58.5
Top Speed [km/h]	67.5	69.6	64.8	62.3	60.7	61.8	60.8
Avg. Dist. to Rail [m]	2.0	1.1	1.1	0.6	0.5	1.6	1.2
Avg. Stride Freq. [Hz]	2.4	2.4	2.4	2.3	2.3	2.3	2.3
Avg. Stride Length [m]	6.1	7.7	7.3	7.4	7.4	7.3	7.1



Report Created: Fri 13 September 2024 14:24 GMT+10

[] Ranking at each section and finish

-:--- No data available at this section

NA No data available



Page 11/11