

Aquis Park Gold Coast Poly QLD Professional

Race 1: VEOLIA SUSTAINABILITY SERVICES BENCHMARK 68 Handicap

- 1150m

14 September 2024 - 12:43



Track Rating: Synthetic, Weather: Fine, Rail Position: True

Sectio Field 1		5				Overall 1:06.20 (0:10.48)	1000m 0:55.72 (0:10.11)	800m 0:45.61 (0:10.79)	600m 0:34.82 (0:10.92)	400m 0:23.90 (0:11.39)	200m 0:12.51 (0:12.51)		Last 600m 0:34.82	
Rank	TAE	B Horse/Jockey	Barrier	Top Speed [km/h]	Fastest Section							Margin		Distance Travelled [m]
1	3	THE BILLIONAIRE	8	73.5	0:10.11	1:06.20 [1]	0:55.72 [1]	0:45.61 [1]	0:34.82 [1]	0:23.90 [1]	0:12.51 [1]	1:06.20	0:34.82	
		Micheal Hellyer		1000m	1000m	(0:10.48)	(0:10.11)	(0:10.79)	(0:10.92)	(0:11.39)	(0:12.51)			
2	5	NEOCLASSICISM	4	72.0	0:10.24	1:06.29 [2]	0:55.41 [4]	0:45.17 [4]	0:34.44 [4]	0:23.47 [4]	0:12.04 [4]	0.5L	0:34.44	-3
		Jade Hampson		1000m	1000m	(0:10.88)	(0:10.24)	(0:10.73)	(0:10.97)	(0:11.43)	(0:12.04)			
3	1	BULSARA	7	71.5	0:10.29	1:06.56 [3]	0:55.99 [3]	0:45.70 [2]	0:34.93 [2]	0:23.84 [3]	0:12.34 [2]	2L	0:34.93	+1
		Corey Sutherland		1000m	1000m	(0:10.57)	(0:10.29)	(0:10.77)	(0:11.09)	(0:11.50)	(0:12.34)			
4	2	DATA PATCH	3	70.7	0:10.35	1:06.75 [4]	0:56.22 [2]	0:45.87 [3]	0:35.10 [3]	0:24.13 [2]	0:12.52 [3]	3L	0:35.10	-6
		Madeleine Wishart		1000m	1000m	(0:10.53)	(0:10.35)	(0:10.77)	(0:10.97)	(0:11.61)	(0:12.52)			

Scratched: Cosmic Serenade (#4), Lady Falvelon (#8), Ghost Hunter (#6), Miss Magnifico (#7)

Report Created: Sat 14 September 2024 13:22 GM (Note: Timing is based on position data)

- [] Ranking at each section and finish
- -:--- No data available at this section

NA No data available

SCN Saddle cloth number **DNF** Did not finish

DNT Did not track



Page 1/5

|--|

Horse/Jockey Name	The Billionaire
Final Rank	1
Fastest Section Time (Section)	0:10.11 (1000m)
Top Speed [km/h] (Section)	73.5 (1000m)
Race State	Finished

Aguis Park Gold Coast Poly QLD Professional

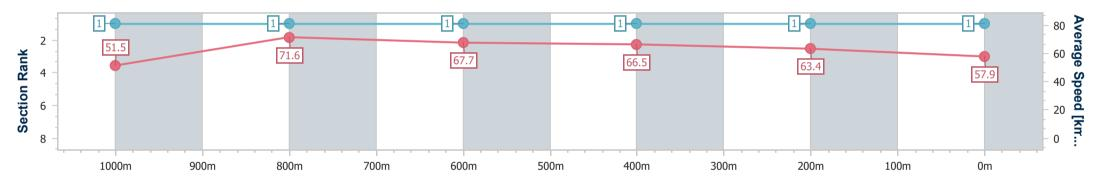
Race 1: VEOLIA SUSTAINABILITY SERVICES BENCHMARK 68 AQUIS PARK

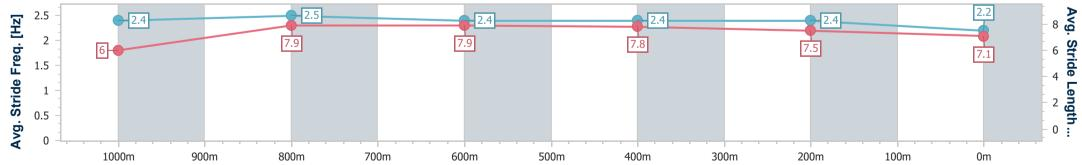
Handicap - 1150m

HOME OF THE

14 September 2024 - 12:43 Track Rating: Synthetic, Weather: Fine, Rail Position: True

Section	Overall	1000m	800m	600m	400m	200m			
Section Times	1:06.20 [1] (0:10.48)	0:55.72 [1] (0:10.11)	0:45.61 [1] (0:10.79)	0:34.82 [1] (0:10.92)	0:23.90 [1] (0:11.39)	0:12.51 [1] (0:12.51)			
Average Speed [km/h]	51.5	71.6	67.7	66.5	63.4	57.9			
Top Speed [km/h]	69.2	73.5	70.0	68.3	65.1	61.0			
Avg. Dist. to Rail [m]	3.7	2.6	2.4	2.5	0.9	2.1			
Avg. Stride Freq. [Hz]	2.4	2.5	2.4	2.4	2.4	2.2			
Avg. Stride Length [m]	6.0	7.9	7.9	7.8	7.5	7.1			





Report Created: Sat 14 September 2024 13:22 GMT+10

Ranking at each section and finish []

No data available at this section (-1) =

NA No data available



Page 2/5

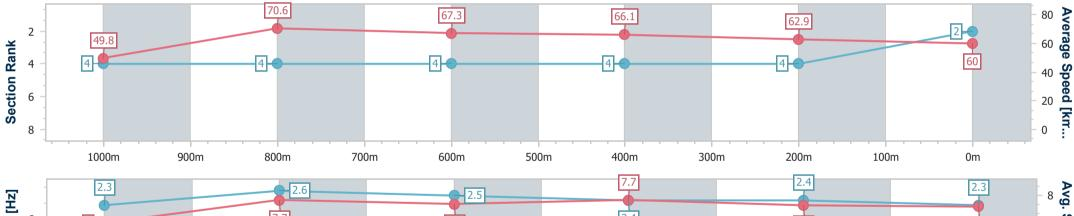
Horse/Jockey Name	Neoclassicism
Final Rank	2
Fastest Section Time (Section)	0:10.24 (1000m)
Top Speed [km/h] (Section)	72.0 (1000m)
Race State	Finished

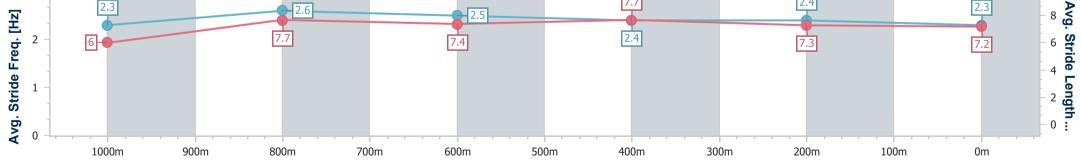
Aguis Park Gold Coast Poly QLD Professional

Race 1: VEOLIA SUSTAINABILITY SERVICES BENCHMARK 68 AQUIS PARK Handicap - 1150m

14 September 2024 - 12:43 Track Rating: Synthetic, Weather: Fine, Rail Position: True

Section	Overall	1000m	800m	600m	400m	200m				
Section Times	1:06.29 [2] (0:10.88)	0:55.41 [4] (0:10.24)	0:45.17 [4] (0:10.73)	0:34.44 [4] (0:10.97)	0:23.47 [4] (0:11.43)	0:12.04 [4] (0:12.04)				
Average Speed [km/h]	49.8	70.6	67.3	66.1	62.9	60.0				
Top Speed [km/h]	68.6	72.0	70.3	68.9	64.4	62.4				
Avg. Dist. to Rail [m]	1.5	1.4	1.4	1.4	2.0	4.3				
Avg. Stride Freq. [Hz]	2.3	2.6	2.5	2.4	2.4	2.3				
Avg. Stride Length [m]	6.0	7.7	7.4	7.7	7.3	7.2				





Report Created: Sat 14 September 2024 13:22 GMT+10

Ranking at each section and finish []

No data available at this section (-1) =

NA No data available



Page 3/5

E

Т

lorse/Jockey Name	Bulsara
Final Rank	3
Fastest Section Time (Section)	0:10.29 (1000m)
[op Speed [km/h] (Section)	71.5 (1000m)
Race State	Finished

Aquis Park Gold Coast Poly QLD Professional

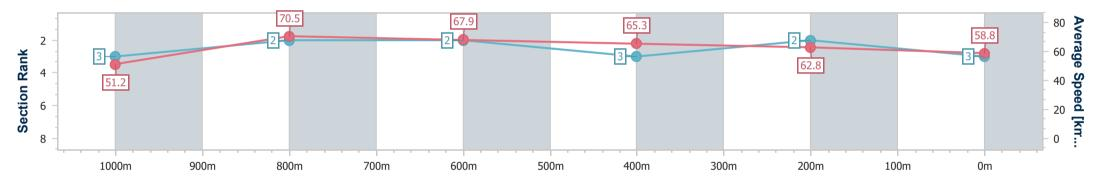
Race 1: VEOLIA SUSTAINABILITY SERVICES BENCHMARK 68 AQUIS PARK

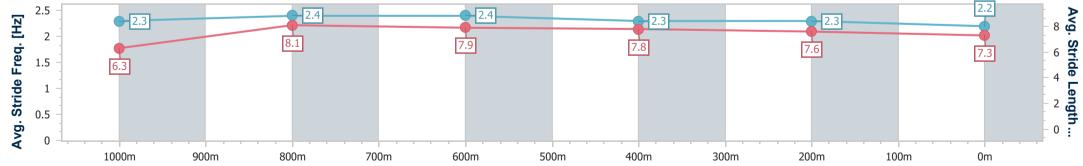
Handicap - 1150m

HOME OF THE

14 September 2024 - 12:43 Track Rating: Synthetic, Weather: Fine, Rail Position: True

Section	Overall	1000m	800m	600m	400m	200m				
Section Times	1:06.56 [3] (0:10.57)	0:55.99 [3] (0:10.29)	0:45.70 [2] (0:10.77)	0:34.93 [2] (0:11.09)	0:23.84 [3] (0:11.50)	0:12.34 [2] (0:12.34)				
Average Speed [km/h]	51.2	70.5	67.9	65.3	62.8	58.8				
Top Speed [km/h]	69.5	71.5	69.9	67.1	63.8	61.1				
Avg. Dist. to Rail [m]	2.3	2.7	2.6	1.8	2.0	5.0				
Avg. Stride Freq. [Hz]	2.3	2.4	2.4	2.3	2.3	2.2				
Avg. Stride Length [m]	6.3	8.1	7.9	7.8	7.6	7.3				





Report Created: Sat 14 September 2024 13:22 GMT+10

[] Ranking at each section and finish

-:--.- No data available at this section

NA No data available



Page 4/5

E

Т

Horse/Jockey Name	Data Patch
Final Rank	4
Fastest Section Time (Section)	0:10.35 (1000m)
Fop Speed [km/h] (Section)	70.7 (1000m)
Race State	Finished

Aguis Park Gold Coast Poly QLD Professional

Race 1: VEOLIA SUSTAINABILITY SERVICES BENCHMARK 68 AQUIS PARK Handicap - 1150m

14 September 2024 - 12:43

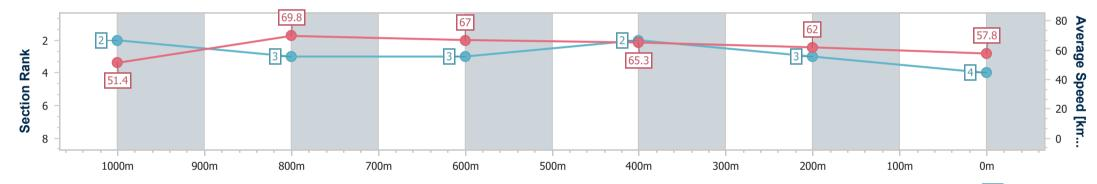
Page 5/5

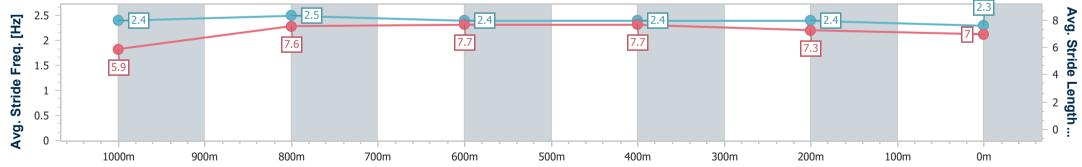
TRIPLESDATA

data processed by

Track Rating: Synthetic, Weather: Fine, Rail Position: True

Section	Overall	1000m	800m	600m	400m	200m				
Section Times	1:06.75 [4] (0:10.53)	0:56.22 [2] (0:10.35)	0:45.87 [3] (0:10.77)	0:35.10 [3] (0:10.97)	0:24.13 [2] (0:11.61)	0:12.52 [3] (0:12.52)				
Average Speed [km/h]	51.4	69.8	67.0	65.3	62.0	57.8				
Top Speed [km/h]	68.1	70.7	68.5	67.0	64.0	60.6				
Avg. Dist. to Rail [m]	1.0	0.9	0.8	0.6	0.8	1.9				
Avg. Stride Freq. [Hz]	2.4	2.5	2.4	2.4	2.4	2.3				
Avg. Stride Length [m]	5.9	7.6	7.7	7.7	7.3	7.0				





Report Created: Sat 14 September 2024 13:22 GMT+10

Ranking at each section and finish []

No data available at this section -0----

No data available NA