



Toowoomba QLD Professional
Race 3: THE SELECTED SEEDS STATHI KATSIDIS BENCHMARK 72
Handicap - 1100m
14 September 2024 - 18:49



Track Rating: Good 4, Weather: Fine, Rail Position: True

Section		Overall	1000m	800m	600m	400m	200m	Last 600m						
Field Times		1:05.81 (0:07.99)	0:57.82 (0:11.41)	0:46.41 (0:11.49)	0:34.92 (0:11.36)	0:23.56 (0:11.50)	0:12.06 (0:12.06)	0:34.92						
Rank	TAB Horse/Jockey	Barrier	Top Speed [km/h]	Fastest Section										
													Margin	Distance Travelled [m]
1	1 MAHBABY Olivia Kendal	2	65.8 400m	0:08.32 Overall	1:05.81 [1] (0:08.32)	0:57.49 [5] (0:11.84)	0:45.65 [7] (0:11.52)	0:34.13 [7] (0:11.35)	0:22.78 [7] (0:11.23)	0:11.55 [4] (0:11.55)	1:05.81	0:34.13		
2	2 END ASSEMBLY Landan Sykes	4	66.2 800m	0:08.36 Overall	1:05.99 [2] (0:08.36)	0:57.63 [6] (0:11.35)	0:46.28 [5] (0:11.27)	0:35.01 [3] (0:11.29)	0:23.72 [2] (0:11.48)	0:12.24 [1] (0:12.24)	1L	0:35.01	+1	
3	7 SIR CARTER Matthew Gray	3	64.4 1000m	0:08.15 Overall	1:06.24 [3] (0:08.15)	0:58.09 [3] (0:11.41)	0:46.68 [3] (0:11.35)	0:35.33 [2] (0:11.51)	0:23.82 [3] (0:11.74)	0:12.08 [3] (0:12.08)	2.3L	0:35.33	-2	
4	4 DARE TO SHARE Dylan Bennett	8	64.8 600m	0:08.08 Overall	1:06.37 [4] (0:08.08)	0:58.29 [2] (0:11.32)	0:46.97 [1] (0:11.49)	0:35.48 [1] (0:11.36)	0:24.12 [1] (0:11.69)	0:12.43 [2] (0:12.43)	2.8L	0:35.48	+2	
5	6 COLPO DI TAMBURIO Madeleine Wishart	7	65.3 600m	0:07.99 Overall	1:06.74 [5] (0:07.99)	0:58.75 [1] (0:11.56)	0:47.19 [2] (0:11.56)	0:35.63 [5] (0:11.53)	0:24.10 [5] (0:11.77)	0:12.33 [6] (0:12.33)	4.8L	0:35.63	+3	
6	3 BEAU WITNESS Alisha Donald	5	67.0 1000m	0:08.46 Overall	1:07.37 [6] (0:08.46)	0:58.91 [7] (0:11.23)	0:47.68 [4] (0:11.32)	0:36.36 [4] (0:11.45)	0:24.91 [4] (0:11.90)	0:13.01 [5] (0:13.01)	8.3L	0:36.36	+5	
7	5 GRANITE PRINCE Kenji Yoshida	1	64.7 800m	0:08.22 Overall	1:07.79 [7] (0:08.22)	0:59.57 [4] (0:11.57)	0:48.00 [6] (0:11.47)	0:36.53 [6] (0:11.65)	0:24.88 [6] (0:12.12)	0:12.76 [7] (0:12.76)	10.6L	0:36.53	+1	

Scratched: King Of The Jungle (#8), Point Break (#9)

[] Ranking at each section and finish
 -:-:- No data available at this section
 NA No data available

SCN Saddle cloth number
 DNF Did not finish
 DNT Did not track



Horse/Jockey Name	Mahbaby
Final Rank	1
Fastest Section Time (Section)	0:08.32 (Overall)
Top Speed [km/h] (Section)	65.8 (400m)
Race State	Finished



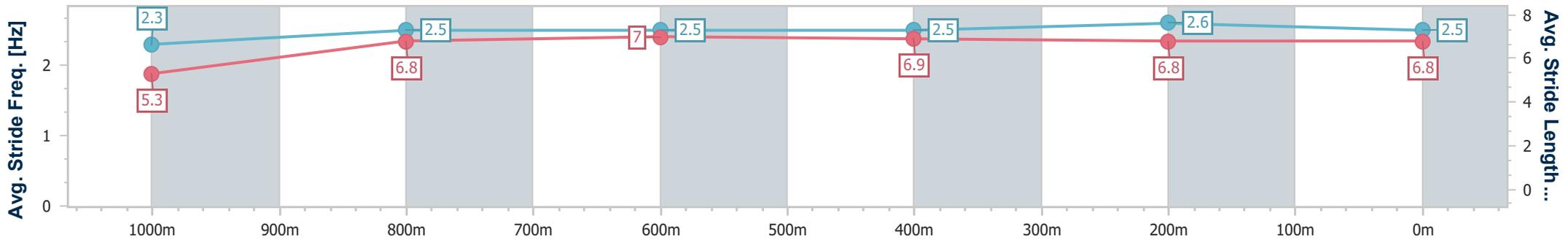
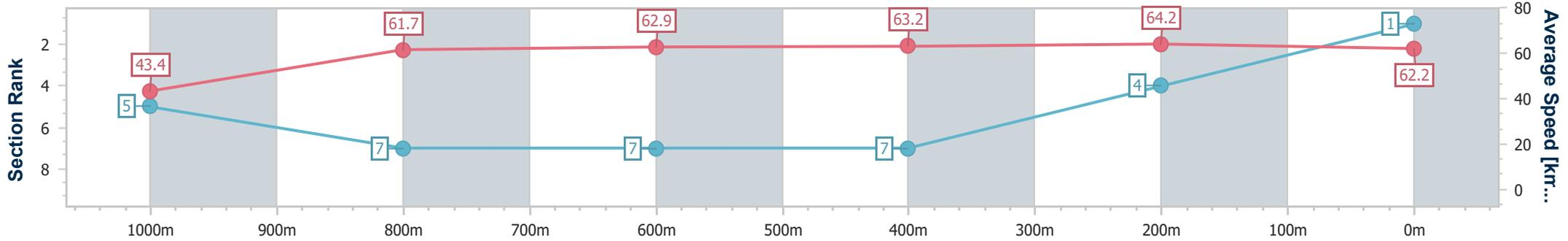
Toowoomba QLD Professional
Race 3: THE SELECTED SEEDS STATHI KATSIDIS
BENCHMARK 72 Handicap - 1100m



14 September 2024 - 18:49

Track Rating: Good 4, Weather: Fine, Rail Position: True

Section	Overall	1000m	800m	600m	400m	200m
Section Times	1:05.81 [1] (0:08.32)	0:57.49 [5] (0:11.84)	0:45.65 [7] (0:11.52)	0:34.13 [7] (0:11.35)	0:22.78 [7] (0:11.23)	0:11.55 [4] (0:11.55)
Average Speed [km/h]	43.4	61.7	62.9	63.2	64.2	62.2
Top Speed [km/h]	59.9	62.8	63.7	64.4	65.8	63.7
Avg. Dist. to Rail [m]	9.4	4.7	1.5	0.9	1.4	2.5
Avg. Stride Freq. [Hz]	2.3	2.5	2.5	2.5	2.6	2.5
Avg. Stride Length [m]	5.3	6.8	7.0	6.9	6.8	6.8



- [] Ranking at each section and finish
- .-.- No data available at this section
- NA No data available



Horse/Jockey Name	End Assembly
Final Rank	2
Fastest Section Time (Section)	0:08.36 (Overall)
Top Speed [km/h] (Section)	66.2 (800m)
Race State	Finished



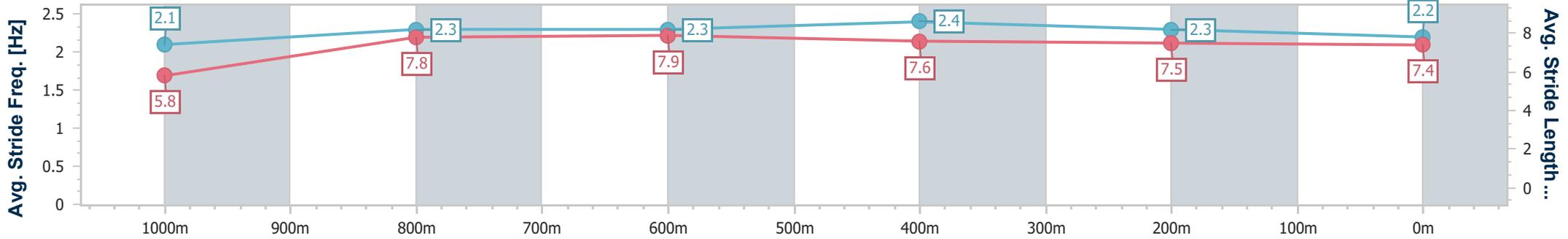
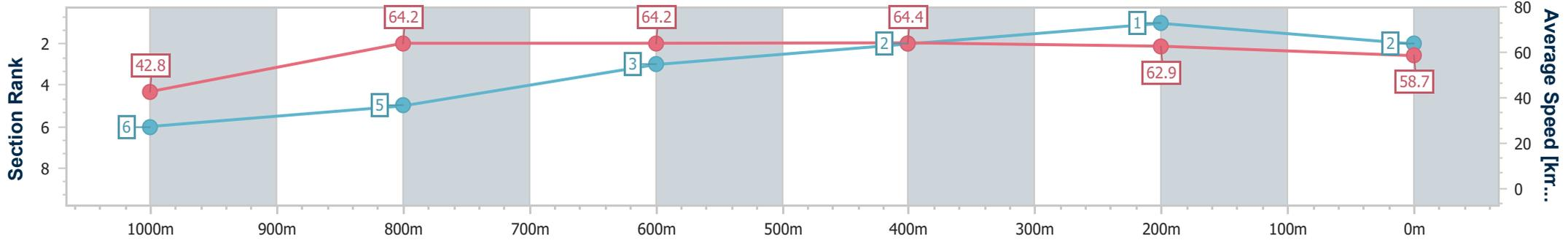
Toowoomba QLD Professional
 Race 3: THE SELECTED SEEDS STATHI KATSIDIS
 BENCHMARK 72 Handicap - 1100m



14 September 2024 - 18:49

Track Rating: Good 4, Weather: Fine, Rail Position: True

Section	Overall	1000m	800m	600m	400m	200m
Section Times	1:05.99 [2] (0:08.36)	0:57.63 [6] (0:11.35)	0:46.28 [5] (0:11.27)	0:35.01 [3] (0:11.29)	0:23.72 [2] (0:11.48)	0:12.24 [1] (0:12.24)
Average Speed [km/h]	42.8	64.2	64.2	64.4	62.9	58.7
Top Speed [km/h]	61.6	65.7	66.2	66.2	64.0	62.0
Avg. Dist. to Rail [m]	6.4	2.4	2.6	1.9	0.5	1.7
Avg. Stride Freq. [Hz]	2.1	2.3	2.3	2.4	2.3	2.2
Avg. Stride Length [m]	5.8	7.8	7.9	7.6	7.5	7.4



- [] Ranking at each section and finish
- .-.- No data available at this section
- NA No data available



Horse/Jockey Name	Sir Carter
Final Rank	3
Fastest Section Time (Section)	0:08.15 (Overall)
Top Speed [km/h] (Section)	64.4 (1000m)
Race State	Finished



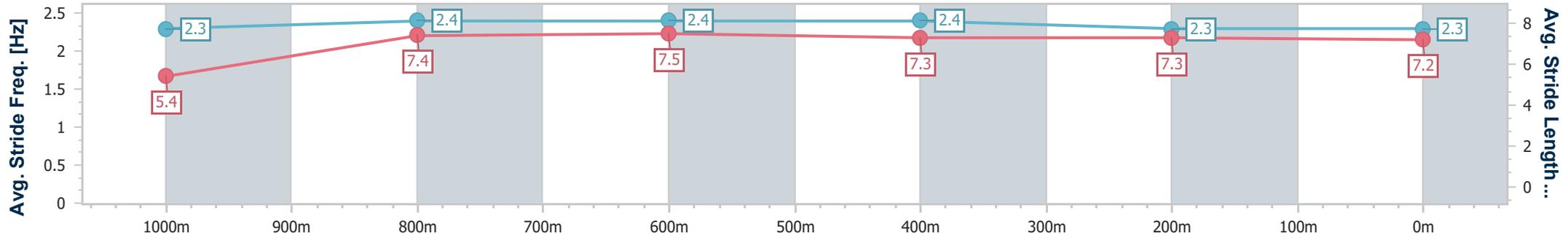
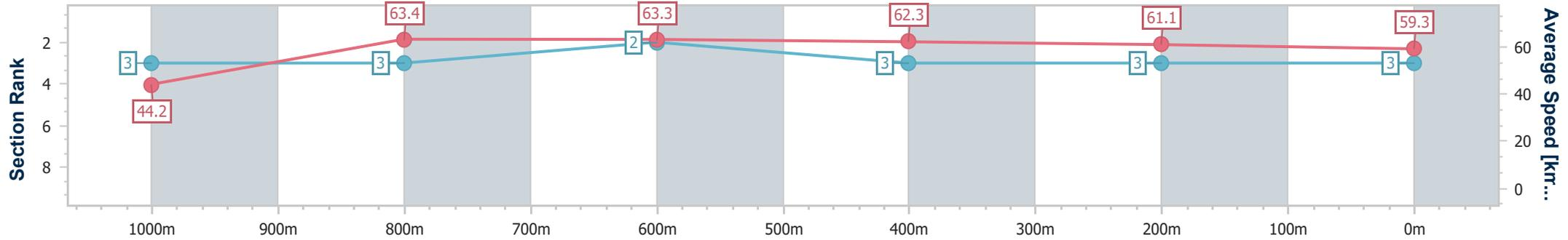
Toowoomba QLD Professional
 Race 3: THE SELECTED SEEDS STATHI KATSIDIS
 BENCHMARK 72 Handicap - 1100m



14 September 2024 - 18:49

Track Rating: Good 4, Weather: Fine, Rail Position: True

Section	Overall	1000m	800m	600m	400m	200m
Section Times	1:06.24 [3] (0:08.15)	0:58.09 [3] (0:11.41)	0:46.68 [3] (0:11.35)	0:35.33 [2] (0:11.51)	0:23.82 [3] (0:11.74)	0:12.08 [3] (0:12.08)
Average Speed [km/h]	44.2	63.4	63.3	62.3	61.1	59.3
Top Speed [km/h]	62.8	64.4	64.3	64.1	62.1	60.5
Avg. Dist. to Rail [m]	7.1	1.9	0.5	0.7	0.7	0.7
Avg. Stride Freq. [Hz]	2.3	2.4	2.4	2.4	2.3	2.3
Avg. Stride Length [m]	5.4	7.4	7.5	7.3	7.3	7.2



- [] Ranking at each section and finish
- .-.- No data available at this section
- NA No data available



Horse/Jockey Name	Dare To Share
Final Rank	4
Fastest Section Time (Section)	0:08.08 (Overall)
Top Speed [km/h] (Section)	64.8 (600m)
Race State	Finished



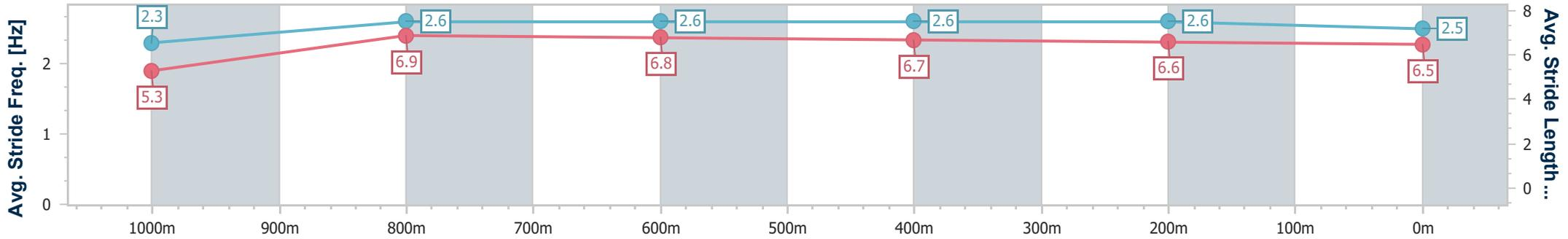
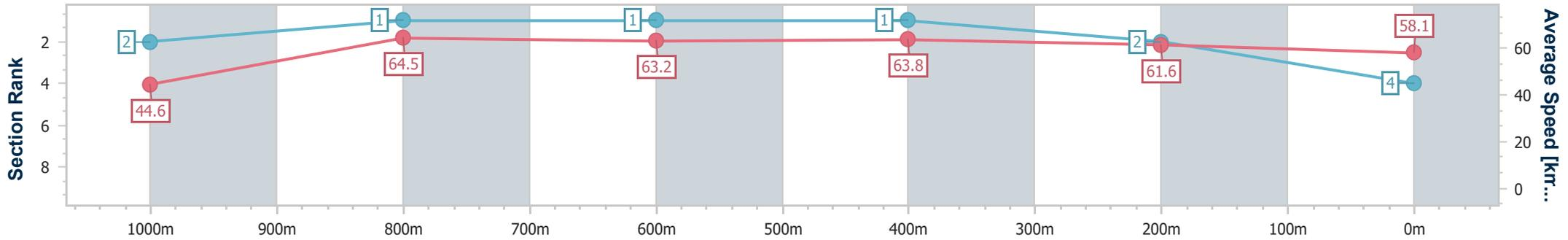
Toowoomba QLD Professional
 Race 3: THE SELECTED SEEDS STATHI KATSIDIS
 BENCHMARK 72 Handicap - 1100m



14 September 2024 - 18:49

Track Rating: Good 4, Weather: Fine, Rail Position: True

Section	Overall	1000m	800m	600m	400m	200m
Section Times	1:06.37 [4] (0:08.08)	0:58.29 [2] (0:11.32)	0:46.97 [1] (0:11.49)	0:35.48 [1] (0:11.36)	0:24.12 [1] (0:11.69)	0:12.43 [2] (0:12.43)
Average Speed [km/h]	44.6	64.5	63.2	63.8	61.6	58.1
Top Speed [km/h]	62.7	64.7	64.2	64.8	64.1	59.5
Avg. Dist. to Rail [m]	9.4	4.0	2.8	1.5	0.4	2.0
Avg. Stride Freq. [Hz]	2.3	2.6	2.6	2.6	2.6	2.5
Avg. Stride Length [m]	5.3	6.9	6.8	6.7	6.6	6.5



- [] Ranking at each section and finish
- .-.- No data available at this section
- NA No data available



Horse/Jockey Name	Colpo Di Tamburo
Final Rank	5
Fastest Section Time (Section)	0:07.99 (Overall)
Top Speed [km/h] (Section)	65.3 (600m)
Race State	Finished



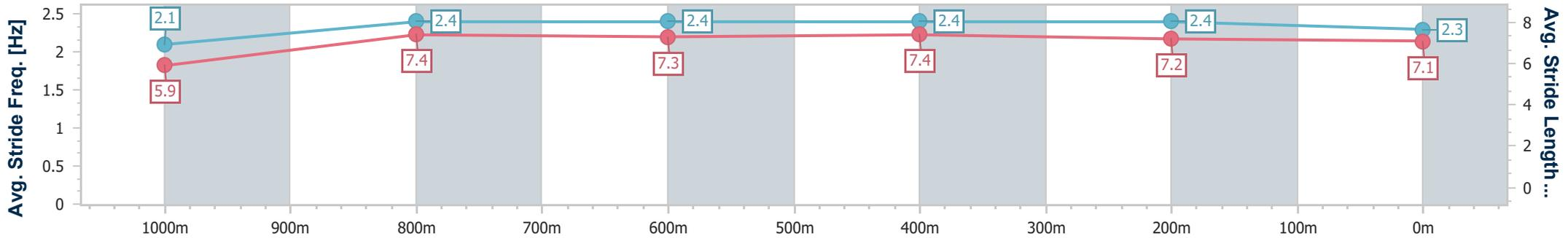
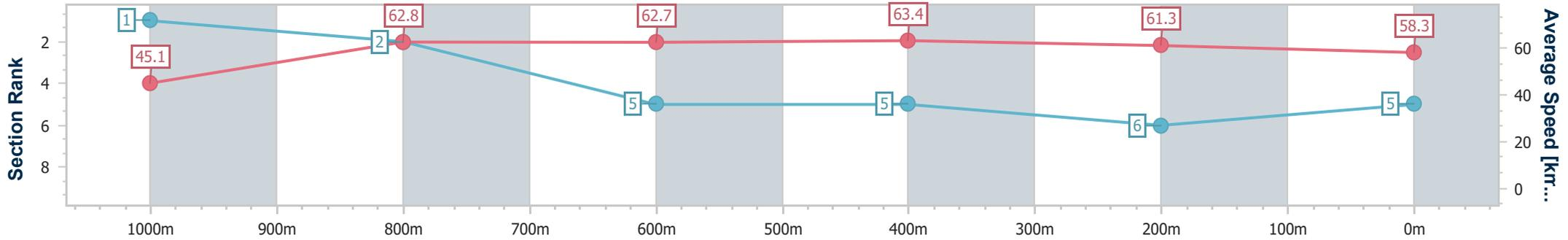
Toowoomba QLD Professional
 Race 3: THE SELECTED SEEDS STATHI KATSIDIS
 BENCHMARK 72 Handicap - 1100m



14 September 2024 - 18:49

Track Rating: Good 4, Weather: Fine, Rail Position: True

Section	Overall	1000m	800m	600m	400m	200m
Section Times	1:06.74 [5] (0:07.99)	0:58.75 [1] (0:11.56)	0:47.19 [2] (0:11.56)	0:35.63 [5] (0:11.53)	0:24.10 [5] (0:11.77)	0:12.33 [6] (0:12.33)
Average Speed [km/h]	45.1	62.8	62.7	63.4	61.3	58.3
Top Speed [km/h]	61.5	64.0	63.7	65.3	62.3	60.2
Avg. Dist. to Rail [m]	8.0	3.0	2.7	2.3	1.1	0.7
Avg. Stride Freq. [Hz]	2.1	2.4	2.4	2.4	2.4	2.3
Avg. Stride Length [m]	5.9	7.4	7.3	7.4	7.2	7.1



- [] Ranking at each section and finish
- .-.- No data available at this section
- NA No data available



Horse/Jockey Name	Beau Witness
Final Rank	6
Fastest Section Time (Section)	0:08.46 (Overall)
Top Speed [km/h] (Section)	67.0 (1000m)
Race State	Finished



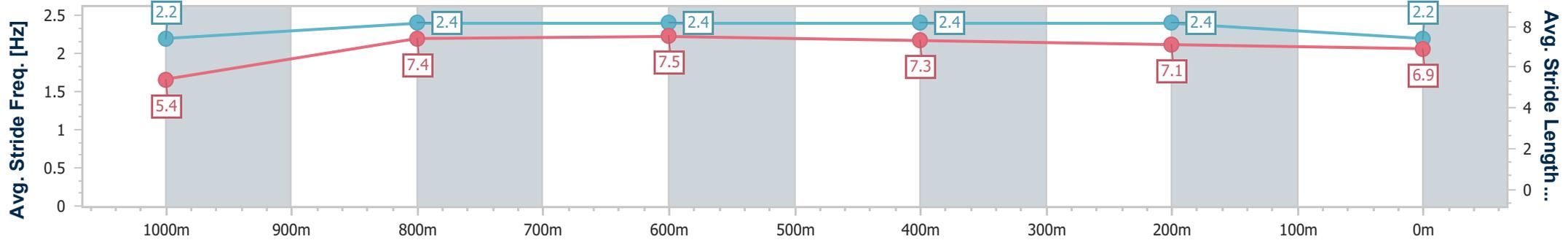
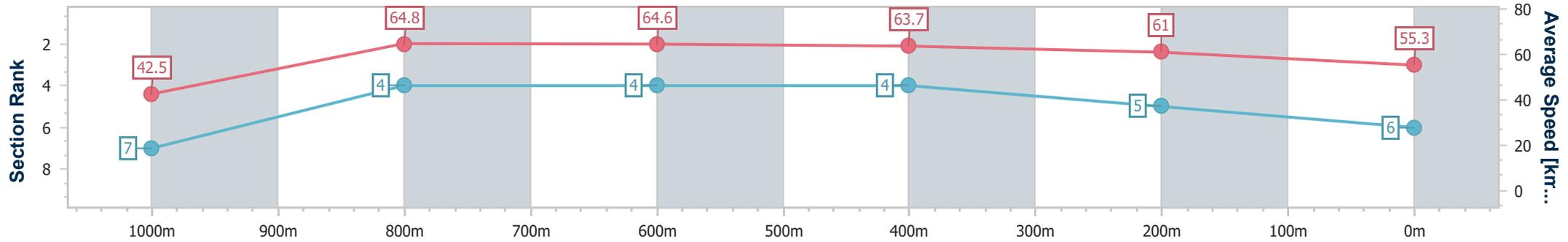
Toowoomba QLD Professional
 Race 3: THE SELECTED SEEDS STATHI KATSIDIS
 BENCHMARK 72 Handicap - 1100m



14 September 2024 - 18:49

Track Rating: Good 4, Weather: Fine, Rail Position: True

Section	Overall	1000m	800m	600m	400m	200m
Section Times	1:07.37 [6] (0:08.46)	0:58.91 [7] (0:11.23)	0:47.68 [4] (0:11.32)	0:36.36 [4] (0:11.45)	0:24.91 [4] (0:11.90)	0:13.01 [5] (0:13.01)
Average Speed [km/h]	42.5	64.8	64.6	63.7	61.0	55.3
Top Speed [km/h]	61.9	67.0	65.6	65.6	63.4	58.0
Avg. Dist. to Rail [m]	7.4	3.1	4.1	2.7	1.9	1.7
Avg. Stride Freq. [Hz]	2.2	2.4	2.4	2.4	2.4	2.2
Avg. Stride Length [m]	5.4	7.4	7.5	7.3	7.1	6.9



- [] Ranking at each section and finish
- .-.- No data available at this section
- NA No data available



Horse/Jockey Name	Granite Prince
Final Rank	7
Fastest Section Time (Section)	0:08.22 (Overall)
Top Speed [km/h] (Section)	64.7 (800m)
Race State	Finished



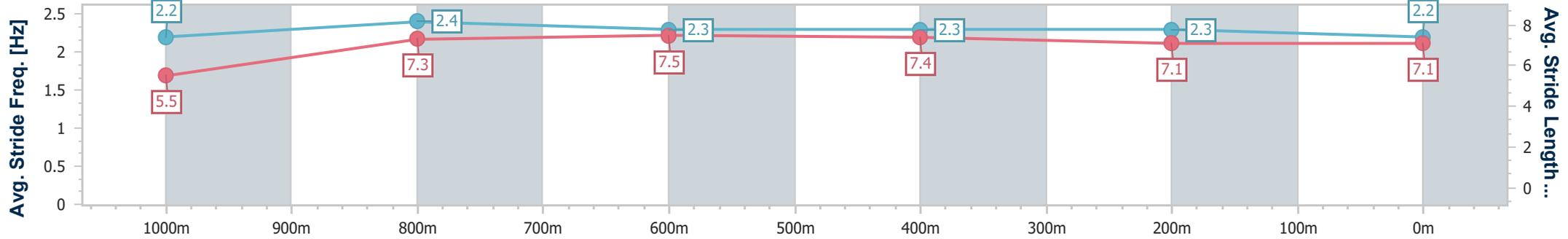
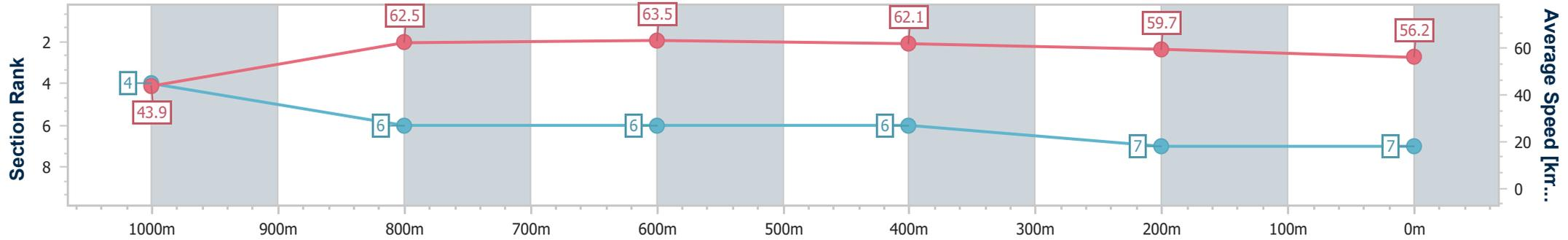
Toowoomba QLD Professional
 Race 3: THE SELECTED SEEDS STATHI KATSIDIS
 BENCHMARK 72 Handicap - 1100m



14 September 2024 - 18:49

Track Rating: Good 4, Weather: Fine, Rail Position: True

Section	Overall	1000m	800m	600m	400m	200m
Section Times	1:07.79 [7] (0:08.22)	0:59.57 [4] (0:11.57)	0:48.00 [6] (0:11.47)	0:36.53 [6] (0:11.65)	0:24.88 [6] (0:12.12)	0:12.76 [7] (0:12.76)
Average Speed [km/h]	43.9	62.5	63.5	62.1	59.7	56.2
Top Speed [km/h]	59.2	63.8	64.7	63.2	61.2	58.5
Avg. Dist. to Rail [m]	4.5	1.7	3.0	1.6	0.3	0.3
Avg. Stride Freq. [Hz]	2.2	2.4	2.3	2.3	2.3	2.2
Avg. Stride Length [m]	5.5	7.3	7.5	7.4	7.1	7.1



- [] Ranking at each section and finish
- .-.- No data available at this section
- NA No data available