



Track Rating: Good 4, Weather: Fine, Rail Position: +11m Entire

Section Field		S				Overall 1:18.82 (0:10.55)	1200m 1:08.27 (0:10.38)	1000m 0:57.89 (0:11.01)	800m 0:46.88 (0:11.57)	600m 0:35.31 (0:11.80)	400m 0:23.51 (0:11.70)	Last 600m 0:35.31	
Rank	TAI	3 Horse/Jockey	Barrier	Top Speed [km/h]	Fastest Section								Distance Travelled [m]
1	9	TREASURER	1	67.7	0:10.73	1:18.82 [1]	1:07.80 [6]	0:57.07 [6]	0:45.93 [5]	0:34.55 [5]	0:23.15 [4]	0:34.55	
		Marnu Potgieter		1200m	1200m	(0:11.02)	(0:10.73)	(0:11.14)	(0:11.38)	(0:11.40)	(0:11.36)		
2	4	BOLD SMUGGLER	5	67.9	0:10.82	1:18.84 [2]	1:07.99 [4]	0:57.17 [5]	0:45.89 [6]	0:34.51 [6]	0:23.03 [7]	0:34.51	+6
		Ron Stewart		1200m	1200m	(0:10.85)	(0:10.82)	(0:11.28)	(0:11.38)	(0:11.48)	(0:11.29)		
3	3	WHO ORDERED DAFISH	6	68.5	0:10.85	1:19.04 [3]	1:07.95 [7]	0:57.10 [7]	0:45.87 [8]	0:34.53 [8]	0:23.08 [8]	0:34.53	+9
		Emily Lang		1200m	1200m	(0:11.09)	(0:10.85)	(0:11.23)	(0:11.34)	(0:11.45)	(0:11.26)		
4	1	HE'S FOR THE GIRLS	3	68.5	0:10.79	1:19.06 [4]	1:07.86 [9]	0:57.07 [8]	0:45.94 [7]	0:34.62 [7]	0:23.30 [5]	0:34.62	+5
		Taylor Marshall		1200m	1200m	(0:11.20)	(0:10.79)	(0:11.13)	(0:11.32)	(0:11.32)	(0:11.43)		
5	7	HE'S ESSENTIAL	2	70.3	0:10.36	1:19.16 [5]	1:08.52 [2]	0:58.16 [2]	0:47.22 [1]	0:35.65 [1]	0:23.85 [1]	0:35.65	+2
		Nikita Beriman		1200m	1200m	(0:10.64)	(0:10.36)	(0:10.94)	(0:11.57)	(0:11.80)	(0:11.70)		
6	5	REGGAE FIRE	9	69.9	0:10.62	1:19.31 [6]	1:08.53 [3]	0:57.91 [3]	0:46.71 [3]	0:35.39 [3]	0:23.85 [3]	0:35.39	+2
		James Orman		1200m	1200m	(0:10.78)	(0:10.62)	(0:11.20)	(0:11.32)	(0:11.54)	(0:11.57)		
7	2	KARAOKE AL	11	67.1	0:10.98	1:19.34 [7]	1:08.02 [11]	0:57.04 [10]	0:45.65 [12]	0:34.25 [12]	0:22.92 [12]	0:34.25	+10
		Dan McGillivray		1200m	1200m	(0:11.32)	(0:10.98)	(0:11.39)	(0:11.40)	(0:11.33)	(0:11.16)		
8	8	ROCKIN' ARTIE	10	68.7	0:10.67	1:19.44 [8]	1:08.59 [5]	0:57.92 [4]	0:46.75 [4]	0:35.30 [4]	0:23.66 [6]	0:35.30	+7
		Bailey Wheeler		1200m	1200m	(0:10.85)	(0:10.67)	(0:11.17)	(0:11.45)	(0:11.64)	(0:11.52)		
9	10	WHISKEY AND BEER	7	67.0	0:10.98	1:19.47 [9]	1:08.07 [12]	0:57.09 [12]	0:45.92 [11]	0:34.70 [10]	0:23.35 [9]	0:34.70	+3
		Robbie Dolan		1000m	1200m	(0:11.40)	(0:10.98)	(0:11.17)	(0:11.22)	(0:11.35)	(0:11.30)		
10	6	TIRITIRI	12	66.9	0:11.00	1:19.58 [10]	1:08.27 [10]	0:57.27 [11]	0:46.10 [9]	0:34.83 [9]	0:23.41 [10]	0:34.83	+12
		Andrew Mallyon		1000m	1200m	(0:11.31)	(0:11.00)	(0:11.17)	(0:11.27)	(0:11.42)	(0:11.29)		

Report Created: Wed 18 September 2024 16:49 G (Note: Timing is based on position data)

- [] Ranking at each section and finish
- -:--- No data available at this section

NA No data available

SCN Saddle cloth number

DNF Did not finish

DNT Did not track



Page 1/16





Track Rating: Good 4, Weather: Fine, Rail Position: +11m Entire

Sectio Field						Overall 1:18.82 (0:10.55)	1200m 1:08.27 (0:10.38)	1000m 0:57.89 (0:11.01)	800m 0:46.88 (0:11.57)	600m 0:35.31 (0:11.80)	400m 0:23.51 (0:11.70)	Last 600m 0:35.31	
Rank	TAB	Horse/Jockey	Barrier	Top Speed [km/h]	Fastest Section								Distance Travelled [m]
11	11	CASH ARTIST	4	66.4	0:10.96	1:19.78 [11]	1:08.62 [8]	0:57.66 [9]	0:46.25 [10]	0:34.88 [11]	0:23.52 [11]	0:34.88	+5
		Tahlia Fenlon		1200m	1200m	(0:11.16)	(0:10.96)	(0:11.41)	(0:11.37)	(0:11.36)	(0:11.40)		
12	12	DANTE ALIGHIERI	8	71.3	0:10.38	1:20.59 [12]	1:10.04 [1]	0:59.66 [1]	0:48.61 [2]	0:37.06 [2]	0:25.25 [2]	0:37.06	+4
		Melea Castle		1200m	1200m	(0:10.55)	(0:10.38)	(0:11.05)	(0:11.55)	(0:11.81)	(0:12.10)		

Report Created: Wed 18 September 2024 16:49 G (Note: Timing is based on position data)

- [] Ranking at each section and finish
- -:--- No data available at this section

NA No data available

SCN Saddle cloth number DNF Did not finish

F Did not inish

DNT Did not track



Page 2/16





Track Rating: Good 4, Weather: Fine, Rail Position: +11m Entire

Section Field		S				200m 0:11.81 (0:11.81)			Last 600m 0:35.31	
Rank	TAI	3 Horse/Jockey	Barrier	Top Speed [km/h]	Fastest Section		Margin			Distance Travelled [m]
1	9	TREASURER	1	67.7	0:10.73	0:11.79 [2]	1:18.82		0:34.55	
		Marnu Potgieter		1200m	1200m	(0:11.79)				
2	4	BOLD SMUGGLER	5	67.9	0:10.82	0:11.74 [4]	0.08L		0:34.51	+6
		Ron Stewart		1200m	1200m	(0:11.74)				
3	3	WHO ORDERED DAFISH	6	68.5	0:10.85	0:11.82 [6]	1.29L		0:34.53	+9
		Emily Lang		1200m	1200m	(0:11.82)				
4	1	HE'S FOR THE GIRLS	3	68.5	0:10.79	0:11.87 [5]	1.39L		0:34.62	+5
		Taylor Marshall		1200m	1200m	(0:11.87)				
5	7	HE'S ESSENTIAL	2	70.3	0:10.36	0:12.15 [1]	1.99L		0:35.65	+2
		Nikita Beriman		1200m	1200m	(0:12.15)				
6	5	REGGAE FIRE	9	69.9	0:10.62	0:12.28 [2]	2.87L		0:35.39	+2
		James Orman		1200m	1200m	(0:12.28)				
7	2	KARAOKE AL	11	67.1	0:10.98	0:11.76 [11]	3.06L		0:34.25	+10
		Dan McGillivray		1200m	1200m	(0:11.76)				
8	8	ROCKIN' ARTIE	10	68.7	0:10.67	0:12.14 [7]	3.66L		0:35.30	+7
		Bailey Wheeler		1200m	1200m	(0:12.14)				
9	10	WHISKEY AND BEER	7	67.0	0:10.98	0:12.05 [8]	3.82L		0:34.70	+3
		Robbie Dolan		1000m	1200m	(0:12.05)				
10	6	TIRITIRI	12	66.9	0:11.00	0:12.12 [10]	4.47L		0:34.83	+12
		Andrew Mallyon		1000m	1200m	(0:12.12)				

Report Created: Wed 18 September 2024 16:49 G (Note: Timing is based on position data)

- [] Ranking at each section and finish
- -:--.-- No data available at this section

NA No data available

SCN Saddle cloth number

DNF Did not finish

DNT Did not track







Track Rating: Good 4, Weather: Fine, Rail Position: +11m Entire

Section Field	on Times	5				200m 0:11.81 (0:11.81)		Last 60 0:35.3	
Rank	TAB	Horse/Jockey	Barrier	Top Speed [km/h]	Fastest Section		Margin		Distance Travelled [m]
11	11	CASH ARTIST	4	66.4	0:10.96	0:12.12 [12]	5.64L	0:34.8	8 +5
		Tahlia Fenlon		1200m	1200m	(0:12.12)			
12	12	DANTE ALIGHIERI	8	71.3	0:10.38	0:13.15 [9]	10.43L	0:37.0	96 +4
		Melea Castle		1200m	1200m	(0:13.15)			

Report Created: Wed 18 September 2024 16:49 G (Note: Timing is based on position data)

- [] Ranking at each section and finish
- -:--- No data available at this section

NA No data available

SCN Saddle cloth number DNF Did not finish

DNT Did not track



Page 4/16

Horse/Jockey Name	Treasurer
Final Rank	1
Fastest Section Time (Section)	0:10.73 (1200m)
Top Speed [km/h] (Section)	67.7 (1200m)
Race State	Finished



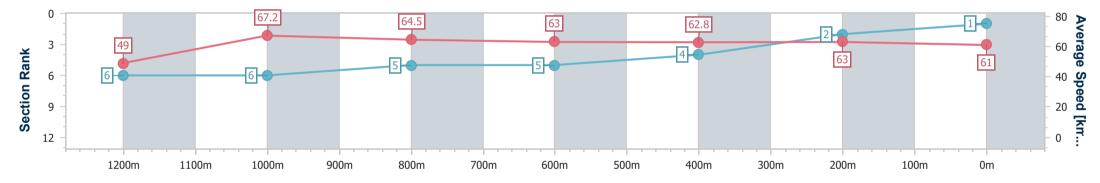
TAB

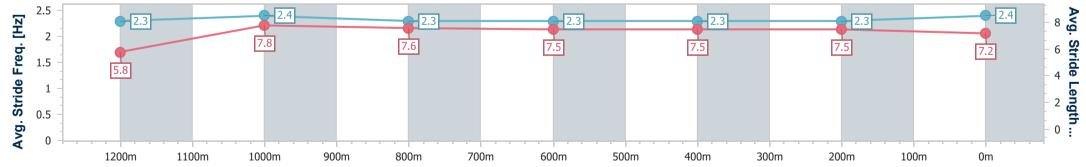
Doomben QLD Professional Race 5: XXXX GOLD Colts, Geldings and Entires RATINGS BAND 0 - 62 Handicap - 1350m



18 September 2024 - 16:05 Track Rating: Good 4, Weather: Fine, Rail Position: +11m Entire

Section	Overall	1200m	1000m	800m	600m	400m	200m
Section Times	1:18.82 [1] (0:11.02)	1:07.80 [6] (0:10.73)	0:57.07 [6] (0:11.14)	0:45.93 [5] (0:11.38)	0:34.55 [5] (0:11.40)	0:23.15 [4] (0:11.36)	0:11.79 [2] (0:11.79)
Average Speed [km/h]	49.0	67.2	64.5	63.0	62.8	63.0	61.0
Top Speed [km/h]	66.2	67.7	66.7	64.5	63.5	64.3	63.3
Avg. Dist. to Rail [m]	1.5	0.5	0.9	0.3	1.0	2.8	3.2
Avg. Stride Freq. [Hz]	2.3	2.4	2.3	2.3	2.3	2.3	2.4
Avg. Stride Length [m]	5.8	7.8	7.6	7.5	7.5	7.5	7.2





Report Created: Wed 18 September 2024 16:49 GMT+10

[] Ranking at each section and finish

No data available at this section $\{a_i^*\}_{i=1,\dots,n-1}$

No data available NA



Page 5/16

Horse/Jockey Name	Bold Smuggler
Final Rank	2
Fastest Section Time (Section)	0:10.82 (1200m)
Top Speed [km/h] (Section)	67.9 (1200m)
Race State	Finished



Doomben QLD Professional Race 5: XXXX GOLD Colts, Geldings and Entires RATINGS

BAND 0 - 62 Handicap - 1350m 18 September 2024 - 16:05

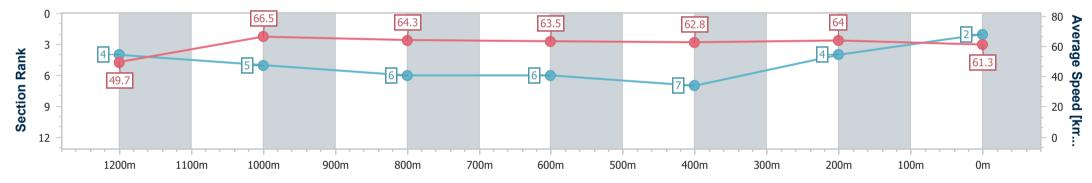


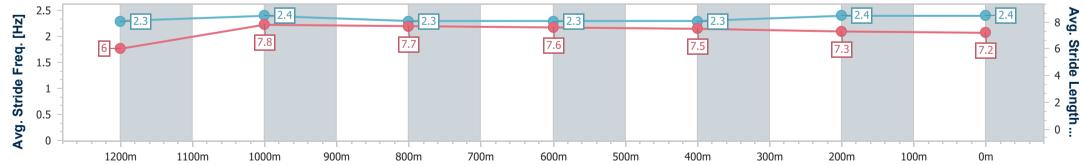
Page 6/16

Track Rating: Good 4, Weather: Fine, Rail Position: +11m Entire

data processed by

S	ection	Overall	1200m	1000m	800m	600m	400m	200m
Sect	ion Times	1:18.84 [2] (0:10.85)	1:07.99 [4] (0:10.82)	0:57.17 [5] (0:11.28)	0:45.89 [6] (0:11.38)	0:34.51 [6] (0:11.48)	0:23.03 [7] (0:11.29)	0:11.74 [4] (0:11.74)
Average	Speed [km/h]	49.7	66.5	64.3	63.5	62.8	64.0	61.3
Top S	peed [km/h]	64.9	67.9	66.0	64.5	64.1	65.1	63.6
Avg. Dis	st. to Rail [m]	4.0	1.5	1.1	0.9	0.5	2.0	2.1
Avg. Str	ide Freq. [Hz]	2.3	2.4	2.3	2.3	2.3	2.4	2.4
Avg. Stri	de Length [m]	6.0	7.8	7.7	7.6	7.5	7.3	7.2





Report Created: Wed 18 September 2024 16:49 GMT+10

[] Ranking at each section and finish

No data available at this section $\{a_i^*\}_{i=1,\dots,n-1}$

No data available NA

Horse/Jockey Name	Who Ordered Dafish
Final Rank	3
Fastest Section Time (Section)	0:10.85 (1200m)
Top Speed [km/h] (Section)	68.5 (1200m)
Race State	Finished

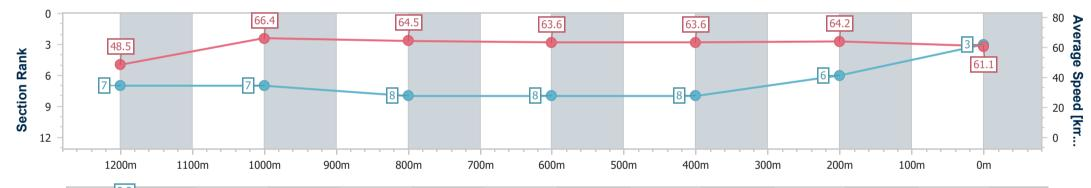


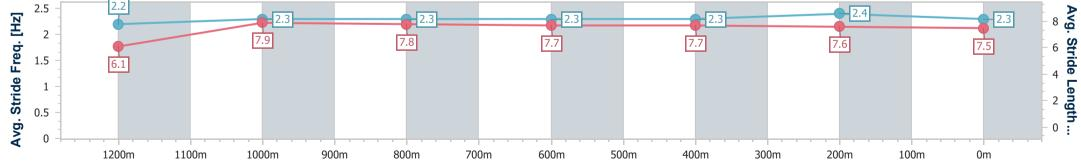
Race 5: XXXX GOLD Colts, Geldings and Entires RATINGS BAND 0 - 62 Handicap - 1350m 18 September 2024 - 16:05



Track Rating: Good 4, Weather: Fine, Rail Position: +11m Entire

Section	Overall	1200m	1000m	800m	600m	400m	200m			
Section Times	1:19.04 [3] (0:11.09)	1:07.95 [7] (0:10.85)	0:57.10 [7] (0:11.23)	0:45.87 [8] (0:11.34)	0:34.53 [8] (0:11.45)	0:23.08 [8] (0:11.26)	0:11.82 [6] (0:11.82)			
Average Speed [km/h]	48.5	66.4	64.5	63.6	63.6	64.2	61.1			
Top Speed [km/h]	65.1	68.5	68.1	65.1	64.7	65.8	64.2			
Avg. Dist. to Rail [m]	5.9	2.0	1.3	1.2	1.8	4.4	4.7			
Avg. Stride Freq. [Hz]	2.2	2.3	2.3	2.3	2.3	2.4	2.3			
Avg. Stride Length [m]	6.1	7.9	7.8	7.7	7.7	7.6	7.5			





Report Created: Wed 18 September 2024 16:49 GMT+10

[] Ranking at each section and finish

-:--- No data available at this section

NA No data available



Page 7/16

Horse/Jockey Name	He's For The Girls				
Final Rank	4				
Fastest Section Time (Section)	0:10.79 (1200m)				
Top Speed [km/h] (Section)	68.5 (1200m)				
Race State	Finished				

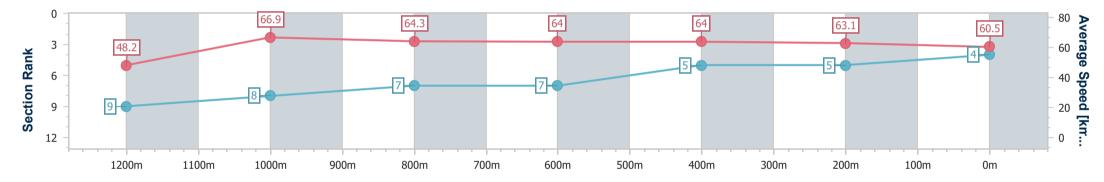


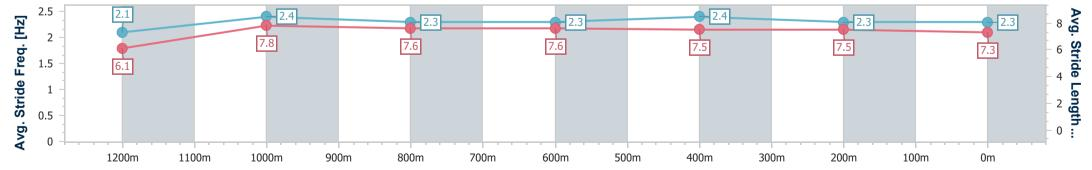
Race 5: XXXX GOLD Colts, Geldings and Entires RATINGS BAND 0 - 62 Handicap - 1350m 18 September 2024 - 16:05



Track Rating: Good 4, Weather: Fine, Rail Position: +11m Entire

Section	Overall	1200m	1000m	800m	600m	400m	200m
Section Times	1:19.06 [4] (0:11.20)	1:07.86 [9] (0:10.79)	0:57.07 [8] (0:11.13)	0:45.94 [7] (0:11.32)	0:34.62 [7] (0:11.32)	0:23.30 [5] (0:11.43)	0:11.87 [5] (0:11.87)
Average Speed [km/h]	48.2	66.9	64.3	64.0	64.0	63.1	60.5
Top Speed [km/h]	65.1	68.5	68.3	64.8	64.7	64.5	62.5
Avg. Dist. to Rail [m]	2.5	1.0	1.2	1.0	1.2	1.1	1.2
Avg. Stride Freq. [Hz]	2.1	2.4	2.3	2.3	2.4	2.3	2.3
Avg. Stride Length [m]	6.1	7.8	7.6	7.6	7.5	7.5	7.3





Report Created: Wed 18 September 2024 16:49 GMT+10

[] Ranking at each section and finish

-:--- No data available at this section

NA No data available



Page 8/16

<u>\</u>	

Horse/Jockey Name	He's Essential
Final Rank	5
Fastest Section Time (Section)	0:10.36 (1200m)
Top Speed [km/h] (Section)	70.3 (1200m)
Race State	Finished



Doomben QLD Professional

Race 5: XXXX GOLD Colts, Geldings and Entires RATINGS BAND 0 - 62 Handicap - 1350m 18 September 2024 - 16:05

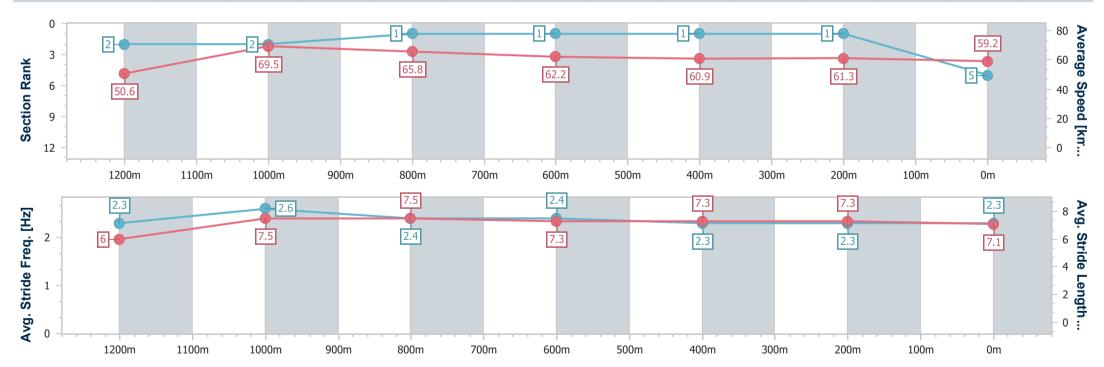


Page 9/16

Track Rating: Good 4, Weather: Fine, Rail Position: +11m Entire

data processed by

Section	Overall	1200m	1000m	800m	600m	400m	200m	
Section Times	1:19.16 [5] (0:10.64)	1:08.52 [2] (0:10.36)	0:58.16 [2] (0:10.94)	0:47.22 [1] (0:11.57)	0:35.65 [1] (0:11.80)	0:23.85 [1] (0:11.70)	0:12.15 [1] (0:12.15)	
Average Speed [km/h	50.6	69.5	65.8	62.2	60.9	61.3	59.2	
Top Speed [km/h]	68.1	70.3	69.3	63.7	61.9	62.9	62.4	
Avg. Dist. to Rail [m]	2.8	0.5	0.4	0.4	0.9	1.5	0.7	
Avg. Stride Freq. [Hz]	2.3	2.6	2.4	2.4	2.3	2.3	2.3	
Avg. Stride Length [m] 6.0	7.5	7.5	7.3	7.3	7.3	7.1	



Report Created: Wed 18 September 2024 16:49 GMT+10

[] Ranking at each section and finish

No data available at this section $\{a_i^*\}_{i=1,\dots,n-1}$

No data available NA

Horse/Jockey Name	Reggae Fire					
Final Rank	6					
Fastest Section Time (Section)	0:10.62 (1200m)					
Top Speed [km/h] (Section)	69.9 (1200m)					
Race State	Finished					



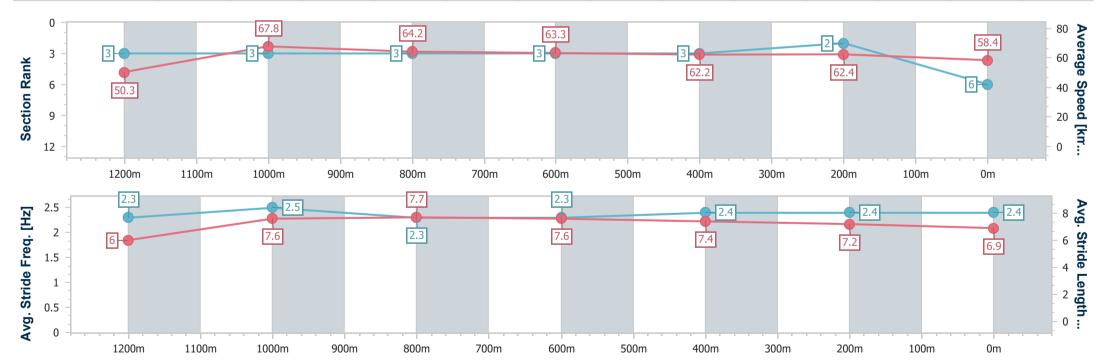
Doomben QLD Professional

Race 5: XXXX GOLD Colts, Geldings and Entires RATINGS BAND 0 - 62 Handicap - 1350m 18 September 2024 - 16:05



Track Rating: Good 4, Weather: Fine, Rail Position: +11m Entire

Section	Overall	1200m	1000m	800m	600m	400m	200m
Section Times	1:19.31 [6] (0:10.78)	1:08.53 [3] (0:10.62)	0:57.91 [3] (0:11.20)	0:46.71 [3] (0:11.32)	0:35.39 [3] (0:11.54)	0:23.85 [3] (0:11.57)	0:12.28 [2] (0:12.28)
Average Speed [km/h]	50.3	67.8	64.2	63.3	62.2	62.4	58.4
Top Speed [km/h]	67.6	69.9	66.6	64.4	63.5	63.8	62.0
Avg. Dist. to Rail [m]	7.5	1.9	0.7	0.8	0.3	0.9	0.5
Avg. Stride Freq. [Hz]	2.3	2.5	2.3	2.3	2.4	2.4	2.4
Avg. Stride Length [m]	6.0	7.6	7.7	7.6	7.4	7.2	6.9



Report Created: Wed 18 September 2024 16:49 GMT+10

[] Ranking at each section and finish

No data available at this section $\{a_i^*\}_{i=1,\dots,n-1}$

No data available NA



Page 10/16

Horse/Jockey Name	Karaoke Al
Final Rank	7
Fastest Section Time (Section)	0:10.98 (1200m)
Top Speed [km/h] (Section)	67.1 (1200m)
Race State	Finished

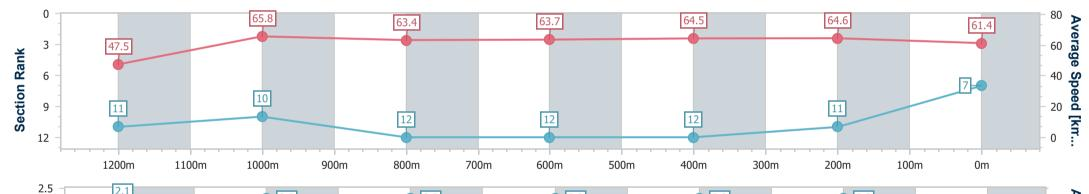


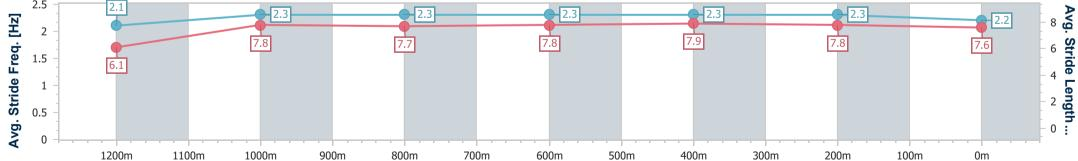
Race 5: XXXX GOLD Colts, Geldings and Entires RATINGS BAND 0 - 62 Handicap - 1350m 18 September 2024 - 16:05



Track Rating: Good 4, Weather: Fine, Rail Position: +11m Entire

Section	Overall	1200m	1000m	800m	600m	400m	200m			
Section Times	1:19.34 [7] (0:11.32)	1:08.02 [11] (0:10.98)	0:57.04 [10] (0:11.39)	0:45.65 [12] (0:11.40)	0:34.25 [12] (0:11.33)	0:22.92 [12] (0:11.16)	0:11.76 [11] (0:11.76)			
Average Speed [km/h]	47.5	65.8	63.4	63.7	64.5	64.6	61.4			
Top Speed [km/h]	65.0	67.1	66.4	65.6	65.4	65.9	64.2			
Avg. Dist. to Rail [m]	7.5	1.0	2.1	1.9	1.8	3.3	4.1			
Avg. Stride Freq. [Hz]	2.1	2.3	2.3	2.3	2.3	2.3	2.2			
Avg. Stride Length [m]	6.1	7.8	7.7	7.8	7.9	7.8	7.6			





Report Created: Wed 18 September 2024 16:49 GMT+10

[] Ranking at each section and finish

-:--- No data available at this section

NA No data available



Page 11/16

7

Horse/Jockey Name	Rockin' Artie
Final Rank	8
Fastest Section Time (Section)	0:10.67 (1200m)
Top Speed [km/h] (Section)	68.7 (1200m)
Race State	Finished

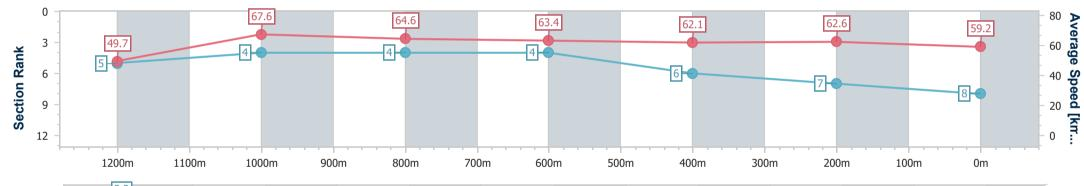


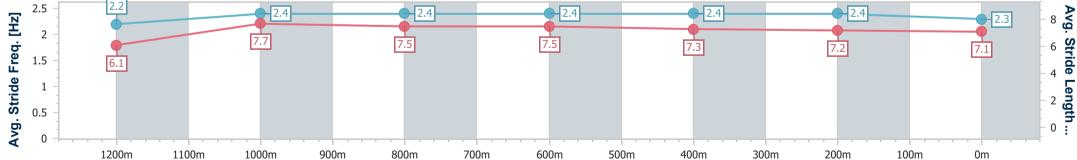
Race 5: XXXX GOLD Colts, Geldings and Entires RATINGS BAND 0 - 62 Handicap - 1350m 18 September 2024 - 16:05



Track Rating: Good 4, Weather: Fine, Rail Position: +11m Entire

Section	Overall	1200m	1000m	800m	600m	400m	200m
Section Times	1:19.44 [8] (0:10.85)	1:08.59 [5] (0:10.67)	0:57.92 [4] (0:11.17)	0:46.75 [4] (0:11.45)	0:35.30 [4] (0:11.64)	0:23.66 [6] (0:11.52)	0:12.14 [7] (0:12.14)
Average Speed [km/h]	49.7	67.6	64.6	63.4	62.1	62.6	59.2
Top Speed [km/h]	65.5	68.7	66.6	64.1	64.4	63.4	62.7
Avg. Dist. to Rail [m]	9.1	3.4	0.7	1.1	1.1	1.9	2.4
Avg. Stride Freq. [Hz]	2.2	2.4	2.4	2.4	2.4	2.4	2.3
Avg. Stride Length [m]	6.1	7.7	7.5	7.5	7.3	7.2	7.1





Report Created: Wed 18 September 2024 16:49 GMT+10

[] Ranking at each section and finish

-:--- No data available at this section

NA No data available



Page 12/16

	Horse/Jockey Name
	Final Rank
	Fastest Section Time (S
	Top Speed [km/h] (Sect
	Race State

orse/Jockey Name	Whiskey And Beer
nal Rank	9
stest Section Time (Section)	0:10.98 (1200m)
p Speed [km/h] (Section)	67.0 (1000m)
ce State	Finished

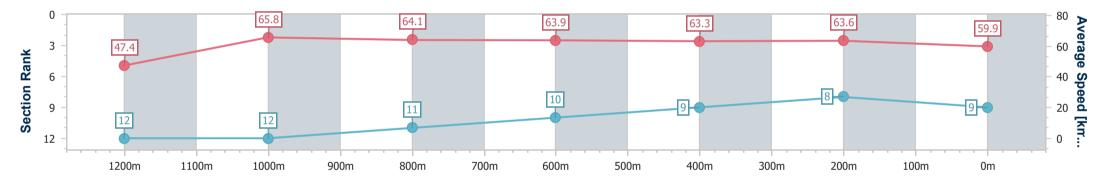


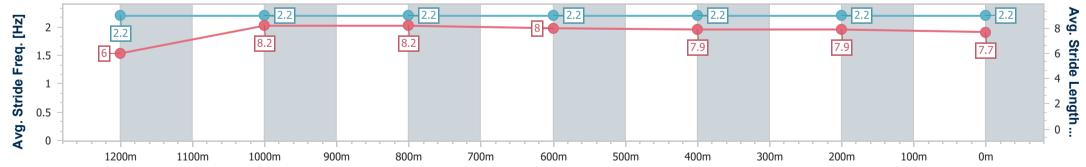
Race 5: XXXX GOLD Colts, Geldings and Entires RATINGS BAND 0 - 62 Handicap - 1350m 18 September 2024 - 16:05



Track Rating: Good 4, Weather: Fine, Rail Position: +11m Entire

Section	Overall	1200m	1000m	800m	600m	400m	200m			
Section Times	1:19.47 [9] (0:11.40)	1:08.07 [12] (0:10.98)	0:57.09 [12] (0:11.17)	0:45.92 [11] (0:11.22)	0:34.70 [10] (0:11.35)	0:23.35 [9] (0:11.30)	0:12.05 [8] (0:12.05)			
Average Speed [km/h]	47.4	65.8	64.1	63.9	63.3	63.6	59.9			
Top Speed [km/h]	64.8	67.0	67.0	65.0	64.6	64.7	62.1			
Avg. Dist. to Rail [m]	4.0	1.2	1.4	0.6	0.2	0.5	0.9			
Avg. Stride Freq. [Hz]	2.2	2.2	2.2	2.2	2.2	2.2	2.2			
Avg. Stride Length [m]	6.0	8.2	8.2	8.0	7.9	7.9	7.7			





Report Created: Wed 18 September 2024 16:49 GMT+10

[] Ranking at each section and finish

-:--- No data available at this section

NA No data available



Page 13/16

|--|

Horse/Jockey Name	Tiritiri
Final Rank	10
Fastest Section Time (Section)	0:11.00 (1200m)
Top Speed [km/h] (Section)	66.9 (1000m)
Race State	Finished

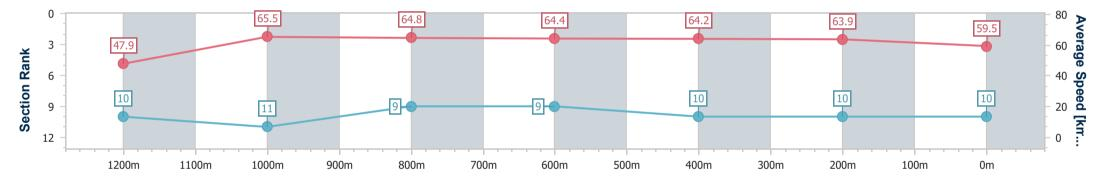


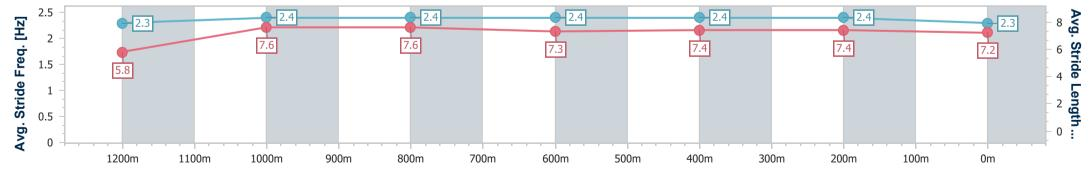
Race 5: XXXX GOLD Colts, Geldings and Entires RATINGS BAND 0 - 62 Handicap - 1350m 18 September 2024 - 16:05



Track Rating: Good 4, Weather: Fine, Rail Position: +11m Entire

Section	Overall	1200m	1000m	800m	600m	400m	200m
Section Times	1:19.58 [10] (0:11.31)	1:08.27 [10] (0:11.00)	0:57.27 [11] (0:11.17)	0:46.10 [9] (0:11.27)	0:34.83 [9] (0:11.42)	0:23.41 [10] (0:11.29)	0:12.12 [10] (0:12.12)
Average Speed [km	n/h] 47.9	65.5	64.8	64.4	64.2	63.9	59.5
Top Speed [km/h] 64.9	66.4	66.9	66.2	65.2	65.3	63.4
Avg. Dist. to Rail [I	m] 9.3	2.8	2.2	2.1	2.9	2.4	3.7
Avg. Stride Freq. [I	Hz] 2.3	2.4	2.4	2.4	2.4	2.4	2.3
Avg. Stride Length	[m] 5.8	7.6	7.6	7.3	7.4	7.4	7.2





Report Created: Wed 18 September 2024 16:49 GMT+10

[] Ranking at each section and finish

-:--- No data available at this section

NA No data available



Page 14/16

E

Т

Horse/Jockey Name	Cash Artist
Final Rank	11
Fastest Section Time (Section)	0:10.96 (1200m)
Fop Speed [km/h] (Section)	66.4 (1200m)
Race State	Finished



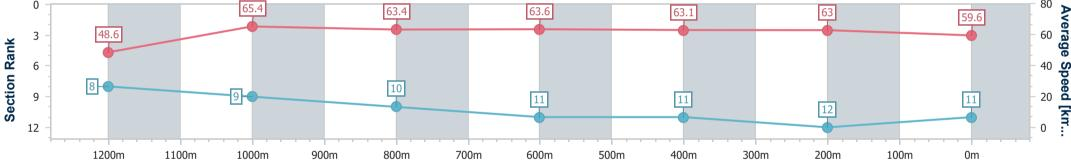
Doomben QLD Professional

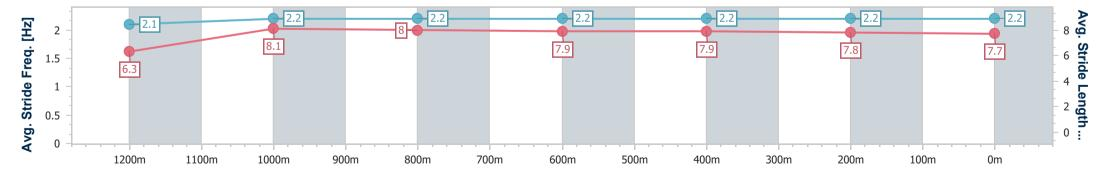
Race 5: XXXX GOLD Colts, Geldings and Entires RATINGS BAND 0 - 62 Handicap - 1350m 18 September 2024 - 16:05



Track Rating: Good 4, Weather: Fine, Rail Position: +11m Entire

Section	Overall	1200m	1000m	800m	600m	400m	200m	
Section Times	1:19.78 [11] (0:11.16)	1:08.62 [8] (0:10.96)	0:57.66 [9] (0:11.41)	0:46.25 [10] (0:11.37)	0:34.88 [11] (0:11.36)	0:23.52 [11] (0:11.40)	0:12.12 [12] (0:12.12)	
Average Speed [km/h]	48.6	65.4	63.4	63.6	63.1	63.0	59.6	
Top Speed [km/h]	64.1	66.4	65.7	64.7	64.5	63.8	62.1	
Avg. Dist. to Rail [m]	3.4	1.3	1.4	0.7	0.7	0.7	2.2	
Avg. Stride Freq. [Hz]	2.1	2.2	2.2	2.2	2.2	2.2	2.2	
Avg. Stride Length [m]	6.3	8.1	8.0	7.9	7.9	7.8	7.7	
0			1					





Report Created: Wed 18 September 2024 16:49 GMT+10

[] Ranking at each section and finish

-:--- No data available at this section

NA No data available



Page 15/16

Horse/Jockey Name	Dante Alighieri
Final Rank	12
Fastest Section Time (Section)	0:10.38 (1200m)
Top Speed [km/h] (Section)	71.3 (1200m)
Race State	Finished



Race 5: XXXX GOLD Colts, Geldings and Entires RATINGS BAND 0 - 62 Handicap - 1350m 18 September 2024 - 16:05

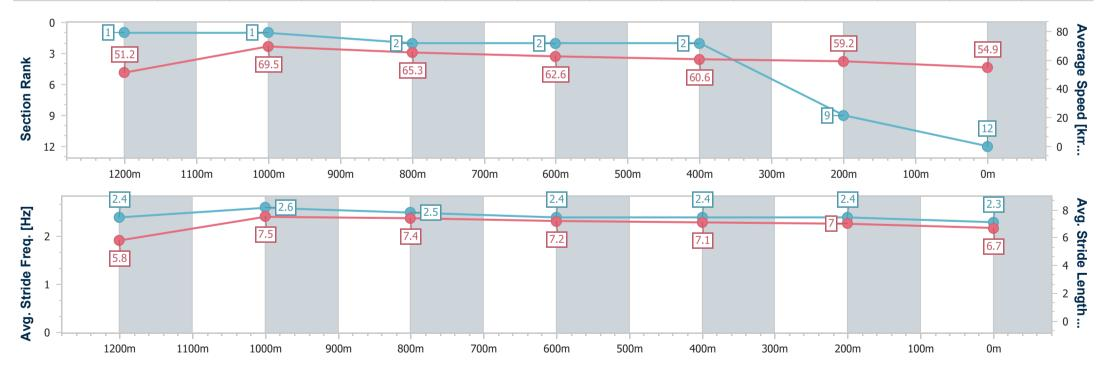


Page 16/16

Track Rating: Good 4, Weather: Fine, Rail Position: +11m Entire

data processed by

Section	Overall	1200m	1000m	800m	600m	400m	200m
Section Times	1:20.59 [12] (0:10.55)	1:10.04 [1] (0:10.38)	0:59.66 [1] (0:11.05)	0:48.61 [2] (0:11.55)	0:37.06 [2] (0:11.81)	0:25.25 [2] (0:12.10)	0:13.15 [9] (0:13.15)
Average Speed [km/h]	51.2	69.5	65.3	62.6	60.6	59.2	54.9
Top Speed [km/h]	68.9	71.3	67.9	64.1	62.9	60.5	58.3
Avg. Dist. to Rail [m]	6.6	1.6	1.3	0.8	1.0	1.2	0.5
Avg. Stride Freq. [Hz]	2.4	2.6	2.5	2.4	2.4	2.4	2.3
Avg. Stride Length [m]	5.8	7.5	7.4	7.2	7.1	7.0	6.7



Report Created: Wed 18 September 2024 16:49 GMT+10

[] Ranking at each section and finish

-:--- No data available at this section

NA No data available