

#### Race 3: THE GIBSON QTIS Three-Year-Old Maiden Plate - 1400m



20 September 2024 - 13:42

Track Rating: Good 4, Weather: Fine, Rail Position: +7m Entire

Section Field		5				Overall 1:23.79 (0:13.74)	1200m 1:10.05 (0:11.05)	1000m 0:59.00 (0:11.81)	800m 0:47.19 (0:12.00)	600m 0:35.19 (0:11.31)	400m 0:23.88 (0:11.58)	Last 600m 0:35.19	
Rank	TAE	B Horse/Jockey	Barrier	Top Speed [km/h]	Fastest Section								Distance Travelled [m]
1	15	RAPID CHEVAL	17	67.4	0:11.19	1:23.79 [1]	1:09.94 [3]	0:58.47 [5]	0:46.67 [6]	0:34.66 [6]	0:23.41 [6]	0:34.66	
		Martin Harley		600m	400m	(0:13.85)	(0:11.47)	(0:11.80)	(0:12.01)	(0:11.25)	(0:11.19)		
2	10	AIMA SUN	11	67.3	0:11.02	1:23.95 [2]	1:10.18 [2]	0:59.16 [1]	0:47.35 [1]	0:35.35 [1]	0:24.04 [1]	0:35.35	+0
		Jade Hampson		1200m	1200m	(0:13.77)	(0:11.02)	(0:11.81)	(0:12.00)	(0:11.31)	(0:11.58)		
3	4	HENLEY ROOM	2	66.8	0:11.13	1:24.06 [3]	1:09.75 [8]	0:58.35 [8]	0:46.70 [7]	0:34.65 [7]	0:23.19 [7]	0:34.65	-2
		Michael Rodd		400m	400m	(0:14.31)	(0:11.40)	(0:11.65)	(0:12.05)	(0:11.46)	(0:11.13)		
4	3	HE'SGOTTHESAY	3	65.7	0:11.24	1:24.23 [4]	1:10.29 [5]	0:59.05 [4]	0:47.41 [3]	0:35.43 [3]	0:24.15 [2]	0:35.43	-6
		Taylor Marshall		1200m	1200m	(0:13.94)	(0:11.24)	(0:11.64)	(0:11.98)	(0:11.28)	(0:11.50)		
5	5	LARIDAE	6	71.3	0:11.25	1:24.31 [5]	1:10.44 [4]	0:59.19 [3]	0:47.34 [5]	0:35.24 [5]	0:23.94 [5]	0:35.24	+3
		Noel Callow		Overall	1200m	(0:13.87)	(0:11.25)	(0:11.85)	(0:12.10)	(0:11.30)	(0:11.49)		
6	8	ROTHWEILER	4	66.5	0:11.33	1:24.59 [6]	1:10.59 [6]	0:59.24 [6]	0:47.67 [4]	0:35.55 [4]	0:24.22 [4]	0:35.55	+2
		Georgina Cartwright		1200m	600m	(0:14.00)	(0:11.35)	(0:11.57)	(0:12.12)	(0:11.33)	(0:11.44)		
7	11	DRACENA	7	66.0	0:11.32	1:24.69 [7]	1:10.27 [10]	0:58.89 [9]	0:47.24 [9]	0:35.13 [8]	0:23.81 [8]	0:35.13	-3
		Michael Murphy		400m	600m	(0:14.42)	(0:11.38)	(0:11.65)	(0:12.11)	(0:11.32)	(0:11.43)		
8	1	BETTER DRAW	14	64.5	0:11.45	1:24.89 [8]	1:10.51 [9]	0:58.88 [11]	0:47.11 [11]	0:35.22 [11]	0:23.76 [11]	0:35.22	-1
		James Orman		600m	400m	(0:14.38)	(0:11.63)	(0:11.77)	(0:11.89)	(0:11.46)	(0:11.45)		
9	7	NEO VICI	5	65.8	0:11.37	1:24.99 [9]	1:10.32 [12]	0:58.69 [13]	0:46.99 [13]	0:35.10 [13]	0:23.73 [12]	0:35.10	-2
		Kyle Wilson-Taylor		600m	600m	(0:14.67)	(0:11.63)	(0:11.70)	(0:11.89)	(0:11.37)	(0:11.39)		
10	6	MISSION POSSIBLE	8	66.3	0:11.32	1:25.05 [10]	1:10.85 [7]	0:59.46 [7]	0:47.61 [8]	0:35.47 [10]	0:24.15 [9]	0:35.47	+1
		Adin Thompson		600m	600m	(0:14.20)	(0:11.39)	(0:11.85)	(0:12.14)	(0:11.32)	(0:11.50)		

Scratched: Golden Sun (#2), Royal Gladiator (#9), Maconda (#14), Top Level (#16)

Report Created: Fri 20 September 2024 14:22 GMT (Note: Timing is based on position data)

[] Ranking at each section and finish .:-..- No data available at this section

No data available

NA

SCN Saddle cloth number
DNF Did not finish

DNF Did not finishDNT Did not track



Page 1/17



#### Race 3: THE GIBSON QTIS Three-Year-Old Maiden Plate - 1400m

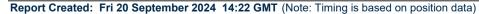


20 September 2024 - 13:42

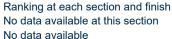
Track Rating: Good 4, Weather: Fine, Rail Position: +7m Entire

Section Field		5				Overall 1:23.79 (0:13.74)	1200m 1:10.05 (0:11.05)	1000m 0:59.00 (0:11.81)	800m 0:47.19 (0:12.00)	600m 0:35.19 (0:11.31)	400m 0:23.88 (0:11.58)	Last 600m 0:35.19	
Rank	TAB	Horse/Jockey	Barrier	Top Speed [km/h]	Fastest Section								Distance Travelled [m]
11	17	CALL SIGN	10	65.6	0:11.43	1:25.15 [11]	1:10.61 [11]	0:59.18 [10]	0:47.59 [10]	0:35.57 [9]	0:24.08 [10]	0:35.57	-6
		Andrew Mallyon		400m	1200m	(0:14.54)	(0:11.43)	(0:11.59)	(0:12.02)	(0:11.49)	(0:11.48)		
12	12	FIREUPZOUS	13	67.1	0:11.12	1:25.27 [12]	1:11.53 [1]	1:00.41 [2]	0:48.55 [2]	0:36.52 [2]	0:25.12 [3]	0:36.52	-2
		Samantha Collett		Overall	1200m	(0:13.74)	(0:11.12)	(0:11.86)	(0:12.03)	(0:11.40)	(0:11.89)		
13	13	GRANDMA'S LOVE	1	66.1	0:11.31	1:26.16 [13]	1:11.17 [13]	0:59.86 [12]	0:48.28 [12]	0:36.42 [12]	0:24.70 [13]	0:36.42	+1
		Cejay Graham		1200m	1200m	(0:14.99)	(0:11.31)	(0:11.58)	(0:11.86)	(0:11.72)	(0:11.90)		

Scratched: Golden Sun (#2), Royal Gladiator (#9), Maconda (#14), Top Level (#16)











#### Race 3: THE GIBSON QTIS Three-Year-Old Maiden Plate - 1400m



20 September 2024 - 13:42

Track Rating: Good 4, Weather: Fine, Rail Position: +7m Entire

Section	200m	Last 600m
Field Times	0:12.30	0:35.19
	(0:12.30)	

Rank   TAB   Horse/Jockey   Barrier   Top Speed   Fastest   Section   Margin							(0.12.00)			
Martin Harley	Rank	TAB	Horse/Jockey	Barrier				Margin		Distance Travelled [m]
2       10 AIMA SUN Jade Hampson       11 67.3 0:11.02 0:12.46 [1] 0.94L       0.94L         3       4 HENLEY ROOM Michael Rodd       2 66.8 0:11.13 0:12.06 [6] (0:12.06)       1.56L         4       3 HE'SGOTTHESAY Taylor Marshall       3 65.7 0:11.24 0:12.65 [3] 0:12.65 [3] 0:12.45 [5] 0:12.45	1	15	RAPID CHEVAL	17	67.4	0:11.19	0:12.22 [2]	1:23.79	0:34.66	
Jade Hampson   1200m   1200m   (0:12.46)			Martin Harley		600m	400m	(0:12.22)			
3       4       HENLEY ROOM       2       66.8       0:11.13       0:12.06 [6]       1.56L         4       3       HE'SGOTTHESAY       3       65.7       0:11.24       0:12.65 [3]       2.59L         Taylor Marshall       1200m       1200m       (0:12.65)       3.07L         Noel Callow       Overall       1200m       (0:12.45)         6       8       ROTHWEILER       4       66.5       0:11.33       0:12.78 [4]       4.7L         Georgina Cartwright       1200m       600m       (0:12.78)       4.7L         7       11       DRACENA       7       66.0       0:11.32       0:12.38 [8]       5.28L         Michael Murphy       400m       600m       (0:12.38)       6.46L         9       7       NEO VICI       5       65.8       0:11.37       0:12.34 [12]       7.08L         Kyle Wilson-Taylor       600m       600m       (0:12.34)       7.41L	2	10	AIMA SUN	11	67.3	0:11.02	0:12.46 [1]	0.94L	0:35.35	+0
Michael Rodd       400m       400m       (0:12.06)         4       3 HE'SGOTTHESAY Taylor Marshall       3 65.7 0:11.24 0:12.65 [3] 2.59L         5       1200m Marshall       1200m (0:12.65)         5       5 LARIDAE 6 71.3 0:11.25 0:12.45 [5] 3.07L         Noel Callow       Overall 1200m (0:12.45)         6       8 ROTHWEILER 4 66.5 0:11.33 0:12.78 [4] 4.7L         Georgina Cartwright 1200m 600m (0:12.78)       600m (0:12.78)         7       11 DRACENA 7 66.0 0:11.32 0:12.38 [8] 5.28L         Michael Murphy 400m 600m (0:12.38)       600m (0:12.31 [11] 6.46L         James Orman 600m 400m (0:12.31)       600m (0:12.31)         9       7 NEO VICI 5 65.8 0:11.37 0:12.34 [12] 7.08L         Kyle Wilson-Taylor 600m 600m (0:12.34)       600m (0:12.34)         10 6 MISSION POSSIBLE 8 66.3 0:11.32 0:12.65 [9] 7.41L			Jade Hampson		1200m	1200m	(0:12.46)			
4       3       HE'SGOTTHESAY Taylor Marshall       3       65.7       0:11.24       0:12.65 [3]       2.59L         5       5       LARIDAE       6       71.3       0:11.25       0:12.45 [5]       3.07L         Noel Callow       Overall       1200m       (0:12.45)       4.7L         6       8       ROTHWEILER       4       66.5       0:11.33       0:12.78 [4]       4.7L         Georgina Cartwright       1200m       600m       (0:12.78)       4.7L         7       11       DRACENA       7       66.0       0:11.32       0:12.38 [8]       5.28L         Michael Murphy       400m       600m       (0:12.38)       6.46L         James Orman       600m       400m       (0:12.31 [11]       6.46L         James Orman       600m       400m       (0:12.34 [12]       7.08L         Kyle Wilson-Taylor       600m       600m       (0:12.34)         10       6       MISSION POSSIBLE       8       66.3       0:11.32       0:12.65 [9]       7.41L	3	4	HENLEY ROOM	2	66.8	0:11.13	0:12.06 [6]	1.56L	0:34.65	-2
Taylor Marshall         1200m         1200m         (0:12.65)           5         LARIDAE         6         71.3         0:11.25         0:12.45 [5]         3.07L           Noel Callow         Overall         1200m         (0:12.45)         4.7L           6         8         ROTHWEILER         4         66.5         0:11.33         0:12.78 [4]         4.7L           7         11         DRACENA         7         66.0         0:11.32         0:12.38 [8]         5.28L           Michael Murphy         400m         600m         (0:12.38)         6.46L           James Orman         600m         400m         (0:12.31)         6.46L           James Orman         600m         400m         (0:12.34)         7.08L           Kyle Wilson-Taylor         600m         600m         (0:12.34)           10         6         MISSION POSSIBLE         8         66.3         0:11.32         0:12.65 [9]         7.41L			Michael Rodd		400m	400m	(0:12.06)			
5       LARIDAE       6       71.3       0:11.25       0:12.45 [5]       3.07L         Noel Callow       Overall       1200m       (0:12.45)       4.7L         6       8       ROTHWEILER       4       66.5       0:11.33       0:12.78 [4]       4.7L         Georgina Cartwright       1200m       600m       (0:12.78)         7       11       DRACENA       7       66.0       0:11.32       0:12.38 [8]       5.28L         Michael Murphy       400m       600m       (0:12.38)       6.46L         James Orman       600m       400m       (0:12.31)         9       7       NEO VICI       5       65.8       0:11.37       0:12.34 [12]       7.08L         Kyle Wilson-Taylor       600m       600m       (0:12.34)       7.41L	4	3	HE'SGOTTHESAY	3	65.7	0:11.24	0:12.65 [3]	2.59L	0:35.43	-6
Noel Callow			Taylor Marshall		1200m	1200m	(0:12.65)			
6 8 ROTHWEILER Georgina Cartwright 1200m 600m (0:12.78)  7 11 DRACENA 7 66.0 0:11.32 0:12.38 [8] 5.28L Michael Murphy 400m 600m (0:12.38)  8 1 BETTER DRAW James Orman 600m 400m (0:12.31)  9 7 NEO VICI 5 65.8 0:11.37 0:12.34 [12] Cyle Wilson-Taylor 600m 600m 600m (0:12.34)  10 6 MISSION POSSIBLE 8 66.3 0:11.32 0:12.65 [9] 7.41L	5	5	LARIDAE	6	71.3	0:11.25	0:12.45 [5]	3.07L	0:35.24	+3
Georgina Cartwright 1200m 600m (0:12.78)  7 11 DRACENA 7 66.0 0:11.32 0:12.38 [8] 5.28L  Michael Murphy 400m 600m (0:12.38)  8 1 BETTER DRAW 14 64.5 0:11.45 0:12.31 [11] 6.46L  James Orman 600m 400m (0:12.31)  9 7 NEO VICI 5 65.8 0:11.37 0:12.34 [12] 7.08L  Kyle Wilson-Taylor 600m 600m (0:12.34)  10 6 MISSION POSSIBLE 8 66.3 0:11.32 0:12.65 [9] 7.41L			Noel Callow		Overall	1200m	(0:12.45)			
7 11 DRACENA 7 66.0 0:11.32 0:12.38 [8] 5.28L  Michael Murphy 400m 600m (0:12.38)  8 1 BETTER DRAW 14 64.5 0:11.45 0:12.31 [11] 6.46L  James Orman 600m 400m (0:12.31)  9 7 NEO VICI 5 65.8 0:11.37 0:12.34 [12] 7.08L  Kyle Wilson-Taylor 600m 600m (0:12.34)  10 6 MISSION POSSIBLE 8 66.3 0:11.32 0:12.65 [9] 7.41L	6	8	ROTHWEILER	4	66.5	0:11.33	0:12.78 [4]	4.7L	0:35.55	+2
Michael Murphy       400m       600m       (0:12.38)         8       1       BETTER DRAW James Orman       14       64.5       0:11.45       0:12.31 [11]       6.46L         James Orman       600m       400m       (0:12.31)         9       7       NEO VICI Nigle Wilson-Taylor       5       65.8       0:11.37       0:12.34 [12]       7.08L         Kyle Wilson-Taylor       600m       600m       (0:12.34)         10       6       MISSION POSSIBLE       8       66.3       0:11.32       0:12.65 [9]       7.41L			Georgina Cartwright		1200m	600m	(0:12.78)			
8       1       BETTER DRAW James Orman       14       64.5       0:11.45       0:12.31 [11]       6.46L         9       7       NEO VICI       5       65.8       0:11.37       0:12.34 [12]       7.08L         Kyle Wilson-Taylor       600m       600m       (0:12.34)         10       6       MISSION POSSIBLE       8       66.3       0:11.32       0:12.65 [9]       7.41L	7	11	DRACENA	7	66.0	0:11.32	0:12.38 [8]	5.28L	0:35.13	-3
James Orman       600m       400m       (0:12.31)         9       7       NEO VICI       5       65.8       0:11.37       0:12.34 [12]       7.08L         Kyle Wilson-Taylor       600m       600m       (0:12.34)         10       6       MISSION POSSIBLE       8       66.3       0:11.32       0:12.65 [9]       7.41L			Michael Murphy		400m	600m	(0:12.38)			
9 7 NEO VICI 5 65.8 0:11.37 0:12.34 [12] 7.08L  Kyle Wilson-Taylor 600m 600m (0:12.34)  10 6 MISSION POSSIBLE 8 66.3 0:11.32 0:12.65 [9] 7.41L	8	1	BETTER DRAW	14	64.5	0:11.45	0:12.31 [11]	6.46L	0:35.22	-1
Kyle Wilson-Taylor 600m 600m (0:12.34)  10 6 MISSION POSSIBLE 8 66.3 0:11.32 0:12.65 [9] 7.41L			James Orman		600m	400m	(0:12.31)			
10 6 MISSION POSSIBLE 8 66.3 0:11.32 0:12.65 [9] 7.41L	9	7	NEO VICI	5	65.8	0:11.37	0:12.34 [12]	7.08L	0:35.10	-2
			Kyle Wilson-Taylor		600m	600m	(0:12.34)			
Adin Thompson 600m 600m (0:12.65)	10	6	MISSION POSSIBLE	8	66.3	0:11.32	0:12.65 [9]	7.41L	0:35.47	+1
			Adin Thompson		600m	600m	(0:12.65)			

Scratched: Golden Sun (#2), Royal Gladiator (#9), Maconda (#14), Top Level (#16)

Report Created: Fri 20 September 2024 14:22 GMT (Note: Timing is based on position data)

[] Ranking at each section and finish

NA

No data available at this section No data available SCN Saddle cloth number
DNF Did not finish
DNT Did not track



Page 3/17



#### Race 3: THE GIBSON QTIS Three-Year-Old Maiden Plate - 1400m



20 September 2024 - 13:42

Track Rating: Good 4, Weather: Fine, Rail Position: +7m Entire

Section Field		5				200m 0:12.30 (0:12.30)			Last 600m 0:35.19	
Rank	TAB	B Horse/Jockey	Barrier	Top Speed [km/h]	Fastest Section		Margin			Distance Travelled [m]
11	17	CALL SIGN	10	65.6	0:11.43	0:12.60 [10]	7.99L		0:35.57	-6
		Andrew Mallyon		400m	1200m	(0:12.60)				
12	12	FIREUPZOUS	13	67.1	0:11.12	0:13.23 [7]	8.74L		0:36.52	-2
		Samantha Collett		Overall	1200m	(0:13.23)				
13	13	GRANDMA'S LOVE	1	66.1	0:11.31	0:12.80 [13]	13.97L		0:36.42	+1
		Cejay Graham		1200m	1200m	(0:12.80)				

Scratched: Golden Sun (#2), Royal Gladiator (#9), Maconda (#14), Top Level (#16)

Report Created: Fri 20 September 2024 14:22 GMT (Note: Timing is based on position data)

[] Ranking at each section and finish:---- No data available at this sectionNA No data available

SCN Saddle cloth number
DNF Did not finish
DNT Did not track





Horse/Jockey Name	Rapid Cheval
Final Rank	1
Fastest Section Time (Section)	0:11.19 (400m)
Top Speed [km/h] (Section)	67.4 (600m)
Race State	Finished



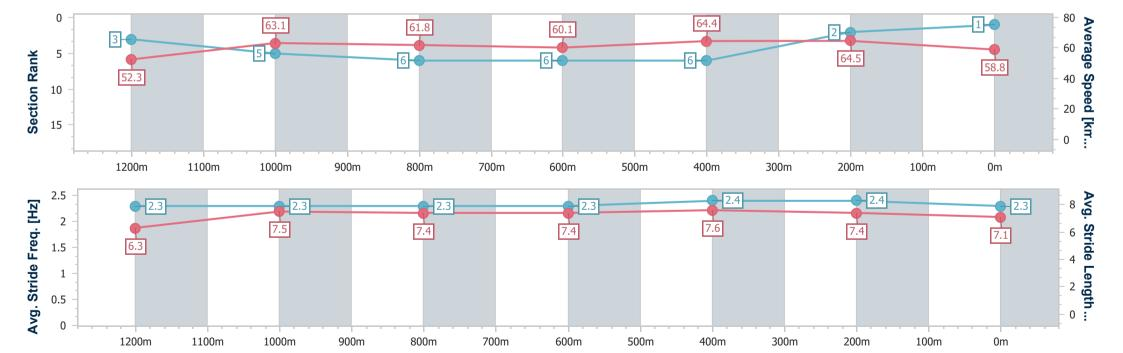
## Race 3: THE GIBSON QTIS Three-Year-Old Maiden Plate - 1400m



20 September 2024 - 13:42

Track Rating: Good 4, Weather: Fine, Rail Position: +7m Entire

Section	Overall	1200m	1000m	800m	600m	400m	200m		
Section Times	1:23.79 [1] (0:13.85)	1:09.94 [3] (0:11.47)	0:58.47 [5] (0:11.80)	0:46.67 [6] (0:12.01)	0:34.66 [6] (0:11.25)	0:23.41 [6] (0:11.19)	0:12.22 [2] (0:12.22)		
Average Speed [km/h]	52.3	63.1	61.8	60.1	64.4	64.5	58.8		
Top Speed [km/h]	67.2	65.3	63.7	60.5	67.4	66.4	61.8		
Avg. Dist. to Rail [m]	11.0	3.3	2.4	1.2	1.2	5.4	4.3		
Avg. Stride Freq. [Hz]	2.3	2.3	2.3	2.3	2.4	2.4	2.3		
Avg. Stride Length [m]	6.3	7.5	7.4	7.4	7.6	7.4	7.1		



Report Created: Fri 20 September 2024 14:22 GMT+10

[] Ranking at each section and finish

-:--- No data available at this section

NA No data available



Page 5/17



Horse/Jockey Name	Aima Sun
Final Rank	2
Fastest Section Time (Section)	0:11.02 (1200m)
Top Speed [km/h] (Section)	67.3 (1200m)
Race State	Finished



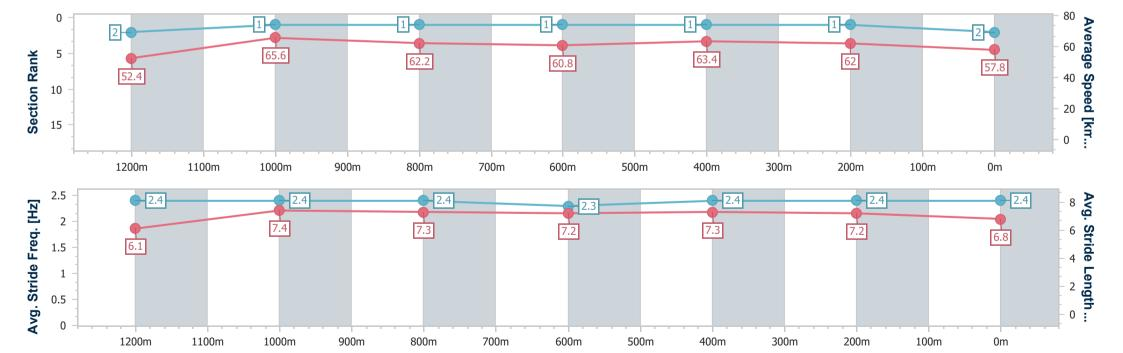
Race 3: THE GIBSON QTIS Three-Year-Old Maiden Plate - 1400m



20 September 2024 - 13:42

Track Rating: Good 4, Weather: Fine, Rail Position: +7m Entire

Section	Overall	1200m	1000m	800m	600m	400m	200m		
Section Times	1:23.95 [2] (0:13.77)	1:10.18 [2] (0:11.02)	0:59.16 [1] (0:11.81)	0:47.35 [1] (0:12.00)	0:35.35 [1] (0:11.31)	0:24.04 [1] (0:11.58)	0:12.46 [1] (0:12.46)		
Average Speed [km/h]	52.4	65.6	62.2	60.8	63.4	62.0	57.8		
Top Speed [km/h]	67.1	67.3	64.1	61.9	64.8	64.6	60.4		
Avg. Dist. to Rail [m]	7.5	3.3	4.2	2.3	1.0	2.0	2.1		
Avg. Stride Freq. [Hz]	2.4	2.4	2.4	2.3	2.4	2.4	2.4		
Avg. Stride Length [m]	6.1	7.4	7.3	7.2	7.3	7.2	6.8		



Report Created: Fri 20 September 2024 14:22 GMT+10

[] Ranking at each section and finish

-:--- No data available at this section

NA No data available



Page 6/17



Horse/Jockey Name	Henley Room
Final Rank	3
Fastest Section Time (Section)	0:11.13 (400m)
Top Speed [km/h] (Section)	66.8 (400m)
Race State	Finished



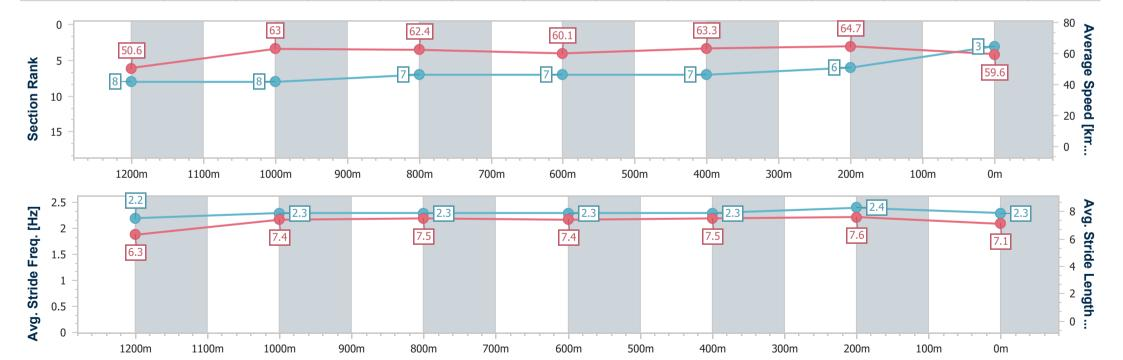
Race 3: THE GIBSON QTIS Three-Year-Old Maiden Plate - 1400m



20 September 2024 - 13:42

Track Rating: Good 4, Weather: Fine, Rail Position: +7m Entire

Section	Overall	1200m	1000m	800m	600m	400m	200m		
Section Times	1:24.06 [3] (0:14.31)	1:09.75 [8] (0:11.40)	0:58.35 [8] (0:11.65)	0:46.70 [7] (0:12.05)	0:34.65 [7] (0:11.46)	0:23.19 [7] (0:11.13)	0:12.06 [6] (0:12.06)		
Average Speed [km/h]	50.6	63.0	62.4	60.1	63.3	64.7	59.6		
Top Speed [km/h]	64.0	66.2	64.1	60.8	65.1	66.8	63.0		
Avg. Dist. to Rail [m]	3.6	2.2	2.0	1.0	1.3	5.9	9.0		
Avg. Stride Freq. [Hz]	2.2	2.3	2.3	2.3	2.3	2.4	2.3		
Avg. Stride Length [m]	6.3	7.4	7.5	7.4	7.5	7.6	7.1		



Report Created: Fri 20 September 2024 14:22 GMT+10

[] Ranking at each section and finish

-:--- No data available at this section

NA No data available



Page 7/17



Horse/Jockey Name	He'sgotthesay
Final Rank	4
Fastest Section Time (Section)	0:11.24 (1200m)
Top Speed [km/h] (Section)	65.7 (1200m)
Race State	Finished



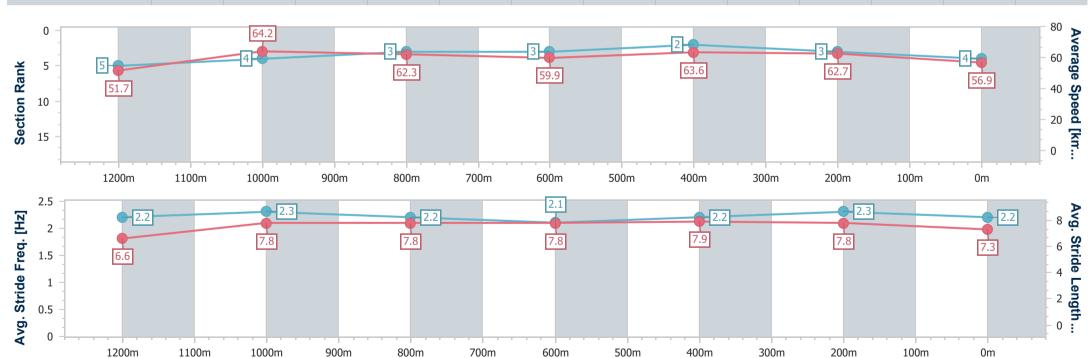
Race 3: THE GIBSON QTIS Three-Year-Old Maiden Plate - 1400m



20 September 2024 - 13:42

Track Rating: Good 4, Weather: Fine, Rail Position: +7m Entire

Section	Overall	1200m	1000m	800m	600m	400m	200m	
Section Times	1:24.23 [4] (0:13.94)	1:10.29 [5] (0:11.24)	0:59.05 [4] (0:11.64)	0:47.41 [3] (0:11.98)	0:35.43 [3] (0:11.28)	0:24.15 [2] (0:11.50)	0:12.65 [3] (0:12.65)	
Average Speed [km/h]	51.7	64.2	62.3	59.9	63.6	62.7	56.9	
Top Speed [km/h]	65.4	65.7	63.9	61.1	64.9	64.5	60.6	
Avg. Dist. to Rail [m]	3.5	1.9	1.2	0.4	0.9	3.3	3.7	
Avg. Stride Freq. [Hz]	2.2	2.3	2.2	2.1	2.2	2.3	2.2	
Avg. Stride Length [m]	6.6	7.8	7.8	7.8	7.9	7.8	7.3	



Report Created: Fri 20 September 2024 14:22 GMT+10

[] Ranking at each section and finish

-:--- No data available at this section

NA No data available



Page 8/17



Horse/Jockey Name	Laridae
Final Rank	5
Fastest Section Time (Section)	0:11.25 (1200m)
Top Speed [km/h] (Section)	71.3 (Overall)
Race State	Finished



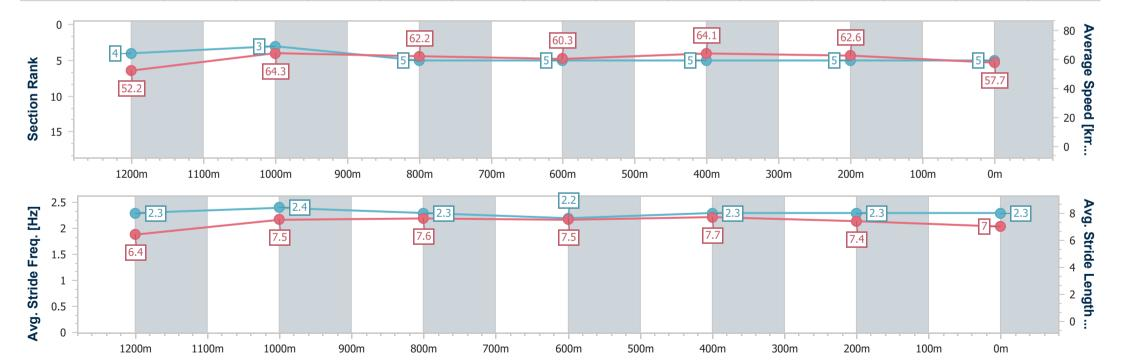
## Race 3: THE GIBSON QTIS Three-Year-Old Maiden Plate - 1400m



20 September 2024 - 13:42

Track Rating: Good 4, Weather: Fine, Rail Position: +7m Entire

Section	Overall	1200m	1000m	800m	600m	400m	200m
Section Times	1:24.31 [5] (0:13.87)	1:10.44 [4] (0:11.25)	0:59.19 [3] (0:11.85)	0:47.34 [5] (0:12.10)	0:35.24 [5] (0:11.30)	0:23.94 [5] (0:11.49)	0:12.45 [5] (0:12.45)
Average Speed [km/h]	52.2	64.3	62.2	60.3	64.1	62.6	57.7
Top Speed [km/h]	71.3	68.4	64.0	61.5	65.6	65.7	60.3
Avg. Dist. to Rail [m]	5.8	4.0	4.8	2.6	1.6	5.2	5.7
Avg. Stride Freq. [Hz]	2.3	2.4	2.3	2.2	2.3	2.3	2.3
Avg. Stride Length [m]	6.4	7.5	7.6	7.5	7.7	7.4	7.0



Report Created: Fri 20 September 2024 14:22 GMT+10

[] Ranking at each section and finish

-:--- No data available at this section

NA No data available



Page 9/17



Horse/Jockey Name	Rothweiler
Final Rank	6
Fastest Section Time (Section)	0:11.33 (600m)
Top Speed [km/h] (Section)	66.5 (1200m)
Race State	Finished



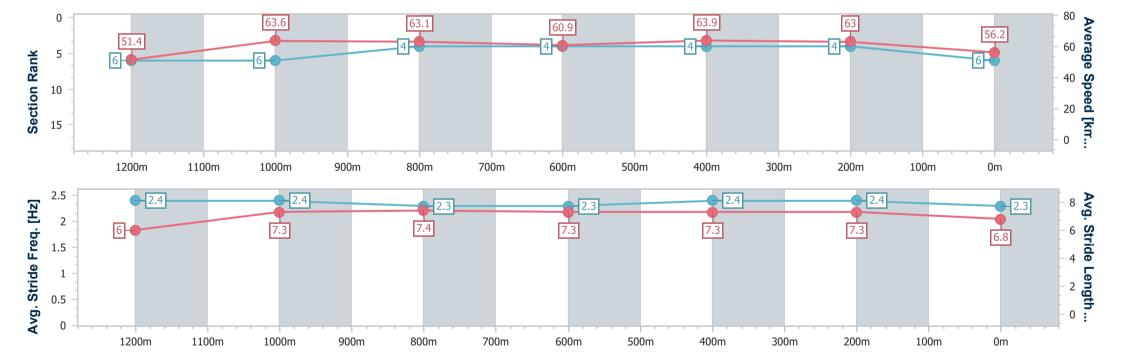
## Race 3: THE GIBSON QTIS Three-Year-Old Maiden Plate - 1400m



20 September 2024 - 13:42

Track Rating: Good 4, Weather: Fine, Rail Position: +7m Entire

Section	Overall	1200m	1000m	800m	600m	400m	200m		
Section Times	1:24.59 [6] (0:14.00)	1:10.59 [6] (0:11.35)	0:59.24 [6] (0:11.57)	0:47.67 [4] (0:12.12)	0:35.55 [4] (0:11.33)	0:24.22 [4] (0:11.44)	0:12.78 [4] (0:12.78)		
Average Speed [km/h]	51.4	63.6	63.1	60.9	63.9	63.0	56.2		
Top Speed [km/h]	66.3	66.5	64.8	61.3	66.1	65.5	59.5		
Avg. Dist. to Rail [m]	3.7	1.9	3.3	4.6	1.6	2.9	1.5		
Avg. Stride Freq. [Hz]	2.4	2.4	2.3	2.3	2.4	2.4	2.3		
Avg. Stride Length [m]	6.0	7.3	7.4	7.3	7.3	7.3	6.8		



Report Created: Fri 20 September 2024 14:22 GMT+10

[] Ranking at each section and finish

-:--- No data available at this section

NA No data available



Page 10/17



Horse/Jockey Name	Dracena
Final Rank	7
Fastest Section Time (Section)	0:11.32 (600m)
Top Speed [km/h] (Section)	66.0 (400m)
Race State	Finished



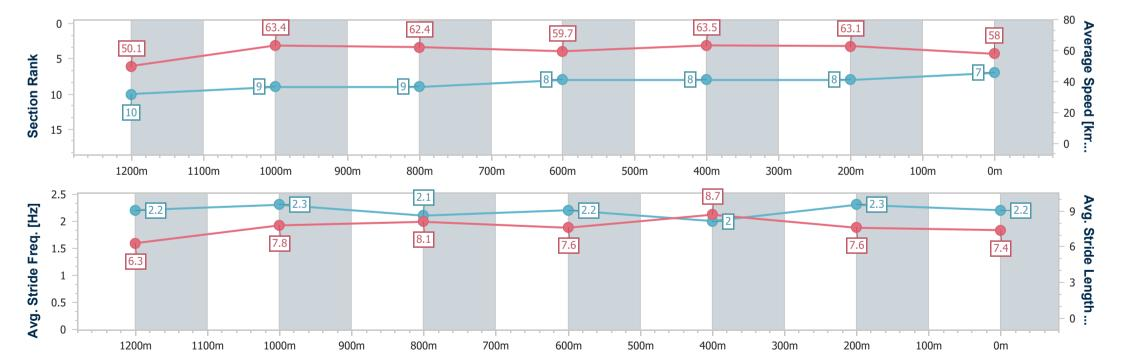
Race 3: THE GIBSON QTIS Three-Year-Old Maiden Plate - 1400m



20 September 2024 - 13:42

Track Rating: Good 4, Weather: Fine, Rail Position: +7m Entire

Section	Overall	1200m	1000m	800m	600m	400m	200m
Section Times	1:24.69 [7] (0:14.42)	1:10.27 [10] (0:11.38)	0:58.89 [9] (0:11.65)	0:47.24 [9] (0:12.11)	0:35.13 [8] (0:11.32)	0:23.81 [8] (0:11.43)	0:12.38 [8] (0:12.38)
Average Speed [km/h]	50.1	63.4	62.4	59.7	63.5	63.1	58.0
Top Speed [km/h]	64.0	65.3	63.4	61.4	66.0	66.0	60.7
Avg. Dist. to Rail [m]	5.5	2.5	2.0	1.1	0.5	0.6	0.6
Avg. Stride Freq. [Hz]	2.2	2.3	2.1	2.2	2.0	2.3	2.2
Avg. Stride Length [m]	6.3	7.8	8.1	7.6	8.7	7.6	7.4



Report Created: Fri 20 September 2024 14:22 GMT+10

[] Ranking at each section and finish

-:--- No data available at this section

NA No data available



Page 11/17



Horse/Jockey Name	Better Draw
Final Rank	8
Fastest Section Time (Section)	0:11.45 (400m)
Top Speed [km/h] (Section)	64.5 (600m)
Race State	Finished



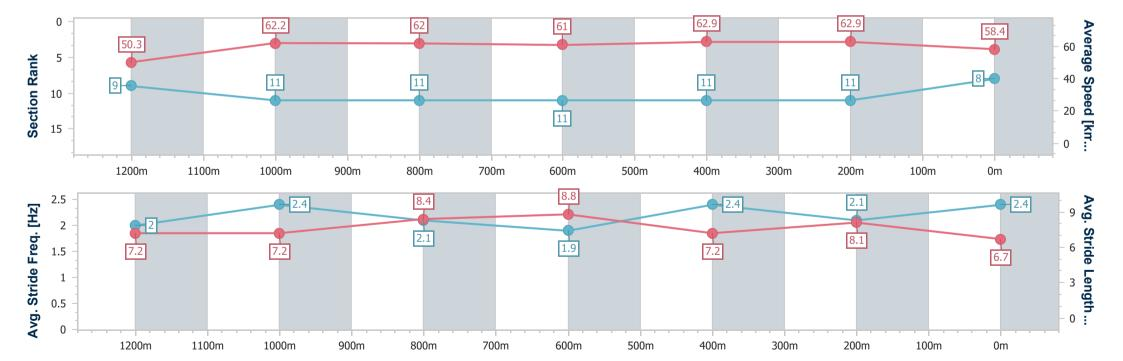
# Race 3: THE GIBSON QTIS Three-Year-Old Maiden Plate - 1400m



20 September 2024 - 13:42

Track Rating: Good 4, Weather: Fine, Rail Position: +7m Entire

Section	Overall	1200m	1000m	800m	600m	400m	200m	
Section Times	1:24.89 [8] (0:14.38)	1:10.51 [9] (0:11.63)	0:58.88 [11] (0:11.77)	0:47.11 [11] (0:11.89)	0:35.22 [11] (0:11.46)	0:23.76 [11] (0:11.45)	0:12.31 [11] (0:12.31)	
Average Speed [km/h]	50.3	62.2	62.0	61.0	62.9	62.9	58.4	
Top Speed [km/h]	63.1	63.7	64.5	62.5	64.5	64.0	62.3	
Avg. Dist. to Rail [m]	8.8	4.3	2.9	1.4	0.9	7.1	9.0	
Avg. Stride Freq. [Hz]	2.0	2.4	2.1	1.9	2.4	2.1	2.4	
Avg. Stride Length [m]	7.2	7.2	8.4	8.8	7.2	8.1	6.7	



Report Created: Fri 20 September 2024 14:22 GMT+10

[] Ranking at each section and finish

-:--- No data available at this section

NA No data available



Page 12/17



Horse/Jockey Name	Neo Vici
Final Rank	9
Fastest Section Time (Section)	0:11.37 (600m)
Top Speed [km/h] (Section)	65.8 (600m)
Race State	Finished



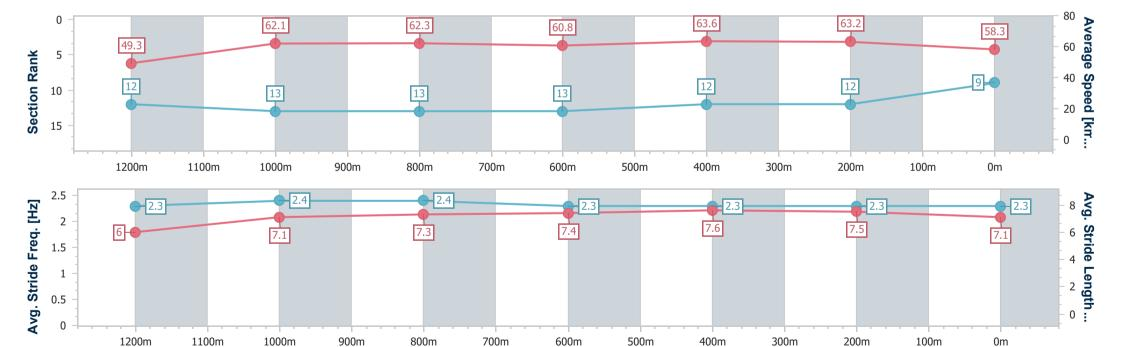
Race 3: THE GIBSON QTIS Three-Year-Old Maiden Plate - 1400m



20 September 2024 - 13:42

Track Rating: Good 4, Weather: Fine, Rail Position: +7m Entire

Section	Overall	1200m	1000m	800m	600m	400m	200m		
Section Times	1:24.99 [9] (0:14.67)	1:10.32 [12] (0:11.63)	0:58.69 [13] (0:11.70)	0:46.99 [13] (0:11.89)	0:35.10 [13] (0:11.37)	0:23.73 [12] (0:11.39)	0:12.34 [12] (0:12.34)		
Average Speed [km/h]	49.3	62.1	62.3	60.8	63.6	63.2	58.3		
Top Speed [km/h]	62.7	63.2	63.8	63.5	65.8	65.8	61.1		
Avg. Dist. to Rail [m]	4.6	2.5	2.3	1.1	1.1	4.2	2.4		
Avg. Stride Freq. [Hz]	2.3	2.4	2.4	2.3	2.3	2.3	2.3		
Avg. Stride Length [m]	6.0	7.1	7.3	7.4	7.6	7.5	7.1		



Report Created: Fri 20 September 2024 14:22 GMT+10

[] Ranking at each section and finish

-:--- No data available at this section **NA** No data available





Horse/Jockey Name	Mission Possible
Final Rank	10
Fastest Section Time (Section)	0:11.32 (600m)
Top Speed [km/h] (Section)	66.3 (600m)
Race State	Finished



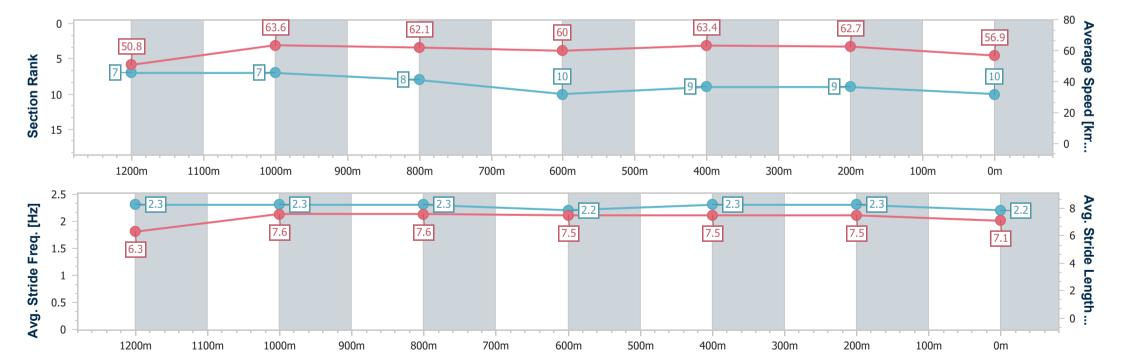
# Race 3: THE GIBSON QTIS Three-Year-Old Maiden Plate - 1400m



20 September 2024 - 13:42

Track Rating: Good 4, Weather: Fine, Rail Position: +7m Entire

Section	Overall	1200m	1000m	800m	600m	400m	200m		
Section Times	1:25.05 [10] (0:14.20)	1:10.85 [7] (0:11.39)	0:59.46 [7] (0:11.85)	0:47.61 [8] (0:12.14)	0:35.47 [10] (0:11.32)	0:24.15 [9] (0:11.50)	0:12.65 [9] (0:12.65)		
Average Speed [km/h]	50.8	63.6	62.1	60.0	63.4	62.7	56.9		
Top Speed [km/h]	63.5	66.0	63.7	60.7	66.3	65.9	59.7		
Avg. Dist. to Rail [m]	6.1	4.7	4.1	2.4	1.0	6.7	6.3		
Avg. Stride Freq. [Hz]	2.3	2.3	2.3	2.2	2.3	2.3	2.2		
Avg. Stride Length [m]	6.3	7.6	7.6	7.5	7.5	7.5	7.1		



Report Created: Fri 20 September 2024 14:22 GMT+10

[] Ranking at each section and finish

-:--- No data available at this section

NA No data available



Page 14/17



Horse/Jockey Name	Call Sign						
Final Rank	11						
Fastest Section Time (Section)	0:11.43 (1200m)						
Top Speed [km/h] (Section)	65.6 (400m)						
Race State	Finished						



Race 3: THE GIBSON QTIS Three-Year-Old Maiden Plate - 1400m

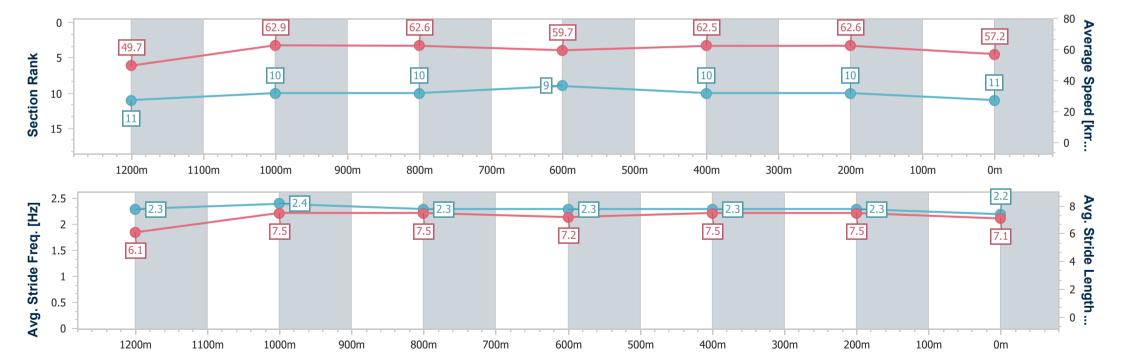


RACING CLUB

20 September 2024 - 13:42

Track Rating: Good 4, Weather: Fine, Rail Position: +7m Entire

Section	Overall	1200m	1000m	800m	600m	400m	200m
Section Times	1:25.15 [11] (0:14.54)	1:10.61 [11] (0:11.43)	0:59.18 [10] (0:11.59)	0:47.59 [10] (0:12.02)	0:35.57 [9] (0:11.49)	0:24.08 [10] (0:11.48)	0:12.60 [10] (0:12.60)
Average Speed [km/h]	49.7	62.9	62.6	59.7	62.5	62.6	57.2
Top Speed [km/h]	63.6	64.3	64.5	61.4	65.2	65.6	59.7
Avg. Dist. to Rail [m]	7.3	2.4	0.9	0.1	1.4	0.7	0.6
Avg. Stride Freq. [Hz]	2.3	2.4	2.3	2.3	2.3	2.3	2.2
Avg. Stride Length [m]	6.1	7.5	7.5	7.2	7.5	7.5	7.1



Report Created: Fri 20 September 2024 14:22 GMT+10

[] Ranking at each section and finish

-:--- No data available at this section

NA No data available



Page 15/17



Horse/Jockey Name	Fireupzous
Final Rank	12
Fastest Section Time (Section)	0:11.12 (1200m)
Top Speed [km/h] (Section)	67.1 (Overall)
Race State	Finished



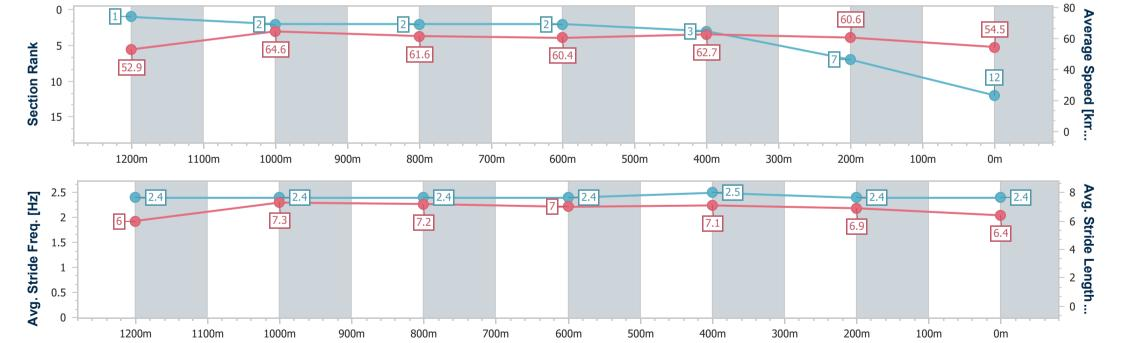
## Race 3: THE GIBSON QTIS Three-Year-Old Maiden Plate - 1400m



20 September 2024 - 13:42

Track Rating: Good 4, Weather: Fine, Rail Position: +7m Entire

Section	Overall	1200m	1000m	800m	600m	400m	200m
Section Times	1:25.27 [12] (0:13.74)	1:11.53 [1] (0:11.12)	1:00.41 [2] (0:11.86)	0:48.55 [2] (0:12.03)	0:36.52 [2] (0:11.40)	0:25.12 [3] (0:11.89)	0:13.23 [7] (0:13.23)
Average Speed [km/h]	52.9	64.6	61.6	60.4	62.7	60.6	54.5
Top Speed [km/h]	67.1	66.6	62.7	61.6	64.3	63.5	58.7
Avg. Dist. to Rail [m]	8.4	3.8	2.4	2.1	1.2	2.1	3.2
Avg. Stride Freq. [Hz]	2.4	2.4	2.4	2.4	2.5	2.4	2.4
Avg. Stride Length [m]	6.0	7.3	7.2	7.0	7.1	6.9	6.4



Report Created: Fri 20 September 2024 14:22 GMT+10

[] Ranking at each section and finish

-:--- No data available at this section

NA No data available



Page 16/17



# Horse/Jockey Name Grandma's Love Final Rank 13 Fastest Section Time (Section) 0:11.31 (1200m) Top Speed [km/h] (Section) 66.1 (1200m) Race State Finished



# Eagle Farm QLD Professional

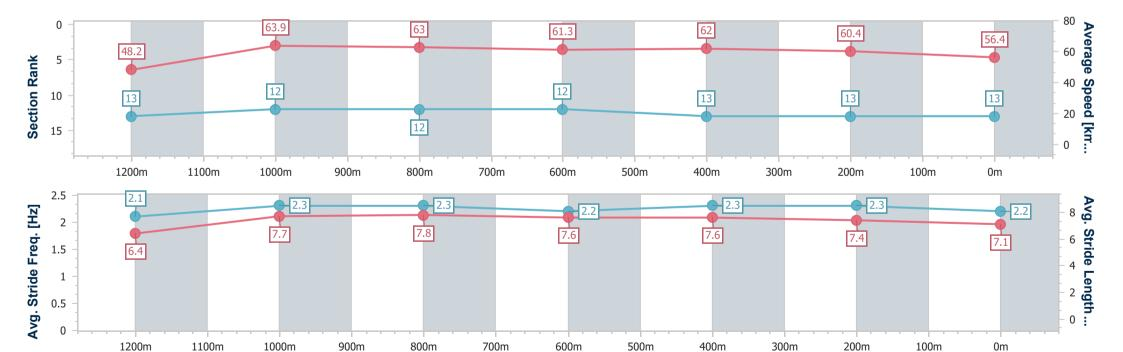
Race 3: THE GIBSON QTIS Three-Year-Old Maiden Plate - 1400m



20 September 2024 - 13:42

Track Rating: Good 4, Weather: Fine, Rail Position: +7m Entire

Section	Overall	1200m	1000m	800m	600m	400m	200m
Section Times	1:26.16 [13] (0:14.99)	1:11.17 [13] (0:11.31)	0:59.86 [12] (0:11.58)	0:48.28 [12] (0:11.86)	0:36.42 [12] (0:11.72)	0:24.70 [13] (0:11.90)	0:12.80 [13] (0:12.80)
Average Speed [km/h]	48.2	63.9	63.0	61.3	62.0	60.4	56.4
Top Speed [km/h]	62.1	66.1	63.8	63.9	62.7	62.5	59.7
Avg. Dist. to Rail [m]	2.6	3.1	2.8	2.3	2.1	4.6	4.0
Avg. Stride Freq. [Hz]	2.1	2.3	2.3	2.2	2.3	2.3	2.2
Avg. Stride Length [m]	6.4	7.7	7.8	7.6	7.6	7.4	7.1



Report Created: Fri 20 September 2024 14:22 GMT+10

[] Ranking at each section and finish

-:--- No data available at this section

NA No data available



Page 17/17