



# Sunshine Coast QLD Professional

## Race 1: WALSH CONSULTING ENGINEERS Maiden Handicap - 1000m

27 September 2024 - 18:00



Track Rating: Soft 5, Weather: Overcast, Rail Position: +2m Entire

Section											Last 600m		
Field Times		Overall	800m	600m	400m	200m							
		0:58.44 (0:13.37)	0:45.07 (0:10.84)	0:34.23 (0:11.29)	0:22.94 (0:11.06)	0:11.88 (0:11.88)						0:34.23	
Rank	TAB	Horse/Jockey	Barrier	Top Speed [km/h]	Fastest Section	Margin						Distance Travelled [m]	
1	19	LIKE SMOKE Michael Rodd	10	68.1 400m	0:10.80 400m	0:58.44 [1] (0:14.04)	0:44.40 [10] (0:10.88)	0:33.52 [10] (0:11.30)	0:22.22 [9] (0:10.80)	0:11.42 [5] (0:11.42)	0:58.44	0:33.52	
2	11	DAZZLING DIAMOND Cody Collis	3	67.7 Overall	0:10.95 800m	0:58.49 [2] (0:13.57)	0:44.92 [5] (0:10.95)	0:33.97 [5] (0:11.22)	0:22.75 [3] (0:11.02)	0:11.73 [2] (0:11.73)	0.2L	0:33.97	-5
3	5	CANTANKEROUS Boris Thornton	5	68.0 Overall	0:10.89 800m	0:58.51 [3] (0:13.40)	0:45.11 [2] (0:10.89)	0:34.22 [2] (0:11.28)	0:22.94 [2] (0:10.99)	0:11.95 [1] (0:11.95)	0.3L	0:34.22	-6
4	3	BIT OF GRUNT Nikita Beriman	8	68.2 800m	0:10.90 800m	0:58.64 [4] (0:13.64)	0:45.00 [7] (0:10.90)	0:34.10 [6] (0:11.27)	0:22.83 [5] (0:11.08)	0:11.75 [4] (0:11.75)	1.1L	0:34.10	-2
5	13	KENDYACATCHME Kyle Wilson-Taylor	1	68.1 Overall	0:10.97 800m	0:59.30 [5] (0:13.55)	0:45.75 [4] (0:10.97)	0:34.78 [4] (0:11.32)	0:23.46 [6] (0:11.28)	0:12.18 [6] (0:12.18)	4.9L	0:34.78	-7
6	17	STELLER EAGLE Angela Jones	2	68.1 Overall	0:10.84 800m	0:59.53 [6] (0:13.37)	0:46.16 [1] (0:10.84)	0:35.32 [1] (0:11.29)	0:24.03 [1] (0:11.36)	0:12.67 [3] (0:12.67)	6.2L	0:35.32	-7
7	15	ROCKRATA Samantha Collett	7	68.7 Overall	0:11.02 800m	0:59.73 [7] (0:13.42)	0:46.31 [3] (0:11.02)	0:35.29 [3] (0:11.33)	0:23.96 [4] (0:11.43)	0:12.53 [7] (0:12.53)	7.2L	0:35.29	-3
8	20	KHANT QUIT Robbie Dolan	9	67.4 800m	0:11.13 800m	0:59.81 [8] (0:13.76)	0:46.05 [8] (0:11.13)	0:34.92 [9] (0:11.48)	0:23.44 [10] (0:11.32)	0:12.12 [10] (0:12.12)	7.5L	0:34.92	+0
9	10	ZENA ROSE Georgina Cartwright	4	66.4 800m	0:10.97 800m	1:00.00 [9] (0:13.76)	0:46.24 [9] (0:10.97)	0:35.27 [8] (0:11.26)	0:24.01 [7] (0:11.51)	0:12.50 [8] (0:12.50)	8.5L	0:35.27	-8
10	16	LLEWELLYN BAY Minonette Kennedy	6	67.7 800m	0:11.01 800m	1:00.12 [10] (0:13.62)	0:46.50 [6] (0:11.01)	0:35.49 [7] (0:11.46)	0:24.03 [8] (0:11.56)	0:12.47 [9] (0:12.47)	9L	0:35.49	-2

Scratched: Rock On Angel (#4), Ashanko (#1), Before The Thunder (#2), Dibba Dobba (#6), Hella Fast (#8), Capital Beauty (#14), Oriente (#12), Half Moon Roo (#7), Vesper Lynd (#9), Hank The Hustler (#18)

[ ] Ranking at each section and finish  
 -:-:- No data available at this section  
 NA No data available

SCN Saddle cloth number  
 DNF Did not finish  
 DNT Did not track



Horse/Jockey Name	Like Smoke
Final Rank	1
Fastest Section Time (Section)	0:10.80 (400m)
Top Speed [km/h] (Section)	68.1 (400m)
Race State	Finished



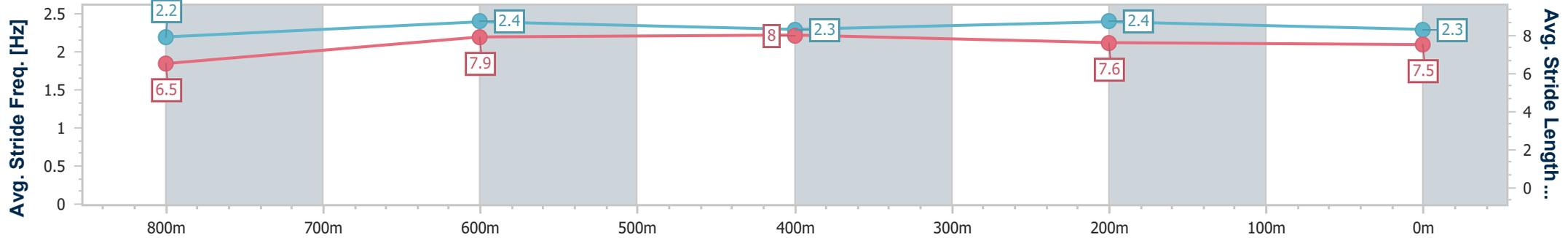
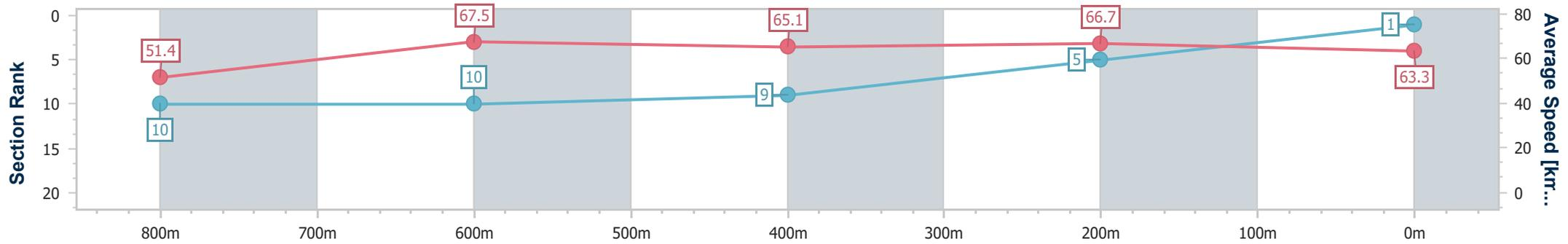
Sunshine Coast QLD Professional  
Race 1: WALSH CONSULTING ENGINEERS Maiden Handicap - 1000m



27 September 2024 - 18:00

Track Rating: Soft 5, Weather: Overcast, Rail Position: +2m Entire

Section	Overall	800m	600m	400m	200m
Section Times	0:58.44 [1] (0:14.04)	0:44.40 [10] (0:10.88)	0:33.52 [10] (0:11.30)	0:22.22 [9] (0:10.80)	0:11.42 [5] (0:11.42)
Average Speed [km/h]	51.4	67.5	65.1	66.7	63.3
Top Speed [km/h]	66.6	67.7	65.7	68.1	66.3
Avg. Dist. to Rail [m]	10.9	6.0	4.1	6.7	8.0
Avg. Stride Freq. [Hz]	2.2	2.4	2.3	2.4	2.3
Avg. Stride Length [m]	6.5	7.9	8.0	7.6	7.5



- [ ] Ranking at each section and finish
- .-.- No data available at this section
- NA No data available



Horse/Jockey Name	Dazzling Diamond
Final Rank	2
Fastest Section Time (Section)	0:10.95 (800m)
Top Speed [km/h] (Section)	67.7 (Overall)
Race State	Finished



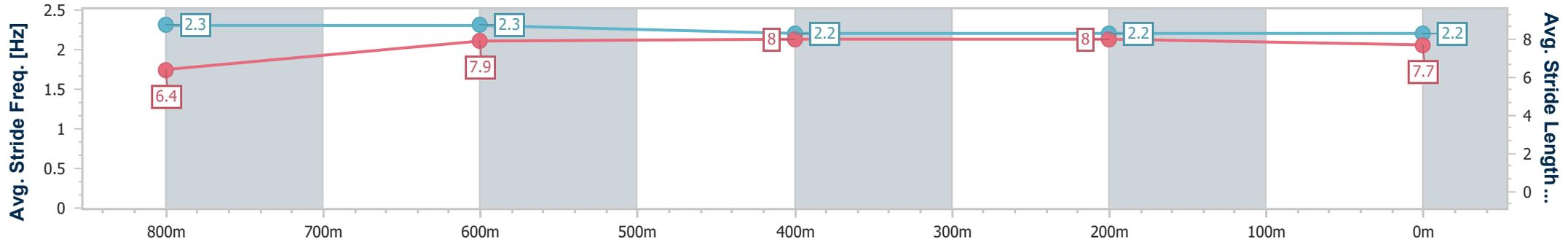
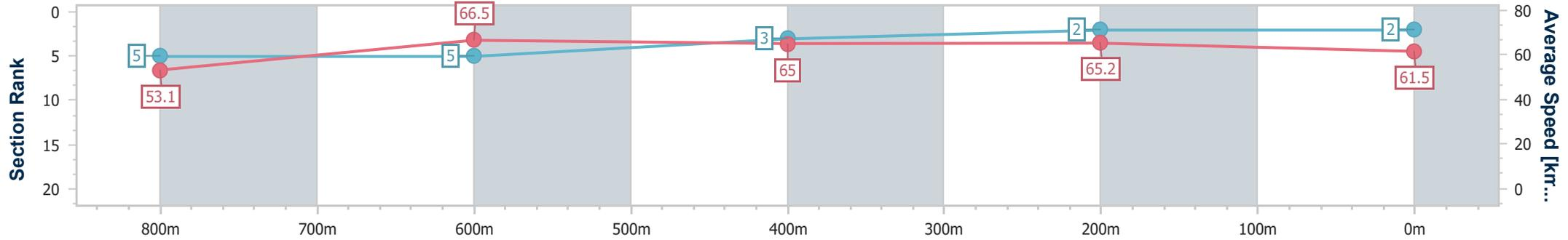
Sunshine Coast QLD Professional  
Race 1: WALSH CONSULTING ENGINEERS Maiden Handicap - 1000m



27 September 2024 - 18:00

Track Rating: Soft 5, Weather: Overcast, Rail Position: +2m Entire

Section	Overall	800m	600m	400m	200m
Section Times	0:58.49 [2] (0:13.57)	0:44.92 [5] (0:10.95)	0:33.97 [5] (0:11.22)	0:22.75 [3] (0:11.02)	0:11.73 [2] (0:11.73)
Average Speed [km/h]	53.1	66.5	65.0	65.2	61.5
Top Speed [km/h]	67.7	67.2	65.6	66.6	63.3
Avg. Dist. to Rail [m]	3.8	2.8	2.3	5.3	6.6
Avg. Stride Freq. [Hz]	2.3	2.3	2.2	2.2	2.2
Avg. Stride Length [m]	6.4	7.9	8.0	8.0	7.7



- [ ] Ranking at each section and finish
- .-.- No data available at this section
- NA No data available



Horse/Jockey Name	Cantankerous
Final Rank	3
Fastest Section Time (Section)	0:10.89 (800m)
Top Speed [km/h] (Section)	68.0 (Overall)
Race State	Finished



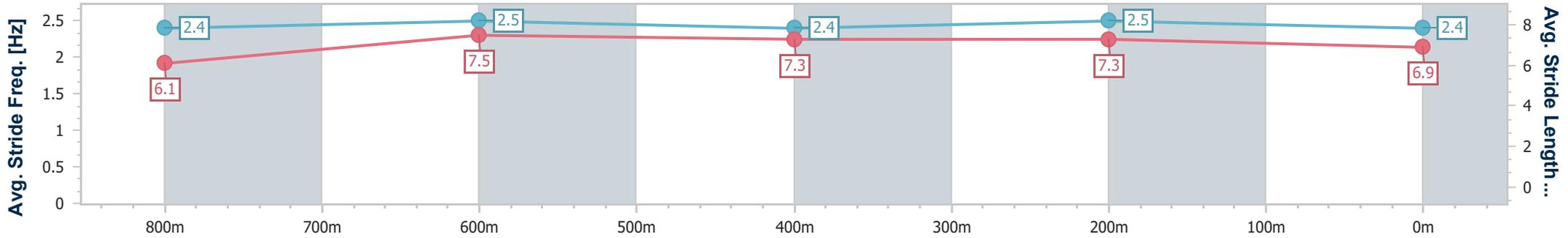
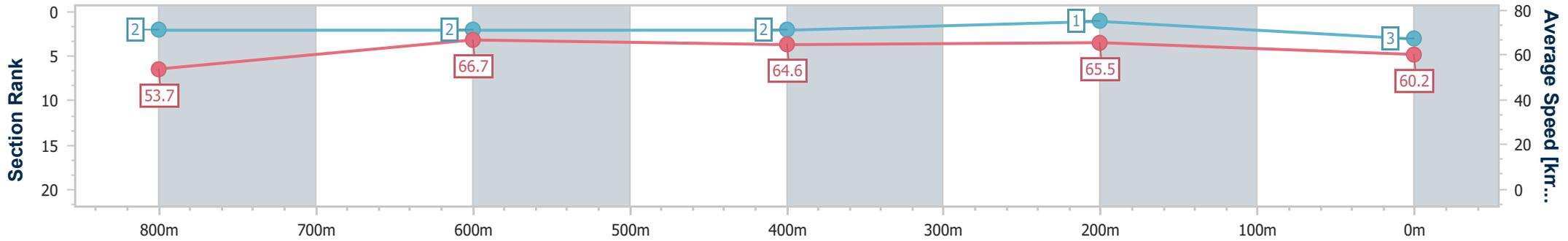
Sunshine Coast QLD Professional  
Race 1: WALSH CONSULTING ENGINEERS Maiden Handicap - 1000m



27 September 2024 - 18:00

Track Rating: Soft 5, Weather: Overcast, Rail Position: +2m Entire

Section	Overall	800m	600m	400m	200m
Section Times	0:58.51 [3] (0:13.40)	0:45.11 [2] (0:10.89)	0:34.22 [2] (0:11.28)	0:22.94 [2] (0:10.99)	0:11.95 [1] (0:11.95)
Average Speed [km/h]	53.7	66.7	64.6	65.5	60.2
Top Speed [km/h]	68.0	68.0	65.7	66.2	63.3
Avg. Dist. to Rail [m]	5.6	3.0	2.0	4.1	5.4
Avg. Stride Freq. [Hz]	2.4	2.5	2.4	2.5	2.4
Avg. Stride Length [m]	6.1	7.5	7.3	7.3	6.9



- [ ] Ranking at each section and finish
- .-.- No data available at this section
- NA No data available



Horse/Jockey Name	Bit Of Grunt
Final Rank	4
Fastest Section Time (Section)	0:10.90 (800m)
Top Speed [km/h] (Section)	68.2 (800m)
Race State	Finished



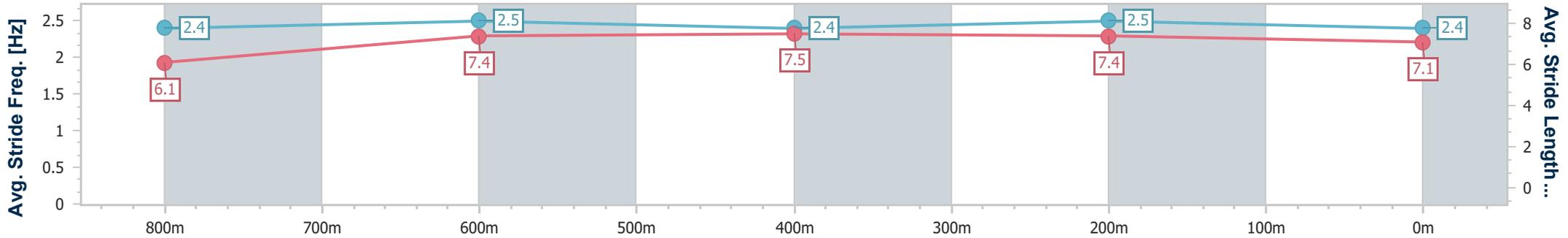
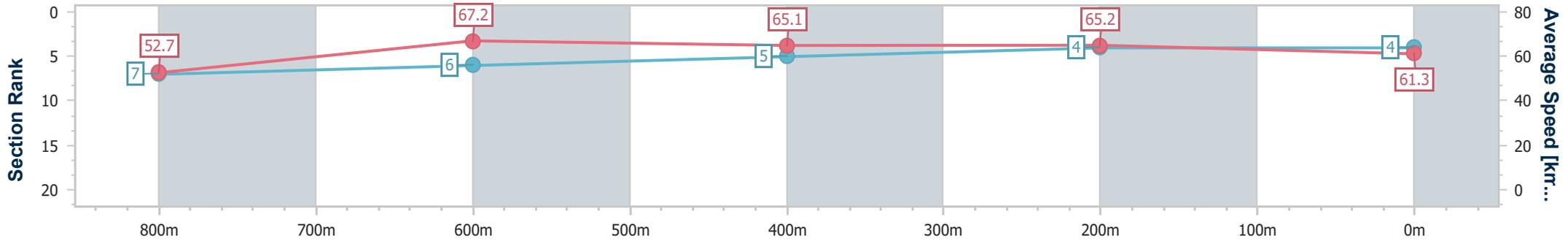
Sunshine Coast QLD Professional  
Race 1: WALSH CONSULTING ENGINEERS Maiden Handicap - 1000m



27 September 2024 - 18:00

Track Rating: Soft 5, Weather: Overcast, Rail Position: +2m Entire

Section	Overall	800m	600m	400m	200m
Section Times	0:58.64 [4] (0:13.64)	0:45.00 [7] (0:10.90)	0:34.10 [6] (0:11.27)	0:22.83 [5] (0:11.08)	0:11.75 [4] (0:11.75)
Average Speed [km/h]	52.7	67.2	65.1	65.2	61.3
Top Speed [km/h]	68.2	68.2	66.1	66.2	64.0
Avg. Dist. to Rail [m]	9.4	5.2	3.3	6.2	7.4
Avg. Stride Freq. [Hz]	2.4	2.5	2.4	2.5	2.4
Avg. Stride Length [m]	6.1	7.4	7.5	7.4	7.1



- [ ] Ranking at each section and finish
- .-.- No data available at this section
- NA No data available



Horse/Jockey Name	Kendyacatchme
Final Rank	5
Fastest Section Time (Section)	0:10.97 (800m)
Top Speed [km/h] (Section)	68.1 (Overall)
Race State	Finished



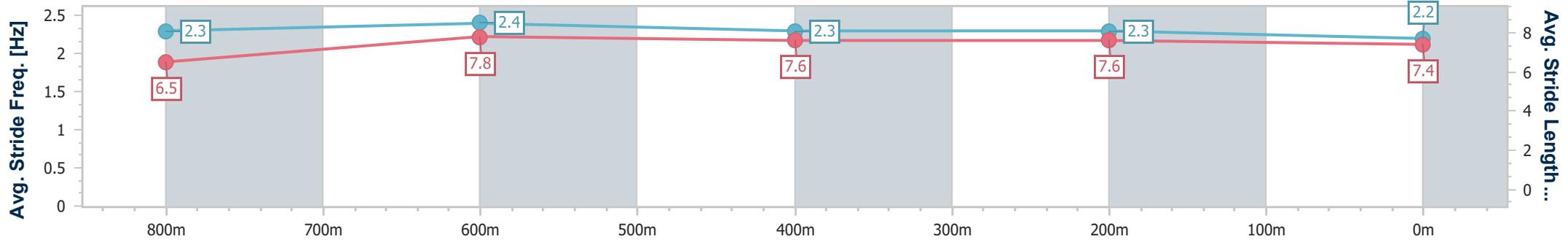
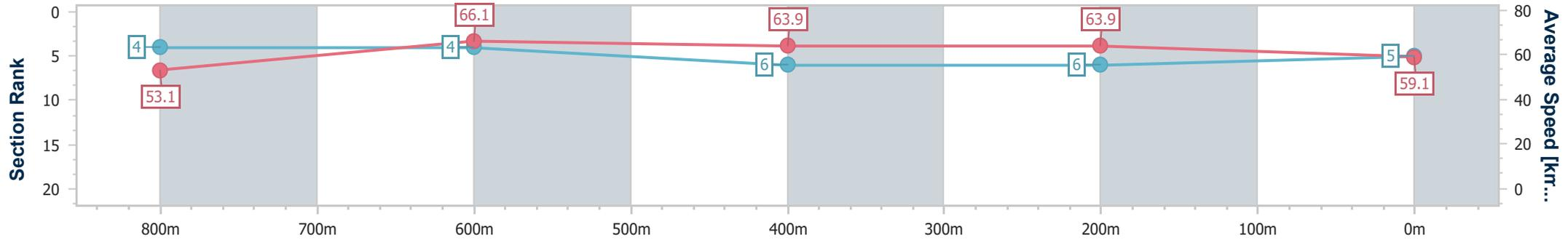
Sunshine Coast QLD Professional  
Race 1: WALSH CONSULTING ENGINEERS Maiden Handicap - 1000m



27 September 2024 - 18:00

Track Rating: Soft 5, Weather: Overcast, Rail Position: +2m Entire

Section	Overall	800m	600m	400m	200m
Section Times	0:59.30 [5] (0:13.55)	0:45.75 [4] (0:10.97)	0:34.78 [4] (0:11.32)	0:23.46 [6] (0:11.28)	0:12.18 [6] (0:12.18)
Average Speed [km/h]	53.1	66.1	63.9	63.9	59.1
Top Speed [km/h]	68.1	68.1	64.9	65.1	61.8
Avg. Dist. to Rail [m]	2.2	2.1	1.4	3.6	5.7
Avg. Stride Freq. [Hz]	2.3	2.4	2.3	2.3	2.2
Avg. Stride Length [m]	6.5	7.8	7.6	7.6	7.4



- [ ] Ranking at each section and finish
- .-.- No data available at this section
- NA No data available



Horse/Jockey Name	Steller Eagle
Final Rank	6
Fastest Section Time (Section)	0:10.84 (800m)
Top Speed [km/h] (Section)	68.1 (Overall)
Race State	Finished



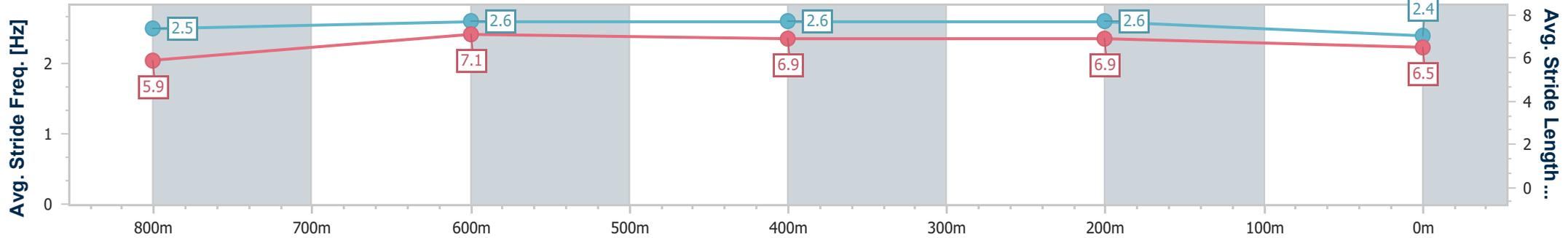
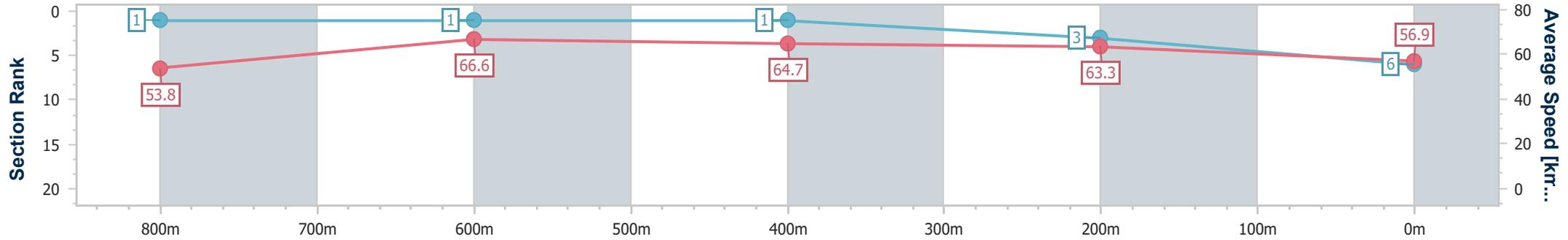
Sunshine Coast QLD Professional  
Race 1: WALSH CONSULTING ENGINEERS Maiden Handicap - 1000m



27 September 2024 - 18:00

Track Rating: Soft 5, Weather: Overcast, Rail Position: +2m Entire

Section	Overall	800m	600m	400m	200m
Section Times	0:59.53 [6] (0:13.37)	0:46.16 [1] (0:10.84)	0:35.32 [1] (0:11.29)	0:24.03 [1] (0:11.36)	0:12.67 [3] (0:12.67)
Average Speed [km/h]	53.8	66.6	64.7	63.3	56.9
Top Speed [km/h]	68.1	68.1	65.4	64.9	60.5
Avg. Dist. to Rail [m]	3.8	2.0	2.0	4.6	3.8
Avg. Stride Freq. [Hz]	2.5	2.6	2.6	2.6	2.4
Avg. Stride Length [m]	5.9	7.1	6.9	6.9	6.5



- [ ] Ranking at each section and finish
- .-.- No data available at this section
- NA No data available



Horse/Jockey Name	Rockrata
Final Rank	7
Fastest Section Time (Section)	0:11.02 (800m)
Top Speed [km/h] (Section)	68.7 (Overall)
Race State	Finished



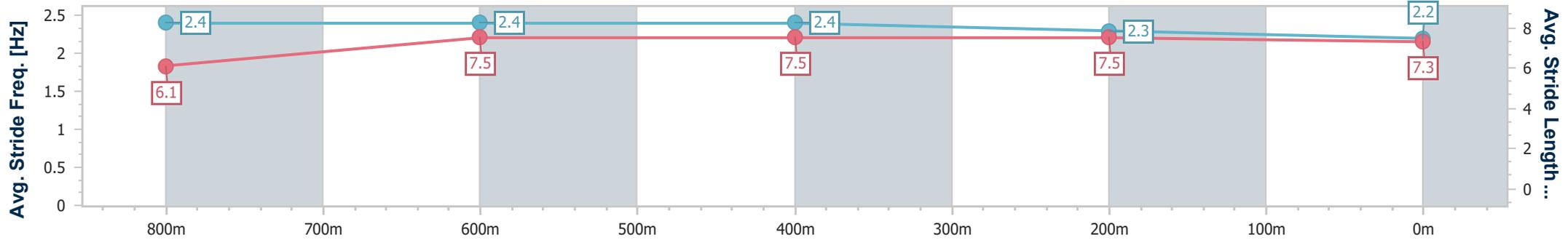
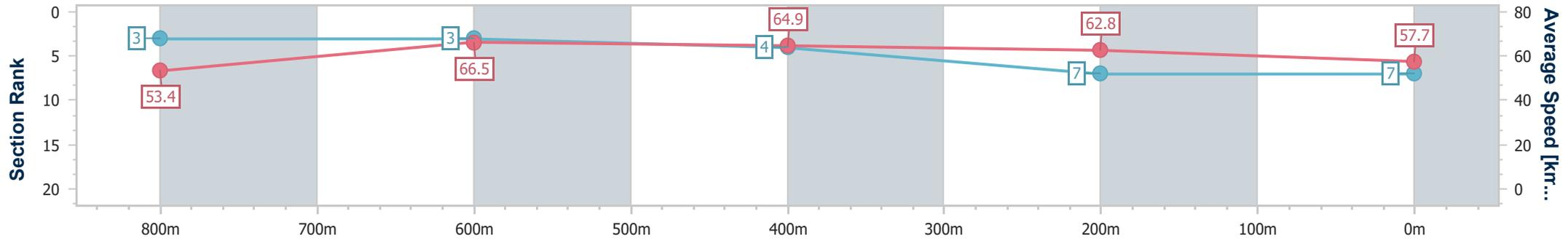
Sunshine Coast QLD Professional  
Race 1: WALSH CONSULTING ENGINEERS Maiden Handicap - 1000m



27 September 2024 - 18:00

Track Rating: Soft 5, Weather: Overcast, Rail Position: +2m Entire

Section	Overall	800m	600m	400m	200m
Section Times	0:59.73 [7] (0:13.42)	0:46.31 [3] (0:11.02)	0:35.29 [3] (0:11.33)	0:23.96 [4] (0:11.43)	0:12.53 [7] (0:12.53)
Average Speed [km/h]	53.4	66.5	64.9	62.8	57.7
Top Speed [km/h]	68.7	68.6	66.1	64.7	60.6
Avg. Dist. to Rail [m]	7.8	4.4	3.6	6.4	6.4
Avg. Stride Freq. [Hz]	2.4	2.4	2.4	2.3	2.2
Avg. Stride Length [m]	6.1	7.5	7.5	7.5	7.3



- [ ] Ranking at each section and finish
- .-.- No data available at this section
- NA No data available



Horse/Jockey Name	Khant Quit
Final Rank	8
Fastest Section Time (Section)	0:11.13 (800m)
Top Speed [km/h] (Section)	67.4 (800m)
Race State	Finished



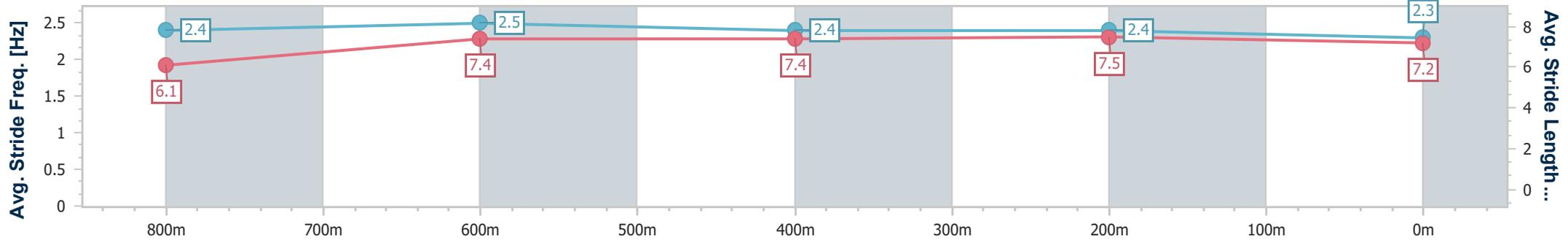
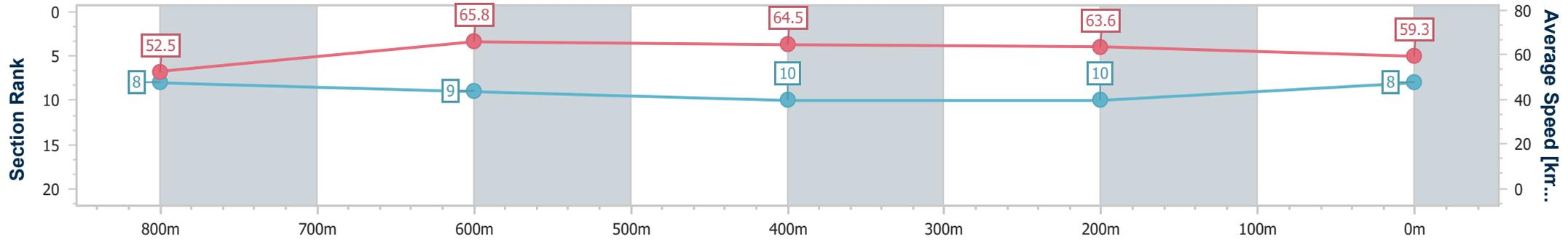
Sunshine Coast QLD Professional  
Race 1: WALSH CONSULTING ENGINEERS Maiden Handicap - 1000m



27 September 2024 - 18:00

Track Rating: Soft 5, Weather: Overcast, Rail Position: +2m Entire

Section	Overall	800m	600m	400m	200m
Section Times	0:59.81 [8] (0:13.76)	0:46.05 [8] (0:11.13)	0:34.92 [9] (0:11.48)	0:23.44 [10] (0:11.32)	0:12.12 [10] (0:12.12)
Average Speed [km/h]	52.5	65.8	64.5	63.6	59.3
Top Speed [km/h]	66.7	67.4	65.2	65.1	62.3
Avg. Dist. to Rail [m]	9.7	5.7	4.6	7.7	8.3
Avg. Stride Freq. [Hz]	2.4	2.5	2.4	2.4	2.3
Avg. Stride Length [m]	6.1	7.4	7.4	7.5	7.2



- [ ] Ranking at each section and finish
- .-.- No data available at this section
- NA No data available



Horse/Jockey Name	Zena Rose
Final Rank	9
Fastest Section Time (Section)	0:10.97 (800m)
Top Speed [km/h] (Section)	66.4 (800m)
Race State	Finished



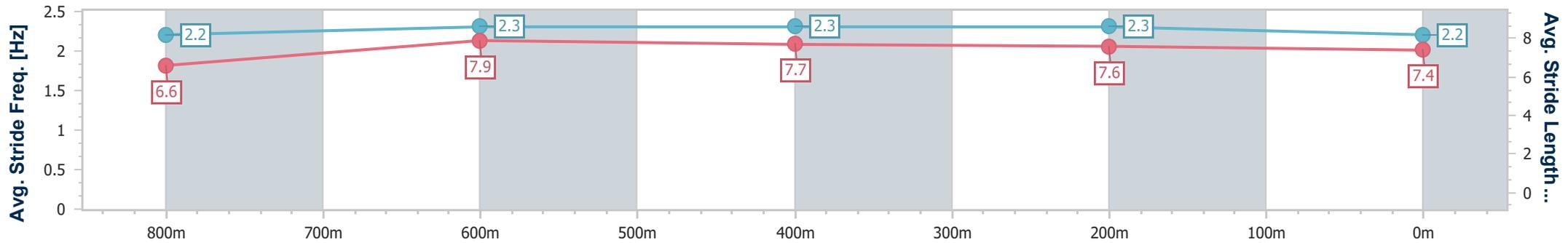
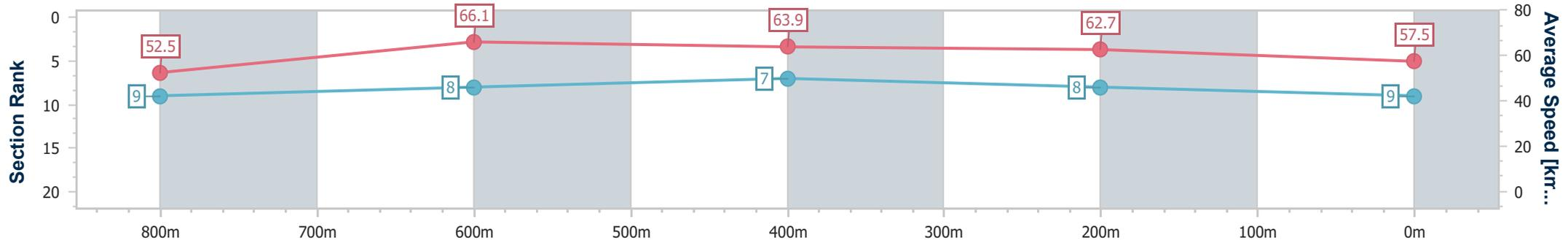
Sunshine Coast QLD Professional  
Race 1: WALSH CONSULTING ENGINEERS Maiden Handicap - 1000m



27 September 2024 - 18:00

Track Rating: Soft 5, Weather: Overcast, Rail Position: +2m Entire

Section	Overall	800m	600m	400m	200m
Section Times	1:00.00 [9] (0:13.76)	0:46.24 [9] (0:10.97)	0:35.27 [8] (0:11.26)	0:24.01 [7] (0:11.51)	0:12.50 [8] (0:12.50)
Average Speed [km/h]	52.5	66.1	63.9	62.7	57.5
Top Speed [km/h]	66.3	66.4	65.1	64.0	60.3
Avg. Dist. to Rail [m]	5.3	2.5	0.6	4.2	5.1
Avg. Stride Freq. [Hz]	2.2	2.3	2.3	2.3	2.2
Avg. Stride Length [m]	6.6	7.9	7.7	7.6	7.4



- [ ] Ranking at each section and finish
- .-.- No data available at this section
- NA No data available



Horse/Jockey Name	Llewellyn Bay
Final Rank	10
Fastest Section Time (Section)	0:11.01 (800m)
Top Speed [km/h] (Section)	67.7 (800m)
Race State	Finished



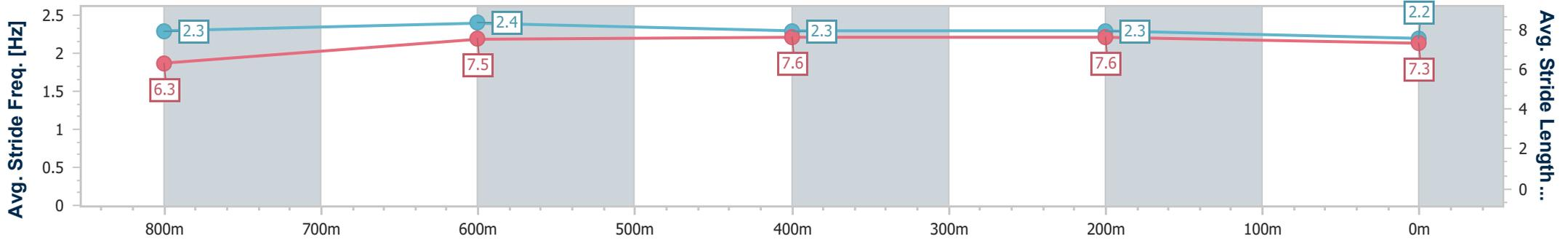
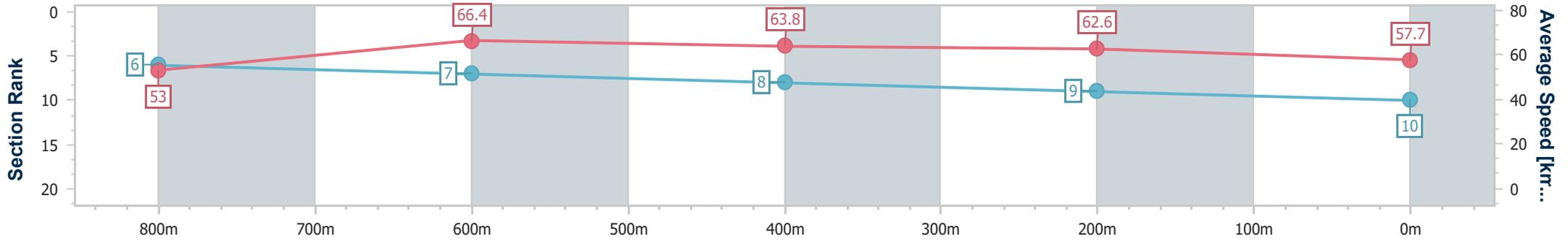
Sunshine Coast QLD Professional  
Race 1: WALSH CONSULTING ENGINEERS Maiden Handicap - 1000m



27 September 2024 - 18:00

Track Rating: Soft 5, Weather: Overcast, Rail Position: +2m Entire

Section	Overall	800m	600m	400m	200m
Section Times	1:00.12 [10] (0:13.62)	0:46.50 [6] (0:11.01)	0:35.49 [7] (0:11.46)	0:24.03 [8] (0:11.56)	0:12.47 [9] (0:12.47)
Average Speed [km/h]	53.0	66.4	63.8	62.6	57.7
Top Speed [km/h]	67.5	67.7	64.5	63.4	60.7
Avg. Dist. to Rail [m]	6.9	4.8	3.0	6.1	7.1
Avg. Stride Freq. [Hz]	2.3	2.4	2.3	2.3	2.2
Avg. Stride Length [m]	6.3	7.5	7.6	7.6	7.3



- [ ] Ranking at each section and finish
- .-.- No data available at this section
- NA No data available