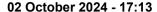


Race 6: Ladbrokes Odds Surge BM68 Handicap - 1400m





Track Rating: Good 4, Weather: Fine, Rail Position: +9m Entire

Rale	Sectio Field T						Overall 1:24.17 (0:13.76)	1200m 1:10.41 (0:11.13)	1000m 0:59.28 (0:11.68)	800m 0:47.60 (0:12.00)	600m 0:35.60 (0:11.95)	400m 0:23.65 (0:11.50)	Last 600m 0:35.60	
Ryan Maloney	Rank	TAB	Horse/Jockey	Barrier										
2 1 GRIPPING Jasper Franklin Jasper Jaspe	1	13	ZAKIYYA	2	65.6	0:11.21	1:24.17 [1]	1:10.15 [6]	0:58.94 [6]	0:47.17 [6]	0:35.16 [6]	0:23.42 [4]	0:35.16	
Jasper Franklin 400m 400m (0:14.61) (0:11.54) (0:11.89) (0:11.89) (0:11.44) (0:11.31)			Ryan Maloney		1200m	1200m	(0:14.02)	(0:11.21)	(0:11.77)	(0:12.01)	(0:11.74)	(0:11.27)		
3 8 STRIKING PLAINS	2	1	GRIPPING	8	64.7	0:11.31	1:24.38 [2]	1:09.77 [9]	0:58.23 [9]	0:46.72 [9]	0:34.83 [9]	0:23.39 [7]	0:34.83	-10
Cody Collis 1000m 400m (0:14.06) (0:11.47) (0:11.69) (0:11.89) (0:11.89) (0:11.34) 4 7 POSEIDON RULER 5 64.3 0:11.41 1:24.40 [4] 1:10.01 [8] 0:58.60 [8] 0:47.06 [8] 0:35.27 [7] 0:23.32 [9] 0:35.27 -6 Tahlia Fenlon 1000m 1200m (0:14.39) (0:11.41) (0:11.54) (0:11.59) (0:11.95) (0:11.49) 5 10 DROP THE MIC 1 65.8 0:11.22 1:24.40 [5] 1:10.54 [4] 0:59.32 [4] 0:47.51 [4] 0:35.58 [4] 0:23.64 [5] 0:35.58 -10			Jasper Franklin		400m	400m	(0:14.61)	(0:11.54)	(0:11.51)	(0:11.89)	(0:11.44)	(0:11.31)		
4 7 POSEIDON RULER 5 64.3 0:11.41 1:24.40 [4] 1:10.01 [8] 0:58.60 [8] 0:47.06 [8] 0:35.27 [7] 0:23.32 [9] 0:35.27 -6 Tahlia Fenlon 1000m 1200m (0:14.39) (0:11.41) (0:11.54) (0:11.79) (0:11.95) (0:11.49) 5 10 DROP THE MIC 1 65.8 0:11.22 1:24.40 [5] 1:10.54 [4] 0:59.32 [4] 0:47.51 [4] 0:35.58 [4] 0:23.64 [5] 0:35.58 -10 Samantha Collett 1200m 1200m (0:13.86) (0:11.22) (0:11.81) (0:11.93) (0:11.93) (0:11.93) (0:11.53) 6 11 LOVEWILLCOMELATER 9 65.6 0:11.13 1:24.49 [6] 1:10.73 [1] 0:59.60 [1] 0:47.92 [1] 0:35.92 [1] 0:23.97 [1] 0:35.92 -9 Angela Jones 1200m 1200m (0:13.76) (0:11.13) (0:11.68) (0:12.00) (0:11.95) (0:11.54) 7 15 MAGIC ISLAND 3 65.5 0:11.22 1:24.57 [7] 1:10.64 [5] 0:59.42 [5] 0:47.78 [3] 0:35.67 [5] 0:23.61 [6] 0:35.67 -7 Mark Du Plessis 1200m 1200m (0:13.93) (0:11.22) (0:11.64) (0:12.11) (0:12.06) (0:11.43) 8 12 SUNLORD 11 66.1 0:11.15 1:24.67 [8] 1:10.87 [3] 0:59.72 [2] 0:48.02 [2] 0:35.96 [2] 0:24.06 [2] 0:35.96 -6 James Orman 1200m 1200m (0:13.80) (0:11.15) (0:11.70) (0:12.06) (0:11.90) (0:11.57) 9 14 CAVAUP 10 65.9 0:11.25 1:25.13 [9] 1:11.35 [2] 1:00.10 [3] 0:48.19 [5] 0:36.38 [3] 0:24.45 [3] 0:36.38 +0	3	8	STRIKING PLAINS	4	64.7	0:11.34	1:24.39 [3]	1:10.33 [7]	0:58.86 [7]	0:47.17 [7]	0:35.21 [8]	0:23.32 [8]	0:35.21	-5
Tahlia Fenlon 1000m 1200m (0:14.39) (0:11.41) (0:11.54) (0:11.79) (0:11.95) (0:11.49) 5 10 DROP THE MIC 1 65.8 0:11.22 1:24.40 [5] 1:10.54 [4] 0:59.32 [4] 0:47.51 [4] 0:35.58 [4] 0:23.64 [5] 0:35.58 -10 Samantha Collett 1200m 1200m (0:13.86) (0:11.22) (0:11.81) (0:11.93) (0:11.94) (0:11.53) 6 11 LOVEWILLCOMELATER 9 65.6 0:11.13 1:24.49 [6] 1:10.73 [1] 0:59.60 [1] 0:47.92 [1] 0:35.92 [1] 0:23.97 [1] 0:35.92 -9 Angela Jones 1200m 1200m (0:13.76) (0:11.13) (0:11.68) (0:12.00) (0:11.95) (0:11.54) 7 15 MAGIC ISLAND 3 65.5 0:11.22 1:24.57 [7] 1:10.64 [5] 0:59.42 [5] 0:47.78 [3] 0:35.67 [5] 0:23.61 [6] 0:35.67 -7 Mark Du Plessis 1200m 1200m (0:13.93) (0:11.22) (0:11.64) (0:12.11) (0:12.06) (0:11.43) 8 12 SUNLORD 11 66.1 0:11.15 1:24.67 [8] 1:10.87 [3] 0:59.72 [2] 0:48.02 [2] 0:35.96 [2] 0:24.06 [2] 0:35.96 [-6] James Orman 1200m 1200m (0:13.80) (0:11.35) (0:11.70) (0:12.06) (0:11.90) (0:11.57) 9 14 CAVAUP 10 65.9 0:11.25 1:25.13 [9] 1:11.35 [2] 1:00.10 [3] 0:48.19 [5] 0:36.38 [3] 0:24.45 [3] 0:36.38 +0			Cody Collis		1000m	400m	(0:14.06)	(0:11.47)	(0:11.69)	(0:11.96)	(0:11.89)	(0:11.34)		
5 10 DROP THE MIC 1 65.8 0:11.22 1:24.40 [5] 1:10.54 [4] 0:59.32 [4] 0:47.51 [4] 0:35.58 [4] 0:23.64 [5] 0:35.58 -10 Samantha Collett 1200m 1200m (0:13.86) (0:11.22) (0:11.81) (0:11.93) (0:11.94) (0:11.53) 6 11 LOVEWILLCOMELATER 9 65.6 0:11.13 1:24.49 [6] 1:10.73 [1] 0:59.60 [1] 0:47.92 [1] 0:35.96 [1] 0:11.54 0:11.54 0:11.64 0:11.09 0:47.78 [3] 0:35.67 [5] 0:47.78 [3] 0:47.78 [3] 0:35.97 [5]	4	7	POSEIDON RULER	5	64.3	0:11.41	1:24.40 [4]	1:10.01 [8]	0:58.60 [8]	0:47.06 [8]	0:35.27 [7]	0:23.32 [9]	0:35.27	-6
Samantha Collett 1200m 1200m (0:13.86) (0:11.22) (0:11.81) (0:11.93) (0:11.94) (0:11.53) 6 11 LOVEWILLCOMELATER 9 65.6 0:11.13 1:24.49 [6] 1:10.73 [1] 0:59.60 [1] 0:47.92 [1] 0:35.92 [1] 0:23.97 [1] 0:35.92 -9 Angela Jones 1200m 1200m (0:13.76) (0:11.13) (0:11.68) (0:12.00) (0:11.95) (0:11.54) 7 15 MAGIC ISLAND 3 65.5 0:11.22 1:24.57 [7] 1:10.64 [5] 0:59.42 [5] 0:47.78 [3] 0:35.67 [5] 0:23.61 [6] 0:35.67 -7 Mark Du Plessis 1200m 1200m (0:13.93) (0:11.22) (0:11.64) (0:12.11) (0:12.06) (0:11.43) 8 12 SUNLORD 11 66.1 0:11.15 1:24.67 [8] 1:10.87 [3] 0:59.72 [2] 0:48.02 [2] 0:35.96 [2] 0:24.06 [2] 0:35.96 -6 James Orman 1200m 1200m (0:13.80) (0:11.15) (0:11.70) (0:12.06) (0:11.90) (0:11.57) 9 14 CAVAUP 10 65.9 0:11.25 1:25.13 [9] 1:11.35 [2] 1:00.10 [3] 0:48.19 [5] 0:36.38 [3] 0:24.45 [3] 0:36.38 +0			Tahlia Fenlon		1000m	1200m	(0:14.39)	(0:11.41)	(0:11.54)	(0:11.79)	(0:11.95)	(0:11.49)		
6 11 LOVEWILLCOMELATER 9 65.6 0:11.13 1:24.49 [6] 1:10.73 [1] 0:59.60 [1] 0:47.92 [1] 0:35.92 [1] 0:23.97 [1] 0:35.92 -9 Angela Jones 1200m 1200m (0:13.76) (0:11.13) (0:11.68) (0:12.00) (0:11.95) (0:11.54) 7 15 MAGIC ISLAND 3 65.5 0:11.22 1:24.57 [7] 1:10.64 [5] 0:59.42 [5] 0:47.78 [3] 0:35.67 [5] 0:23.61 [6] 0:35.67 -7 Mark Du Plessis 1200m 1200m (0:13.93) (0:11.22) (0:11.64) (0:12.11) (0:12.06) (0:11.43) 8 12 SUNLORD 11 66.1 0:11.15 1:24.67 [8] 1:10.87 [3] 0:59.72 [2] 0:48.02 [2] 0:35.96 [2] 0:24.06 [2] 0:35.96 -6 James Orman 1200m 1200m (0:13.80) (0:11.15) (0:11.70) (0:12.06) (0:11.90) (0:11.57) 9 14 CAVAUP 10 65.9 0:11.25 1:25.13 [9] 1:11.35 [2] 1:00.10 [3] 0:48.19 [5] 0:36.38 [3] 0:24.45 [3] 0:36.38 +0	5	10	DROP THE MIC	1	65.8	0:11.22	1:24.40 [5]	1:10.54 [4]	0:59.32 [4]	0:47.51 [4]	0:35.58 [4]	0:23.64 [5]	0:35.58	-10
Angela Jones 1200m 1200m (0:13.76) (0:11.13) (0:11.68) (0:12.00) (0:11.95) (0:11.54) 7 15 MAGIC ISLAND 3 65.5 0:11.22 1:24.57 [7] 1:10.64 [5] 0:59.42 [5] 0:47.78 [3] 0:35.67 [5] 0:23.61 [6] 0:35.67 -7 Mark Du Plessis 1200m 1200m (0:13.93) (0:11.22) (0:11.64) (0:12.11) (0:12.06) (0:11.43) 8 12 SUNLORD 11 66.1 0:11.15 1:24.67 [8] 1:10.87 [3] 0:59.72 [2] 0:48.02 [2] 0:35.96 [2] 0:24.06 [2] 0:35.96 -6 James Orman 1200m 1200m (0:13.80) (0:11.15) (0:11.70) (0:12.06) (0:11.90) (0:11.57) 9 14 CAVAUP 10 65.9 0:11.25 1:25.13 [9] 1:11.35 [2] 1:00.10 [3] 0:48.19 [5] 0:36.38 [3] 0:24.45 [3] 0:36.38 +0			Samantha Collett		1200m	1200m	(0:13.86)	(0:11.22)	(0:11.81)	(0:11.93)	(0:11.94)	(0:11.53)		
7 15 MAGIC ISLAND 3 65.5 0:11.22 1:24.57 [7] 1:10.64 [5] 0:59.42 [5] 0:47.78 [3] 0:35.67 [5] 0:23.61 [6] 0:35.67 -7 Mark Du Plessis 1200m 1200m (0:13.93) (0:11.22) (0:11.64) (0:12.11) (0:12.06) (0:11.43) 8 12 SUNLORD 11 66.1 0:11.15 1:24.67 [8] 1:10.87 [3] 0:59.72 [2] 0:48.02 [2] 0:35.96 [2] 0:24.06 [2] 0:35.96 -6 James Orman 1200m 1200m (0:13.80) (0:11.15) (0:11.70) (0:12.06) (0:11.90) (0:11.57) 9 14 CAVAUP 10 65.9 0:11.25 1:25.13 [9] 1:11.35 [2] 1:00.10 [3] 0:48.19 [5] 0:36.38 [3] 0:24.45 [3] 0:36.38 +0	6	11	LOVEWILLCOMELATER	9	65.6	0:11.13	1:24.49 [6]	1:10.73 [1]	0:59.60 [1]	0:47.92 [1]	0:35.92 [1]	0:23.97 [1]	0:35.92	-9
Mark Du Plessis 1200m 1200m (0:13.93) (0:11.22) (0:11.64) (0:12.11) (0:12.06) (0:11.43) 8 12 SUNLORD James Orman 11 66.1 0:11.15 1:24.67 [8] 1:10.87 [3] 0:59.72 [2] 0:48.02 [2] 0:35.96 [2] 0:24.06 [2] 0:24.06 [2] 0:35.96 [2] 0:35.96 [2] 0:24.06 [2] 0:35.96 [2			Angela Jones		1200m	1200m	(0:13.76)	(0:11.13)	(0:11.68)	(0:12.00)	(0:11.95)	(0:11.54)		
8 12 SUNLORD 11 66.1 0:11.15 1:24.67 [8] 1:10.87 [3] 0:59.72 [2] 0:48.02 [2] 0:35.96 [2] 0:24.06 [2] 0:35.96 [2] 0	7	15	MAGIC ISLAND	3	65.5	0:11.22	1:24.57 [7]	1:10.64 [5]	0:59.42 [5]	0:47.78 [3]	0:35.67 [5]	0:23.61 [6]	0:35.67	-7
James Orman 1200m 1200m (0:13.80) (0:11.70) (0:12.06) (0:11.90) (0:11.57) 9 14 CAVAUP 10 65.9 0:11.25 1:25.13 [9] 1:11.35 [2] 1:00.10 [3] 0:48.19 [5] 0:36.38 [3] 0:24.45 [3] 0:36.38 +0			Mark Du Plessis		1200m	1200m	(0:13.93)	(0:11.22)	(0:11.64)	(0:12.11)	(0:12.06)	(0:11.43)		
9 14 CAVAUP 10 65.9 0:11.25 1:25.13 [9] 1:11.35 [2] 1:00.10 [3] 0:48.19 [5] 0:36.38 [3] 0:24.45 [3] 0:36.38 +0	8	12	SUNLORD	11	66.1	0:11.15	1:24.67 [8]	1:10.87 [3]	0:59.72 [2]	0:48.02 [2]	0:35.96 [2]	0:24.06 [2]	0:35.96	-6
ontheir in the state of the sta			James Orman		1200m	1200m	(0:13.80)	(0:11.15)	(0:11.70)	(0:12.06)	(0:11.90)	(0:11.57)		
Andrew Mallyon 1200m 1200m (0:13.78) (0:11.25) (0:11.91) (0:11.81) (0:11.93) (0:11.62)	9	14	CAVAUP	10	65.9	0:11.25	1:25.13 [9]	1:11.35 [2]	1:00.10 [3]	0:48.19 [5]	0:36.38 [3]	0:24.45 [3]	0:36.38	+0
			Andrew Mallyon		1200m	1200m	(0:13.78)	(0:11.25)	(0:11.91)	(0:11.81)	(0:11.93)	(0:11.62)		

Scratched: Cool Encounter (#5), Mr Wandji (#3), Jovita (#6), Tambourine Man (#9), Starzam (#2), Texas (#4)

Report Created: Wed 2 October 2024 17:28 GMT+1 (Note: Timing is based on position data)

[] Ranking at each section and finish .:-..- No data available at this section

No data available

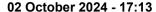
NA

SCN Saddle cloth number
DNF Did not finish
DNT Did not track





Race 6: Ladbrokes Odds Surge BM68 Handicap - 1400m





Track Rating: Good 4, Weather: Fine, Rail Position: +9m Entire

 Section
 200m
 Last 600m

 Field Times
 0:12.15 (0:12.15)
 0:35.60

						,			
Rank	TAB	Horse/Jockey	Barrier	Top Speed [km/h]	Fastest Section		Margin		Distance Travelled [m]
1	13	ZAKIYYA	2	65.6	0:11.21	0:12.15 [1]	1:24.17	0:35.16	
		Ryan Maloney		1200m	1200m	(0:12.15)			
2	1	GRIPPING	8	64.7	0:11.31	0:12.08 [5]	1.2L	0:34.83	-10
		Jasper Franklin		400m	400m	(0:12.08)			
3	8	STRIKING PLAINS	4	64.7	0:11.34	0:11.98 [8]	1.27L	0:35.21	-5
		Cody Collis		1000m	400m	(0:11.98)			
4	7	POSEIDON RULER	5	64.3	0:11.41	0:11.83 [9]	1.3L	0:35.27	-6
		Tahlia Fenlon		1000m	1200m	(0:11.83)			
5	10	DROP THE MIC	1	65.8	0:11.22	0:12.11 [4]	1.32L	0:35.58	-10
		Samantha Collett		1200m	1200m	(0:12.11)			
6	11	LOVEWILLCOMELATER	9	65.6	0:11.13	0:12.43 [2]	1.83L	0:35.92	-9
		Angela Jones		1200m	1200m	(0:12.43)			
7	15	MAGIC ISLAND	3	65.5	0:11.22	0:12.18 [7]	2.32L	0:35.67	-7
		Mark Du Plessis		1200m	1200m	(0:12.18)			
8	12	SUNLORD	11	66.1	0:11.15	0:12.49 [3]	2.92L	0:35.96	-6
		James Orman		1200m	1200m	(0:12.49)			
9	14	CAVAUP	10	65.9	0:11.25	0:12.83 [6]	5.59L	0:36.38	+0
		Andrew Mallyon		1200m	1200m	(0:12.83)			

Scratched: Cool Encounter (#5), Mr Wandji (#3), Jovita (#6), Tambourine Man (#9), Starzam (#2), Texas (#4)

Report Created: Wed 2 October 2024 17:28 GMT+1 (Note: Timing is based on position data)

[] Ranking at each section and finish

NA

No data available at this section No data available SCN Saddle cloth number
DNF Did not finish
DNT Did not track





Horse/Jockey Name	Zakiyya
Final Rank	1
Fastest Section Time (Section)	0:11.21 (1200m)
Top Speed [km/h] (Section)	65.6 (1200m)
Race State	Finished



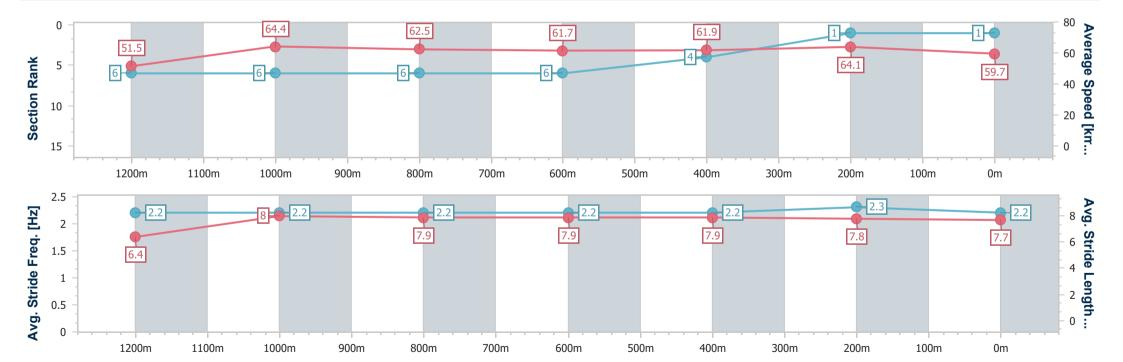
Race 6: Ladbrokes Odds Surge BM68 Handicap - 1400m



02 October 2024 - 17:13

Track Rating: Good 4, Weather: Fine, Rail Position: +9m Entire

Section	Overall	1200m	1000m	800m	600m	400m	200m
Section Times	1:24.17 [1] (0:14.02)	1:10.15 [6] (0:11.21)	0:58.94 [6] (0:11.77)	0:47.17 [6] (0:12.01)	0:35.16 [6] (0:11.74)	0:23.42 [4] (0:11.27)	0:12.15 [1] (0:12.15)
Average Speed [km/h]	51.5	64.4	62.5	61.7	61.9	64.1	59.7
Top Speed [km/h]	64.6	65.6	64.7	62.3	64.6	65.1	61.5
Avg. Dist. to Rail [m]	2.2	2.1	5.2	5.3	2.9	5.0	5.1
Avg. Stride Freq. [Hz]	2.2	2.2	2.2	2.2	2.2	2.3	2.2
Avg. Stride Length [m]	6.4	8.0	7.9	7.9	7.9	7.8	7.7



Report Created: Wed 2 October 2024 17:28 GMT+10

[] Ranking at each section and finish

-:--- No data available at this section

NA No data available



Page 3/11



Horse/Jockey Name	Gripping
•	-
Final Rank	2
Fastest Section Time (Section)	0:11.31 (400m)
Top Speed [km/h] (Section)	64.7 (400m)
Race State	Finished



Race 6: Ladbrokes Odds Surge BM68 Handicap - 1400m

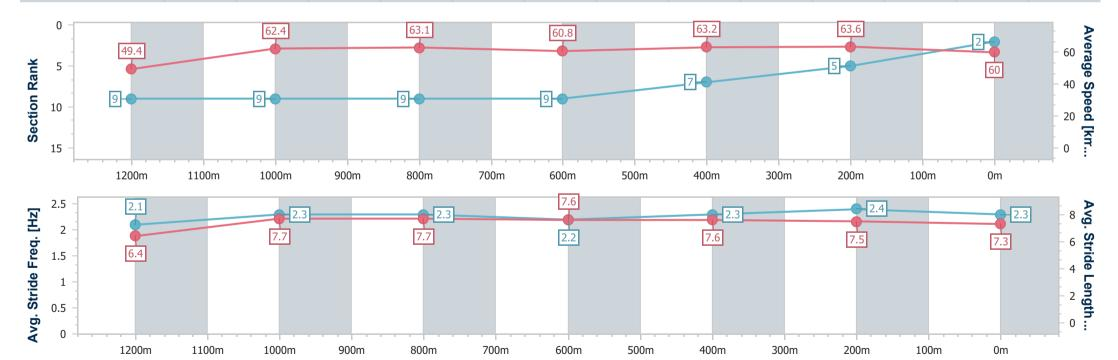


02 October 2024 - 17:13

Track Rating: Good 4, Weather: Fine, Rail Position: +9m Entire



Section	Overall	1200m	1000m	800m	600m	400m	200m
Section Times	1:24.38 [2] (0:14.61)	1:09.77 [9] (0:11.54)	0:58.23 [9] (0:11.51)	0:46.72 [9] (0:11.89)	0:34.83 [9] (0:11.44)	0:23.39 [7] (0:11.31)	0:12.08 [5] (0:12.08)
Average Speed [km/h]	49.4	62.4	63.1	60.8	63.2	63.6	60.0
Top Speed [km/h]	61.7	63.8	64.7	62.6	64.7	64.7	62.2
Avg. Dist. to Rail [m]	6.2	2.4	1.5	1.0	0.5	3.5	4.9
Avg. Stride Freq. [Hz]	2.1	2.3	2.3	2.2	2.3	2.4	2.3
Avg. Stride Length [m]	6.4	7.7	7.7	7.6	7.6	7.5	7.3



Report Created: Wed 2 October 2024 17:28 GMT+10

[] Ranking at each section and finish

-:--- No data available at this section

NA No data available



Page 4/11



Horse/Jockey Name	Striking Plains
Final Rank	3
Fastest Section Time (Section)	0:11.34 (400m)
Top Speed [km/h] (Section)	64.7 (1000m)
Race State	Finished



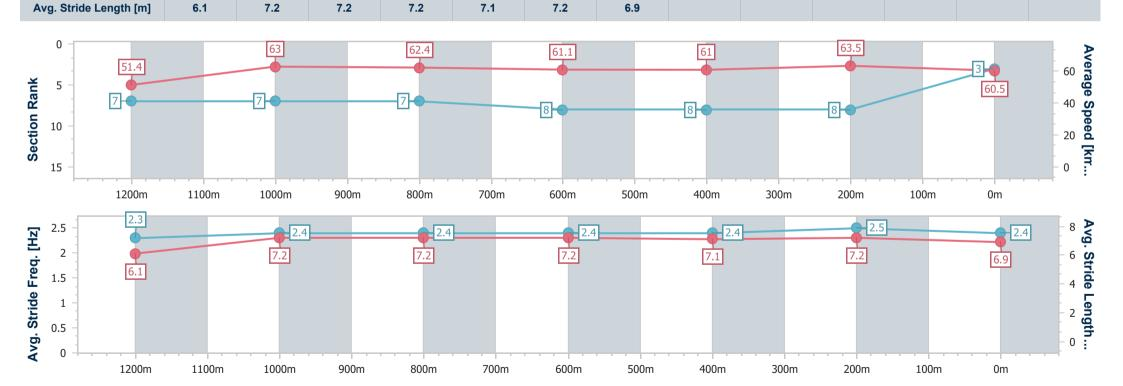
Race 6: Ladbrokes Odds Surge BM68 Handicap - 1400m



02 October 2024 - 17:13

Track Rating: Good 4, Weather: Fine, Rail Position: +9m Entire

Section	Overall	1200m	1000m	800m	600m	400m	200m
Section Times	1:24.39 [3] (0:14.06)	1:10.33 [7] (0:11.47)	0:58.86 [7] (0:11.69)	0:47.17 [7] (0:11.96)	0:35.21 [8] (0:11.89)	0:23.32 [8] (0:11.34)	0:11.98 [8] (0:11.98)
Average Speed [km/h]	51.4	63.0	62.4	61.1	61.0	63.5	60.5
Top Speed [km/h]	64.2	64.3	64.7	62.5	62.8	64.6	63.7
Avg. Dist. to Rail [m]	4.2	2.7	3.1	3.2	1.6	4.2	4.4
Avg. Stride Freq. [Hz]	2.3	2.4	2.4	2.4	2.4	2.5	2.4



Report Created: Wed 2 October 2024 17:28 GMT+10

[] Ranking at each section and finish

-:--- No data available at this section

NA No data available



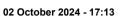


Horse/Jockey Name Poseidon Ruler Final Rank 4 Fastest Section Time (Section) 0:11.41 (1200m) Top Speed [km/h] (Section) 64.3 (1000m) Race State Finished



Eagle Farm QLD Professional

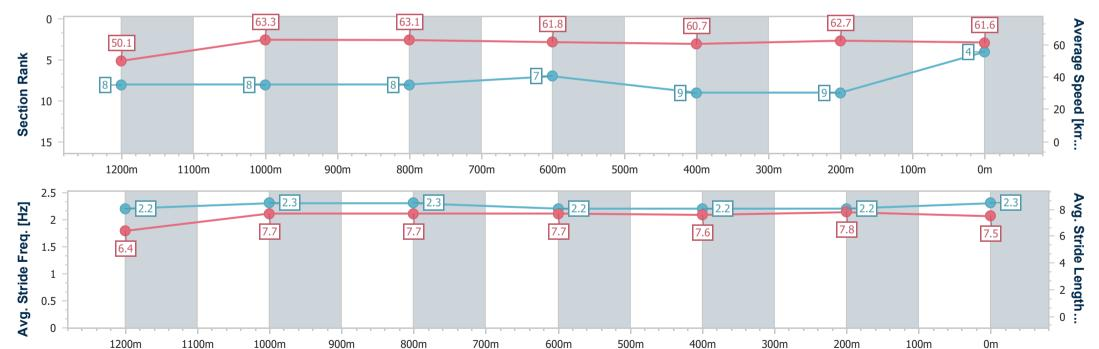
Race 6: Ladbrokes Odds Surge BM68 Handicap - 1400m



Track Rating: Good 4, Weather: Fine, Rail Position: +9m Entire



Section	Overall	1200m	1000m	800m	600m	400m	200m			
Section Times	1:24.40 [4] (0:14.39)	1:10.01 [8] (0:11.41)	0:58.60 [8] (0:11.54)	0:47.06 [8] (0:11.79)	0:35.27 [7] (0:11.95)	0:23.32 [9] (0:11.49)	0:11.83 [9] (0:11.83)			
Average Speed [km/h]	50.1	63.3	63.1	61.8	60.7	62.7	61.6			
Top Speed [km/h]	62.0	63.9	64.3	63.5	62.7	63.4	61.4			
Avg. Dist. to Rail [m]	4.9	1.7	2.0	2.5	1.9	2.0	4.5			
Avg. Stride Freq. [Hz]	2.2	2.3	2.3	2.2	2.2	2.2	2.3			
Avg. Stride Length [m]	6.4	7.7	7.7	7.7	7.6	7.8	7.5			



Report Created: Wed 2 October 2024 17:28 GMT+10

[] Ranking at each section and finish

-:--- No data available at this section

NA No data available



Page 6/11



Race State

Horse/Jockey Name Drop The Mic Final Rank 5 Fastest Section Time (Section) 0:11.22 (1200m) Top Speed [km/h] (Section) 65.8 (1200m)

Finished



Eagle Farm QLD Professional

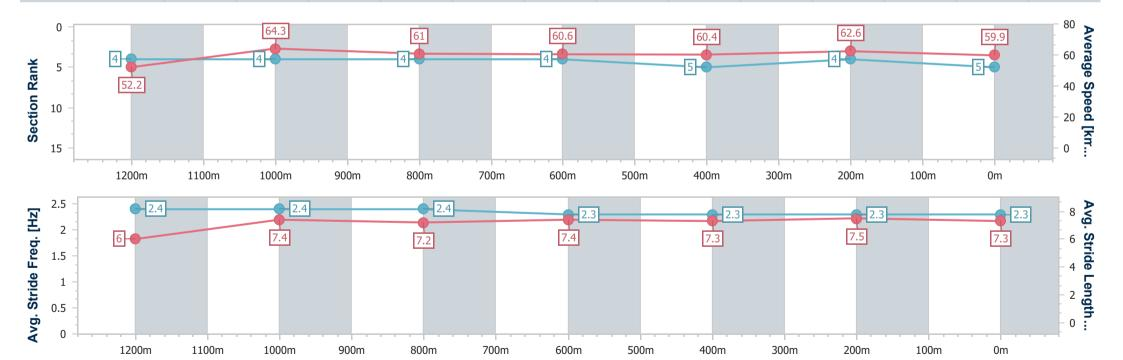
Race 6: Ladbrokes Odds Surge BM68 Handicap - 1400m



02 October 2024 - 17:13

Track Rating: Good 4, Weather: Fine, Rail Position: +9m Entire

Section	Overall	1200m	1000m	800m	600m	400m	200m
Section Times	1:24.40 [5] (0:13.86)	1:10.54 [4] (0:11.22)	0:59.32 [4] (0:11.81)	0:47.51 [4] (0:11.93)	0:35.58 [4] (0:11.94)	0:23.64 [5] (0:11.53)	0:12.11 [4] (0:12.11)
Average Speed [km/h]	52.2	64.3	61.0	60.6	60.4	62.6	59.9
Top Speed [km/h]	64.1	65.8	63.1	61.9	62.0	62.8	62.1
Avg. Dist. to Rail [m]	2.3	1.6	0.9	0.8	0.3	0.3	0.7
Avg. Stride Freq. [Hz]	2.4	2.4	2.4	2.3	2.3	2.3	2.3
Avg. Stride Length [m]	6.0	7.4	7.2	7.4	7.3	7.5	7.3



Report Created: Wed 2 October 2024 17:28 GMT+10

[] Ranking at each section and finish

-:--- No data available at this section

NA No data available

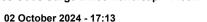




Horse/Jockey Name	Lovewillcomelater
Final Rank	6
Fastest Section Time (Section)	0:11.13 (1200m)
Top Speed [km/h] (Section)	65.6 (1200m)
Race State	Finished



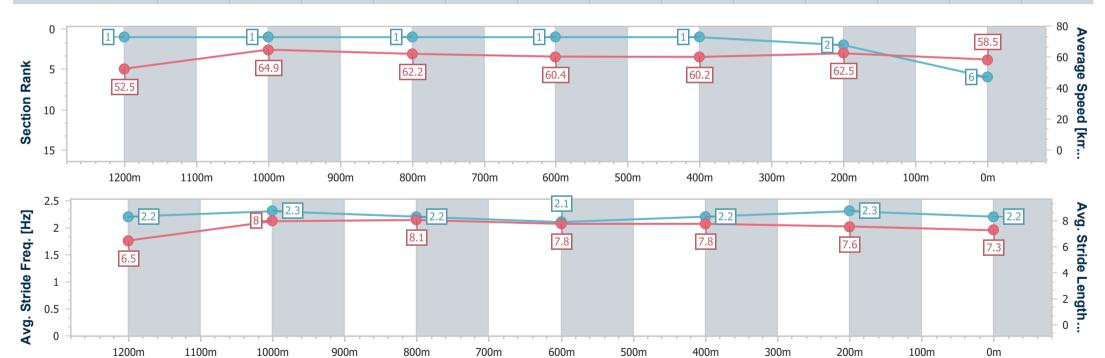
Race 6: Ladbrokes Odds Surge BM68 Handicap - 1400m





Track Rating: Good 4, Weather: Fine, Rail Position: +9m Entire

Section	Overall	1200m	1000m	800m	600m	400m	200m
Section Times	1:24.49 [6] (0:13.76)	1:10.73 [1] (0:11.13)	0:59.60 [1] (0:11.68)	0:47.92 [1] (0:12.00)	0:35.92 [1] (0:11.95)	0:23.97 [1] (0:11.54)	0:12.43 [2] (0:12.43)
Average Speed [km/h]	52.5	64.9	62.2	60.4	60.2	62.5	58.5
Top Speed [km/h]	64.6	65.6	63.7	61.4	62.3	63.1	61.0
Avg. Dist. to Rail [m]	6.4	2.7	2.0	1.7	0.4	0.5	0.4
Avg. Stride Freq. [Hz]	2.2	2.3	2.2	2.1	2.2	2.3	2.2
Avg. Stride Length [m]	6.5	8.0	8.1	7.8	7.8	7.6	7.3



Report Created: Wed 2 October 2024 17:28 GMT+10

[] Ranking at each section and finish

-:--- No data available at this section

NA No data available



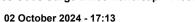
Page 8/11



Horse/Jockey Name	Magic Island
Final Rank	7
Fastest Section Time (Section)	0:11.22 (1200m)
Top Speed [km/h] (Section)	65.5 (1200m)
Race State	Finished



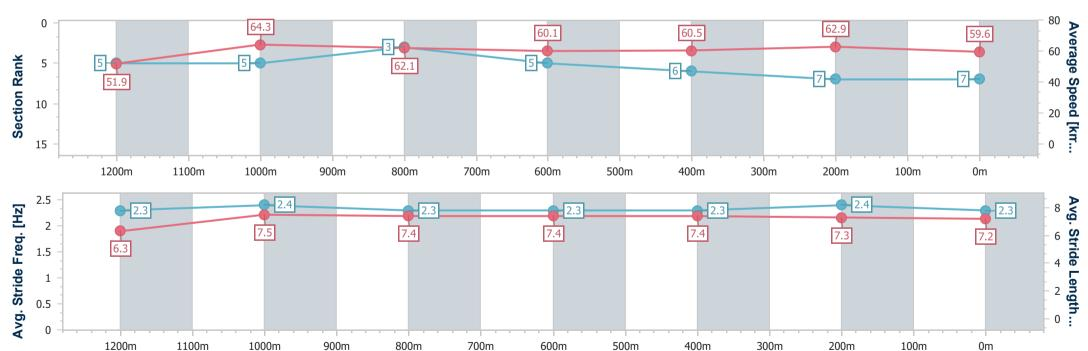
Race 6: Ladbrokes Odds Surge BM68 Handicap - 1400m



Track Rating: Good 4, Weather: Fine, Rail Position: +9m Entire



Section Times	1:24.57 [7]									
	(0:13.93)	1:10.64 [5] (0:11.22)	0:59.42 [5] (0:11.64)	0:47.78 [3] (0:12.11)	0:35.67 [5] (0:12.06)	0:23.61 [6] (0:11.43)	0:12.18 [7] (0:12.18)			
Average Speed [km/h]	51.9	64.3	62.1	60.1	60.5	62.9	59.6			
Top Speed [km/h]	64.5	65.5	63.6	62.0	62.9	63.6	62.0			
Avg. Dist. to Rail [m]	3.1	1.2	1.0	2.9	2.2	2.1	0.9			
Avg. Stride Freq. [Hz]	2.3	2.4	2.3	2.3	2.3	2.4	2.3			
Avg. Stride Length [m]	6.3	7.5	7.4	7.4	7.4	7.3	7.2			



Report Created: Wed 2 October 2024 17:28 GMT+10

[] Ranking at each section and finish

-:--- No data available at this section

NA No data available



Page 9/11

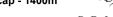


Horse/Jockey Name	Sunlord
Final Rank	8
Fastest Section Time (Section)	0:11.15 (1200m)
Top Speed [km/h] (Section)	66.1 (1200m)
Race State	Finished



Race 6: Ladbrokes Odds Surge BM68 Handicap - 1400m

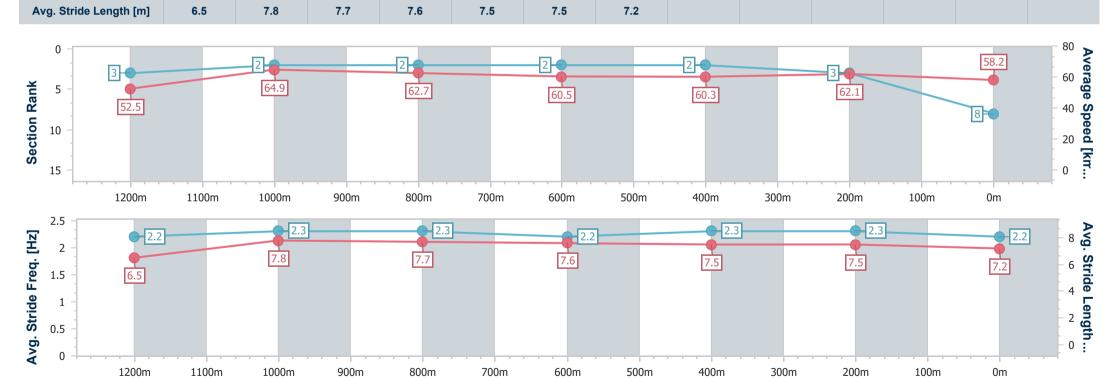
Track Rating: Good 4, Weather: Fine, Rail Position: +9m Entire



BRISBANE RACING CLUB

02 October 2024 - 17:13

Section	Overall	1200m	1000m	800m	600m	400m	200m
Section Times	1:24.67 [8] (0:13.80)	1:10.87 [3] (0:11.15)	0:59.72 [2] (0:11.70)	0:48.02 [2] (0:12.06)	0:35.96 [2] (0:11.90)	0:24.06 [2] (0:11.57)	0:12.49 [3] (0:12.49)
Average Speed [km/h]	52.5	64.9	62.7	60.5	60.3	62.1	58.2
Top Speed [km/h]	64.7	66.1	64.1	62.4	62.8	63.1	60.3
Avg. Dist. to Rail [m]	8.8	5.5	4.1	2.2	0.6	0.4	1.7
Avg. Stride Freq. [Hz]	2.2	2.3	2.3	2.2	2.3	2.3	2.2



Report Created: Wed 2 October 2024 17:28 GMT+10

[] Ranking at each section and finish

-:--- No data available at this section

NA No data available



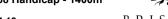
Page 10/11



Horse/Jockey Name	Cavaup
Final Rank	9
Fastest Section Time (Section)	0:11.25 (1200m)
Top Speed [km/h] (Section)	65.9 (1200m)
Race State	Finished



Race 6: Ladbrokes Odds Surge BM68 Handicap - 1400m

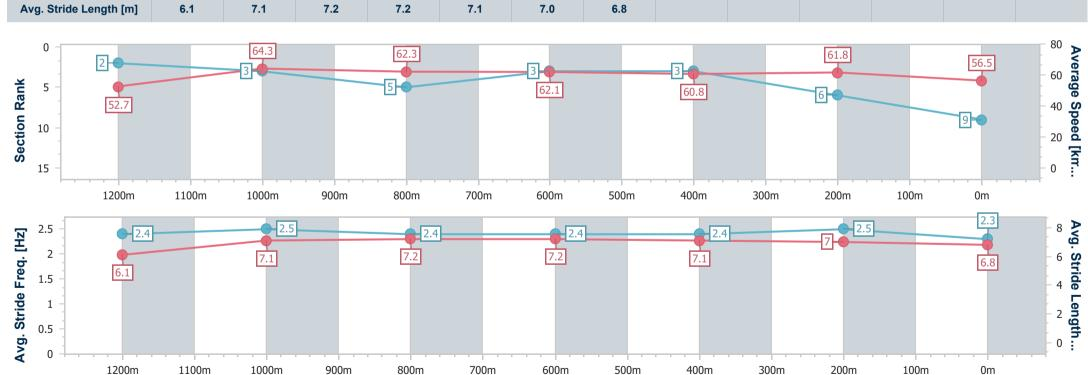


BRISBANE RACING CLUB

02 October 2024 - 17:13

Track Rating: Good 4, Weather: Fine, Rail Position: +9m Entire

Section	Overall	1200m	1000m	800m	600m	400m	200m			
Section Times	1:25.13 [9] (0:13.78)	1:11.35 [2] (0:11.25)	1:00.10 [3] (0:11.91)	0:48.19 [5] (0:11.81)	0:36.38 [3] (0:11.93)	0:24.45 [3] (0:11.62)	0:12.83 [6] (0:12.83)			
Average Speed [km/h]	52.7	64.3	62.3	62.1	60.8	61.8	56.5			
Top Speed [km/h]	63.6	65.9	63.7	64.0	62.6	64.0	60.8			
Avg. Dist. to Rail [m]	8.8	6.9	6.1	3.8	1.7	2.0	2.9			
Avg. Stride Freq. [Hz]	2.4	2.5	2.4	2.4	2.4	2.5	2.3			
Avg. Stride Length [m]	6.1	7.1	7.2	7.2	7.1	7.0	6.8			



Report Created: Wed 2 October 2024 17:28 GMT+10

[] Ranking at each section and finish

-:--- No data available at this section

NA No data available



Page 11/11