

Sunshine Coast QLD Professional

Race 1: Marsh Advantage Insurance QTIS Three-Years-Old Maiden Plate - 1200m 04 October 2024 - 17:41



Track Rating: Good 4, Weather: Fine, Rail Position: +5m Entire

Section Field						Overall 1:12.99 (0:13.48)	1000m 0:59.51 (0:11.37)	800m 0:48.14 (0:12.44)	600m 0:35.70 (0:12.15)	400m 0:23.55 (0:11.45)	200m 0:12.10 (0:12.10)		Last 600m 0:35.70	
Rank	TAE	Horse/Jockey	Barrier	Top Speed [km/h]	Fastest Section							Margin		Distance Travelled [m]
1	16	TREVATT COURT	2	65.8	0:11.28	1:12.99 [1]	0:59.37 [5]	0:47.99 [4]	0:35.39 [5]	0:23.15 [7]	0:11.87 [3]	1:12.99	0:35.39	
		Kyle Wilson-Taylor		1000m	400m	(0:13.62)	(0:11.38)	(0:12.60)	(0:12.24)	(0:11.28)	(0:11.87)			
2	12	FASHION FLASH	7	66.5	0:11.42	1:13.04 [2]	0:59.20 [6]	0:47.78 [6]	0:35.33 [7]	0:23.29 [6]	0:11.80 [6]	0.2L	0:35.33	-2
		Trudy Thornton		Overall	1000m	(0:13.84)	(0:11.42)	(0:12.45)	(0:12.04)	(0:11.49)	(0:11.80)			
3	6	RUINS OF ROME	11	65.7	0:11.13	1:13.13 [3]	0:58.54 [10]	0:47.12 [10]	0:35.07 [10]	0:22.93 [10]	0:11.80 [7]	0.7L	0:35.07	+4
		Tahlia Fenlon		1000m	400m	(0:14.59)	(0:11.42)	(0:12.05)	(0:12.14)	(0:11.13)	(0:11.80)			
4	9	WHEEPER	3	68.5	0:11.37	1:13.26 [4]	0:59.78 [1]	0:48.41 [1]	0:35.97 [1]	0:23.82 [1]	0:12.37 [1]	1.2L	0:35.97	-3
		James Orman		Overall	1000m	(0:13.48)	(0:11.37)	(0:12.44)	(0:12.15)	(0:11.45)	(0:12.37)			
5	17	RUNAWAY TYCOON	4	66.6	0:11.40	1:13.30 [5]	0:59.76 [2]	0:48.36 [2]	0:35.97 [2]	0:23.82 [2]	0:12.21 [2]	1.4L	0:35.97	-1
		Cejay Graham		1000m	1000m	(0:13.54)	(0:11.40)	(0:12.39)	(0:12.15)	(0:11.61)	(0:12.21)			
6	11	AQUATIER	1	66.3	0:11.45	1:13.37 [6]	0:59.78 [4]	0:48.33 [5]	0:35.78 [4]	0:23.66 [4]	0:12.20 [4]	1.7L	0:35.78	+2
		Angela Jones		Overall	1000m	(0:13.59)	(0:11.45)	(0:12.55)	(0:12.12)	(0:11.46)	(0:12.20)			
7	14	NUESTRA	10	66.1	0:11.50	1:13.55 [7]	0:59.44 [9]	0:47.94 [9]	0:35.82 [8]	0:23.90 [3]	0:12.33 [5]	2.7L	0:35.82	+6
		Rob Thorburn		Overall	1000m	(0:14.11)	(0:11.50)	(0:12.12)	(0:11.92)	(0:11.57)	(0:12.33)			
8	19	ROYAL GLADIATOR	8	64.7	0:11.49	1:13.65 [8]	0:59.79 [7]	0:48.30 [7]	0:35.94 [6]	0:23.67 [8]	0:12.05 [9]	3.2L	0:35.94	+2
		Michael Rodd		Overall	1000m	(0:13.86)	(0:11.49)	(0:12.36)	(0:12.27)	(0:11.62)	(0:12.05)			
9	8	STARWARD	5	67.0	0:11.42	1:13.94 [9]	1:00.36 [3]	0:48.94 [3]	0:36.40 [3]	0:24.21 [5]	0:12.55 [8]	4.7L	0:36.40	+4
		Cody Collis		1000m	1000m	(0:13.58)	(0:11.42)	(0:12.54)	(0:12.19)	(0:11.66)	(0:12.55)			
10	7	RUSHDOWN	9	68.1	0:11.38	1:14.80 [10]	1:00.70 [8]	0:49.32 [8]	0:36.81 [9]	0:24.71 [9]	0:12.92 [10]	9.7L	0:36.81	+0
		Martin Harley		Overall	1000m	(0:14.10)	(0:11.38)	(0:12.51)	(0:12.10)	(0:11.79)	(0:12.92)			

Scratched: Rockrata (#5), Fireupzous (#13), Andersen (#1), King Boom (#2), Praise You (#3), Ally (#10), Thormendous Miss (#15), Singed (#20), Ready Lightly (#4), Chilpur (#18), Girl Among Many (#21)

Report Created: Fri 4 October 2024 18:15 GMT+10 (Note: Timing is based on position data)

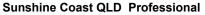
- [] Ranking at each section and finish
- -:--- No data available at this section
- NA No data available

- SCN Saddle cloth number DNF Did not finish
- **DNT** Did not track



Page 1/11

Horse/Jockey Name	Trevatt Court
Final Rank	1
Fastest Section Time (Section)	0:11.28 (400m)
Top Speed [km/h] (Section)	65.8 (1000m)
Race State	Finished

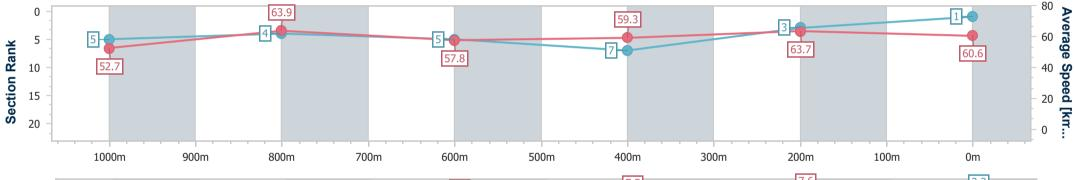


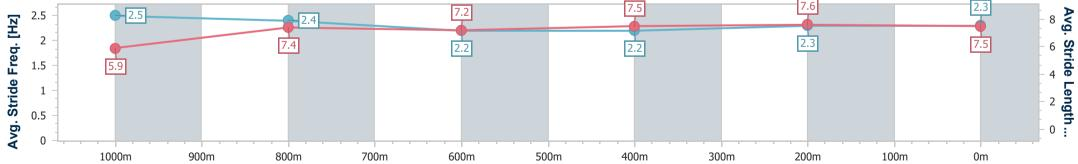
Race 1: Marsh Advantage Insurance QTIS Three-Years-Old Maiden Plate - 1200m 04 October 2024 - 17:41



Track Rating: Good 4, Weather: Fine, Rail Position: +5m Entire

Section	Overall	1000m	800m	600m	400m	200m				
Section Times	1:12.99 [1] (0:13.62)	0:59.37 [5] (0:11.38)	0:47.99 [4] (0:12.60)	0:35.39 [5] (0:12.24)	0:23.15 [7] (0:11.28)	0:11.87 [3] (0:11.87)				
Average Speed [km/h]	52.7	63.9	57.8	59.3	63.7	60.6				
Top Speed [km/h]	65.5	65.8	60.2	62.9	65.5	63.0				
Avg. Dist. to Rail [m]	4.1	3.3	2.0	1.1	2.9	5.1				
Avg. Stride Freq. [Hz]	2.5	2.4	2.2	2.2	2.3	2.3				
Avg. Stride Length [m]	5.9	7.4	7.2	7.5	7.6	7.5				





Report Created: Fri 4 October 2024 18:15 GMT+10

[] Ranking at each section and finish

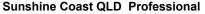
No data available at this section -0----

No data available NA



Page 2/11

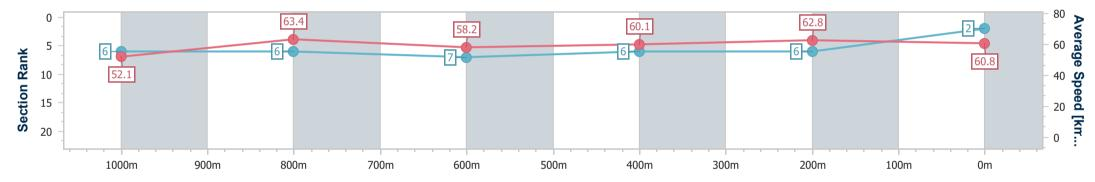
Fashion Flash
2
0:11.42 (1000m)
66.5 (Overall)
Finished

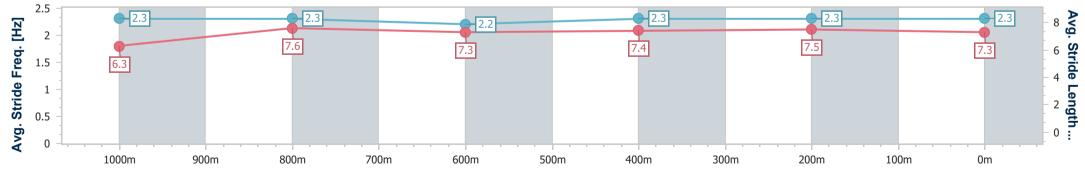




Track Rating: Good 4, Weather: Fine, Rail Position: +5m Entire

Section	Overall	1000m	800m	600m	400m	200m				
Section Times	1:13.04 [2] (0:13.84)	0:59.20 [6] (0:11.42)	0:47.78 [6] (0:12.45)	0:35.33 [7] (0:12.04)	0:23.29 [6] (0:11.49)	0:11.80 [6] (0:11.80)				
Average Speed [km/h]	52.1	63.4	58.2	60.1	62.8	60.8				
Top Speed [km/h]	66.5	65.2	60.7	62.5	64.1	62.8				
Avg. Dist. to Rail [m]	5.8	1.8	1.4	0.8	2.2	5.0				
Avg. Stride Freq. [Hz]	2.3	2.3	2.2	2.3	2.3	2.3				
Avg. Stride Length [m]	6.3	7.6	7.3	7.4	7.5	7.3				





Report Created: Fri 4 October 2024 18:15 GMT+10

[] Ranking at each section and finish

-:--- No data available at this section

NA No data available



Page 3/11

Horse/Jockey Name	Ruins Of Rome
Final Rank	3
Fastest Section Time (Section)	0:11.13 (400m)
Top Speed [km/h] (Section)	65.7 (1000m)
Race State	Finished

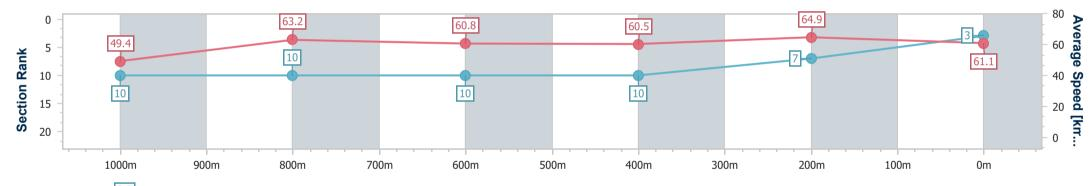


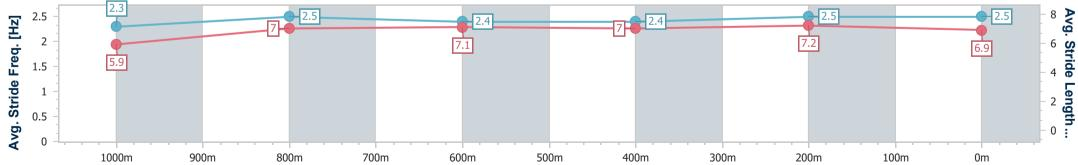
Race 1: Marsh Advantage Insurance QTIS Three-Years-Old Maiden Plate - 1200m 04 October 2024 - 17:41



Track Rating: Good 4, Weather: Fine, Rail Position: +5m Entire

Section	Overall	1000m	800m	600m	400m	200m			
Section Times	1:13.13 [3] (0:14.59)	0:58.54 [10] (0:11.42)	0:47.12 [10] (0:12.05)	0:35.07 [10] (0:12.14)	0:22.93 [10] (0:11.13)	0:11.80 [7] (0:11.80)			
Average Speed [km/h]	49.4	63.2	60.8	60.5	64.9	61.1			
Top Speed [km/h]	62.9	65.7	62.9	62.8	65.4	64.1			
Avg. Dist. to Rail [m]	9.9	1.8	2.6	3.7	5.7	8.1			
Avg. Stride Freq. [Hz]	2.3	2.5	2.4	2.4	2.5	2.5			
Avg. Stride Length [m]	5.9	7.0	7.1	7.0	7.2	6.9			





Report Created: Fri 4 October 2024 18:15 GMT+10

[] Ranking at each section and finish

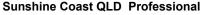
No data available at this section -0----

No data available NA



Page 4/11

Horse/Jockey Name	Wheeper
Final Rank	4
Fastest Section Time (Section)	0:11.37 (1000m)
Top Speed [km/h] (Section)	68.5 (Overall)
Race State	Finished

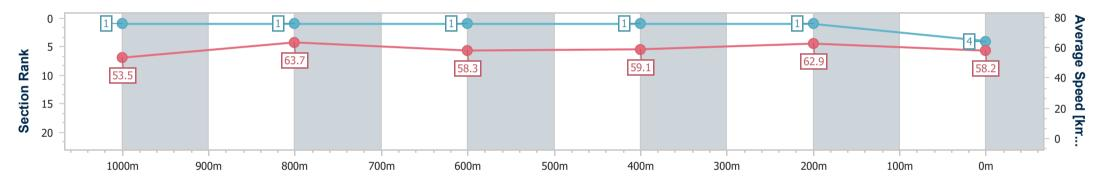


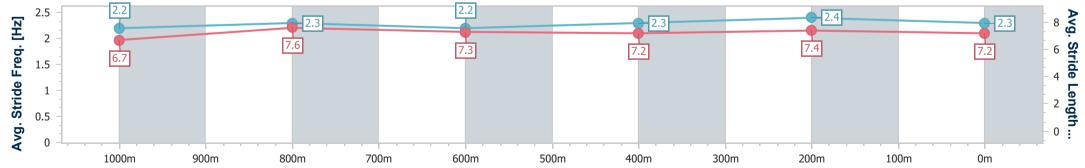


Track Rating: Good 4, Weather: Fine, Rail Position: +5m Entire

Section	Overall	1000m	800m	600m	400m	200m				
Section Times	1:13.26 [4] (0:13.48)	0:59.78 [1] (0:11.37)	0:48.41 [1] (0:12.44)	0:35.97 [1] (0:12.15)	0:23.82 [1] (0:11.45)	0:12.37 [1] (0:12.37)				
Average Speed [km/h]	53.5	63.7	58.3	59.1	62.9	58.2				
Top Speed [km/h]	68.5	67.1	60.0	61.6	64.4	61.5				
Avg. Dist. to Rail [m]	5.5	3.0	0.8	0.1	0.9	2.0				
Avg. Stride Freq. [Hz]	2.2	2.3	2.2	2.3	2.4	2.3				
Avg. Stride Length [m]	6.7	7.6	7.3	7.2	7.4	7.2				

RACING





Report Created: Fri 4 October 2024 18:15 GMT+10

[] Ranking at each section and finish


-:--- No data available at this section

NA No data available



Page 5/11

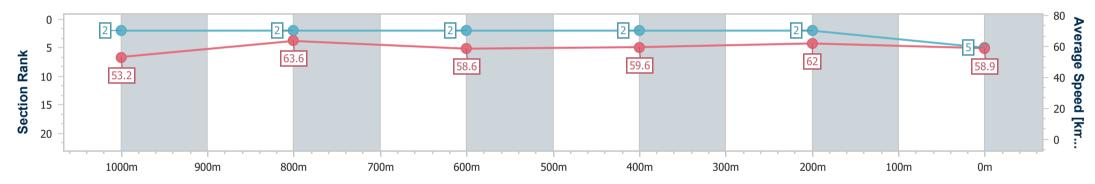
Horse/Jockey Name	Runaway Tycoon
Final Rank	5
Fastest Section Time (Section)	0:11.40 (1000m)
Top Speed [km/h] (Section)	66.6 (1000m)
Race State	Finished

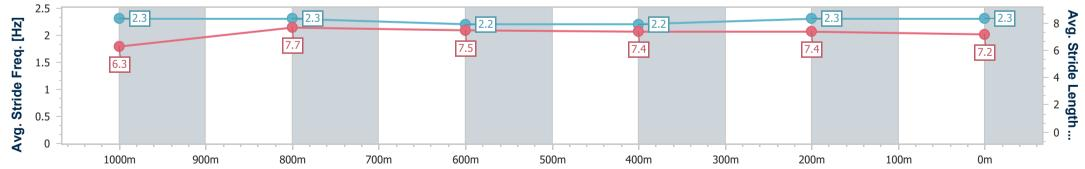




Track Rating: Good 4, Weather: Fine, Rail Position: +5m Entire

Section	Overall	1000m	800m	600m	400m	200m				
Section Times	1:13.30 [5] (0:13.54)	0:59.76 [2] (0:11.40)	0:48.36 [2] (0:12.39)	0:35.97 [2] (0:12.15)	0:23.82 [2] (0:11.61)	0:12.21 [2] (0:12.21)				
Average Speed [km/h]	53.2	63.6	58.6	59.6	62.0	58.9				
Top Speed [km/h]	66.4	66.6	60.5	61.9	62.5	61.3				
Avg. Dist. to Rail [m]	6.1	3.6	1.5	1.0	2.8	3.2				
Avg. Stride Freq. [Hz]	2.3	2.3	2.2	2.2	2.3	2.3				
Avg. Stride Length [m]	6.3	7.7	7.5	7.4	7.4	7.2				





Report Created: Fri 4 October 2024 18:15 GMT+10

[] Ranking at each section and finish

-:--- No data available at this section

NA No data available



Page 6/11

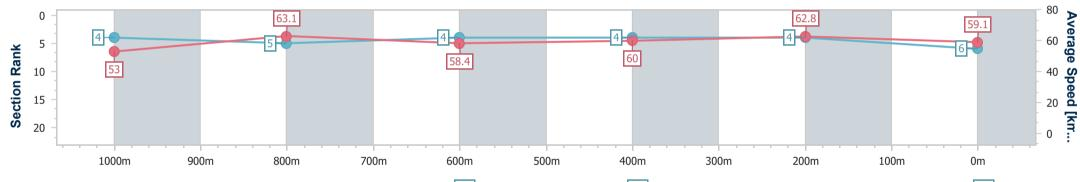
Aquatier
6
0:11.45 (1000m)
66.3 (Overall)
Finished

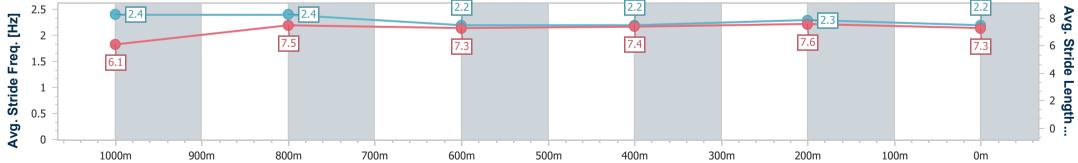




Track Rating: Good 4, Weather: Fine, Rail Position: +5m Entire

Section	Overall	1000m	800m	600m	400m	200m				
Section Times	1:13.37 [6] (0:13.59)	0:59.78 [4] (0:11.45)	0:48.33 [5] (0:12.55)	0:35.78 [4] (0:12.12)	0:23.66 [4] (0:11.46)	0:12.20 [4] (0:12.20)				
Average Speed [km/h]	53.0	63.1	58.4	60.0	62.8	59.1				
Top Speed [km/h]	66.3	65.8	59.3	63.0	63.5	61.7				
Avg. Dist. to Rail [m]	2.5	2.2	2.6	1.7	2.1	2.3				
Avg. Stride Freq. [Hz]	2.4	2.4	2.2	2.2	2.3	2.2				
Avg. Stride Length [m]	6.1	7.5	7.3	7.4	7.6	7.3				





Report Created: Fri 4 October 2024 18:15 GMT+10

[] Ranking at each section and finish

-:--- No data available at this section

NA No data available



Page 7/11

Horse/Jockey Name	Nuestra
Final Rank	7
Fastest Section Time (Section)	0:11.50 (1000m)
Top Speed [km/h] (Section)	66.1 (Overall)
Race State	Finished

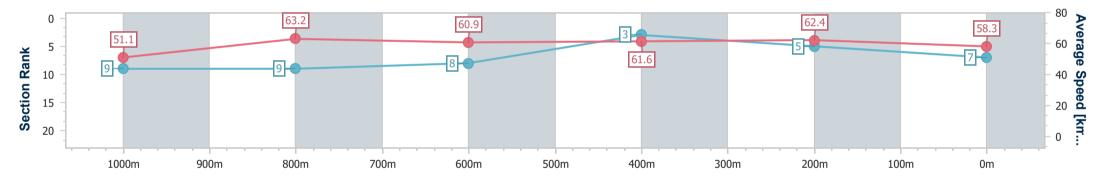


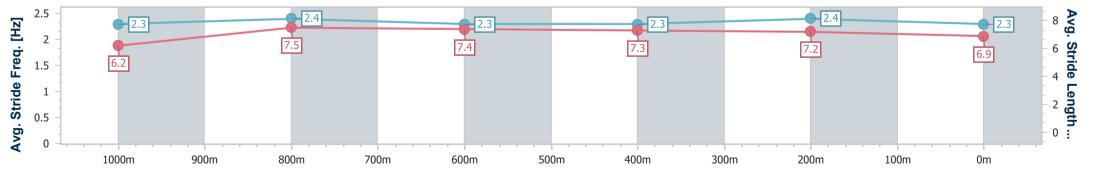


Track Rating: Good 4, Weather: Fine, Rail Position: +5m Entire

Section	Overall	1000m	800m	600m	400m	200m				
Section Times	1:13.55 [7] (0:14.11)	0:59.44 [9] (0:11.50)	0:47.94 [9] (0:12.12)	0:35.82 [8] (0:11.92)	0:23.90 [3] (0:11.57)	0:12.33 [5] (0:12.33)				
Average Speed [km/h]	51.1	63.2	60.9	61.6	62.4	58.3				
Top Speed [km/h]	66.1	66.0	62.4	63.4	63.1	60.9				
Avg. Dist. to Rail [m]	9.7	4.2	3.9	3.7	5.7	7.0				
Avg. Stride Freq. [Hz]	2.3	2.4	2.3	2.3	2.4	2.3				
Avg. Stride Length [m]	6.2	7.5	7.4	7.3	7.2	6.9				

RACING





Report Created: Fri 4 October 2024 18:15 GMT+10

[] Ranking at each section and finish


-:--- No data available at this section

NA No data available



Page 8/11

Royal Gladiator
8
0:11.49 (1000m)
64.7 (Overall)
Finished

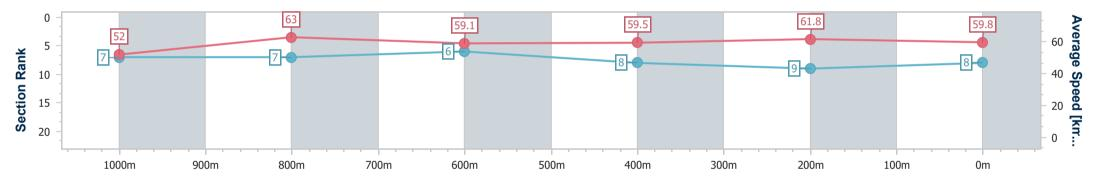


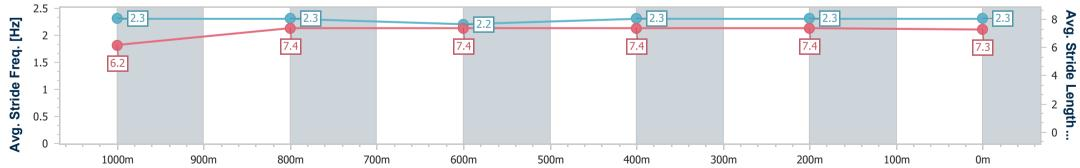


Track Rating: Good 4, Weather: Fine, Rail Position: +5m Entire

Section	Overall	1000m	800m	600m	400m	200m			
Section Times	1:13.65 [8] (0:13.86)	0:59.79 [7] (0:11.49)	0:48.30 [7] (0:12.36)	0:35.94 [6] (0:12.27)	0:23.67 [8] (0:11.62)	0:12.05 [9] (0:12.05)			
Average Speed [km/h]	52.0	63.0	59.1	59.5	61.8	59.8			
Top Speed [km/h]	64.7	64.6	61.2	61.0	63.0	61.2			
Avg. Dist. to Rail [m]	7.2	3.2	2.2	2.4	3.7	3.7			
Avg. Stride Freq. [Hz]	2.3	2.3	2.2	2.3	2.3	2.3			
Avg. Stride Length [m]	6.2	7.4	7.4	7.4	7.4	7.3			

RACING





Report Created: Fri 4 October 2024 18:15 GMT+10

[] Ranking at each section and finish

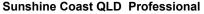
-:--- No data available at this section

NA No data available



Page 9/11

Starward
9
0:11.42 (1000m)
67.0 (1000m)
Finished

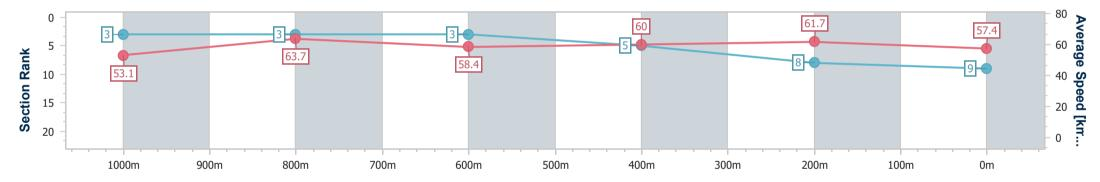


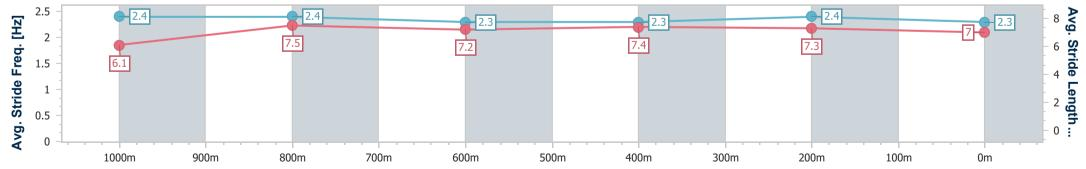


Track Rating: Good 4, Weather: Fine, Rail Position: +5m Entire

Section	Overall	1000m	800m	600m	400m	200m			
Section Times	1:13.94 [9] (0:13.58)	1:00.36 [3] (0:11.42)	0:48.94 [3] (0:12.54)	0:36.40 [3] (0:12.19)	0:24.21 [5] (0:11.66)	0:12.55 [8] (0:12.55)			
Average Speed [km/h]	53.1	63.7	58.4	60.0	61.7	57.4			
Top Speed [km/h]	66.4	67.0	60.8	62.3	62.9	60.6			
Avg. Dist. to Rail [m]	6.3	3.5	3.4	2.6	4.2	5.6			
Avg. Stride Freq. [Hz]	2.4	2.4	2.3	2.3	2.4	2.3			
Avg. Stride Length [m]	6.1	7.5	7.2	7.4	7.3	7.0			

RACING





Report Created: Fri 4 October 2024 18:15 GMT+10

[] Ranking at each section and finish

-:--- No data available at this section

NA No data available



Page 10/11

E

Т

lorse/Jockey Name	Rushdown
Final Rank	10
Fastest Section Time (Section)	0:11.38 (1000m)
[op Speed [km/h] (Section)	68.1 (Overall)
Race State	Finished

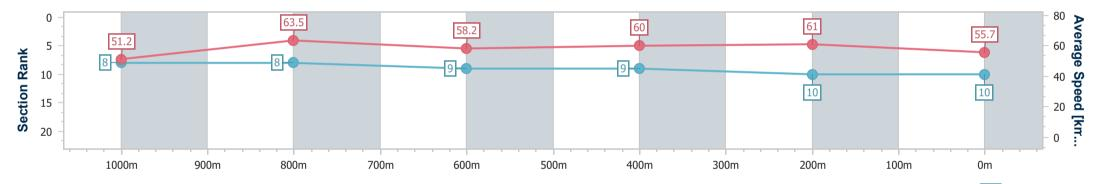


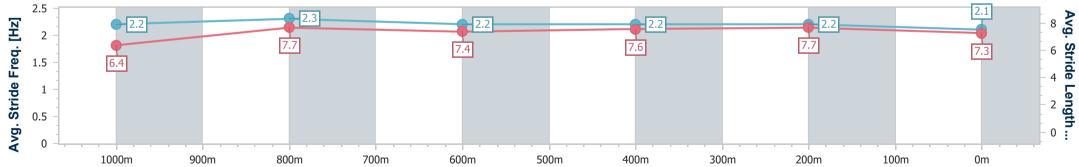
Race 1: Marsh Advantage Insurance QTIS Three-Years-Old Maiden Plate - 1200m 04 October 2024 - 17:41



Track Rating: Good 4, Weather: Fine, Rail Position: +5m Entire

Section	Overall	1000m	800m	600m	400m	200m				
Section Times	1:14.80 [10] (0:14.10)	1:00.70 [8] (0:11.38)	0:49.32 [8] (0:12.51)	0:36.81 [9] (0:12.10)	0:24.71 [9] (0:11.79)	0:12.92 [10] (0:12.92)				
Average Speed [km/h]	51.2	63.5	58.2	60.0	61.0	55.7				
Top Speed [km/h]	68.1	67.3	61.5	60.8	61.9	59.4				
Avg. Dist. to Rail [m]	6.4	2.1	2.0	1.2	1.5	3.1				
Avg. Stride Freq. [Hz]	2.2	2.3	2.2	2.2	2.2	2.1				
Avg. Stride Length [m]	6.4	7.7	7.4	7.6	7.7	7.3				





Report Created: Fri 4 October 2024 18:15 GMT+10

[] Ranking at each section and finish

-:--- No data available at this section

NA No data available



Page 11/11