

Race 2: Boss Building Maintenance Maiden Plate - 1000m

04 October 2024 - 18:11



Track Rating: Good 4, Weather: Fine, Rail Position: +5m Entire

Section Field		\$				Overall 0:58.98 (0:13.09)	800m 0:45.89 (0:10.83)	600m 0:35.06 (0:11.36)	400m 0:23.70 (0:11.51)	200m 0:12.19 (0:12.19)		Last 600m 0:35.06	
Rank	TAE	Horse/Jockey	Barrier	Top Speed [km/h]	Fastest Section						Margin		Distance Travelled [m]
1	1	ASHANKO	12	68.4	0:10.94	0:58.98 [1]	0:45.73 [4]	0:34.79 [4]	0:23.41 [5]	0:12.19 [1]	0:58.98	0:34.79	
		James Orman		Overall	800m	(0:13.25)	(0:10.94)	(0:11.38)	(0:11.22)	(0:12.19)			
2	8	DEEP TIARA	4	67.9	0:10.80	0:59.28 [2]	0:45.71 [8]	0:34.91 [6]	0:23.82 [4]	0:12.21 [5]	1.8L	0:34.91	-9
		Kyle Wilson-Taylor		800m	800m	(0:13.57)	(0:10.80)	(0:11.09)	(0:11.61)	(0:12.21)			
3	3	PEACEFUL PRINCE	3	67.6	0:10.92	0:59.33 [3]	0:45.72 [10]	0:34.80 [9]	0:23.61 [7]	0:12.14 [8]	2L	0:34.80	-2
		Ryan Maloney		Overall	800m	(0:13.61)	(0:10.92)	(0:11.19)	(0:11.47)	(0:12.14)			
4	15	SCOTTVILLE SCOOTER	5	69.3	0:10.85	0:59.37 [4]	0:46.28 [1]	0:35.43 [2]	0:24.09 [1]	0:12.53 [2]	2.2L	0:35.43	-5
		Cody Collis		Overall	800m	(0:13.09)	(0:10.85)	(0:11.34)	(0:11.56)	(0:12.53)			
5	13	TORERA	2	68.4	0:10.83	0:59.48 [5]	0:45.78 [11]	0:34.95 [10]	0:23.70 [9]	0:12.42 [4]	2.7L	0:34.95	+0
		Martin Harley		Overall	800m	(0:13.70)	(0:10.83)	(0:11.25)	(0:11.28)	(0:12.42)			
6	9	HALF MOON ROO	7	69.9	0:10.74	0:59.59 [6]	0:46.36 [3]	0:35.62 [3]	0:24.25 [2]	0:12.67 [3]	3.2L	0:35.62	-1
		Nathan Thomas		800m	800m	(0:13.23)	(0:10.74)	(0:11.37)	(0:11.58)	(0:12.67)			
7	2	BEFORE THE THUNDER	6	68.5	0:10.78	0:59.61 [7]	0:46.05 [7]	0:35.27 [5]	0:24.04 [6]	0:12.36 [9]	3.3L	0:35.27	-2
		Dale Smith		800m	800m	(0:13.56)	(0:10.78)	(0:11.23)	(0:11.68)	(0:12.36)			
8	4	TYSON'S FURY	13	69.4	0:11.00	0:59.90 [8]	0:46.51 [5]	0:35.51 [7]	0:24.17 [8]	0:12.75 [6]	4.8L	0:35.51	+1
		Les Tilley		Overall	800m	(0:13.39)	(0:11.00)	(0:11.34)	(0:11.42)	(0:12.75)			
9	12	SHE'LL GO BOOM	1	67.2	0:10.99	1:00.00 [9]	0:46.05 [12]	0:35.06 [12]	0:23.83 [12]	0:12.34 [11]	5.3L	0:35.06	-3
		Georgina Cartwright		800m	800m	(0:13.95)	(0:10.99)	(0:11.23)	(0:11.49)	(0:12.34)			
10	6	BUN IN THE OVEN	10	67.8	0:11.01	1:00.04 [10]	0:46.45 [9]	0:35.44 [11]	0:24.00 [11]	0:12.48 [10]	5.5L	0:35.44	+6
		Jason Taylor		800m	800m	(0:13.59)	(0:11.01)	(0:11.44)	(0:11.52)	(0:12.48)			

Scratched: Rock On Angel (#11), Claw Machine (#14), Reemyya (#10)

Report Created: Fri 4 October 2024 18:32 GMT+10 (Note: Timing is based on position data)

- [] Ranking at each section and finish
- No data available at this section -0-----

NA No data available

- SCN Saddle cloth number DNF
 - Did not finish
- DNT Did not track



Page 1/14



Race 2: Boss Building Maintenance Maiden Plate - 1000m

04 October 2024 - 18:11



Track Rating: Good 4, Weather: Fine, Rail Position: +5m Entire

Section Field		es				Overall 0:58.98 (0:13.09)	800m 0:45.89 (0:10.83)	600m 0:35.06 (0:11.36)	400m 0:23.70 (0:11.51)	200m 0:12.19 (0:12.19)		Last 600m 0:35.06	
Rank	ά ΤΑ	B Horse/Jockey	Barrier	Top Speed [km/h]	Fastest Section						Margin		Distance Travelled [m]
11	7	CHERRY POP	9	70.1	0:10.82	1:00.10 [11]	0:47.00 [2]	0:36.18 [1]	0:24.72 [3]	0:12.95 [6]	5.7L	0:36.18	+3
		Micheal Hellyer		Overall	800m	(0:13.10)	(0:10.82)	(0:11.46)	(0:11.77)	(0:12.95)			
12	5	BRAIDWOOD QUEEN	8	68.5	0:10.99	1:00.48 [12]	0:47.03 [6]	0:36.04 [8]	0:24.46 [10]	0:12.80 [12]	7.7L	0:36.04	+7
		Colleen Krahnen		Overall	800m	(0:13.45)	(0:10.99)	(0:11.58)	(0:11.66)	(0:12.80)			

Scratched: Rock On Angel (#11), Claw Machine (#14), Reemyya (#10)

Report Created: Fri 4 October 2024 18:32 GMT+10 (Note: Timing is based on position data)

- [] Ranking at each section and finish
- -:--- No data available at this section

NA No data available

SCN Saddle cloth number DNF Did not finish

NF Did not track

DNT Did not track



Page 2/14

E

Т

Horse/Jockey Name	Ashanko
Final Rank	1
Fastest Section Time (Section)	0:10.94 (800m)
Top Speed [km/h] (Section)	68.4 (Overall)
Race State	Finished

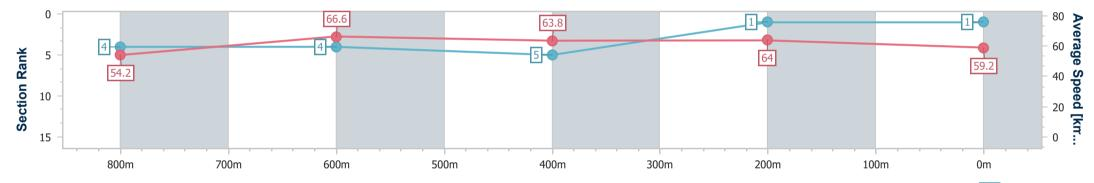
Sunshine Coast QLD Professional

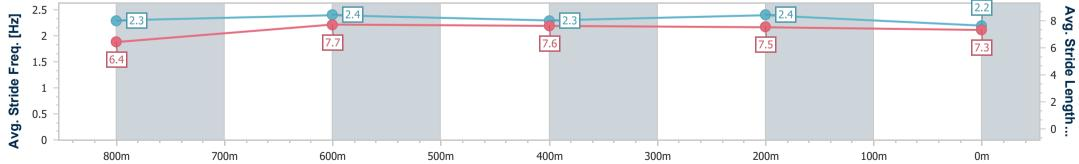
Race 2: Boss Building Maintenance Maiden Plate - 1000m 04 October 2024 - 18:11



Track Rating: Good 4, Weather: Fine, Rail Position: +5m Entire

Section	Overall	800m	600m	400m	200m
Section Times	0:58.98 [1] (0:13.25)	0:45.73 [4] (0:10.94)	0:34.79 [4] (0:11.38)	0:23.41 [5] (0:11.22)	0:12.19 [1] (0:12.19)
Average Speed [km/h]	54.2	66.6	63.8	64.0	59.2
Top Speed [km/h]	68.4	68.3	65.6	65.7	62.5
Avg. Dist. to Rail [m]	9.9	3.4	1.1	3.4	3.7
Avg. Stride Freq. [Hz]	2.3	2.4	2.3	2.4	2.2
Avg. Stride Length [m]	6.4	7.7	7.6	7.5	7.3





Report Created: Fri 4 October 2024 18:32 GMT+10

[] Ranking at each section and finish

-:--- No data available at this section

NA No data available



Page 3/14

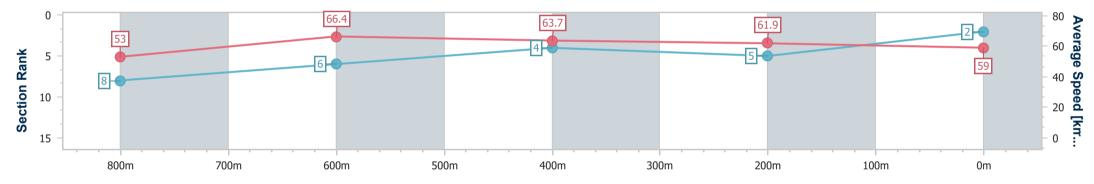
Deep Tiara
2
0:10.80 (800m)
67.9 (800m)
Finished

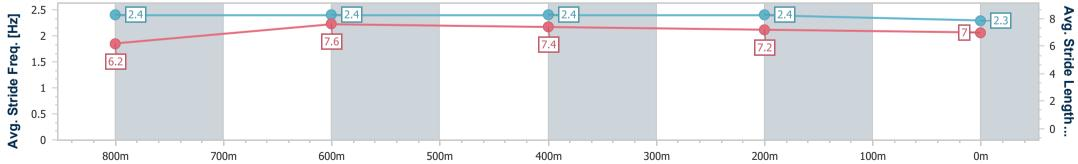
Race 2: Boss Building Maintenance Maiden Plate - 1000m 04 October 2024 - 18:11



Track Rating: Good 4, Weather: Fine, Rail Position: +5m Entire

Section	Overall	800m	600m	400m	200m
Section Times	0:59.28 [2] (0:13.57)	0:45.71 [8] (0:10.80)	0:34.91 [6] (0:11.09)	0:23.82 [4] (0:11.61)	0:12.21 [5] (0:12.21)
Average Speed [km/h]	53.0	66.4	63.7	61.9	59.0
Top Speed [km/h]	67.8	67.9	66.4	63.9	60.7
Avg. Dist. to Rail [m]	4.5	2.0	3.3	0.6	2.8
Avg. Stride Freq. [Hz]	2.4	2.4	2.4	2.4	2.3
Avg. Stride Length [m]	6.2	7.6	7.4	7.2	7.0





Report Created: Fri 4 October 2024 18:32 GMT+10

[] Ranking at each section and finish

-:--- No data available at this section

NA No data available



Page 4/14

Horse/Jockey Name	Peaceful Prince
Final Rank	3
Fastest Section Time (Section)	0:10.92 (800m)
Top Speed [km/h] (Section)	67.6 (Overall)
Race State	Finished

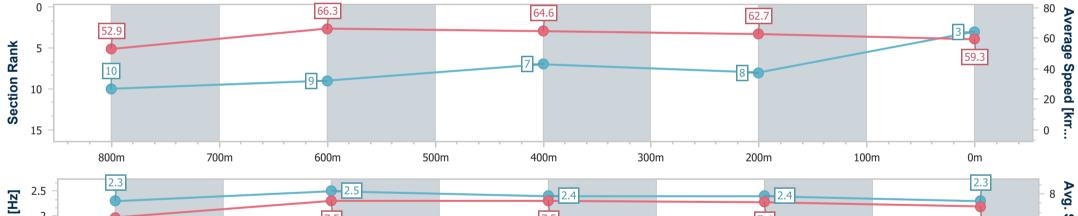
Race 2: Boss Building Maintenance Maiden Plate - 1000m 04 October 2024 - 18:11

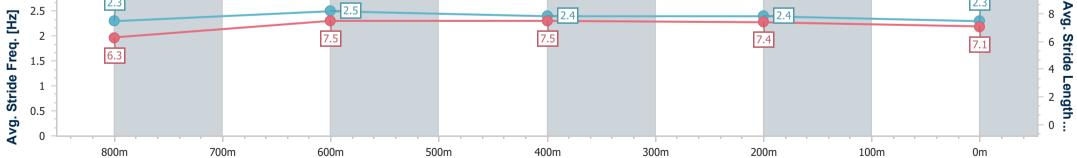


Track Rating: Good 4, Weather: Fine, Rail Position: +5m Entire

Section	Overall	800m	600m	400m	200m				
Section Times	0:59.33 [3] (0:13.61)	0:45.72 [10] (0:10.92)	0:34.80 [9] (0:11.19)	0:23.61 [7] (0:11.47)	0:12.14 [8] (0:12.14)				
Average Speed [km/h]	52.9	66.3	64.6	62.7	59.3				
Top Speed [km/h]	67.6	67.2	66.5	64.3	61.7				
Avg. Dist. to Rail [m]	3.0	1.7	0.5	1.5	2.1				
Avg. Stride Freq. [Hz]	2.3	2.5	2.4	2.4	2.3				
Avg. Stride Length [m]	6.3	7.5	7.5	7.4	7.1				

RACING GUEENSLAND





Report Created: Fri 4 October 2024 18:32 GMT+10

[] Ranking at each section and finish

-:--- No data available at this section

NA No data available



Page 5/14

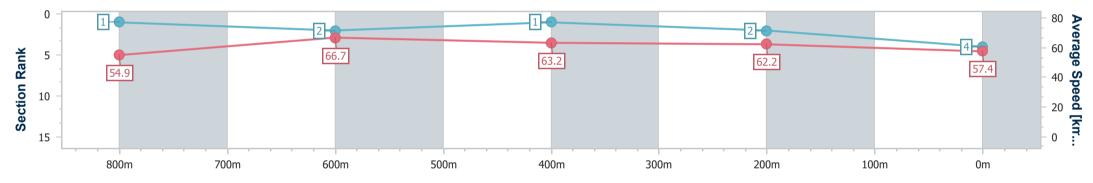
Horse/Jockey Name	Scottville Scooter
Final Rank	4
Fastest Section Time (Section)	0:10.85 (800m)
Top Speed [km/h] (Section)	69.3 (Overall)
Race State	Finished

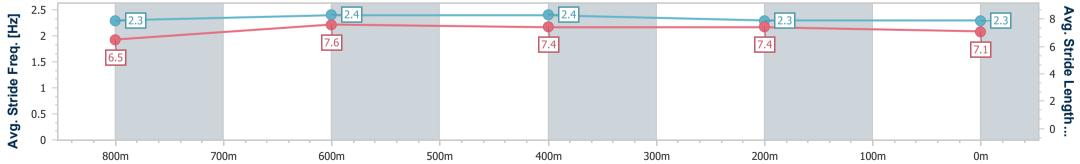
Race 2: Boss Building Maintenance Maiden Plate - 1000m 04 October 2024 - 18:11



Track Rating: Good 4, Weather: Fine, Rail Position: +5m Entire

Section	Overall	800m	600m	400m	200m
Section Times	0:59.37 [4] (0:13.09)	0:46.28 [1] (0:10.85)	0:35.43 [2] (0:11.34)	0:24.09 [1] (0:11.56)	0:12.53 [2] (0:12.53)
Average Speed [km/h]	54.9	66.7	63.2	62.2	57.4
Top Speed [km/h]	69.3	69.1	65.0	63.5	61.2
Avg. Dist. to Rail [m]	5.4	1.2	0.8	0.3	1.0
Avg. Stride Freq. [Hz]	2.3	2.4	2.4	2.3	2.3
Avg. Stride Length [m]	6.5	7.6	7.4	7.4	7.1





Report Created: Fri 4 October 2024 18:32 GMT+10

[] Ranking at each section and finish

-:--- No data available at this section

NA No data available



Page 6/14

E

Т

Horse/Jockey Name	Torera
Final Rank	5
Fastest Section Time (Section)	0:10.83 (800m)
Top Speed [km/h] (Section)	68.4 (Overall)
Race State	Finished

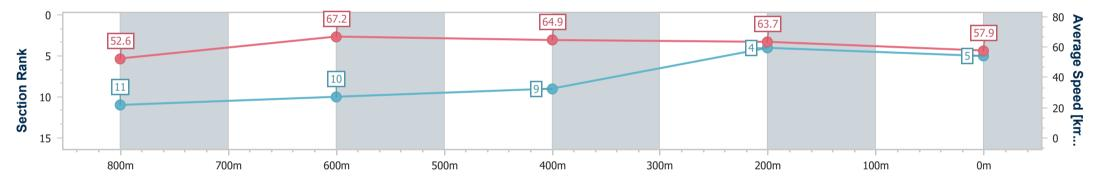
Sunshine Coast QLD Professional

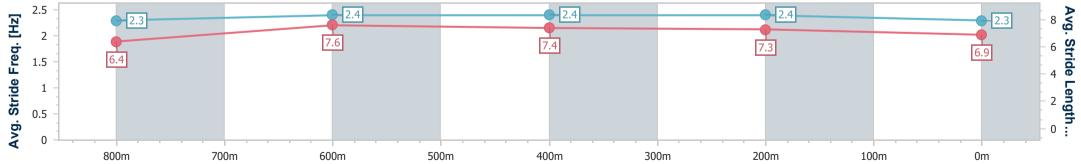
Race 2: Boss Building Maintenance Maiden Plate - 1000m 04 October 2024 - 18:11



Track Rating: Good 4, Weather: Fine, Rail Position: +5m Entire

Section	Overall	800m	600m	400m	200m
Section Times	0:59.48 [5] (0:13.70)	0:45.78 [11] (0:10.83)	0:34.95 [10] (0:11.25)	0:23.70 [9] (0:11.28)	0:12.42 [4] (0:12.42)
Average Speed [km/h]	52.6	67.2	64.9	63.7	57.9
Top Speed [km/h]	68.4	68.4	66.9	65.4	61.6
Avg. Dist. to Rail [m]	4.3	3.1	2.0	5.1	6.0
Avg. Stride Freq. [Hz]	2.3	2.4	2.4	2.4	2.3
Avg. Stride Length [m]	6.4	7.6	7.4	7.3	6.9





Report Created: Fri 4 October 2024 18:32 GMT+10

[] Ranking at each section and finish

-:--- No data available at this section

NA No data available



Page 7/14

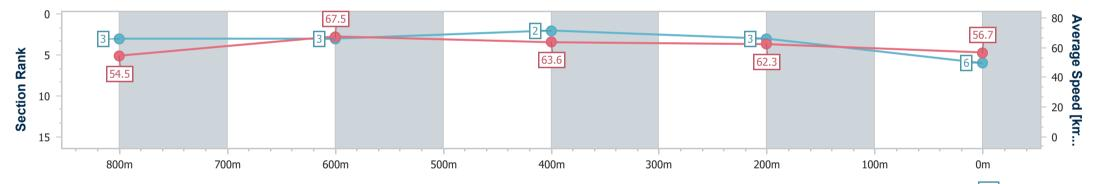
Horse/Jockey Name	Half Moon Roo
Final Rank	6
Fastest Section Time (Section)	0:10.74 (800m)
Top Speed [km/h] (Section)	69.9 (800m)
Race State	Finished

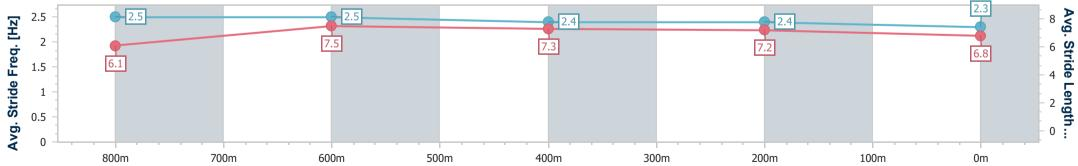
Race 2: Boss Building Maintenance Maiden Plate - 1000m 04 October 2024 - 18:11



Track Rating: Good 4, Weather: Fine, Rail Position: +5m Entire

Section	Overall	800m	600m	400m	200m
Section Times	0:59.59 [6] (0:13.23)	0:46.36 [3] (0:10.74)	0:35.62 [3] (0:11.37)	0:24.25 [2] (0:11.58)	0:12.67 [3] (0:12.67)
Average Speed [km/h]	54.5	67.5	63.6	62.3	56.7
Top Speed [km/h]	69.2	69.9	64.8	63.5	59.8
Avg. Dist. to Rail [m]	7.3	2.3	1.2	2.1	3.4
Avg. Stride Freq. [Hz]	2.5	2.5	2.4	2.4	2.3
Avg. Stride Length [m]	6.1	7.5	7.3	7.2	6.8





Report Created: Fri 4 October 2024 18:32 GMT+10

[] Ranking at each section and finish

-:--- No data available at this section

NA No data available



Page 8/14

Horse/Jockey Name	Before The Thunder
Final Rank	7
Fastest Section Time (Section)	0:10.78 (800m)
Top Speed [km/h] (Section)	68.5 (800m)
Race State	Finished

Sunshine Coast QLD Professional

Race 2: Boss Building Maintenance Maiden Plate - 1000m 04 October 2024 - 18:11



Page 9/14

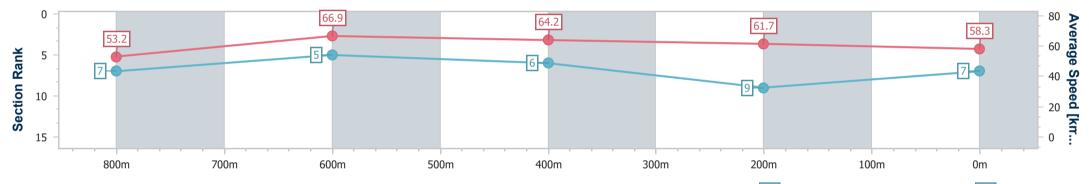
TRIPLESDATA

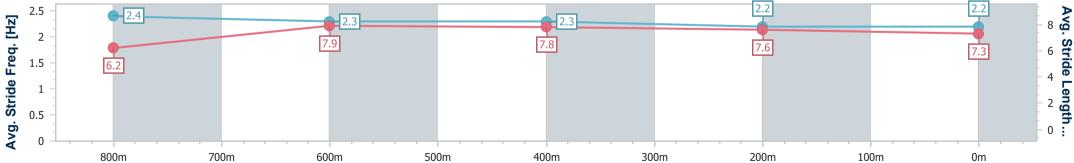
data processed by

Track Rating: Good 4, Weather: Fine, Rail Position: +5m Entire

Section	Overall	800m	600m	400m	200m
Section Times	0:59.61 [7] (0:13.56)	0:46.05 [7] (0:10.78)	0:35.27 [5] (0:11.23)	0:24.04 [6] (0:11.68)	0:12.36 [9] (0:12.36)
Average Speed [km/h]	53.2	66.9	64.2	61.7	58.3
Top Speed [km/h]	68.0	68.5	65.9	63.8	60.3
Avg. Dist. to Rail [m]	6.0	2.0	0.3	2.2	4.3
Avg. Stride Freq. [Hz]	2.4	2.3	2.3	2.2	2.2
Avg. Stride Length [m]	6.2	7.9	7.8	7.6	7.3

RACING GUEENSLAND





Report Created: Fri 4 October 2024 18:32 GMT+10

11 Ranking at each section and finish

No data available at this section -0----

No data available NA

Horse/Jockey Name	Tyson's Fury
Final Rank	8
Fastest Section Time (Section)	0:11.00 (800m)
Top Speed [km/h] (Section)	69.4 (Overall)
Race State	Finished

Race 2: Boss Building Maintenance Maiden Plate - 1000m 04 October 2024 - 18:11



Page 10/14

TRIPLESDATA

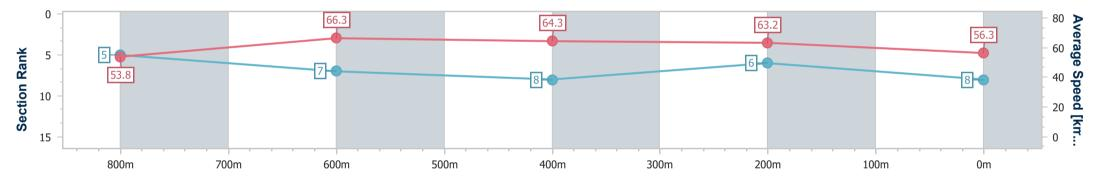
Track Rating: Good 4, Weather: Fine, Rail Position: +5m Entire

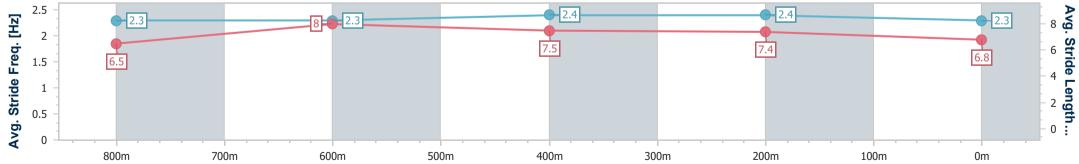
data processed by

(1)

Section	Overall	800m	600m	400m	200m				
Section Times	0:59.90 [8] (0:13.39)	0:46.51 [5] (0:11.00)	0:35.51 [7] (0:11.34)	0:24.17 [8] (0:11.42)	0:12.75 [6] (0:12.75)				
Average Speed [km/h]	53.8	66.3	64.3	63.2	56.3				
Top Speed [km/h]	69.4	68.4	65.9	65.4	60.1				
Avg. Dist. to Rail [m]	11.8	4.2	1.9	5.4	6.4				
Avg. Stride Freq. [Hz]	2.3	2.3	2.4	2.4	2.3				
Avg. Stride Length [m]	6.5	8.0	7.5	7.4	6.8				

RACING GUEENSLAND





Report Created: Fri 4 October 2024 18:32 GMT+10

[] Ranking at each section and finish

-:--- No data available at this section

NA No data available

Horse/Jockey Name	She'll Go Boom
Final Rank	9
Fastest Section Time (Section)	0:10.99 (800m)
Top Speed [km/h] (Section)	67.2 (800m)
Race State	Finished

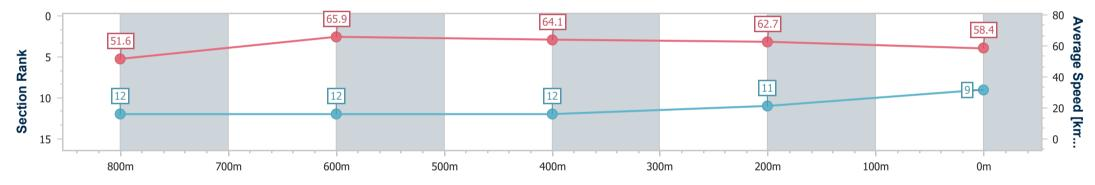
Race 2: Boss Building Maintenance Maiden Plate - 1000m 04 October 2024 - 18:11

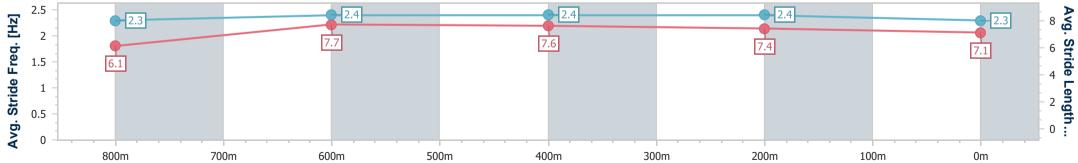


Track Rating: Good 4, Weather: Fine, Rail Position: +5m Entire

	Section	Overall	800m	600m	400m	200m
	Section Times	1:00.00 [9] (0:13.95)	0:46.05 [12] (0:10.99)	0:35.06 [12] (0:11.23)	0:23.83 [12] (0:11.49)	0:12.34 [11] (0:12.34)
	Average Speed [km/h]	51.6	65.9	64.1	62.7	58.4
	Top Speed [km/h]	67.0	67.2	65.9	63.7	61.8
	Avg. Dist. to Rail [m]	2.5	1.5	0.3	1.6	2.1
	Avg. Stride Freq. [Hz]	2.3	2.4	2.4	2.4	2.3
4	Avg. Stride Length [m]	6.1	7.7	7.6	7.4	7.1

RACING GUEENSLAND





Report Created: Fri 4 October 2024 18:32 GMT+10

[] Ranking at each section and finish

-:--- No data available at this section

NA No data available



Page 11/14

Bun In The Oven
10
0:11.01 (800m)
67.8 (800m)
Finished

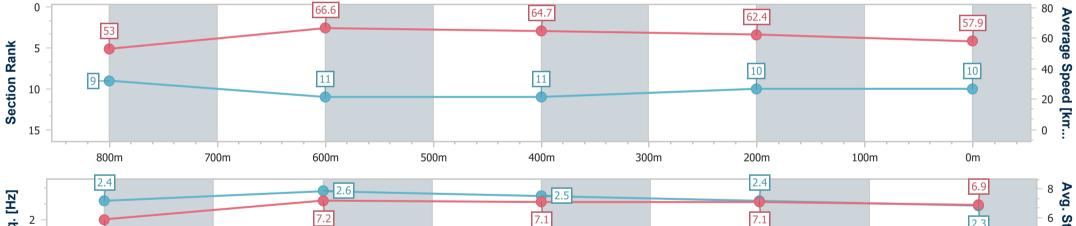
Race 2: Boss Building Maintenance Maiden Plate - 1000m 04 October 2024 - 18:11

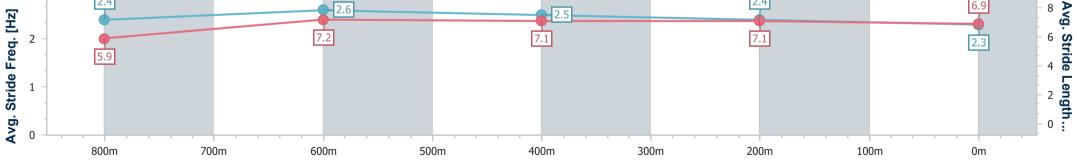


Track Rating: Good 4, Weather: Fine, Rail Position: +5m Entire

	Section	Overall	800m	600m	400m	200m
Sec	ction Times	1:00.04 [10] (0:13.59)	0:46.45 [9] (0:11.01)	0:35.44 [11] (0:11.44)	0:24.00 [11] (0:11.52)	0:12.48 [10] (0:12.48)
Average	je Speed [km/h]	53.0	66.6	64.7	62.4	57.9
Тор S	Speed [km/h]	67.6	67.8	66.0	63.8	60.7
Avg. D	Dist. to Rail [m]	9.9	5.4	4.5	5.4	6.9
Avg. St	tride Freq. [Hz]	2.4	2.6	2.5	2.4	2.3
Avg. St	tride Length [m]	5.9	7.2	7.1	7.1	6.9

RACING GUEENSLAND





Report Created: Fri 4 October 2024 18:32 GMT+10

[] Ranking at each section and finish

-:--- No data available at this section

NA No data available



Page 12/14

Horse/Jockey Name	Cherry Pop
Final Rank	11
Fastest Section Time (Section)	0:10.82 (800m)
Top Speed [km/h] (Section)	70.1 (Overall)
Race State	Finished

Race 2: Boss Building Maintenance Maiden Plate - 1000m 04 October 2024 - 18:11



Page 13/14

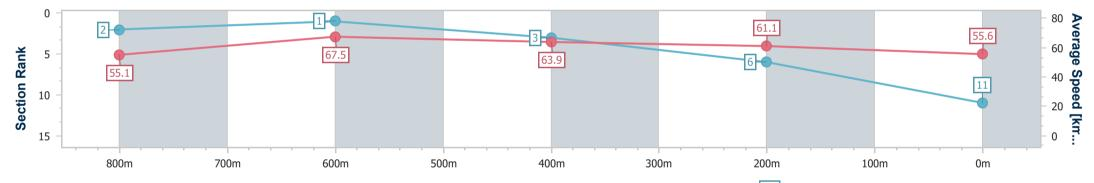
TRIPLESDATA

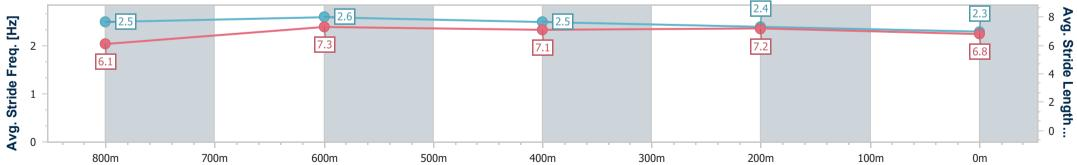
data processed by

Track Rating: Good 4, Weather: Fine, Rail Position: +5m Entire

Section	Overall	800m	600m	400m	200m
Section Times	1:00.10 [11] (0:13.10)	0:47.00 [2] (0:10.82)	0:36.18 [1] (0:11.46)	0:24.72 [3] (0:11.77)	0:12.95 [6] (0:12.95)
Average Speed [km/h]	55.1	67.5	63.9	61.1	55.6
Top Speed [km/h]	70.1	70.1	64.9	62.7	59.0
Avg. Dist. to Rail [m]	8.4	3.7	2.8	3.5	4.1
Avg. Stride Freq. [Hz]	2.5	2.6	2.5	2.4	2.3
Avg. Stride Length [m]	6.1	7.3	7.1	7.2	6.8

RACING GUEENSLAND





Report Created: Fri 4 October 2024 18:32 GMT+10

[] Ranking at each section and finish

-:--- No data available at this section

NA No data available

Horse/Jockey Name	Braidwood Queen
Final Rank	12
Fastest Section Time (Section)	0:10.99 (800m)
Top Speed [km/h] (Section)	68.5 (Overall)
Race State	Finished

Race 2: Boss Building Maintenance Maiden Plate - 1000m 04 October 2024 - 18:11



Page 14/14

TRIPLESDATA

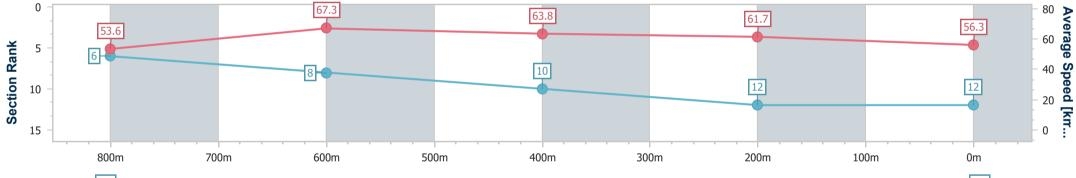
Track Rating: Good 4, Weather: Fine, Rail Position: +5m Entire

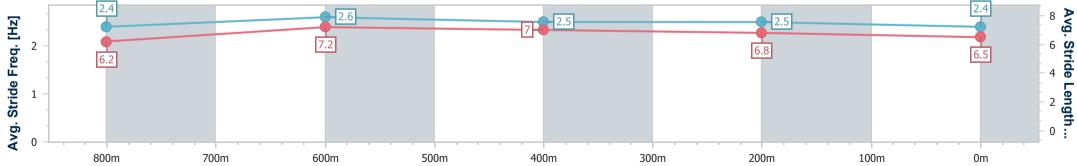
data processed by

(SA)

Section	Overall	800m	600m	400m	200m
Section Times	1:00.48 [12] (0:13.45)	0:47.03 [6] (0:10.99)	0:36.04 [8] (0:11.58)	0:24.46 [10] (0:11.66)	0:12.80 [12] (0:12.80)
Average Speed [km/h]	53.6	67.3	63.8	61.7	56.3
Top Speed [km/h]	68.5	68.4	65.5	63.3	59.7
Avg. Dist. to Rail [m]	8.5	6.2	5.0	5.3	7.1
Avg. Stride Freq. [Hz]	2.4	2.6	2.5	2.5	2.4
Avg. Stride Length [m]	6.2	7.2	7.0	6.8	6.5

RACING GUEENSLAND





Report Created: Fri 4 October 2024 18:32 GMT+10

[] Ranking at each section and finish

-:--- No data available at this section

NA No data available