

Doomben QLD Professional

Race 1: Officiating at Aquis QTIS Two-Years-Old Plate - 1050m

05 October 2024 - 12:14



Track Rating: Good 4, Weather: Fine, Rail Position: +4m Entire

Section Field		S				Overall 1:01.07 (0:04.82)	1000m 0:56.25 (0:10.70)	800m 0:45.55 (0:10.71)	600m 0:34.84 (0:11.36)	400m 0:23.48 (0:11.39)	200m 0:12.09 (0:12.09)		Last 600m 0:34.84	
Rank	TAE	3 Horse/Jockey	Barrier	Top Speed [km/h]	Fastest Section							Margin		Distance Travelled [m]
1	1	BETTERLUCKNEXTTIME	3	69.3	0:04.85	1:01.07 [1]	0:56.22 [3]	0:45.45 [2]	0:34.57 [2]	0:23.33 [3]	0:12.05 [3]	1:01.07	0:34.57	
		Nikita Beriman		1000m	Overall	(0:04.85)	(0:10.77)	(0:10.88)	(0:11.24)	(0:11.28)	(0:12.05)			
2	3	CROWN THE KING	10	67.9	0:04.93	1:01.25 [2]	0:56.32 [7]	0:44.95 [7]	0:33.88 [7]	0:22.47 [7]	0:11.48 [6]	1.1L	0:33.88	+2
		Angela Jones		800m	Overall	(0:04.93)	(0:11.37)	(0:11.07)	(0:11.41)	(0:10.99)	(0:11.48)			
3	4	LUVA FLUTTA	7	71.2	0:04.82	1:01.28 [3]	0:56.46 [1]	0:45.51 [4]	0:34.72 [3]	0:23.55 [2]	0:12.30 [1]	1.29L	0:34.72	+4
		James Orman		800m	Overall	(0:04.82)	(0:10.95)	(0:10.79)	(0:11.17)	(0:11.25)	(0:12.30)			
4	11	SEQUEL	4	69.1	0:04.84	1:01.47 [4]	0:56.63 [2]	0:45.71 [3]	0:34.64 [4]	0:23.31 [4]	0:12.19 [4]	2.35L	0:34.64	+1
		Kyle Wilson-Taylor		1000m	Overall	(0:04.84)	(0:10.92)	(0:11.07)	(0:11.33)	(0:11.12)	(0:12.19)			
5	2	COOL ARCHIE	1	67.6	0:04.90	1:01.52 [5]	0:56.62 [5]	0:45.55 [6]	0:34.57 [6]	0:23.20 [5]	0:11.91 [5]	2.69L	0:34.57	+0
		Samantha Collett		600m	Overall	(0:04.90)	(0:11.07)	(0:10.98)	(0:11.37)	(0:11.29)	(0:11.91)			
6	15	SOUL INTENT	8	67.3	0:04.96	1:01.70 [6]	0:56.74 [8]	0:45.38 [9]	0:34.29 [8]	0:22.85 [9]	0:11.77 [8]	3.71L	0:34.29	+1
		Noel Callow		800m	Overall	(0:04.96)	(0:11.36)	(0:11.09)	(0:11.44)	(0:11.08)	(0:11.77)			
7	5	MISHANI EXTREME	52	70.4	0:04.86	1:01.89 [7]	0:57.03 [4]	0:46.37 [1]	0:35.66 [1]	0:24.30 [1]	0:12.90 [2]	4.85L	0:35.66	-3
		Georgina Cartwright		1000m	Overall	(0:04.86)	(0:10.66)	(0:10.71)	(0:11.36)	(0:11.40)	(0:12.90)			
8	8	SON OF A LIE	62	67.2	0:05.28	1:02.06 [8]	0:56.78 [10]	0:45.57 [10]	0:34.64 [9]	0:23.24 [8]	0:12.12 [9]	5.85L	0:34.64	-4
		Martin Harley		1000m	Overall	(0:05.28)	(0:11.21)	(0:10.93)	(0:11.40)	(0:11.12)	(0:12.12)			
9	10	INSAIN LADY	2	68.2	0:04.92	1:02.73 [9]	0:57.81 [6]	0:46.80 [5]	0:35.84 [5]	0:24.35 [6]	0:12.92 [7]	9.77L	0:35.84	+4
		Tahlia Fenlon		1000m	Overall	(0:04.92)	(0:11.01)	(0:10.96)	(0:11.49)	(0:11.43)	(0:12.92)			
10	6	RAPID READY	9	68.6	0:05.01	1:03.15 [10]	0:58.14 [9]	0:46.85 [8]	0:35.67 [10]	0:24.10 [10]	0:12.54 [10]	12.24L	0:35.67	+0
		Melea Castle		1000m	Overall	(0:05.01)	(0:11.29)	(0:11.18)	(0:11.57)	(0:11.56)	(0:12.54)			

Scratched: Alabama Charm (#9), Secret Sort (#7), Tinkerbella (#12), Egyptian Goddess (#13), Seven Oceans (#14)

Report Created: Sat 5 October 2024 12:41 GMT+10 (Note: Timing is based on position data)

- [] Ranking at each section and finish
- -:--.-- No data available at this section

NA No data available

SCN Saddle cloth number

DNF Did not finish

DNT Did not track



Page 1/11

	Horse/Jockey Name	Betterlucknexttime
	Final Rank	1
	Fastest Section Time (Section)	0:04.85 (Overall)
	Top Speed [km/h] (Section)	69.3 (1000m)
	Race State	Finished



Race 1: Officiating at Aquis QTIS Two-Years-Old Plate - 1050m

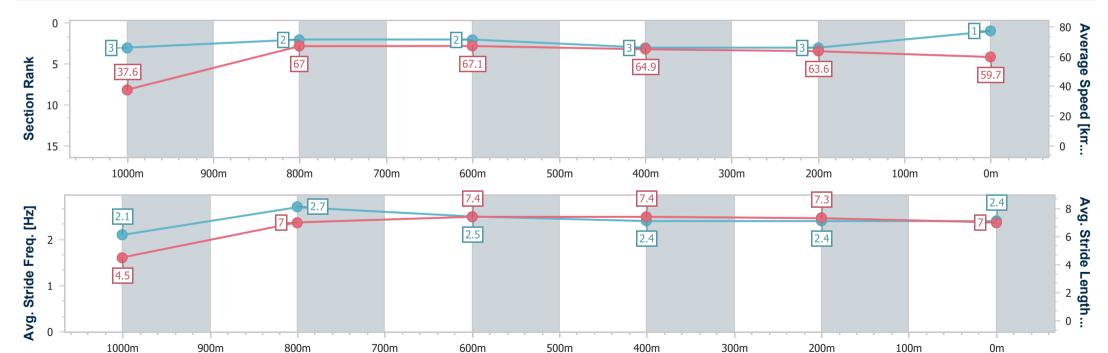


RACING CLUB

05 October 2024 - 12:14 Track Rating: Good 4, Weather: Fine, Rail Position: +4m Entire

Section	Overall	1000m	800m	600m	400m	200m			
Section Times	1:01.07 [1] (0:04.85)	0:56.22 [3] (0:10.77)	0:45.45 [2] (0:10.88)	0:34.57 [2] (0:11.24)	0:23.33 [3] (0:11.28)	0:12.05 [3] (0:12.05)			
Average Speed [km/h]	37.6	67.0	67.1	64.9	63.6	59.7			
Top Speed [km/h]	59.0	69.3	69.1	66.6	65.4	63.0			
Avg. Dist. to Rail [m]	4.3	1.4	2.4	1.9	1.5	1.3			
Avg. Stride Freq. [Hz]	2.1	2.7	2.5	2.4	2.4	2.4			
Avg. Stride Length [m]	4.5	7.0	7.4	7.4	7.3	7.0			

TAB



Report Created: Sat 5 October 2024 12:41 GMT+10

[] Ranking at each section and finish

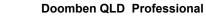
-:--- No data available at this section

NA No data available



Page 2/11

Horse/Jockey Name	Crown The King
Final Rank	2
Fastest Section Time (Section)	0:04.93 (Overall)
Top Speed [km/h] (Section)	67.9 (800m)
Race State	Finished



Race 1: Officiating at Aquis QTIS Two-Years-Old Plate - 1050m

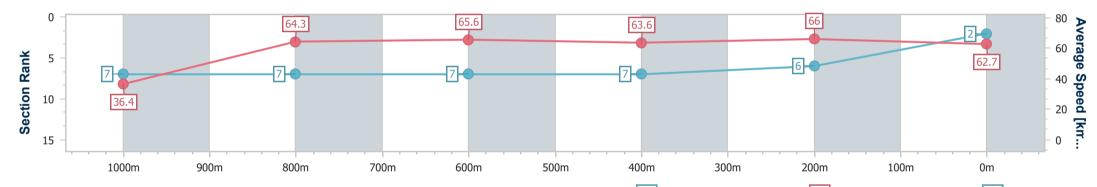


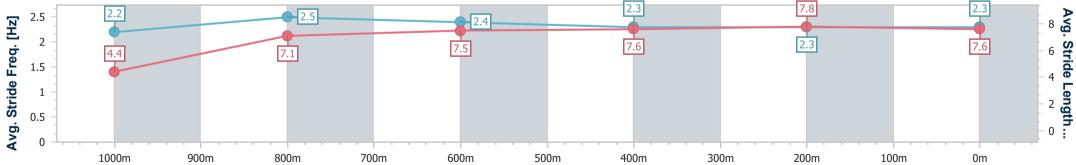
RACING CLUB

05 October 2024 - 12:14 Track Rating: Good 4, Weather: Fine, Rail Position: +4m Entire

Section	Overall	1000m	800m	600m	400m	200m
Section Times	1:01.25 [2] (0:04.93)	0:56.32 [7] (0:11.37)	0:44.95 [7] (0:11.07)	0:33.88 [7] (0:11.41)	0:22.47 [7] (0:10.99)	0:11.48 [6] (0:11.48)
Average Speed [km/h]	36.4	64.3	65.6	63.6	66.0	62.7
Top Speed [km/h]	56.2	65.9	67.9	66.3	67.0	66.8
Avg. Dist. to Rail [m]	10.0	6.3	2.2	1.6	3.9	5.4
Avg. Stride Freq. [Hz]	2.2	2.5	2.4	2.3	2.3	2.3
Avg. Stride Length [m]	4.4	7.1	7.5	7.6	7.8	7.6

TAB





Report Created: Sat 5 October 2024 12:41 GMT+10

[] Ranking at each section and finish


-:--- No data available at this section

NA No data available



Page 3/11

Horse/Jockey Name	Luva Flutta
Final Rank 3 Eastast Section Time (Section) 0:04.82	3
Fastest Section Time (Section)	0:04.82 (Overall)
Top Speed [km/h] (Section)	71.2 (800m)
Race State	Finished



TAB

Doomben QLD Professional

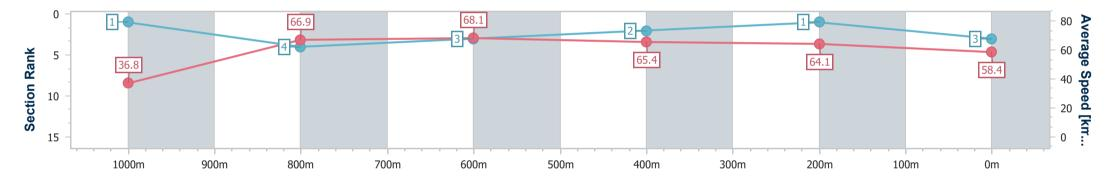
Race 1: Officiating at Aquis QTIS Two-Years-Old Plate - 1050m

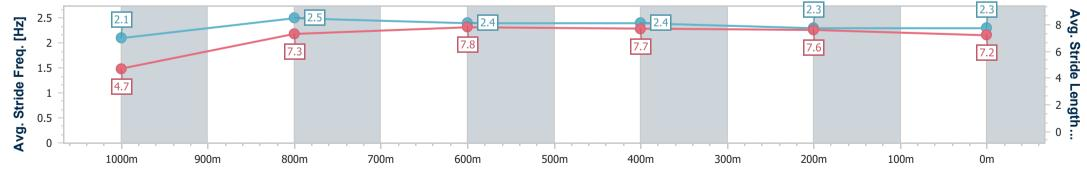


RACING CLUB

05 October 2024 - 12:14 Track Rating: Good 4, Weather: Fine, Rail Position: +4m Entire

Section	Overall	1000m	800m	600m	400m	200m				
Section Times	1:01.28 [3] (0:04.82)	0:56.46 [1] (0:10.95)	0:45.51 [4] (0:10.79)	0:34.72 [3] (0:11.17)	0:23.55 [2] (0:11.25)	0:12.30 [1] (0:12.30)				
Average Speed [km/h]	36.8	66.9	68.1	65.4	64.1	58.4				
Top Speed [km/h]	58.7	71.2	71.2	67.6	65.9	61.3				
Avg. Dist. to Rail [m]	6.8	5.9	4.1	2.6	1.0	1.8				
Avg. Stride Freq. [Hz]	2.1	2.5	2.4	2.4	2.3	2.3				
Avg. Stride Length [m]	4.7	7.3	7.8	7.7	7.6	7.2				





Report Created: Sat 5 October 2024 12:41 GMT+10

[] Ranking at each section and finish

-:--- No data available at this section

NA No data available



Page 4/11

		Horse/Jockey Name	Sequel				
		Final Rank	4				
		Fastest Section Time (Section)	0:04.84 (Overall)				
-		Top Speed [km/h] (Section)	69.1 (1000m)				
	Race State	Finished					



Race 1: Officiating at Aquis QTIS Two-Years-Old Plate - 1050m

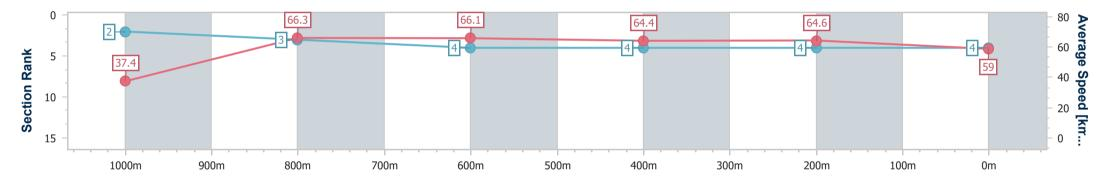


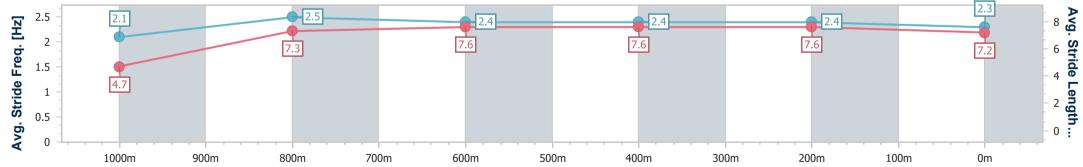
RACING CLUB

05 October 2024 - 12:14 Track Rating: Good 4, Weather: Fine, Rail Position: +4m Entire

Section	Overall	1000m	800m	600m	400m	200m			
Section Times	1:01.47 [4] (0:04.84)	0:56.63 [2] (0:10.92)	0:45.71 [3] (0:11.07)	0:34.64 [4] (0:11.33)	0:23.31 [4] (0:11.12)	0:12.19 [4] (0:12.19)			
Average Speed [km/h]	37.4	66.3	66.1	64.4	64.6	59.0			
Top Speed [km/h]	58.8	69.1	67.7	66.0	66.4	62.2			
Avg. Dist. to Rail [m]	4.7	2.3	3.6	2.5	2.4	3.9			
Avg. Stride Freq. [Hz]	2.1	2.5	2.4	2.4	2.4	2.3			
Avg. Stride Length [m]	4.7	7.3	7.6	7.6	7.6	7.2			

TAB





Report Created: Sat 5 October 2024 12:41 GMT+10

[] Ranking at each section and finish

-:--- No data available at this section

NA No data available



Page 5/11

Horse/Jockey Name	Cool Archie
Final Rank	5
Fastest Section Time (Section)	0:04.90 (Overall)
Top Speed [km/h] (Section)	67.6 (600m)
Race State	Finished



Race 1: Officiating at Aquis QTIS Two-Years-Old Plate - 1050m 05 October 2024 - 12:14 B

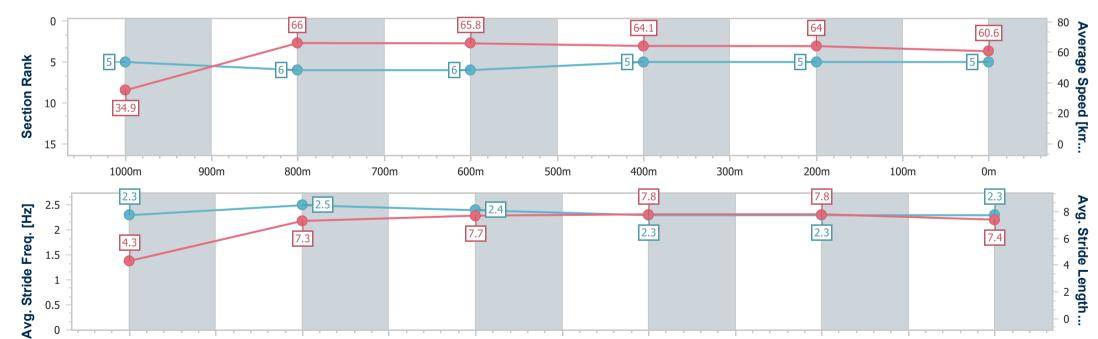


RACING CLUB

Track Rating: Good 4, Weather: Fine, Rail Position: +4m Entire

Section	Overall	1000m	800m	600m	400m	200m				
Section Times	1:01.52 [5] (0:04.90)	0:56.62 [5] (0:11.07)	0:45.55 [6] (0:10.98)	0:34.57 [6] (0:11.37)	0:23.20 [5] (0:11.29)	0:11.91 [5] (0:11.91)				
Average Speed [km/h]	34.9	66.0	65.8	64.1	64.0	60.6				
Top Speed [km/h]	35.1	66.9	67.5	67.6	64.6	64.3				
Avg. Dist. to Rail [m]	1.1	1.1	2.6	1.8	0.8	1.4				
Avg. Stride Freq. [Hz]	2.3	2.5	2.4	2.3	2.3	2.3				
Avg. Stride Length [m]	4.3	7.3	7.7	7.8	7.8	7.4				

TAB



500m

400m

300m

200m

Report Created: Sat 5 October 2024 12:41 GMT+10

900m

800m

700m

600m

1000m

[] Ranking at each section and finish

-:--- No data available at this section

NA No data available

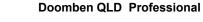


0m

100m

Page 6/11

Horse/Jockey Name	Soul Intent
Final Rank	6
Fastest Section Time (Section)	0:04.96 (Overall)
Top Speed [km/h] (Section)	67.3 (800m)
Race State	Finished



Race 1: Officiating at Aquis QTIS Two-Years-Old Plate - 1050m 05 October 2024 - 12:14 B

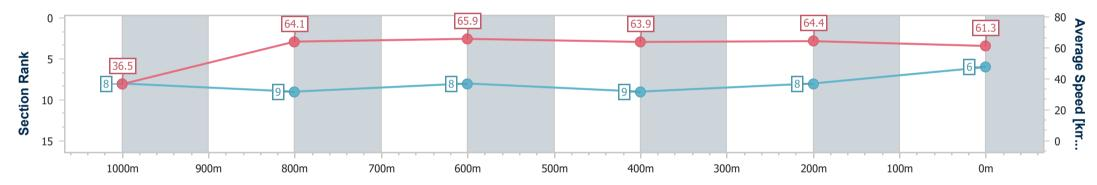


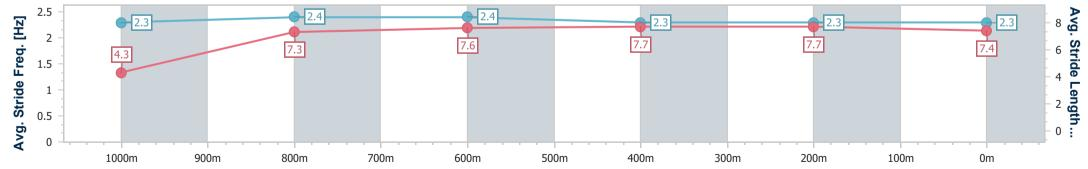
RACING CLUB

Track Rating: Good 4, Weather: Fine, Rail Position: +4m Entire

Section	Overall	1000m	800m	600m	400m	200m
Section Times	1:01.70 [6] (0:04.96)	0:56.74 [8] (0:11.36)	0:45.38 [9] (0:11.09)	0:34.29 [8] (0:11.44)	0:22.85 [9] (0:11.08)	0:11.77 [8] (0:11.77)
Average Speed [km/h]	36.5	64.1	65.9	63.9	64.4	61.3
Top Speed [km/h]	58.3	66.6	67.3	66.7	65.9	64.8
Avg. Dist. to Rail [m]	7.8	4.9	3.9	2.3	1.7	0.6
Avg. Stride Freq. [Hz]	2.3	2.4	2.4	2.3	2.3	2.3
Avg. Stride Length [m]	4.3	7.3	7.6	7.7	7.7	7.4

TAB





Report Created: Sat 5 October 2024 12:41 GMT+10

[] Ranking at each section and finish

-:--- No data available at this section

NA No data available



Page 7/11

Horse/Jockey Name
Final Rank
Fastest Section Time (Section)
Top Speed [km/h] (Section)
Race State

orse/Jockey Name	Mishani Extreme
nal Rank	7
stest Section Time (Section)	0:04.86 (Overall)
p Speed [km/h] (Section)	70.4 (1000m)
ice State	Finished



Race 1: Officiating at Aquis QTIS Two-Years-Old Plate - 1050m 05 October 2024 - 12:14

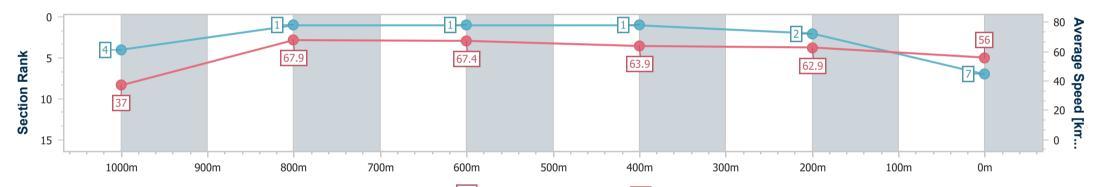


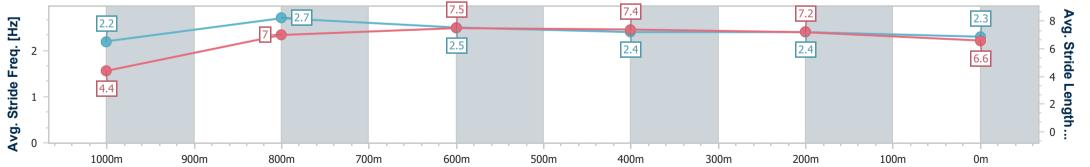
RACING CLUB

Track Rating: Good 4, Weather: Fine, Rail Position: +4m Entire

Section	Overall	1000m	800m	600m	400m	200m				
Section Times	1:01.89 [7] (0:04.86)	0:57.03 [4] (0:10.66)	0:46.37 [1] (0:10.71)	0:35.66 [1] (0:11.36)	0:24.30 [1] (0:11.40)	0:12.90 [2] (0:12.90)				
Average Speed [km/h]	37.0	67.9	67.4	63.9	62.9	56.0				
Top Speed [km/h]	58.5	70.4	68.9	66.3	64.4	60.8				
Avg. Dist. to Rail [m]	5.5	3.2	1.1	1.9	2.5	3.5				
Avg. Stride Freq. [Hz]	2.2	2.7	2.5	2.4	2.4	2.3				
Avg. Stride Length [m]	4.4	7.0	7.5	7.4	7.2	6.6				

TAB





Report Created: Sat 5 October 2024 12:41 GMT+10

[] Ranking at each section and finish

No data available at this section -0----

No data available NA



Page 8/11

Horse/Jockey Name	Son Of A Lie
Final Rank	8
Fastest Section Time (Section)	0:05.28 (Overall)
Top Speed [km/h] (Section)	67.2 (1000m)
Race State	Finished



TAB

Doomben QLD Professional

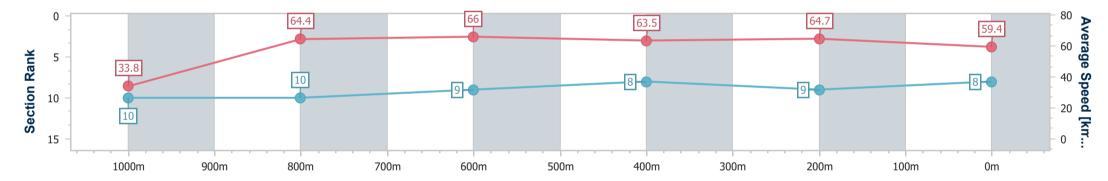
Race 1: Officiating at Aquis QTIS Two-Years-Old Plate - 1050m

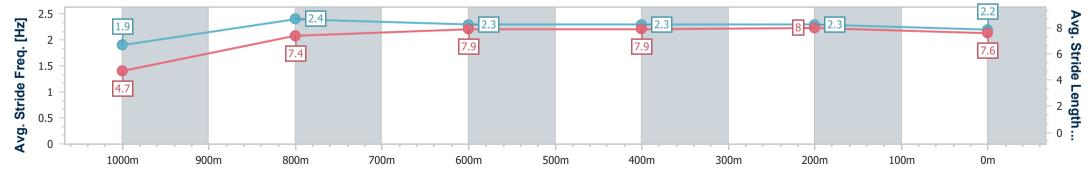


RACING CLUB

05 October 2024 - 12:14 Track Rating: Good 4, Weather: Fine, Rail Position: +4m Entire

Section	Overall	1000m	800m	600m	400m	200m
Section Times	1:02.06 [8] (0:05.28)	0:56.78 [10] (0:11.21)	0:45.57 [10] (0:10.93)	0:34.64 [9] (0:11.40)	0:23.24 [8] (0:11.12)	0:12.12 [9] (0:12.12)
Average Speed [km/h]	33.8	64.4	66.0	63.5	64.7	59.4
Top Speed [km/h]	54.8	67.2	67.2	66.5	65.7	63.8
Avg. Dist. to Rail [m]	5.4	1.4	0.4	0.8	1.2	2.7
Avg. Stride Freq. [Hz]	1.9	2.4	2.3	2.3	2.3	2.2
Avg. Stride Length [m]	4.7	7.4	7.9	7.9	8.0	7.6





Report Created: Sat 5 October 2024 12:41 GMT+10

[] Ranking at each section and finish

-:--- No data available at this section

NA No data available



Page 9/11

Horse/Jockey Name	Insain Lady
Final Rank	9
Fastest Section Time (Section)	0:04.92 (Overall)
Top Speed [km/h] (Section)	68.2 (1000m)
Race State	Finished



Race 1: Officiating at Aquis QTIS Two-Years-Old Plate - 1050m 05 October 2024 - 12:14

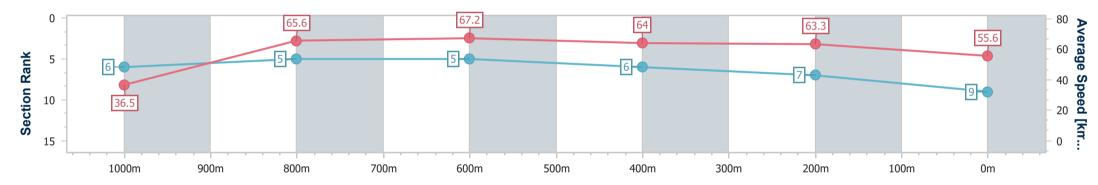


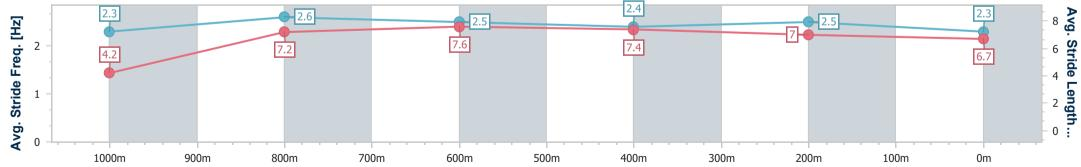
RACING CLUB

Track Rating: Good 4, Weather: Fine, Rail Position: +4m Entire

Section	Overall	1000m	800m	600m	400m	200m
Section Times	1:02.73 [9] (0:04.92)	0:57.81 [6] (0:11.01)	0:46.80 [5] (0:10.96)	0:35.84 [5] (0:11.49)	0:24.35 [6] (0:11.43)	0:12.92 [7] (0:12.92)
Average Speed [km/h]	36.5	65.6	67.2	64.0	63.3	55.6
Top Speed [km/h]	58.0	68.2	68.2	66.0	64.5	60.9
Avg. Dist. to Rail [m]	2.4	1.5	4.9	4.0	2.1	3.0
Avg. Stride Freq. [Hz]	2.3	2.6	2.5	2.4	2.5	2.3
Avg. Stride Length [m]	4.2	7.2	7.6	7.4	7.0	6.7

TAB





Report Created: Sat 5 October 2024 12:41 GMT+10

[] Ranking at each section and finish

-:--- No data available at this section

NA No data available



Page 10/11

Rapid Ready
10
0:05.01 (Overall)
68.6 (1000m)
Finished



Race 1: Officiating at Aquis QTIS Two-Years-Old Plate - 1050m 05 October 2024 - 12:14 B

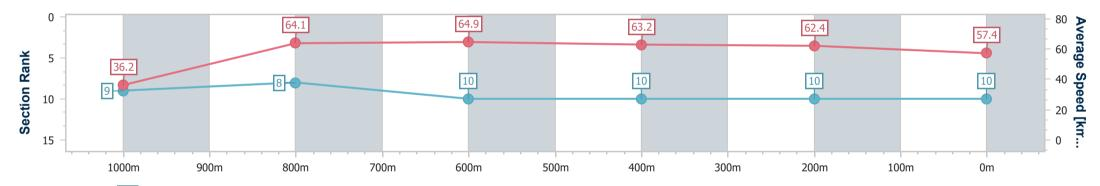


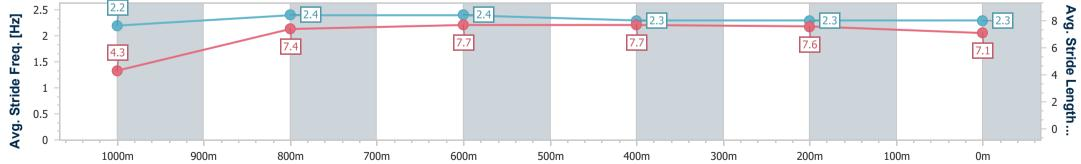
RACING CLUB

Track Rating: Good 4, Weather: Fine, Rail Position: +4m Entire

Section	Overall	1000m	800m	600m	400m	200m				
Section Times	1:03.15 [10] (0:05.01)	0:58.14 [9] (0:11.29)	0:46.85 [8] (0:11.18)	0:35.67 [10] (0:11.57)	0:24.10 [10] (0:11.56)	0:12.54 [10] (0:12.54)				
Average Speed [km/h]	36.2	64.1	64.9	63.2	62.4	57.4				
Top Speed [km/h]	58.2	68.6	68.3	65.1	63.2	60.5				
Avg. Dist. to Rail [m]	8.6	4.1	2.4	2.3	0.4	1.1				
Avg. Stride Freq. [Hz]	2.2	2.4	2.4	2.3	2.3	2.3				
Avg. Stride Length [m]	4.3	7.4	7.7	7.7	7.6	7.1				

TAB





Report Created: Sat 5 October 2024 12:41 GMT+10

[] Ranking at each section and finish

-:--- No data available at this section

NA No data available



Page 11/11