

Doomben QLD Professional

Race 3: Sky Racing Handicap - 1615m

05 October 2024 - 13:23



Track Rating: Good 4, Weather: Fine, Rail Position: +4m Entire

Sectio Field 1		5				Overall 1:36.01 (0:14.88)	1400m 1:21.13 (0:11.70)	1200m 1:09.43 (0:11.78)	1000m 0:57.65 (0:11.77)	800m 0:45.88 (0:11.58)	600m 0:34.30 (0:11.14)	400m 0:23.16 (0:11.27)	Last 600m 0:34.30	
Rank	TAB	B Horse/Jockey	Barrier	Top Speed [km/h]	Fastest Section									Distance Travelled [m]
1	2	JUNIPAL	2	67.5	0:10.87	1:36.01 [1]	1:20.66 [5]	1:08.81 [5]	0:56.94 [5]	0:45.09 [5]	0:33.48 [5]	0:22.30 [5]	0:33.48	
		Ryan Maloney		400m	400m	(0:15.35)	(0:11.85)	(0:11.87)	(0:11.85)	(0:11.61)	(0:11.18)	(0:10.87)		
2	5	KORUTO	1	67.4	0:10.86	1:36.06 [2]	1:20.85 [4]	1:09.06 [3]	0:57.29 [3]	0:45.38 [4]	0:33.63 [4]	0:22.55 [3]	0:33.63	-3
		Angela Jones		400m	400m	(0:15.21)	(0:11.79)	(0:11.77)	(0:11.91)	(0:11.75)	(0:11.08)	(0:10.86)		
3	1	MILITARY EXPERT	5	66.2	0:11.14	1:36.22 [3]	1:21.34 [1]	1:09.64 [1]	0:57.86 [1]	0:46.09 [1]	0:34.51 [1]	0:23.37 [1]	0:34.51	-2
		Jag Guthmann-Chester		400m	600m	(0:14.88)	(0:11.70)	(0:11.78)	(0:11.77)	(0:11.58)	(0:11.14)	(0:11.27)		
4	4	EAGLEMONT	4	66.7	0:10.98	1:36.34 [4]	1:21.16 [3]	1:09.32 [4]	0:57.52 [4]	0:45.68 [3]	0:34.05 [3]	0:23.04 [2]	0:34.05	+3
		Andrew Mallyon		400m	400m	(0:15.18)	(0:11.84)	(0:11.80)	(0:11.84)	(0:11.63)	(0:11.01)	(0:10.98)		
5	6	SEBRING GIRL	6	66.5	0:11.08	1:36.63 [5]	1:21.59 [2]	1:09.85 [2]	0:58.01 [2]	0:46.13 [2]	0:34.38 [2]	0:23.06 [4]	0:34.38	+7
		Nikita Beriman		400m	400m	(0:15.04)	(0:11.74)	(0:11.84)	(0:11.88)	(0:11.75)	(0:11.32)	(0:11.08)		
6	7	IVERSON	3	68.2	0:10.93	1:36.69 [6]	1:21.17 [6]	1:09.31 [6]	0:57.52 [6]	0:45.60 [6]	0:33.87 [6]	0:22.58 [6]	0:33.87	+10
		Samantha Collett		400m	400m	(0:15.52)	(0:11.86)	(0:11.79)	(0:11.92)	(0:11.73)	(0:11.29)	(0:10.93)		

Scratched: Winston Smurfhill (#3)



[] Ranking at each section and finish .:-..- No data available at this section

No data available

NA

SCN Saddle cloth number
DNF Did not finish
DNT Did not track





Doomben QLD Professional

Race 3: Sky Racing Handicap - 1615m

05 October 2024 - 13:23



Track Rating: Good 4, Weather: Fine, Rail Position: +4m Entire

 Section
 200m
 Last 600m

 Field Times
 0:11.89 (0:11.89)
 0:34.30

Rank	TAE	B Horse/Jockey	Barrier	Top Speed [km/h]	Fastest Section		Margin		Distance Travelled [m]
1	2	JUNIPAL	2	67.5	0:10.87	0:11.43 [4]	1:36.01	0:33.48	
		Ryan Maloney		400m	400m	(0:11.43)			
2	5	KORUTO	1	67.4	0:10.86	0:11.69 [3]	0.32L	0:33.63	-3
		Angela Jones		400m	400m	(0:11.69)			
3	1	MILITARY EXPERT	5	66.2	0:11.14	0:12.10 [1]	1.25L	0:34.51	-2
		Jag Guthmann-Chester		400m	600m	(0:12.10)			
4	4	EAGLEMONT	4	66.7	0:10.98	0:12.06 [2]	1.92L	0:34.05	+3
		Andrew Mallyon		400m	400m	(0:12.06)			
5	6	SEBRING GIRL	6	66.5	0:11.08	0:11.98 [5]	3.64L	0:34.38	+7
		Nikita Beriman		400m	400m	(0:11.98)			
6	7	IVERSON	3	68.2	0:10.93	0:11.65 [6]	3.98L	0:33.87	+10
		Samantha Collett		400m	400m	(0:11.65)			

Scratched: Winston Smurfhill (#3)







Horse/Jockey Name	Junipal
Final Rank	1
Fastest Section Time (Section)	0:10.87 (400m)
Top Speed [km/h] (Section)	67.5 (400m)
Race State	Finished



Doomben QLD Professional

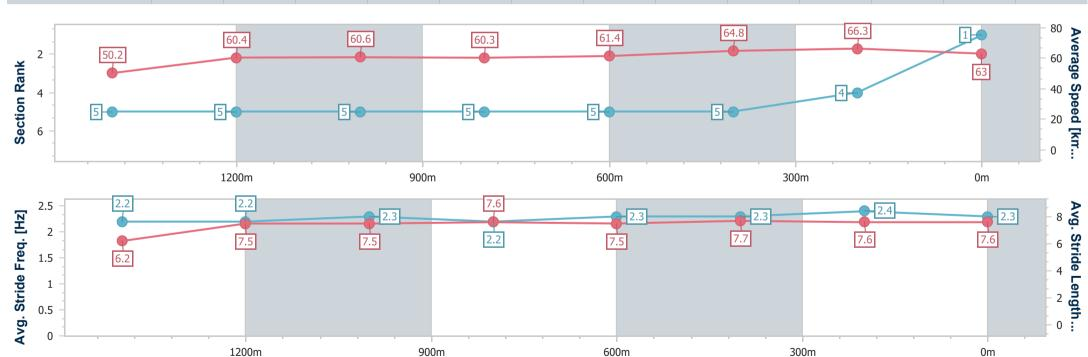
Race 3: Sky Racing Handicap - 1615m





Track Rating: Good 4, Weather: Fine, Rail Position: +4m Entire

Section	Overall	1400m	1200m	1000m	800m	600m	400m	200m			
Section Times	1:36.01 [1] (0:15.35)	1:20.66 [5] (0:11.85)	1:08.81 [5] (0:11.87)	0:56.94 [5] (0:11.85)	0:45.09 [5] (0:11.61)	0:33.48 [5] (0:11.18)	0:22.30 [5] (0:10.87)	0:11.43 [4] (0:11.43)			
Average Speed [km/h]	50.2	60.4	60.6	60.3	61.4	64.8	66.3	63.0			
Top Speed [km/h]	62.1	61.2	61.3	61.3	64.4	66.6	67.5	65.9			
Avg. Dist. to Rail [m]	1.8	1.5	1.5	2.3	1.5	0.6	2.0	4.3			
Avg. Stride Freq. [Hz]	2.2	2.2	2.3	2.2	2.3	2.3	2.4	2.3			
Avg. Stride Length [m]	6.2	7.5	7.5	7.6	7.5	7.7	7.6	7.6			



Report Created: Sat 5 October 2024 13:40 GMT+10

[] Ranking at each section and finish

-:--- No data available at this section

NA No data available





Horse/Jockey Name Final Rank 2 Fastest Section Time (Section) Top Speed [km/h] (Section) Race State Koruto 0:10.86 (400m) 67.4 (400m) Finished



Doomben QLD Professional

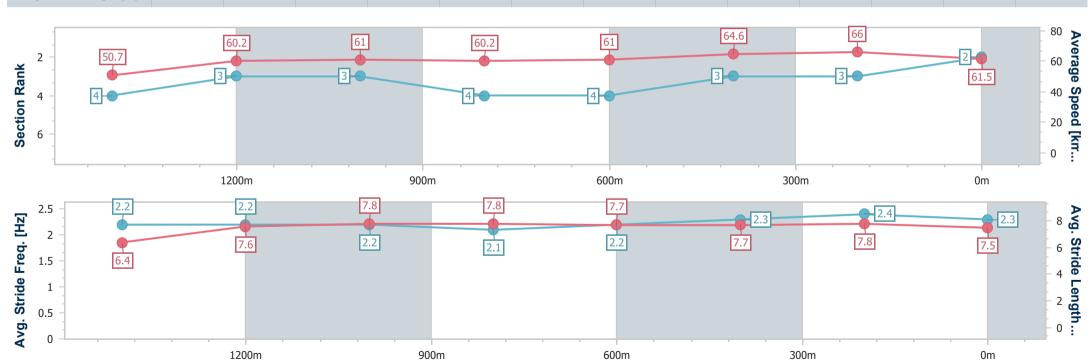
Race 3: Sky Racing Handicap - 1615m







Section	Overall	1400m	1200m	1000m	800m	600m	400m	200m			
Section Times	1:36.06 [2] (0:15.21)	1:20.85 [4] (0:11.79)	1:09.06 [3] (0:11.77)	0:57.29 [3] (0:11.91)	0:45.38 [4] (0:11.75)	0:33.63 [4] (0:11.08)	0:22.55 [3] (0:10.86)	0:11.69 [3] (0:11.69)			
Average Speed [km/h]	50.7	60.2	61.0	60.2	61.0	64.6	66.0	61.5			
Top Speed [km/h]	61.5	61.3	61.9	61.4	64.2	65.8	67.4	65.7			
Avg. Dist. to Rail [m]	0.9	2.5	1.6	1.2	1.4	1.3	0.9	1.6			
Avg. Stride Freq. [Hz]	2.2	2.2	2.2	2.1	2.2	2.3	2.4	2.3			
Avg. Stride Length [m]	6.4	7.6	7.8	7.8	7.7	7.7	7.8	7.5			



Report Created: Sat 5 October 2024 13:40 GMT+10

[] Ranking at each section and finish

-:--- No data available at this section

NA No data available



Page 4/8



Horse/Jockey Name Military Expert Final Rank 3 Fastest Section Time (Section) 0:11.14 (600m) Top Speed [km/h] (Section) 66.2 (400m) Race State Finished



Doomben QLD Professional

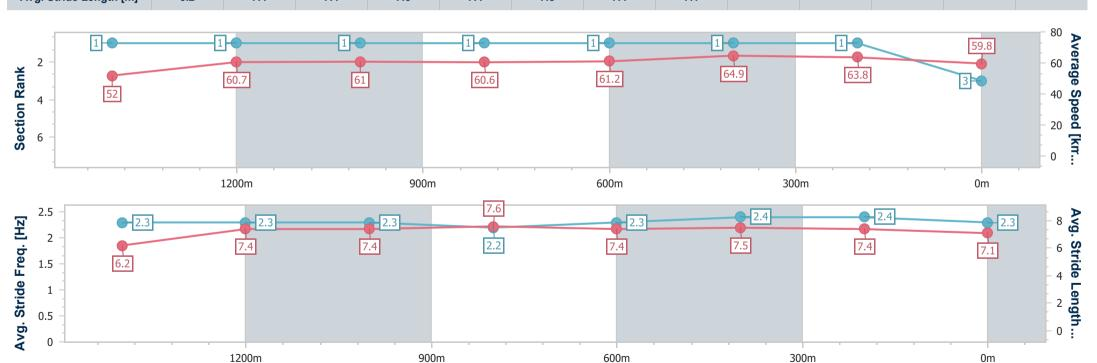
Race 3: Sky Racing Handicap - 1615m



BRISBANE RACING CLUB

Track Rating: Good 4, Weather: Fine, Rail Position: +4m Entire

Section	Overall	1400m	1200m	1000m	800m	600m	400m	200m			
Section Times	1:36.22 [3] (0:14.88)	1:21.34 [1] (0:11.70)	1:09.64 [1] (0:11.78)	0:57.86 [1] (0:11.77)	0:46.09 [1] (0:11.58)	0:34.51 [1] (0:11.14)	0:23.37 [1] (0:11.27)	0:12.10 [1] (0:12.10)			
Average Speed [km/h]	52.0	60.7	61.0	60.6	61.2	64.9	63.8	59.8			
Top Speed [km/h]	62.1	61.4	61.7	61.0	62.9	66.1	66.2	61.9			
Avg. Dist. to Rail [m]	3.4	2.3	3.1	3.2	2.7	0.6	1.2	2.4			
Avg. Stride Freq. [Hz]	2.3	2.3	2.3	2.2	2.3	2.4	2.4	2.3			
Avg. Stride Length [m]	6.2	7.4	7.4	7.6	7.4	7.5	7.4	7.1			



Report Created: Sat 5 October 2024 13:40 GMT+10

No data available at this section

[] Ranking at each section and finish

NA No data available

-0----





Horse/Jockey Name Eaglemont Final Rank 4 Fastest Section Time (Section) 0:10.98 (400m) Top Speed [km/h] (Section) 66.7 (400m) Race State Finished



Doomben QLD Professional

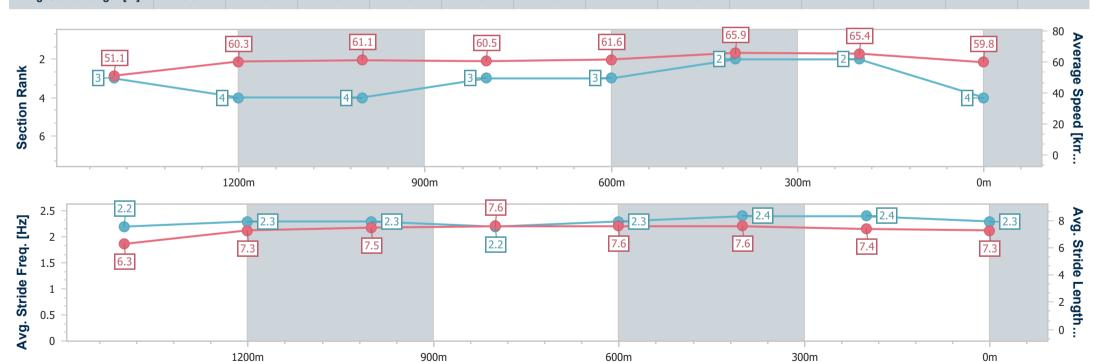
Race 3: Sky Racing Handicap - 1615m







Section	Overall	1400m	1200m	1000m	800m	600m	400m	200m			
Section Times	1:36.34 [4] (0:15.18)	1:21.16 [3] (0:11.84)	1:09.32 [4] (0:11.80)	0:57.52 [4] (0:11.84)	0:45.68 [3] (0:11.63)	0:34.05 [3] (0:11.01)	0:23.04 [2] (0:10.98)	0:12.06 [2] (0:12.06)			
Average Speed [km/h]	51.1	60.3	61.1	60.5	61.6	65.9	65.4	59.8			
Top Speed [km/h]	61.8	61.4	61.8	61.8	65.0	66.7	66.7	64.2			
Avg. Dist. to Rail [m]	1.9	1.2	0.6	1.1	1.1	1.0	1.0	2.3			
Avg. Stride Freq. [Hz]	2.2	2.3	2.3	2.2	2.3	2.4	2.4	2.3			
Avg. Stride Length [m]	6.3	7.3	7.5	7.6	7.6	7.6	7.4	7.3			



Report Created: Sat 5 October 2024 13:40 GMT+10

[] Ranking at each section and finish

-:--- No data available at this section

NA No data available



Page 6/8

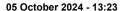


Horse/Jockey Name Final Rank Fastest Section Time (Section) Top Speed [km/h] (Section) Race State Sebring Girl 5 0:11.08 (400m) Finished



Doomben QLD Professional

Race 3: Sky Racing Handicap - 1615m

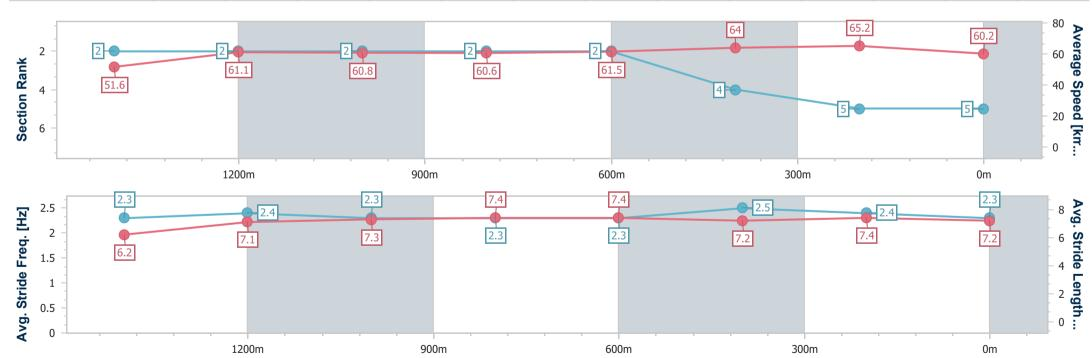




BRISBANE

Track Rating: Good 4, Weather: Fine, Rail Position: +4m Entire

Section	Overall	1400m	1200m	1000m	800m	600m	400m	200m			
Section Times	1:36.63 [5] (0:15.04)	1:21.59 [2] (0:11.74)	1:09.85 [2] (0:11.84)	0:58.01 [2] (0:11.88)	0:46.13 [2] (0:11.75)	0:34.38 [2] (0:11.32)	0:23.06 [4] (0:11.08)	0:11.98 [5] (0:11.98)			
Average Speed [km/h]	51.6	61.1	60.8	60.6	61.5	64.0	65.2	60.2			
Top Speed [km/h]	63.3	63.3	61.4	61.3	63.1	65.1	66.5	63.2			
Avg. Dist. to Rail [m]	4.2	0.6	0.3	0.2	0.8	1.7	1.0	2.9			
Avg. Stride Freq. [Hz]	2.3	2.4	2.3	2.3	2.3	2.5	2.4	2.3			
Avg. Stride Length [m]	6.2	7.1	7.3	7.4	7.4	7.2	7.4	7.2			



Report Created: Sat 5 October 2024 13:40 GMT+10

[] Ranking at each section and finish

-:--- No data available at this section

NA No data available





Horse/Jockey Name Iverson Final Rank 6 Fastest Section Time (Section) 0:10.93 (400m) Top Speed [km/h] (Section) 68.2 (400m) Race State Finished



Doomben QLD Professional

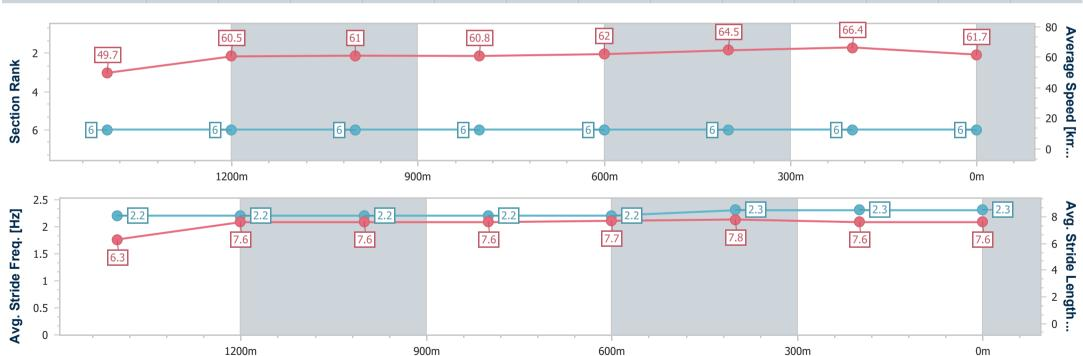
Race 3: Sky Racing Handicap - 1615m







Section	Overall	1400m	1200m	1000m	800m	600m	400m	200m			
Section Times	1:36.69 [6] (0:15.52)	1:21.17 [6] (0:11.86)	1:09.31 [6] (0:11.79)	0:57.52 [6] (0:11.92)	0:45.60 [6] (0:11.73)	0:33.87 [6] (0:11.29)	0:22.58 [6] (0:10.93)	0:11.65 [6] (0:11.65)			
Average Speed [km/h]	49.7	60.5	61.0	60.8	62.0	64.5	66.4	61.7			
Top Speed [km/h]	61.4	61.4	62.2	62.5	63.4	65.3	68.2	65.7			
Avg. Dist. to Rail [m]	1.4	1.1	2.5	1.7	2.1	2.4	4.2	8.0			
Avg. Stride Freq. [Hz]	2.2	2.2	2.2	2.2	2.2	2.3	2.3	2.3			
Avg. Stride Length [m]	6.3	7.6	7.6	7.6	7.7	7.8	7.6	7.6			



Report Created: Sat 5 October 2024 13:40 GMT+10

[] Ranking at each section and finish

-:--- No data available at this section

NA No data available



Page 8/8