

Doomben QLD Professional Race 7: U & U Recruitment Colts, Geldings and Entires BM78 Handicap -1350m 05 October 2024 - 15:43



Track Rating: Good 4, Weather: Fine, Rail Position: +4m Entire

Section Field		;				Overall 1:18.47 (0:11.02)	1200m 1:07.45 (0:11.08)	1000m 0:56.37 (0:11.30)	800m 0:45.07 (0:11.30)	600m 0:33.77 (0:11.09)	400m 0:22.68 (0:10.85)	Last 600m 0:33.77	
Rank	TAB	Horse/Jockey	Barrier	Top Speed [km/h]	Fastest Section								Distance Travelled [m]
1	6	CORFE CASTLE	3	67.4	0:10.85	1:18.47 [1]	1:07.45 [1]	0:56.37 [1]	0:45.07 [1]	0:33.77 [1]	0:22.68 [1]	0:33.77	
		Ryan Maloney		400m	400m	(0:11.02)	(0:11.08)	(0:11.30)	(0:11.30)	(0:11.09)	(0:10.85)		
2	4	BETTCHA THE CROWN	10	67.5	0:10.91	1:18.50 [2]	1:07.27 [2]	0:56.36 [2]	0:44.97 [2]	0:33.63 [2]	0:22.59 [2]	0:33.63	+2
		Samantha Collett		400m	1200m	(0:11.23)	(0:10.91)	(0:11.39)	(0:11.34)	(0:11.04)	(0:10.94)		
3	7	EVOCATOR	12	68.5	0:10.78	1:18.86 [3]	1:06.84 [8]	0:55.78 [8]	0:44.47 [7]	0:33.26 [7]	0:22.33 [7]	0:33.26	+0
		Cody Collis		400m	400m	(0:12.02)	(0:11.06)	(0:11.31)	(0:11.21)	(0:10.93)	(0:10.78)		
4	5	CLYDE	1	65.7	0:11.10	1:18.91 [4]	1:07.68 [3]	0:56.56 [3]	0:45.13 [4]	0:33.89 [4]	0:22.78 [3]	0:33.89	+2
		Marnu Potgieter		600m	400m	(0:11.23)	(0:11.12)	(0:11.43)	(0:11.24)	(0:11.11)	(0:11.10)		
5	1	KRONENBOURG	8	68.1	0:10.91	1:18.92 [5]	1:07.40 [6]	0:56.49 [4]	0:45.16 [3]	0:33.95 [3]	0:22.78 [4]	0:33.95	+2
		James Orman		1200m	1200m	(0:11.52)	(0:10.91)	(0:11.33)	(0:11.21)	(0:11.17)	(0:11.06)		
6	13	KIRIKAN	11	67.9	0:10.86	1:19.13 [6]	1:07.35 [7]	0:56.15 [7]	0:44.67 [8]	0:33.45 [8]	0:22.53 [8]	0:33.45	+3
		Tahlia Fenlon		400m	400m	(0:11.78)	(0:11.20)	(0:11.48)	(0:11.22)	(0:10.92)	(0:10.86)		
7	3	RELEASE THE BEANS	5	67.1	0:11.02	1:19.21 [7]	1:07.83 [4]	0:56.46 [6]	0:45.02 [6]	0:33.84 [6]	0:22.82 [6]	0:33.84	+6
		Noel Callow		400m	600m	(0:11.38)	(0:11.37)	(0:11.44)	(0:11.18)	(0:11.02)	(0:11.03)		
8	10	EBONY KING	4	66.5	0:11.04	1:19.46 [8]	1:08.01 [5]	0:56.80 [5]	0:45.38 [5]	0:34.12 [5]	0:23.08 [5]	0:34.12	-1
		Jag Guthmann-Chester		400m	600m	(0:11.45)	(0:11.21)	(0:11.42)	(0:11.26)	(0:11.04)	(0:11.04)		

Scratched: Baltray (#14), Sir Artie (#2), Black Duke (#8), Bowrider (#9), Midori Beauty (#11), Living Free (#12)

Report Created: Sat 5 October 2024 16:10 GMT+10 (Note: Timing is based on position data)

- [] Ranking at each section and finish
- -:--- No data available at this section

NA No data available

SCN Saddle cloth number

DNF Did not finish

DNT Did not track



Page 1/10



Doomben QLD Professional Race 7: U & U Recruitment Colts, Geldings and Entires BM78 Handicap -1350m 05 October 2024 - 15:43



Track Rating: Good 4, Weather: Fine, Rail Position: +4m Entire

Sectio Field		3				200m 0:11.83 (0:11.83)			Last 600m 0:33.77	
Rank	TAE	B Horse/Jockey	Barrier	Top Speed [km/h]	Fastest Section		Margin			Distance Travelled [m]
1	6	CORFE CASTLE	3	67.4	0:10.85	0:11.83 [1]	1:18.47		0:33.77	
		Ryan Maloney		400m	400m	(0:11.83)				
2	4	BETTCHA THE CROWN	10	67.5	0:10.91	0:11.65 [2]	0.2L		0:33.63	+2
		Samantha Collett		400m	1200m	(0:11.65)				
3	7	EVOCATOR	12	68.5	0:10.78	0:11.55 [5]	2.3L		0:33.26	+0
		Cody Collis		400m	400m	(0:11.55)				
4	5	CLYDE	1	65.7	0:11.10	0:11.68 [4]	2.58L		0:33.89	+2
		Marnu Potgieter		600m	400m	(0:11.68)				
5	1	KRONENBOURG	8	68.1	0:10.91	0:11.72 [3]	2.65L		0:33.95	+2
		James Orman		1200m	1200m	(0:11.72)				
6	13	KIRIKAN	11	67.9	0:10.86	0:11.67 [8]	3.91L		0:33.45	+3
		Tahlia Fenlon		400m	400m	(0:11.67)				
7	3	RELEASE THE BEANS	5	67.1	0:11.02	0:11.79 [6]	4.36L		0:33.84	+6
		Noel Callow		400m	600m	(0:11.79)				
8	10	EBONY KING	4	66.5	0:11.04	0:12.04 [7]	5.81L		0:34.12	-1
		Jag Guthmann-Chester		400m	600m	(0:12.04)				

Scratched: Baltray (#14), Sir Artie (#2), Black Duke (#8), Bowrider (#9), Midori Beauty (#11), Living Free (#12)

Report Created: Sat 5 October 2024 16:10 GMT+10 (Note: Timing is based on position data)

- [] Ranking at each section and finish
- -:--- No data available at this section

NA No data available

SCN Saddle cloth number

DNF Did not finish

DNT Did not track



Page 2/10

Horse/Jockey Name	Corfe Castle
Final Rank	1
Fastest Section Time (Section)	0:10.85 (400m)
Top Speed [km/h] (Section)	67.4 (400m)
Race State	Finished



Doomben QLD Professional

Race 7: U & U Recruitment Colts, Geldings and Entires BM78 Handicap - 1350m 05 October 2024 - 15:43

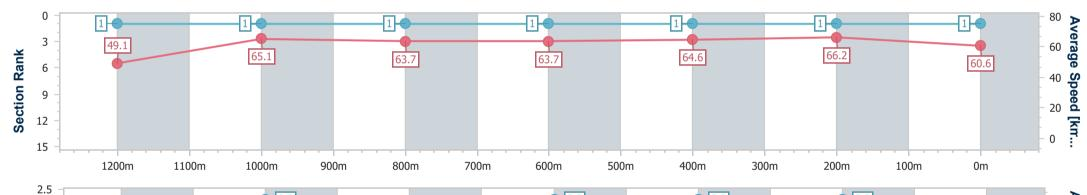


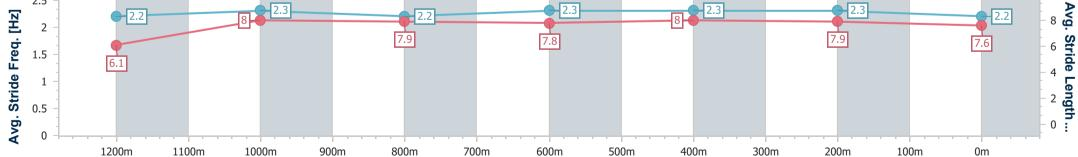
Page 3/10

Track Rating: Good 4, Weather: Fine, Rail Position: +4m Entire

data processed by

Section	Overall	1200m	1000m	800m	600m	400m	200m
Section Times	1:18.47 [1] (0:11.02)	1:07.45 [1] (0:11.08)	0:56.37 [1] (0:11.30)	0:45.07 [1] (0:11.30)	0:33.77 [1] (0:11.09)	0:22.68 [1] (0:10.85)	0:11.83 [1] (0:11.83)
Average Speed [km/h]	49.1	65.1	63.7	63.7	64.6	66.2	60.6
Top Speed [km/h]	63.5	65.5	65.4	65.0	65.2	67.4	64.9
Avg. Dist. to Rail [m]	2.0	0.3	0.2	0.3	0.8	1.4	0.8
Avg. Stride Freq. [Hz]	2.2	2.3	2.2	2.3	2.3	2.3	2.2
Avg. Stride Length [m]	6.1	8.0	7.9	7.8	8.0	7.9	7.6





Report Created: Sat 5 October 2024 16:10 GMT+10

[] Ranking at each section and finish

No data available at this section $\{a_i^*\}_{i=1,\dots,n-1}$

No data available NA

Horse/Jockey Name	Bettcha The Crown
Final Rank	2
Fastest Section Time (Section)	0:10.91 (1200m)
Top Speed [km/h] (Section)	67.5 (400m)
Race State	Finished



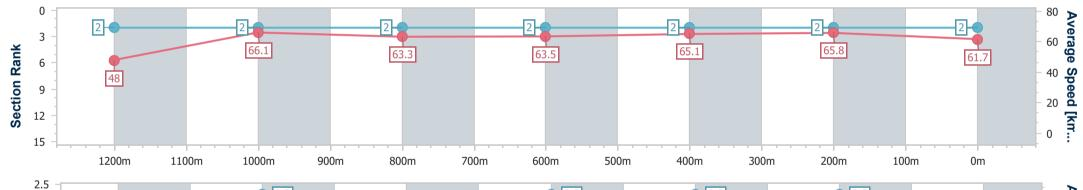
Doomben QLD Professional

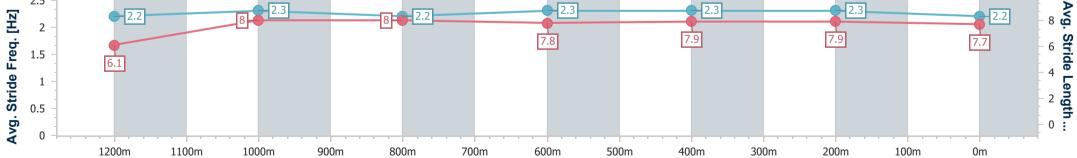
Race 7: U & U Recruitment Colts, Geldings and Entires BM78 Handicap - 1350m 05 October 2024 - 15:43



Track Rating: Good 4, Weather: Fine, Rail Position: +4m Entire

Section	Overall	1200m	1000m	800m	600m	400m	200m
Section Times	1:18.50 [2] (0:11.23)	1:07.27 [2] (0:10.91)	0:56.36 [2] (0:11.39)	0:44.97 [2] (0:11.34)	0:33.63 [2] (0:11.04)	0:22.59 [2] (0:10.94)	0:11.65 [2] (0:11.65)
Average Speed [km/h]	48.0	66.1	63.3	63.5	65.1	65.8	61.7
Top Speed [km/h]	66.2	66.7	65.7	65.7	65.7	67.5	64.3
Avg. Dist. to Rail [m]	5.9	2.0	0.6	0.4	0.5	0.7	1.1
Avg. Stride Freq. [Hz]	2.2	2.3	2.2	2.3	2.3	2.3	2.2
Avg. Stride Length [m]	6.1	8.0	8.0	7.8	7.9	7.9	7.7





Report Created: Sat 5 October 2024 16:10 GMT+10

[] Ranking at each section and finish

No data available at this section $\{a_i^*\}_{i=1,\dots,n-1}$

No data available NA



Page 4/10

E

Т

Horse/Jockey Name	Evocator
Final Rank	3
Fastest Section Time (Section)	0:10.78 (400m)
Fop Speed [km/h] (Section)	68.5 (400m)
Race State	Finished



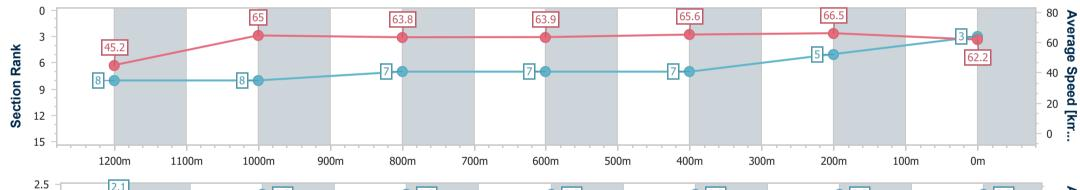
Doomben QLD Professional

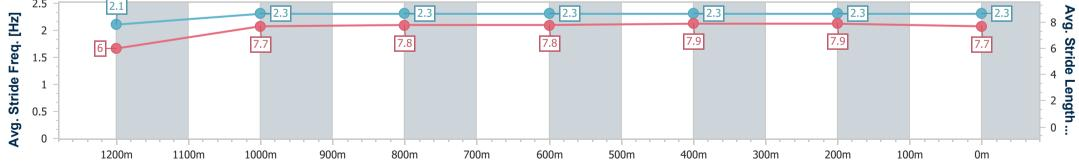
Race 7: U & U Recruitment Colts, Geldings and Entires BM78 Handicap - 1350m 05 October 2024 - 15:43



Track Rating: Good 4, Weather: Fine, Rail Position: +4m Entire

Section	Overall	1200m	1000m	800m	600m	400m	200m		
Section Times	1:18.86 [3] (0:12.02)	1:06.84 [8] (0:11.06)	0:55.78 [8] (0:11.31)	0:44.47 [7] (0:11.21)	0:33.26 [7] (0:10.93)	0:22.33 [7] (0:10.78)	0:11.55 [5] (0:11.55)		
Average Speed [km/h]	45.2	65.0	63.8	63.9	65.6	66.5	62.2		
Top Speed [km/h]	62.0	66.0	65.3	65.1	65.6	68.5	65.6		
Avg. Dist. to Rail [m]	6.1	0.9	0.4	0.4	1.5	1.1	2.2		
Avg. Stride Freq. [Hz]	2.1	2.3	2.3	2.3	2.3	2.3	2.3		
Avg. Stride Length [m]	6.0	7.7	7.8	7.8	7.9	7.9	7.7		





Report Created: Sat 5 October 2024 16:10 GMT+10

[] Ranking at each section and finish

-:--- No data available at this section

NA No data available



Page 5/10

Horse/Jockey Name	Clyde					
Final Rank	4					
Fastest Section Time (Section)	0:11.10 (400m)					
Top Speed [km/h] (Section)	65.7 (600m)					
Race State	Finished					



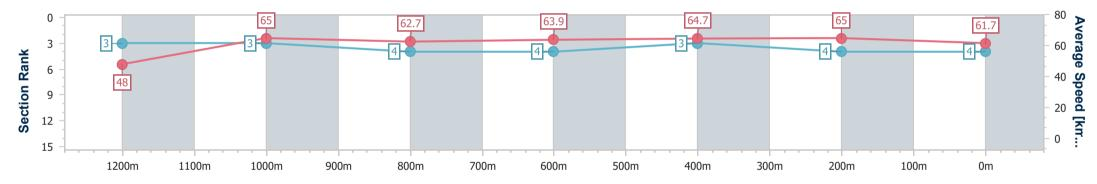
Doomben QLD Professional

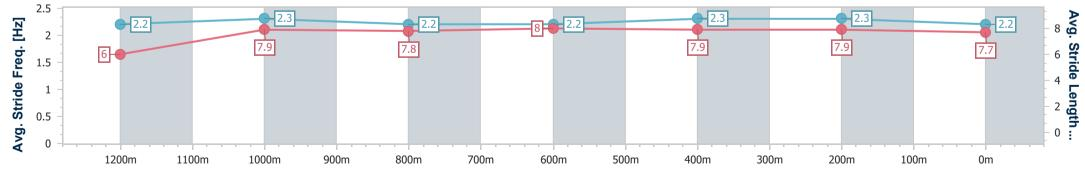
Race 7: U & U Recruitment Colts, Geldings and Entires BM78 Handicap - 1350m 05 October 2024 - 15:43



Track Rating: Good 4, Weather: Fine, Rail Position: +4m Entire

Section	Overall	1200m	1000m	800m	600m	400m	200m
Section Times	1:18.91 [4] (0:11.23)	1:07.68 [3] (0:11.12)	0:56.56 [3] (0:11.43)	0:45.13 [4] (0:11.24)	0:33.89 [4] (0:11.11)	0:22.78 [3] (0:11.10)	0:11.68 [4] (0:11.68)
Average Speed [km/h]	48.0	65.0	62.7	63.9	64.7	65.0	61.7
Top Speed [km/h]	64.7	65.3	64.9	65.6	65.7	65.7	64.4
Avg. Dist. to Rail [m]	1.2	0.8	0.5	0.4	0.4	2.3	5.0
Avg. Stride Freq. [Hz]	2.2	2.3	2.2	2.2	2.3	2.3	2.2
Avg. Stride Length [m]	6.0	7.9	7.8	8.0	7.9	7.9	7.7





Report Created: Sat 5 October 2024 16:10 GMT+10

[] Ranking at each section and finish

-:--- No data available at this section

NA No data available



Page 6/10

Horse/Jockey Name	Kronenbourg
Final Rank	5
Fastest Section Time (Section)	0:10.91 (1200m)
Top Speed [km/h] (Section)	68.1 (1200m)
Race State	Finished



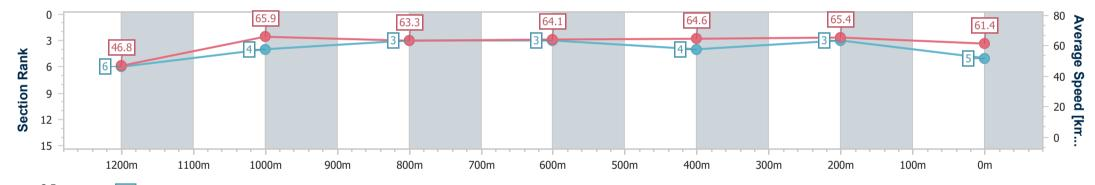
Doomben QLD Professional

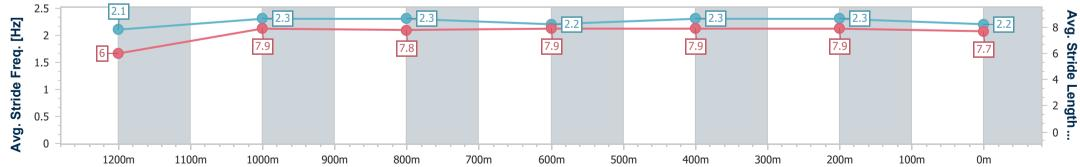
Race 7: U & U Recruitment Colts, Geldings and Entires BM78 Handicap - 1350m 05 October 2024 - 15:43



Track Rating: Good 4, Weather: Fine, Rail Position: +4m Entire

Se	ection	Overall	1200m	1000m	800m	600m	400m	200m	
Sectio	on Times	1:18.92 [5] (0:11.52)	1:07.40 [6] (0:10.91)	0:56.49 [4] (0:11.33)	0:45.16 [3] (0:11.21)	0:33.95 [3] (0:11.17)	0:22.78 [4] (0:11.06)	0:11.72 [3] (0:11.72)	
Average S	Speed [km/h]	46.8	65.9	63.3	64.1	64.6	65.4	61.4	
Top Sp	eed [km/h]	64.9	68.1	65.5	65.9	66.0	66.3	64.0	
Avg. Dist	t. to Rail [m]	2.2	0.5	0.6	0.8	0.9	2.9	2.5	
Avg. Stric	de Freq. [Hz]	2.1	2.3	2.3	2.2	2.3	2.3	2.2	
Avg. Strid	le Length [m]	6.0	7.9	7.8	7.9	7.9	7.9	7.7	





Report Created: Sat 5 October 2024 16:10 GMT+10

[] Ranking at each section and finish

No data available at this section $\{a_i^*\}_{i=1,\dots,n-1}$

No data available NA



Page 7/10

Horse/Jockey Name	Kirikan
Final Rank	6
Fastest Section Time (Section)	0:10.86 (400m)
Top Speed [km/h] (Section)	67.9 (400m)
Race State	Finished



Doomben QLD Professional

Race 7: U & U Recruitment Colts, Geldings and Entires BM78 Handicap - 1350m 05 October 2024 - 15:43



Track Rating: Good 4, Weather: Fine, Rail Position: +4m Entire

200m

100m

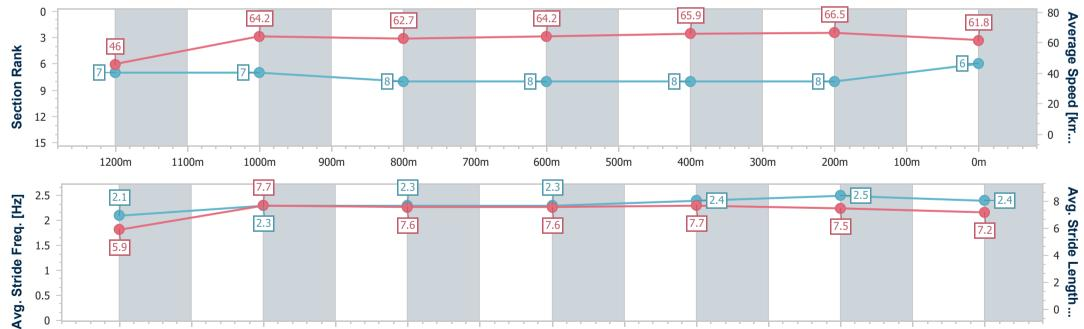
data processed by

0m

Page 8/10

300m

Section	Overall	1200m	1000m	800m	600m	400m	200m			
Section Times	1:19.13 [6] (0:11.78)	1:07.35 [7] (0:11.20)	0:56.15 [7] (0:11.48)	0:44.67 [8] (0:11.22)	0:33.45 [8] (0:10.92)	0:22.53 [8] (0:10.86)	0:11.67 [8] (0:11.67)			
Average Speed [km/h]	46.0	64.2	62.7	64.2	65.9	66.5	61.8			
Top Speed [km/h]	62.9	65.0	63.5	65.5	66.8	67.9	66.2			
Avg. Dist. to Rail [m]	4.9	0.9	0.8	0.3	0.2	3.4	6.9			
Avg. Stride Freq. [Hz]	2.1	2.3	2.3	2.3	2.4	2.5	2.4			
Avg. Stride Length [m]	5.9	7.7	7.6	7.6	7.7	7.5	7.2			



600m

500m

400m

800m

700m

900m

Report Created: Sat 5 October 2024 16:10 GMT+10

1100m

1000m

[] Ranking at each section and finish

1200m

-:--- No data available at this section

NA No data available

	Horse/Jockey Name	Release The Beans
	Final Rank	7
	Fastest Section Time (Section)	0:11.02 (600m)
· •	Top Speed [km/h] (Section)	67.1 (400m)
	Race State	Finished



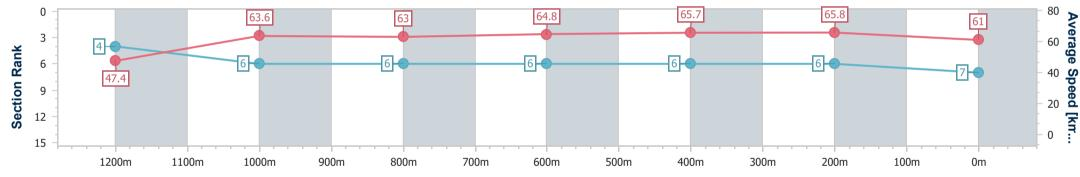
Doomben QLD Professional

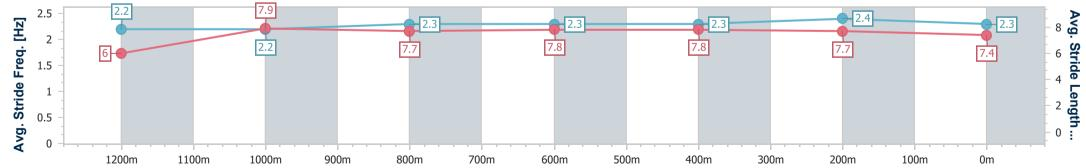
Race 7: U & U Recruitment Colts, Geldings and Entires BM78 Handicap - 1350m 05 October 2024 - 15:43



Track Rating: Good 4, Weather: Fine, Rail Position: +4m Entire

Section	Overall	1200m	1000m	800m	600m	400m	200m			
Section Times	1:19.21 [7] (0:11.38)	1:07.83 [4] (0:11.37)	0:56.46 [6] (0:11.44)	0:45.02 [6] (0:11.18)	0:33.84 [6] (0:11.02)	0:22.82 [6] (0:11.03)	0:11.79 [6] (0:11.79)			
Average Speed [km/h]	47.4	63.6	63.0	64.8	65.7	65.8	61.0			
Top Speed [km/h]	63.1	64.0	63.6	65.9	66.7	67.1	63.9			
Avg. Dist. to Rail [m]	4.3	2.3	1.8	0.8	1.3	3.9	6.5			
Avg. Stride Freq. [Hz]	2.2	2.2	2.3	2.3	2.3	2.4	2.3			
Avg. Stride Length [m]	6.0	7.9	7.7	7.8	7.8	7.7	7.4			





Report Created: Sat 5 October 2024 16:10 GMT+10

[] Ranking at each section and finish

-:--- No data available at this section

NA No data available



Page 9/10

Horse/Jockey Name	Ebony King
Final Rank	8
Fastest Section Time (Section)	0:11.04 (600m)
Top Speed [km/h] (Section)	66.5 (400m)
Race State	Finished



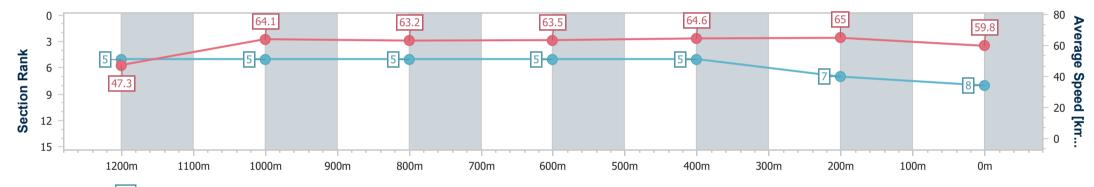
Doomben QLD Professional

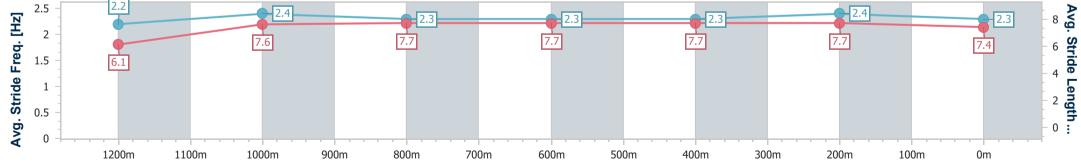
Race 7: U & U Recruitment Colts, Geldings and Entires BM78 Handicap - 1350m 05 October 2024 - 15:43



Track Rating: Good 4, Weather: Fine, Rail Position: +4m Entire

Section	Overall	1200m	1000m	800m	600m	400m	200m			
Section Times	1:19.46 [8] (0:11.45)	1:08.01 [5] (0:11.21)	0:56.80 [5] (0:11.42)	0:45.38 [5] (0:11.26)	0:34.12 [5] (0:11.04)	0:23.08 [5] (0:11.04)	0:12.04 [7] (0:12.04)			
Average Speed [km/h]	47.3	64.1	63.2	63.5	64.6	65.0	59.8			
Top Speed [km/h]	63.6	66.4	65.3	65.4	65.6	66.5	63.5			
Avg. Dist. to Rail [m]	2.5	0.9	0.6	1.1	1.7	1.0	0.8			
Avg. Stride Freq. [Hz]	2.2	2.4	2.3	2.3	2.3	2.4	2.3			
Avg. Stride Length [m]	6.1	7.6	7.7	7.7	7.7	7.7	7.4			





Report Created: Sat 5 October 2024 16:10 GMT+10

[] Ranking at each section and finish

No data available at this section $\{a_i^*\}_{i=1,\dots,n-1}$

No data available NA



Page 10/10