

## Toowoomba QLD Professional

## Race 2: Chia-Sheng Chui Class 2 Handicap - 1000m

05 October 2024 - 18:13

Track Rating: Good 4, Weather: Fine, Rail Position: +3m Entire



Sectio Field 1		<b>;</b>				Overall 0:59.16 (0:13.66)	800m 0:45.50 (0:10.68)	600m 0:34.82 (0:11.18)	400m 0:23.64 (0:11.62)	200m 0:12.02 (0:12.02)		Last 600m 0:34.82	
Rank	TAB	Horse/Jockey	Barrier	Top Speed [km/h]	Fastest Section						Margin		Distance Travelled [m]
1	7	THAT'S AN EXTRA	1	68.3	0:10.54	0:59.16 [1]	0:45.11 [4]	0:34.57 [3]	0:23.53 [3]	0:12.02 [1]	0:59.16	0:34.57	
		Les Tilley		800m	800m	(0:14.05)	(0:10.54)	(0:11.04)	(0:11.51)	(0:12.02)			
2	3	KWAMI	2	68.6	0:10.68	0:59.64 [2]	0:45.47 [7]	0:34.79 [4]	0:23.88 [4]	0:12.26 [4]	2.8L	0:34.79	+5
		Kenji Yoshida		800m	800m	(0:14.17)	(0:10.68)	(0:10.91)	(0:11.62)	(0:12.26)			
3	2	MASTER GEE	5	69.3	0:10.81	0:59.72 [3]	0:45.57 [6]	0:34.76 [7]	0:23.58 [6]	0:12.01 [6]	3.2L	0:34.76	+11
		Rob Thorburn		800m	800m	(0:14.15)	(0:10.81)	(0:11.18)	(0:11.57)	(0:12.01)			
4	5	MACHINE HEAD	4	68.9	0:10.68	0:59.78 [4]	0:46.12 [1]	0:35.44 [1]	0:24.23 [2]	0:12.64 [2]	3.4L	0:35.44	+6
		Nathan Fazackerley		Overall	800m	(0:13.66)	(0:10.68)	(0:11.21)	(0:11.59)	(0:12.64)			
5	6	FLUDWAY	9	68.1	0:10.98	0:59.93 [5]	0:45.74 [8]	0:34.76 [9]	0:23.47 [8]	0:12.07 [7]	4.2L	0:34.76	+12
		Karl Zechner		800m	800m	(0:14.19)	(0:10.98)	(0:11.29)	(0:11.40)	(0:12.07)			
6	8	HUSS ON FIRST	3	67.9	0:10.80	0:59.99 [6]	0:45.86 [5]	0:35.06 [6]	0:23.73 [7]	0:12.09 [8]	4.5L	0:35.06	+5
		Jake Molloy		800m	800m	(0:14.13)	(0:10.80)	(0:11.33)	(0:11.64)	(0:12.09)			
7	4	SECRET SPY	6	67.8	0:10.67	1:00.04 [7]	0:45.62 [9]	0:34.95 [8]	0:24.03 [5]	0:12.40 [5]	4.7L	0:34.95	-1
		Landan Sykes		600m	800m	(0:14.42)	(0:10.67)	(0:10.92)	(0:11.63)	(0:12.40)			
8	9	LETS DANCE JANDY	8	68.6	0:10.72	1:00.11 [8]	0:46.38 [2]	0:35.66 [2]	0:24.59 [1]	0:12.92 [3]	5L	0:35.66	+9
		Olivia Kendal		800m	800m	(0:13.73)	(0:10.72)	(0:11.07)	(0:11.67)	(0:12.92)			
9	1	BELLA BABE	10	67.1	0:10.91	1:00.28 [9]	0:45.82 [10]	0:34.91 [10]	0:23.74 [9]	0:12.37 [9]	6L	0:34.91	+10
		Nozi Tomizawa		800m	800m	(0:14.46)	(0:10.91)	(0:11.17)	(0:11.37)	(0:12.37)			
10	11	VIENNESE LOVER	7	70.3	0:10.83	1:03.07 [10]	0:49.04 [3]	0:38.21 [5]	0:26.52 [10]	0:13.81 [10]	22.3L	0:38.21	+12
		Luke Tarrant		Overall	800m	(0:14.03)	(0:10.83)	(0:11.69)	(0:12.71)	(0:13.81)			

Scratched: Mr Evans (#13), Eye Wanted (#12), Hokusai (#10)

Report Created: Sat 5 October 2024 18:37 GMT+10 (Note: Timing is based on position data)

[] Ranking at each section and finish No data available at this section

No data available NA

SCN Saddle cloth number DNF Did not finish

DNT Did not track



Page 1/11



## Horse/Jockey Name That's An Extra Final Rank 1 Fastest Section Time (Section) Top Speed [km/h] (Section) Race State That's An Extra 0:10.54 (800m) Finished



### Toowoomba QLD Professional

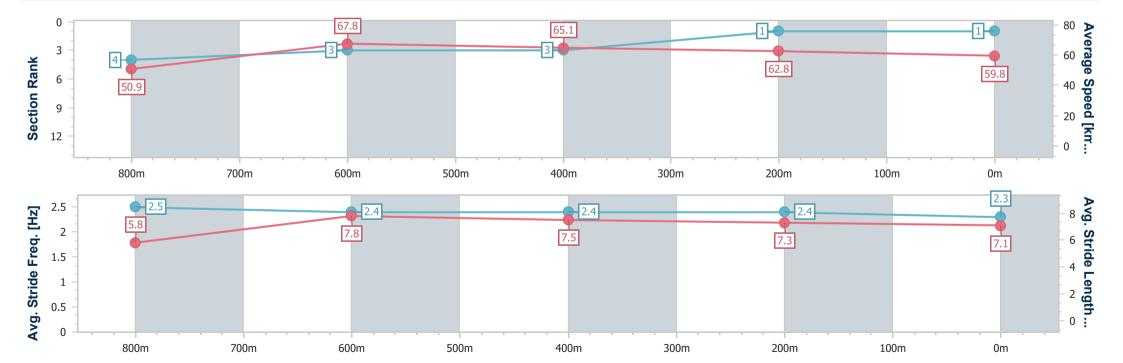
Race 2: Chia-Sheng Chui Class 2 Handicap - 1000m



05 October 2024 - 18:13

Track Rating: Good 4, Weather: Fine, Rail Position: +3m Entire

Section	Overall	800m	600m	400m	200m
Section Times	0:59.16 [1] (0:14.05)	0:45.11 [4] (0:10.54)	0:34.57 [3] (0:11.04)	0:23.53 [3] (0:11.51)	0:12.02 [1] (0:12.02)
Average Speed [km/h]	50.9	67.8	65.1	62.8	59.8
Top Speed [km/h]	66.6	68.3	67.4	64.1	62.2
Avg. Dist. to Rail [m]	1.8	2.1	0.9	1.5	1.2
Avg. Stride Freq. [Hz]	2.5	2.4	2.4	2.4	2.3
Avg. Stride Length [m]	5.8	7.8	7.5	7.3	7.1



Report Created: Sat 5 October 2024 18:37 GMT+10

[] Ranking at each section and finish

-:--- No data available at this section

NA No data available



Page 2/11



# Horse/Jockey Name Kwami Final Rank 2 Fastest Section Time (Section) 0:10.68 (800m) Top Speed [km/h] (Section) 68.6 (800m) Race State Finished



### Toowoomba QLD Professional

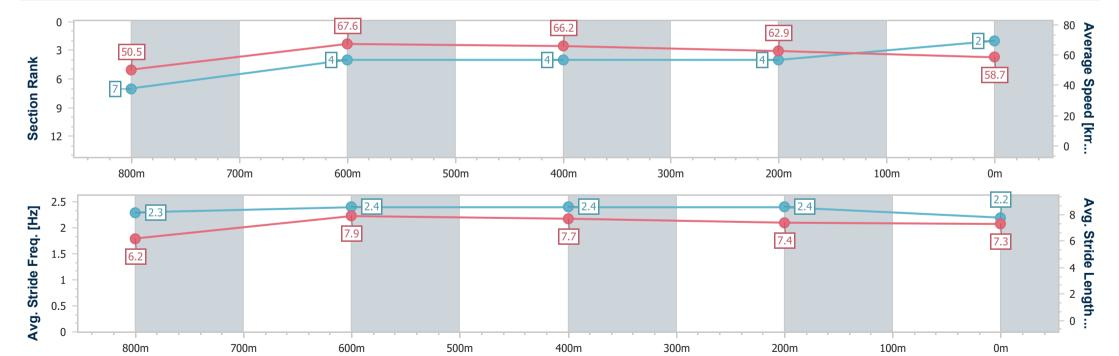
Race 2: Chia-Sheng Chui Class 2 Handicap - 1000m



05 October 2024 - 18:13

Track Rating: Good 4, Weather: Fine, Rail Position: +3m Entire

Section	Overall	800m	600m	400m	200m
Section Times	0:59.64 [2] (0:14.17)	0:45.47 [7] (0:10.68)	0:34.79 [4] (0:10.91)	0:23.88 [4] (0:11.62)	0:12.26 [4] (0:12.26)
Average Speed [km/h]	50.5	67.6	66.2	62.9	58.7
Top Speed [km/h]	67.6	68.6	68.4	65.8	61.6
Avg. Dist. to Rail [m]	1.2	0.6	1.2	3.7	2.1
Avg. Stride Freq. [Hz]	2.3	2.4	2.4	2.4	2.2
Avg. Stride Length [m]	6.2	7.9	7.7	7.4	7.3



Report Created: Sat 5 October 2024 18:37 GMT+10

[] Ranking at each section and finish

-:--- No data available at this section

NA No data available



Page 3/11



# Horse/Jockey Name Master Gee Final Rank 3 Fastest Section Time (Section) 0:10.81 (800m) Top Speed [km/h] (Section) 69.3 (800m) Race State Finished



### Toowoomba QLD Professional

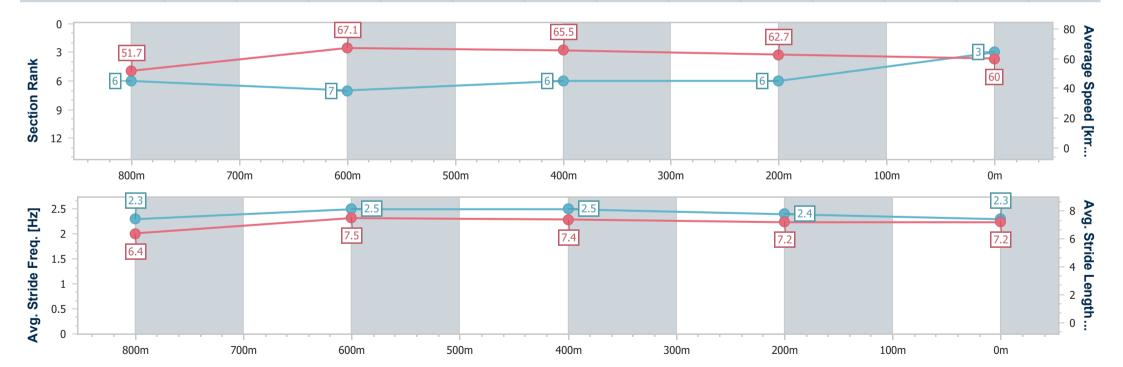
Race 2: Chia-Sheng Chui Class 2 Handicap - 1000m



05 October 2024 - 18:13

Track Rating: Good 4, Weather: Fine, Rail Position: +3m Entire

Section	Overall	800m	600m	400m	200m
Section Times	0:59.72 [3] (0:14.15)	0:45.57 [6] (0:10.81)	0:34.76 [7] (0:11.18)	0:23.58 [6] (0:11.57)	0:12.01 [6] (0:12.01)
Average Speed [km/h]	51.7	67.1	65.5	62.7	60.0
Top Speed [km/h]	68.1	69.3	66.5	64.4	62.9
Avg. Dist. to Rail [m]	4.7	3.0	2.8	2.7	2.8
Avg. Stride Freq. [Hz]	2.3	2.5	2.5	2.4	2.3
Avg. Stride Length [m]	6.4	7.5	7.4	7.2	7.2



Report Created: Sat 5 October 2024 18:37 GMT+10

[] Ranking at each section and finish

-:--- No data available at this section

NA No data available



Page 4/11



## Horse/Jockey Name Machine Head Final Rank 4 Fastest Section Time (Section) 0:10.68 (800m) Top Speed [km/h] (Section) 68.9 (Overall) Race State Finished



### Toowoomba QLD Professional

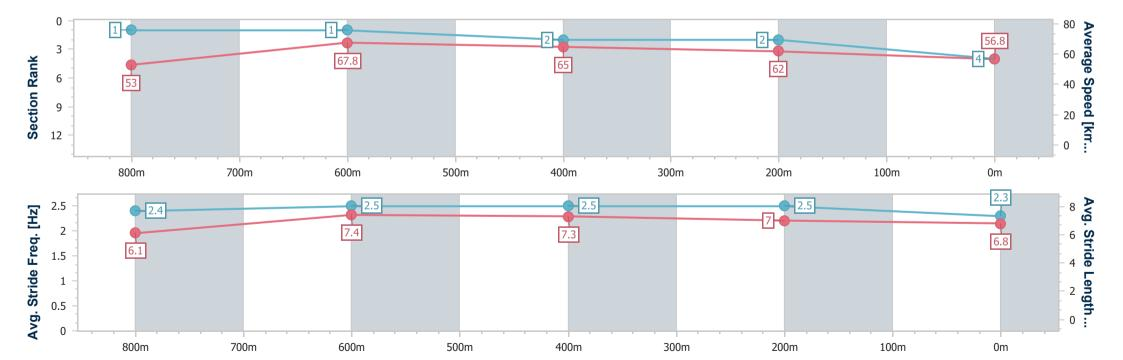
Race 2: Chia-Sheng Chui Class 2 Handicap - 1000m



05 October 2024 - 18:13

Track Rating: Good 4, Weather: Fine, Rail Position: +3m Entire

Section	Overall	800m	600m	400m	200m
Section Times	0:59.78 [4] (0:13.66)	0:46.12 [1] (0:10.68)	0:35.44 [1] (0:11.21)	0:24.23 [2] (0:11.59)	0:12.64 [2] (0:12.64)
Average Speed [km/h]	53.0	67.8	65.0	62.0	56.8
Top Speed [km/h]	68.9	68.3	67.4	63.3	60.0
Avg. Dist. to Rail [m]	2.8	2.1	2.1	1.2	1.7
Avg. Stride Freq. [Hz]	2.4	2.5	2.5	2.5	2.3
Avg. Stride Length [m]	6.1	7.4	7.3	7.0	6.8



Report Created: Sat 5 October 2024 18:37 GMT+10

[] Ranking at each section and finish

-:--- No data available at this section

NA No data available



Page 5/11



## Horse/Jockey Name Fludway Final Rank 5 Fastest Section Time (Section) 0:10.98 (800m) Top Speed [km/h] (Section) 68.1 (800m) Race State Finished



### Toowoomba QLD Professional

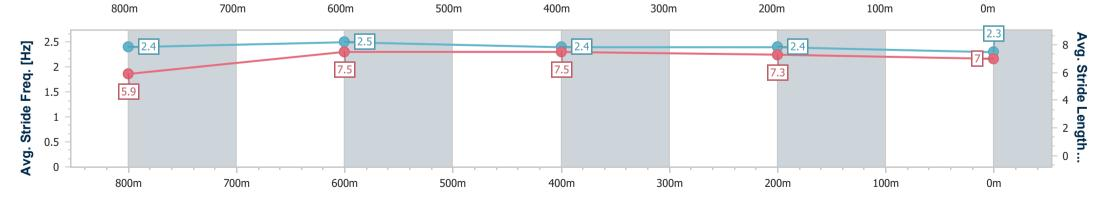
Race 2: Chia-Sheng Chui Class 2 Handicap - 1000m



05 October 2024 - 18:13

Track Rating: Good 4, Weather: Fine, Rail Position: +3m Entire

Section	Overall	800m	600m	400m	200m						
Section Times	0:59.93 [5] (0:14.19)	0:45.74 [8] (0:10.98)	0:34.76 [9] (0:11.29)	0:23.47 [8] (0:11.40)	0:12.07 [7] (0:12.07)						
Average Speed [km/h]	51.3	66.7	64.8	63.4	59.7						
Top Speed [km/h]	66.7	68.1	66.8	64.7	61.5						
Avg. Dist. to Rail [m]	6.2	4.0	2.9	1.7	2.1						
Avg. Stride Freq. [Hz]	2.4	2.5	2.4	2.4	2.3						
Avg. Stride Length [m]	5.9	7.5	7.5	7.3	7.0						
0 3 51.3 51.3 9 6 9 9 12 9 12 9 12 9 12 9 12 9 12 9 1			9			64.8		63.4		59.7	- 8 - 6 - 4 - 2



Report Created: Sat 5 October 2024 18:37 GMT+10

[] Ranking at each section and finish

-:--- No data available at this section

NA No data available



Page 6/11



# Horse/Jockey Name Huss On First Final Rank 6 Fastest Section Time (Section) 0:10.80 (800m) Top Speed [km/h] (Section) 67.9 (800m) Race State Finished



### Toowoomba QLD Professional

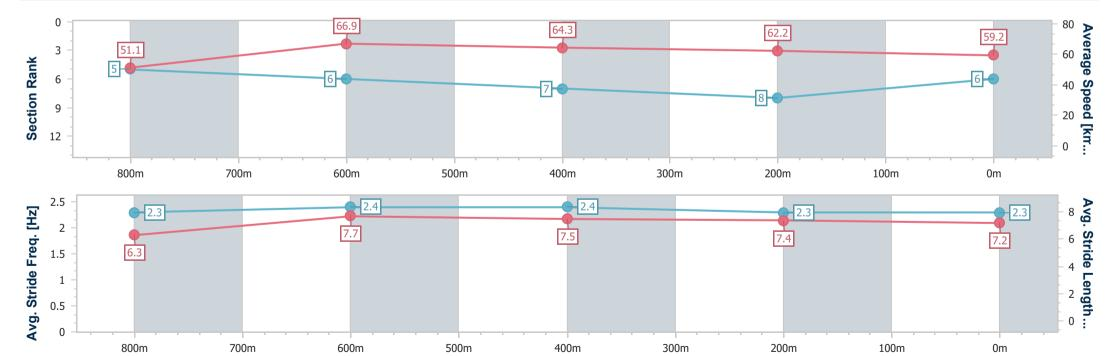
Race 2: Chia-Sheng Chui Class 2 Handicap - 1000m



05 October 2024 - 18:13

Track Rating: Good 4, Weather: Fine, Rail Position: +3m Entire

Section	Overall	800m	600m	400m	200m
Section Times	0:59.99 [6] (0:14.13)	0:45.86 [5] (0:10.80)	0:35.06 [6] (0:11.33)	0:23.73 [7] (0:11.64)	0:12.09 [8] (0:12.09)
Average Speed [km/h]	51.1	66.9	64.3	62.2	59.2
Top Speed [km/h]	67.7	67.9	66.5	63.8	62.3
Avg. Dist. to Rail [m]	1.0	1.8	2.3	1.0	0.6
Avg. Stride Freq. [Hz]	2.3	2.4	2.4	2.3	2.3
Avg. Stride Length [m]	6.3	7.7	7.5	7.4	7.2



Report Created: Sat 5 October 2024 18:37 GMT+10

[] Ranking at each section and finish

-:--- No data available at this section

NA No data available



Page 7/11



# Horse/Jockey Name Final Rank Fastest Section Time (Section) Top Speed [km/h] (Section) Race State Secret Spy 0:10.67 (800m) 67.8 (600m) Finished



### Toowoomba QLD Professional

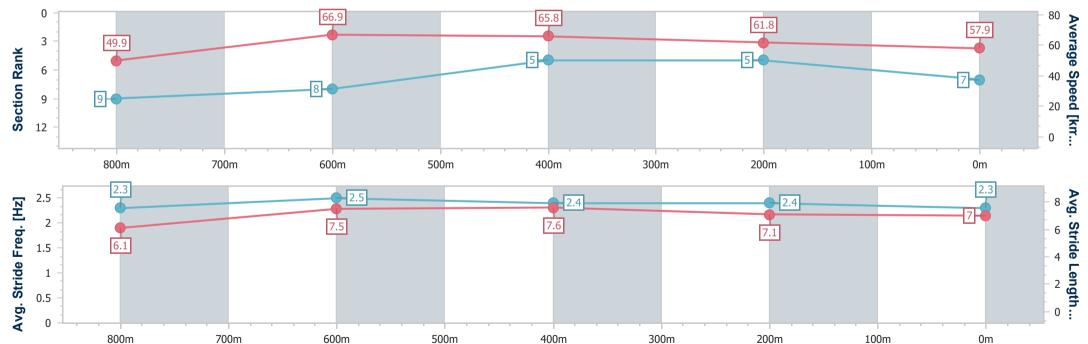
Race 2: Chia-Sheng Chui Class 2 Handicap - 1000m



05 October 2024 - 18:13

Track Rating: Good 4, Weather: Fine, Rail Position: +3m Entire

Section	Overall	800m	600m	400m	200m
Section Times	1:00.04 [7] (0:14.42)	0:45.62 [9] (0:10.67)	0:34.95 [8] (0:10.92)	0:24.03 [5] (0:11.63)	0:12.40 [5] (0:12.40)
Average Speed [km/h]	49.9	66.9	65.8	61.8	57.9
Top Speed [km/h]	67.1	67.8	67.8	64.4	60.6
Avg. Dist. to Rail [m]	2.0	1.3	0.8	0.7	1.0
Avg. Stride Freq. [Hz]	2.3	2.5	2.4	2.4	2.3
Avg. Stride Length [m]	6.1	7.5	7.6	7.1	7.0
0 -			66.0		



Report Created: Sat 5 October 2024 18:37 GMT+10

[] Ranking at each section and finish

-:--- No data available at this section

NA No data available



Page 8/11



# Horse/Jockey Name Lets Dance Jandy Final Rank Fastest Section Time (Section) Top Speed [km/h] (Section) Race State Lets Dance Jandy 68.6 (800m) Finished



### Toowoomba QLD Professional

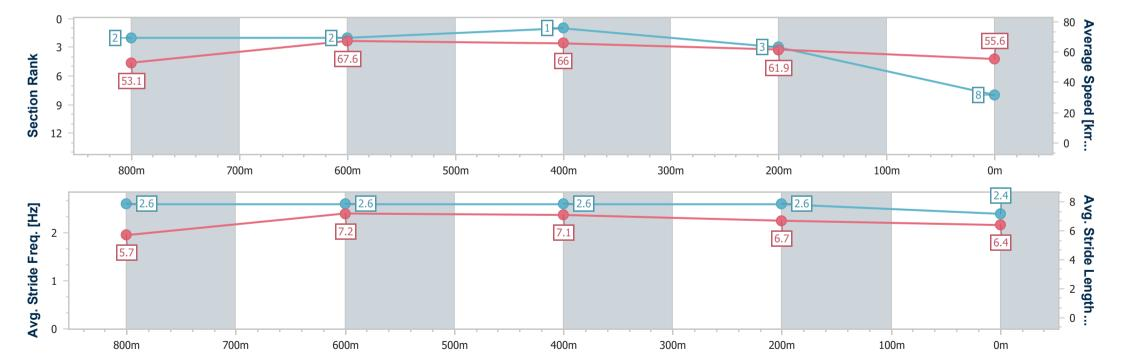
Race 2: Chia-Sheng Chui Class 2 Handicap - 1000m



05 October 2024 - 18:13

Track Rating: Good 4, Weather: Fine, Rail Position: +3m Entire

Section	Overall	800m	600m	400m	200m
Section Times	1:00.11 [8] (0:13.73)	0:46.38 [2] (0:10.72)	0:35.66 [2] (0:11.07)	0:24.59 [1] (0:11.67)	0:12.92 [3] (0:12.92)
Average Speed [km/h]	53.1	67.6	66.0	61.9	55.6
Top Speed [km/h]	68.4	68.6	67.3	63.3	59.6
Avg. Dist. to Rail [m]	5.8	2.4	2.2	1.1	0.3
Avg. Stride Freq. [Hz]	2.6	2.6	2.6	2.6	2.4
Avg. Stride Length [m]	5.7	7.2	7.1	6.7	6.4



Report Created: Sat 5 October 2024 18:37 GMT+10

[] Ranking at each section and finish

-:--- No data available at this section

NA No data available



Page 9/11



# Horse/Jockey Name Final Rank 9 Fastest Section Time (Section) Top Speed [km/h] (Section) Race State Bella Babe 9 67.1 (800m) Finished



### Toowoomba QLD Professional

Race 2: Chia-Sheng Chui Class 2 Handicap - 1000m



05 October 2024 - 18:13

Track Rating: Good 4, Weather: Fine, Rail Position: +3m Entire

Section	Overall	800m	600m	400m	200m						
Section Times	1:00.28 [9] (0:14.46)	0:45.82 [10] (0:10.91)	0:34.91 [10] (0:11.17)	0:23.74 [9] (0:11.37)	0:12.37 [9] (0:12.37)						
Average Speed [km/h]	50.7	66.3	65.0	63.8	58.1						
Top Speed [km/h]	65.5	67.1	66.9	65.0	63.4						
Avg. Dist. to Rail [m]	7.3	1.9	2.1	1.3	0.5						
Avg. Stride Freq. [Hz]	2.5	2.6	2.6	2.6	2.4						
Avg. Stride Length [m]	5.7	7.0	7.0	6.9	6.6						
Section Rank 3 - 50.7 4 - 10 9 - 12			66.3			9		9		58.1	80 60 80 Em 20 0
800m	70	00m	600m	50	00m	400m	300m	200m	100m	0m	
2.5 2.5 2.5 2.5 2.5 2.5 2.5 2.5 2.5 2.5			7 2.6			2.6		6.9		6.6	8 6 4 2 0 0

400m

300m

200m

Report Created: Sat 5 October 2024 18:37 GMT+10

700m

600m

500m

[] Ranking at each section and finish

-:--- No data available at this section

800m

NA No data available



0m

100m



## Horse/Jockey Name Viennese Lover Final Rank 10 Fastest Section Time (Section) Top Speed [km/h] (Section) Race State Viennese Lover 10 0:10.83 (800m) 70.3 (Overall) Finished



### Toowoomba QLD Professional

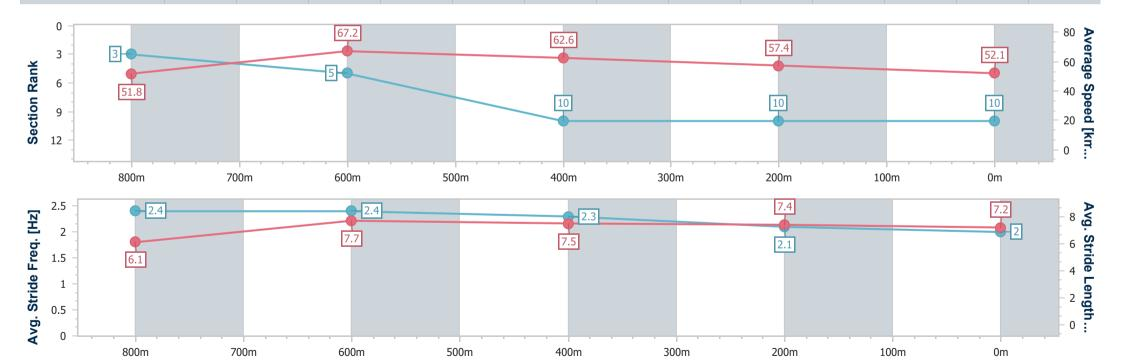
Race 2: Chia-Sheng Chui Class 2 Handicap - 1000m



05 October 2024 - 18:13

Track Rating: Good 4, Weather: Fine, Rail Position: +3m Entire

Section	Overall	800m	600m	400m	200m
Section Times	1:03.07 [10] (0:14.03)	0:49.04 [3] (0:10.83)	0:38.21 [5] (0:11.69)	0:26.52 [10] (0:12.71)	0:13.81 [10] (0:13.81)
Average Speed [km/h]	51.8	67.2	62.6	57.4	52.1
Top Speed [km/h]	70.3	69.3	65.3	59.4	54.7
Avg. Dist. to Rail [m]	4.4	3.5	3.9	2.0	0.9
Avg. Stride Freq. [Hz]	2.4	2.4	2.3	2.1	2.0
Avg. Stride Length [m]	6.1	7.7	7.5	7.4	7.2



Report Created: Sat 5 October 2024 18:37 GMT+10

[] Ranking at each section and finish

-:--- No data available at this section

NA No data available



Page 11/11