

Race 4: Burling Brown Architects QTIS Three-Years-Old Maiden Plate - 1000m

05 October 2024 - 19:32



Track Rating: Good 4, Weather: Fine, Rail Position: +3m Entire

Section Field		S				Overall 1:00.60 (0:13.95)	800m 0:46.65 (0:10.81)	600m 0:35.84 (0:11.40)	400m 0:24.44 (0:12.20)	200m 0:12.24 (0:12.24)		Last 600m 0:35.84	
Rank	TAE	B Horse/Jockey	Barrier	Top Speed [km/h]	Fastest Section						Margin		Distance Travelled [m]
1	9	RUMI STAR	7	67.7	0:10.86	1:00.60 [1]	0:46.56 [4]	0:35.70 [5]	0:24.20 [5]	0:12.09 [2]	1:00.60	0:35.70	
		Justin Huxtable		800m	800m	(0:14.04)	(0:10.86)	(0:11.50)	(0:12.11)	(0:12.09)			
2	3	ORIENTE	11	68.4	0:10.86	1:00.60 [2]	0:46.63 [3]	0:35.77 [3]	0:24.31 [3]	0:12.24 [1]	0.1L	0:35.77	+1
		Nozi Tomizawa		800m	800m	(0:13.97)	(0:10.86)	(0:11.46)	(0:12.07)	(0:12.24)			
3	11	WANTSOMEMOREOFIT	1	67.8	0:10.75	1:00.67 [3]	0:46.56 [5]	0:35.81 [4]	0:24.30 [4]	0:12.08 [5]	0.5L	0:35.81	-5
		Kenji Yoshida		800m	800m	(0:14.11)	(0:10.75)	(0:11.51)	(0:12.22)	(0:12.08)			
4	7	FULLY SUBSCRIBED	5	67.9	0:10.88	1:01.50 [4]	0:47.21 [7]	0:36.33 [6]	0:24.86 [6]	0:12.61 [6]	5.3L	0:36.33	+0
		Chelsea Baker		800m	800m	(0:14.29)	(0:10.88)	(0:11.47)	(0:12.25)	(0:12.61)			
5	5	SHADYVALE AL	6	66.8	0:10.92	1:01.79 [5]	0:47.23 [8]	0:36.31 [8]	0:24.64 [8]	0:12.44 [8]	6.8L	0:36.31	-5
		Georgina Cartwright		Overall	800m	(0:14.56)	(0:10.92)	(0:11.67)	(0:12.20)	(0:12.44)			
6	10	SHE'S GOT GRACE	3	68.0	0:10.85	1:02.05 [6]	0:48.10 [1]	0:37.25 [2]	0:25.80 [2]	0:13.52 [4]	8.3L	0:37.25	-7
		Karl Zechner		Overall	800m	(0:13.95)	(0:10.85)	(0:11.45)	(0:12.28)	(0:13.52)			
7	4	READY GREY	4	66.3	0:11.08	1:02.20 [7]	0:47.95 [6]	0:36.87 [7]	0:25.45 [7]	0:13.14 [7]	9.1L	0:36.87	-7
		Nathan Fazackerley		800m	800m	(0:14.25)	(0:11.08)	(0:11.42)	(0:12.31)	(0:13.14)			
8	1	DOITLIKEMAXWELL	10	69.3	0:10.80	1:02.21 [8]	0:48.25 [2]	0:37.45 [1]	0:26.05 [1]	0:13.69 [3]	9.2L	0:37.45	-2
		Les Tilley		Overall	800m	(0:13.96)	(0:10.80)	(0:11.40)	(0:12.36)	(0:13.69)			

Scratched: Dismantle (#6), High Magnitude (#8), Kool Bruce (#2)

Report Created: Sat 5 October 2024 19:52 GMT+10 (Note: Timing is based on position data)

[] Ranking at each section and finish .:-..- No data available at this section

NA

No data available at this sec

SCN Saddle cloth number
DNF Did not finish
DNT Did not track





Horse/Jockey Name	Rumi Star
Final Rank	1
Fastest Section Time (Section)	0:10.86 (800m)
Top Speed [km/h] (Section)	67.7 (800m)
Race State	Finished



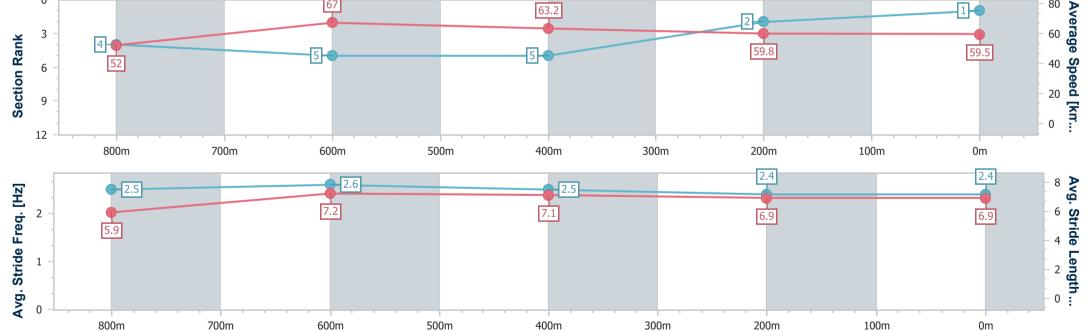
Race 4: Burling Brown Architects QTIS Three-Years-Old Maiden Plate - 1000m



05 October 2024 - 19:32

Track Rating: Good 4, Weather: Fine, Rail Position: +3m Entire

Section	Overall	800m	600m	400m	200m				
Section Times	1:00.60 [1] (0:14.04)	0:46.56 [4] (0:10.86)	0:35.70 [5] (0:11.50)	0:24.20 [5] (0:12.11)	0:12.09 [2] (0:12.09)				
Average Speed [km/h]	52.0	67.0	63.2	59.8	59.5				
Top Speed [km/h]	66.8	67.7	65.1	62.1	60.2				
Avg. Dist. to Rail [m]	4.8	3.1	1.8	2.7	3.4				
Avg. Stride Freq. [Hz]	2.5	2.6	2.5	2.4	2.4				
Avg. Stride Length [m]	5.9	7.2	7.1	6.9	6.9				



Report Created: Sat 5 October 2024 19:52 GMT+10

[] Ranking at each section and finish

-:--- No data available at this section





Horse/Jockey Name Oriente Final Rank 2 Fastest Section Time (Section) Top Speed [km/h] (Section) Race State Oriente 68.4 (800m) Finished



Toowoomba QLD Professional

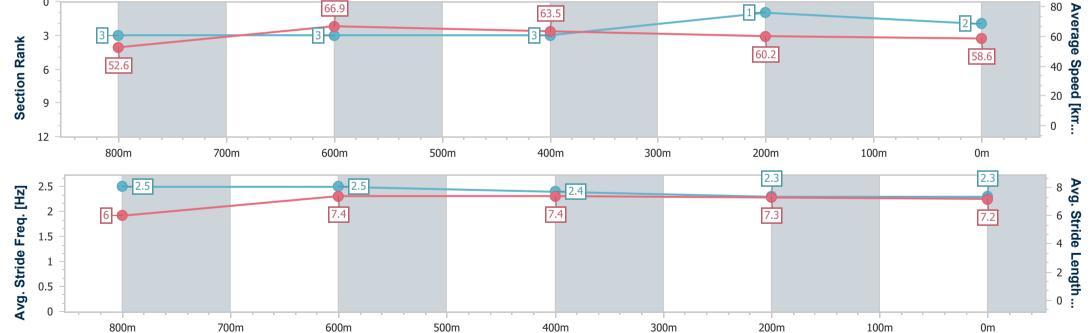
Race 4: Burling Brown Architects QTIS Three-Years-Old Maiden Plate - 1000m



05 October 2024 - 19:32

Track Rating: Good 4, Weather: Fine, Rail Position: +3m Entire

Section	Overall	800m	600m	400m	200m				
Section Times	1:00.60 [2] (0:13.97)	0:46.63 [3] (0:10.86)	0:35.77 [3] (0:11.46)	0:24.31 [3] (0:12.07)	0:12.24 [1] (0:12.24)				
Average Speed [km/h]	52.6	66.9	63.5	60.2	58.6				
Top Speed [km/h]	68.1	68.4	65.1	62.2	59.4				
Avg. Dist. to Rail [m]	6.8	2.2	2.3	3.2	3.5				
Avg. Stride Freq. [Hz]	2.5	2.5	2.4	2.3	2.3				
Avg. Stride Length [m]	6.0	7.4	7.4	7.3	7.2				



Report Created: Sat 5 October 2024 19:52 GMT+10

[] Ranking at each section and finish

-:--- No data available at this section

NA No data available



Page 3/9



Horse/Jockey Name	Wantsomemoreofit
Final Rank	3
Fastest Section Time (Section)	0:10.75 (800m)
Top Speed [km/h] (Section)	67.8 (800m)
Race State	Finished



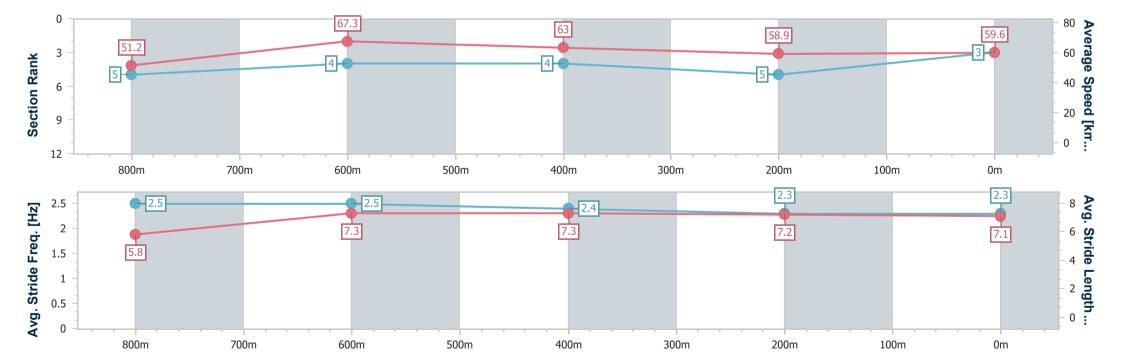
Race 4: Burling Brown Architects QTIS Three-Years-Old Maiden Plate - 1000m



05 October 2024 - 19:32

Track Rating: Good 4, Weather: Fine, Rail Position: +3m Entire

Section	Overall	800m	600m	400m	200m
Section Times	1:00.67 [3] (0:14.11)	0:46.56 [5] (0:10.75)	0:35.81 [4] (0:11.51)	0:24.30 [4] (0:12.22)	0:12.08 [5] (0:12.08)
Average Speed [km/h]	51.2	67.3	63.0	58.9	59.6
Top Speed [km/h]	66.5	67.8	65.4	61.6	59.8
Avg. Dist. to Rail [m]	2.6	0.6	0.5	1.3	1.0
Avg. Stride Freq. [Hz]	2.5	2.5	2.4	2.3	2.3
Avg. Stride Length [m]	5.8	7.3	7.3	7.2	7.1



Report Created: Sat 5 October 2024 19:52 GMT+10

[] Ranking at each section and finish

-:--- No data available at this section

NA No data available



Page 4/9



Horse/Jockey Name	Fully Subscribed
Final Rank	4
Fastest Section Time (Section)	0:10.88 (800m)
Top Speed [km/h] (Section)	67.9 (800m)
Race State	Finished



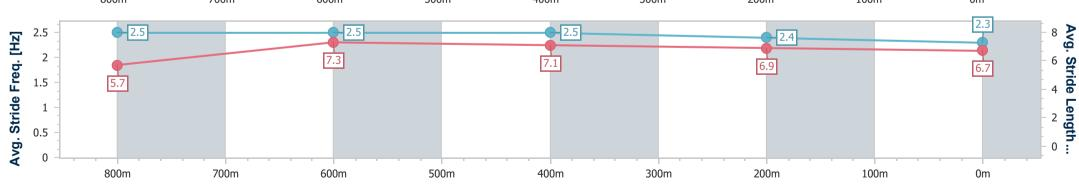
Race 4: Burling Brown Architects QTIS Three-Years-Old Maiden Plate - 1000m



05 October 2024 - 19:32

Track Rating: Good 4, Weather: Fine, Rail Position: +3m Entire

									illigi coca 4, 11			=	
Section	Overall	800m	600m	400m	200m								
Section Times	1:01.50 [4] (0:14.29)	0:47.21 [7] (0:10.88)	0:36.33 [6] (0:11.47)	0:24.86 [6] (0:12.25)	0:12.61 [6] (0:12.61)								
verage Speed [km/h]	50.9	66.7	63.7	59.3	57.0								
Top Speed [km/h]	66.1	67.9	64.7	61.1	57.8								
Avg. Dist. to Rail [m]	5.6	2.3	2.6	2.7	2.3								
vg. Stride Freq. [Hz]	2.5	2.5	2.5	2.4	2.3								
vg. Stride Length [m]	5.7	7.3	7.1	6.9	6.7								
0 3 6 9			6			63.7			59.3			57	- 6
800m	70	00m	600m	50	00m	400m	30	0m	200m	10	00m	0m	
2.5	5		2.5			2.5			2.4	1		2.3	
2.5						4			Φ_				-



Report Created: Sat 5 October 2024 19:52 GMT+10

[] Ranking at each section and finish

-:--- No data available at this section





Horse/Jockey Name Shadyvale AI Final Rank 5 Fastest Section Time (Section) Top Speed [km/h] (Section) Race State Shadyvale AI 66.8 (Overall) Finished



Toowoomba QLD Professional

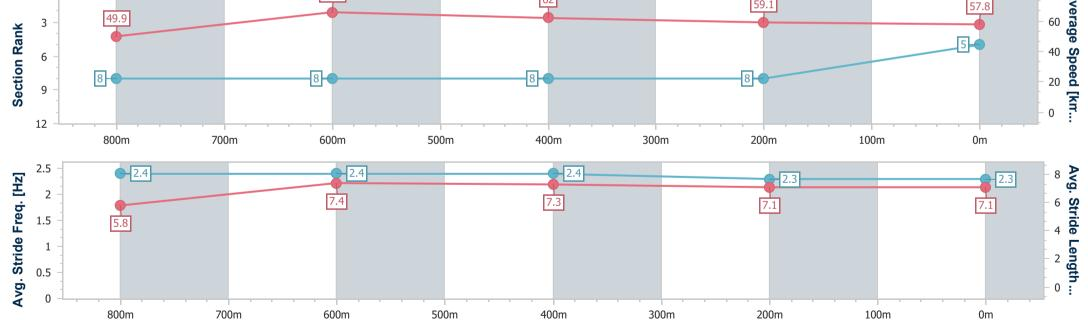
Race 4: Burling Brown Architects QTIS Three-Years-Old Maiden Plate - 1000m



05 October 2024 - 19:32

Track Rating: Good 4, Weather: Fine, Rail Position: +3m Entire

			'					,	,		
Section	Overall	800m	600m	400m	200m						
Section Times	1:01.79 [5] (0:14.56)	0:47.23 [8] (0:10.92)	0:36.31 [8] (0:11.67)	0:24.64 [8] (0:12.20)	0:12.44 [8] (0:12.44)						
Average Speed [km/h]	49.9	65.8	62.0	59.1	57.8						
Top Speed [km/h]	66.8	66.7	64.6	60.7	58.6						
Avg. Dist. to Rail [m]	5.2	0.8	0.9	0.9	1.4						
Avg. Stride Freq. [Hz]	2.4	2.4	2.4	2.3	2.3						
Avg. Stride Length [m]	5.8	7.4	7.3	7.1	7.1						
3 - 49.9			65.8			62		59.1		57.8	- 80 - 60 - 40



Report Created: Sat 5 October 2024 19:52 GMT+10

[] Ranking at each section and finish

-:--- No data available at this section





Horse/Jockey Name Final Rank Fastest Section Time (Section) Top Speed [km/h] (Section) Race State She's Got Grace 6 0:10.85 (800m) Finished



Toowoomba QLD Professional

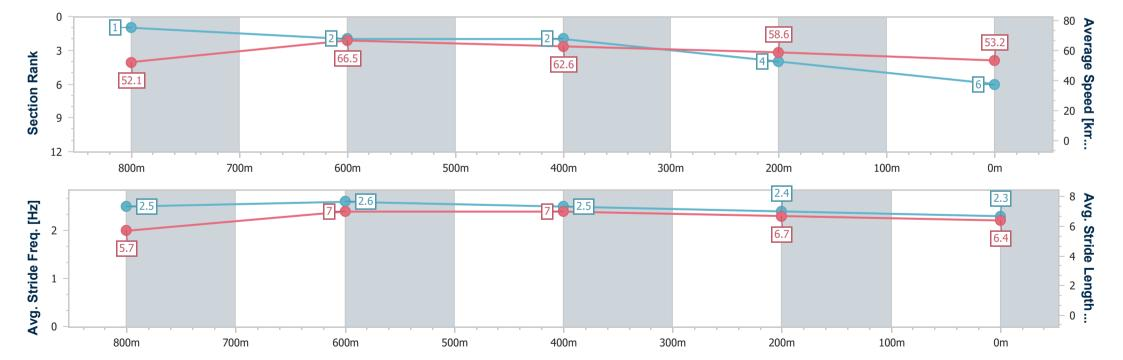
Race 4: Burling Brown Architects QTIS Three-Years-Old Maiden Plate - 1000m



05 October 2024 - 19:32

Track Rating: Good 4, Weather: Fine, Rail Position: +3m Entire

Section	Overall	800m	600m	400m	200m
Section Times	1:02.05 [6] (0:13.95)	0:48.10 [1] (0:10.85)	0:37.25 [2] (0:11.45)	0:25.80 [2] (0:12.28)	0:13.52 [4] (0:13.52)
Average Speed [km/h]	52.1	66.5	62.6	58.6	53.2
Top Speed [km/h]	68.0	68.0	65.8	60.1	55.6
Avg. Dist. to Rail [m]	3.7	1.1	0.7	1.2	0.9
Avg. Stride Freq. [Hz]	2.5	2.6	2.5	2.4	2.3
Avg. Stride Length [m]	5.7	7.0	7.0	6.7	6.4



Report Created: Sat 5 October 2024 19:52 GMT+10

[] Ranking at each section and finish

-:--- No data available at this section





Horse/Jockey Name Ready Grey Final Rank 7 Fastest Section Time (Section) 0:11.08 (800m) Top Speed [km/h] (Section) 66.3 (800m) Race State Finished



Toowoomba QLD Professional

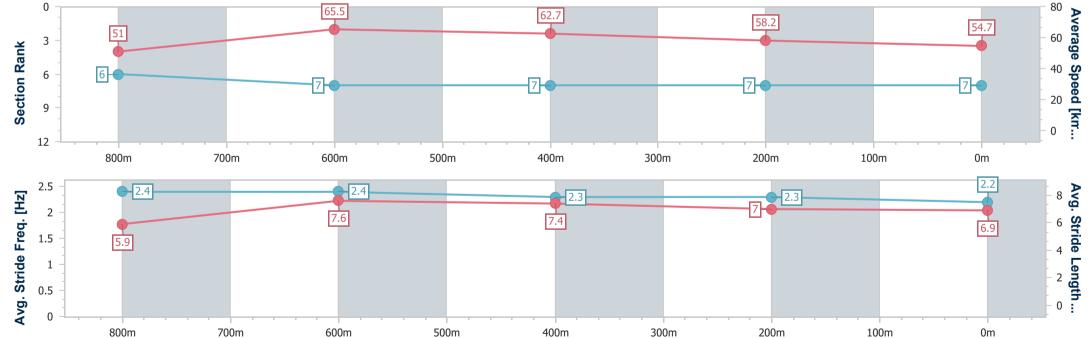
Race 4: Burling Brown Architects QTIS Three-Years-Old Maiden Plate - 1000m



05 October 2024 - 19:32

Track Rating: Good 4, Weather: Fine, Rail Position: +3m Entire

Section	Overall	800m	600m	400m	200m
Section Times	1:02.20 [7] (0:14.25)	0:47.95 [6] (0:11.08)	0:36.87 [7] (0:11.42)	0:25.45 [7] (0:12.31)	0:13.14 [7] (0:13.14)
Average Speed [km/h]	51.0	65.5	62.7	58.2	54.7
Top Speed [km/h]	65.0	66.3	65.6	60.2	57.8
Avg. Dist. to Rail [m]	5.3	1.4	1.0	0.8	1.0
Avg. Stride Freq. [Hz]	2.4	2.4	2.3	2.3	2.2
Avg. Stride Length [m]	5.9	7.6	7.4	7.0	6.9
0 -					



Report Created: Sat 5 October 2024 19:52 GMT+10

[] Ranking at each section and finish

-:--- No data available at this section





Horse/Jockey Name	Doitlikemaxwell
Final Rank	8
Fastest Section Time (Section)	0:10.80 (800m)
Top Speed [km/h] (Section)	69.3 (Overall)
Race State	Finished



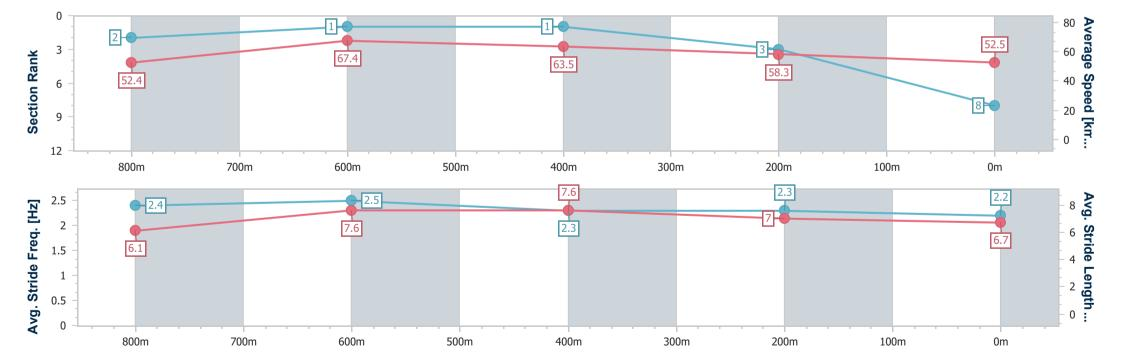
Race 4: Burling Brown Architects QTIS Three-Years-Old Maiden Plate - 1000m



05 October 2024 - 19:32

Track Rating: Good 4, Weather: Fine, Rail Position: +3m Entire

Section	Overall	800m	600m	400m	200m
Section Times	1:02.21 [8] (0:13.96)	0:48.25 [2] (0:10.80)	0:37.45 [1] (0:11.40)	0:26.05 [1] (0:12.36)	0:13.69 [3] (0:13.69)
Average Speed [km/h]	52.4	67.4	63.5	58.3	52.5
Top Speed [km/h]	69.3	69.2	65.2	61.5	56.4
Avg. Dist. to Rail [m]	7.5	2.5	1.2	0.6	1.6
Avg. Stride Freq. [Hz]	2.4	2.5	2.3	2.3	2.2
Avg. Stride Length [m]	6.1	7.6	7.6	7.0	6.7



Report Created: Sat 5 October 2024 19:52 GMT+10

[] Ranking at each section and finish

-:--- No data available at this section

NA No data available



Page 9/9