

Townsville QLD Professional Race 1: Great Northern Brewing Co QTIS Three-Years-Old Maiden Handicap - 1200m 06 October 2024 - 12:16



Track Rating: Soft 5, Weather: Fine, Rail Position: +2.5m Entire

Secti Field		s				Overall 1:10.08 (0:12.59)	1000m 0:57.49 (0:10.87)	800m 0:46.62 (0:11.18)	600m 0:35.44 (0:11.22)	400m 0:24.22 (0:11.57)	200m 0:12.65 (0:12.65)		Last 600m 0:35.44	
Rank	TA	B Horse/Jockey	Barrier	Top Speed [km/h]	Fastest Section							Margin		Distance Travelled [m]
1	4	FORGETABOUTIT	5	69.2	0:10.62	1:10.08 [1]	0:56.98 [4]	0:46.36 [3]	0:35.33 [3]	0:23.90 [3]	0:12.29 [2]	1:10.08	0:35.33	
		Carl Spry		1000m	1000m	(0:13.10)	(0:10.62)	(0:11.03)	(0:11.43)	(0:11.61)	(0:12.29)			
2	6	UMABETT	3	69.0	0:10.84	1:10.25 [2]	0:57.06 [6]	0:46.22 [5]	0:35.08 [5]	0:23.90 [4]	0:12.32 [3]	1L	0:35.08	+6
		Nathan Thomas		1000m	1000m	(0:13.19)	(0:10.84)	(0:11.14)	(0:11.18)	(0:11.58)	(0:12.32)			
3	8	ITHINKBETTA	10	68.2	0:10.87	1:10.34 [3]	0:57.75 [1]	0:46.88 [1]	0:35.70 [1]	0:24.48 [1]	0:12.91 [1]	1.49L	0:35.70	+5
		Justin Huxtable		1000m	1000m	(0:12.59)	(0:10.87)	(0:11.18)	(0:11.22)	(0:11.57)	(0:12.91)			
4	3	ARTHUR'S DREAM	6	67.8	0:11.04	1:10.65 [4]	0:57.73 [3]	0:46.69 [4]	0:35.50 [4]	0:24.15 [5]	0:12.38 [5]	3.34L	0:35.50	+6
		Tasha Chambers		1000m	1000m	(0:12.92)	(0:11.04)	(0:11.19)	(0:11.35)	(0:11.77)	(0:12.38)			
5	11	MISHANI TALENT	2	67.2	0:11.04	1:10.85 [5]	0:57.23 [9]	0:46.02 [10]	0:34.98 [9]	0:23.73 [8]	0:12.18 [6]	4.53L	0:34.98	+0
		Michael Murphy		800m	800m	(0:13.62)	(0:11.21)	(0:11.04)	(0:11.25)	(0:11.55)	(0:12.18)			
6	7	ALLEZ PARIS	7	68.8	0:10.76	1:10.91 [6]	0:58.14 [2]	0:47.38 [2]	0:36.24 [2]	0:24.91 [2]	0:12.91 [4]	4.88L	0:36.24	+5
		Adam Sewell		1000m	1000m	(0:12.77)	(0:10.76)	(0:11.14)	(0:11.33)	(0:12.00)	(0:12.91)			
7	9	HOLD MY HALO	11	68.0	0:11.03	1:11.41 [7]	0:57.75 [10]	0:46.72 [9]	0:35.46 [10]	0:23.88 [10]	0:12.32 [9]	7.82L	0:35.46	+14
		Chris Whiteley		1000m	1000m	(0:13.66)	(0:11.03)	(0:11.26)	(0:11.58)	(0:11.56)	(0:12.32)			
8	10	SUGAR QUEEN	9	67.9	0:11.17	1:11.58 [8]	0:58.40 [5]	0:47.17 [6]	0:35.96 [7]	0:24.79 [6]	0:12.85 [7]	8.82L	0:35.96	+7
		Chelsea Jokic		Overall	600m	(0:13.18)	(0:11.23)	(0:11.21)	(0:11.17)	(0:11.94)	(0:12.85)			
9	14	MISHANI VOLTAGE	4	66.9	0:11.10	1:11.63 [9]	0:57.54 [11]	0:46.44 [11]	0:35.34 [11]	0:23.79 [11]	0:12.22 [11]	9.09L	0:35.34	+5
		Lacey Morrison		800m	1000m	(0:14.09)	(0:11.10)	(0:11.10)	(0:11.55)	(0:11.57)	(0:12.22)			
10	5	NEPTUNE LEGEND	8	66.7	0:11.07	1:11.68 [10]	0:58.13 [8]	0:47.06 [8]	0:35.82 [8]	0:24.24 [9]	0:12.32 [10]	9.39L	0:35.82	+6
		Nathan Day		1000m	1000m	(0:13.55)	(0:11.07)	(0:11.24)	(0:11.58)	(0:11.92)	(0:12.32)			

Scratched: Raffy's Girl (#13), Woodstock Rock (#1), Gee Up (#2)

Report Created: Sun 6 October 2024 12:43 GMT+1 (Note: Timing is based on position data)

- [] Ranking at each section and finish
- -:--.- No data available at this section

NA No data available

SCN Saddle cloth number

DNF Did not finish

DNT Did not track



Page 1/13



Townsville QLD Professional Race 1: Great Northern Brewing Co QTIS Three-Years-Old Maiden Handicap - 1200m 06 October 2024 - 12:16



Track Rating: Soft 5, Weather: Fine, Rail Position: +2.5m Entire

Section Field Times						1000m 0:57.49 (0:10.87)	800m 0:46.62 (0:11.18)	600m 0:35.44 (0:11.22)	400m 0:24.22 (0:11.57)	200m 0:12.65 (0:12.65)			
Rank TAB	Horse/Jockey	Barrier	Top Speed [km/h]	Fastest Section							Margin		Distance Travelled [m]
11 12	MISHANI DELTA	1	67.9	0:11.03	1:11.80 [11]	0:58.41 [7]	0:47.38 [7]	0:36.23 [6]	0:24.82 [7]	0:12.87 [8]	10.08L	0:36.23	+1
	Jason Taylor		1000m	1000m	(0:13.39)	(0:11.03)	(0:11.15)	(0:11.41)	(0:11.95)	(0:12.87)			

Scratched: Raffy's Girl (#13), Woodstock Rock (#1), Gee Up (#2)

Report Created: Sun 6 October 2024 12:43 GMT+1 (Note: Timing is based on position data)

- [] Ranking at each section and finish
- -:--- No data available at this section

NA No data available

SCN Saddle cloth number DNF Did not finish

DNT Did not track



Page 2/13

Horse/Jockey Name	Forgetaboutit
Final Rank	1
Fastest Section Time (Section)	0:10.62 (1000m)
Top Speed [km/h] (Section)	69.2 (1000m)
Race State	Finished

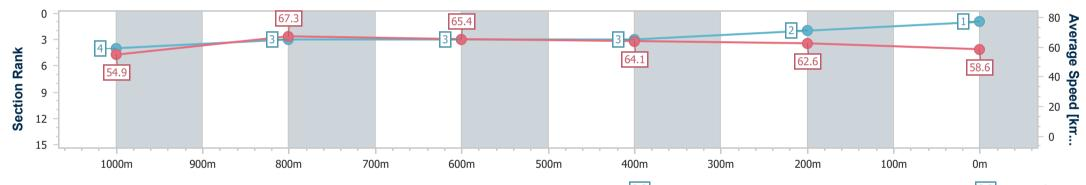


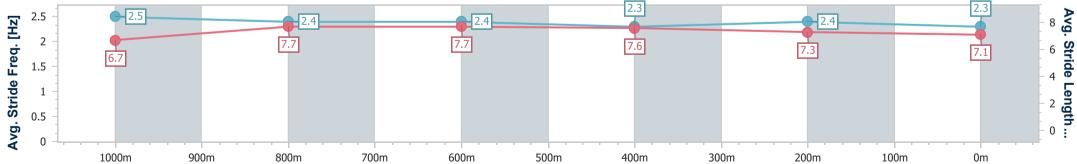


Track Rating: Soft 5, Weather: Fine, Rail Position: +2.5m Entire

Section	Overall	1000m	800m	600m	400m	200m				
Section Times	1:10.08 [1] (0:13.10)	0:56.98 [4] (0:10.62)	0:46.36 [3] (0:11.03)	0:35.33 [3] (0:11.43)	0:23.90 [3] (0:11.61)	0:12.29 [2] (0:12.29)				
Average Speed [km/h]	54.9	67.3	65.4	64.1	62.6	58.6				
Top Speed [km/h]	66.8	69.2	67.4	65.0	64.4	61.7				
Avg. Dist. to Rail [m]	2.7	1.6	1.1	3.7	4.9	5.8				
Avg. Stride Freq. [Hz]	2.5	2.4	2.4	2.3	2.4	2.3				
Avg. Stride Length [m]	6.7	7.7	7.7	7.6	7.3	7.1				

RACING





Report Created: Sun 6 October 2024 12:43 GMT+10

[] Ranking at each section and finish

-:--- No data available at this section

NA No data available



Page 3/13

Horse/Jockey Name	Umabett
Final Rank	2
Fastest Section Time (Section)	0:10.84 (1000m)
Top Speed [km/h] (Section)	69.0 (1000m)
Race State	Finished





Page 4/13

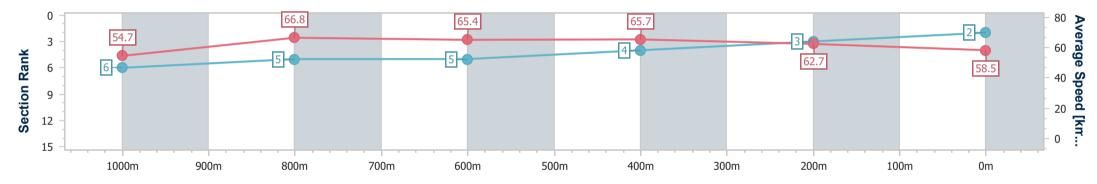
TRIPLESDATA

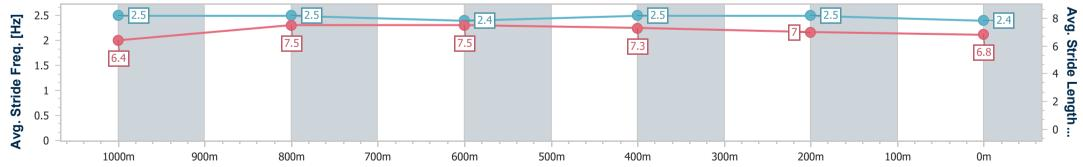
Track Rating: Soft 5, Weather: Fine, Rail Position: +2.5m Entire

data processed by

Section	Overall	1000m	800m	600m	400m	200m				
Section Times	1:10.25 [2] (0:13.19)	0:57.06 [6] (0:10.84)	0:46.22 [5] (0:11.14)	0:35.08 [5] (0:11.18)	0:23.90 [4] (0:11.58)	0:12.32 [3] (0:12.32)				
Average Speed [km/h]	54.7	66.8	65.4	65.7	62.7	58.5				
Top Speed [km/h]	68.4	69.0	68.0	67.0	64.3	62.2				
Avg. Dist. to Rail [m]	2.9	1.4	2.8	4.0	4.5	5.7				
Avg. Stride Freq. [Hz]	2.5	2.5	2.4	2.5	2.5	2.4				
Avg. Stride Length [m]	6.4	7.5	7.5	7.3	7.0	6.8				

RACING





Report Created: Sun 6 October 2024 12:43 GMT+10

[] Ranking at each section and finish

-:--- No data available at this section

Horse/Jockey Name	Ithinkbetta
Final Rank	3
Fastest Section Time (Section)	0:10.87 (1000m)
Top Speed [km/h] (Section)	68.2 (1000m)
Race State	Finished





Page 5/13

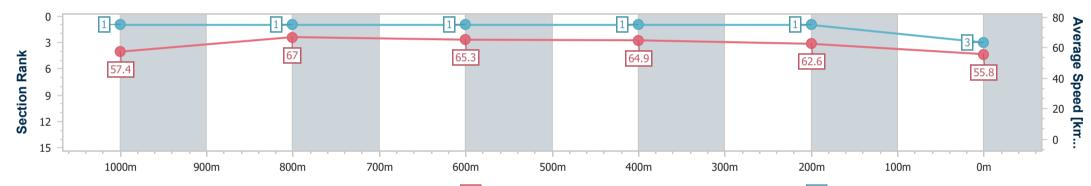
TRIPLESDATA

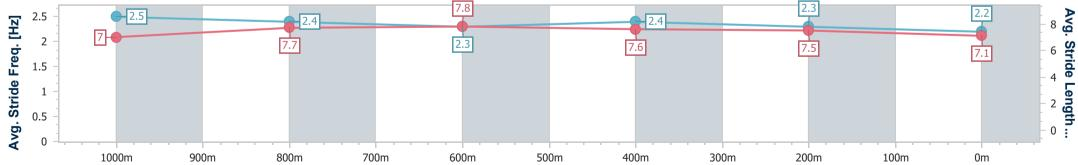
Track Rating: Soft 5, Weather: Fine, Rail Position: +2.5m Entire

data processed by

Section	Overall	1000m	800m	600m	400m	200m				
Section Times	1:10.34 [3] (0:12.59)	0:57.75 [1] (0:10.87)	0:46.88 [1] (0:11.18)	0:35.70 [1] (0:11.22)	0:24.48 [1] (0:11.57)	0:12.91 [1] (0:12.91)				
Average Speed [km/h]	57.4	67.0	65.3	64.9	62.6	55.8				
Top Speed [km/h]	68.0	68.2	65.7	65.5	65.0	60.1				
Avg. Dist. to Rail [m]	7.6	2.3	2.8	2.3	3.1	3.3				
Avg. Stride Freq. [Hz]	2.5	2.4	2.3	2.4	2.3	2.2				
Avg. Stride Length [m]	7.0	7.7	7.8	7.6	7.5	7.1				

RACING





Report Created: Sun 6 October 2024 12:43 GMT+10

[] Ranking at each section and finish

-:--- No data available at this section

·	

Horse/Jockey Name	Arthur's Dream
Final Rank	4
Fastest Section Time (Section)	0:11.04 (1000m)
Top Speed [km/h] (Section)	67.8 (1000m)
Race State	Finished





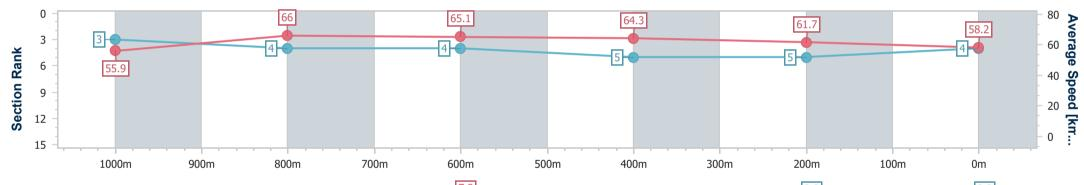
Page 6/13

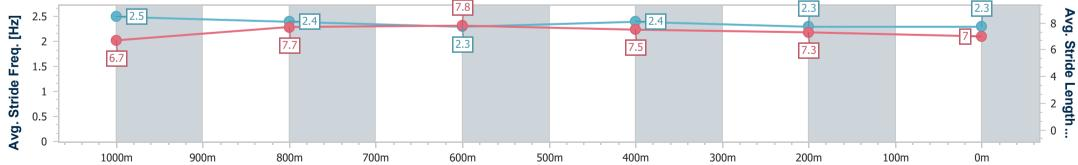
Track Rating: Soft 5, Weather: Fine, Rail Position: +2.5m Entire

data processed by

Section	Overall	1000m	800m	600m	400m	200m				
Section Times	1:10.65 [4] (0:12.92)	0:57.73 [3] (0:11.04)	0:46.69 [4] (0:11.19)	0:35.50 [4] (0:11.35)	0:24.15 [5] (0:11.77)	0:12.38 [5] (0:12.38)				
Average Speed [km/h]	55.9	66.0	65.1	64.3	61.7	58.2				
Top Speed [km/h]	66.7	67.8	67.3	65.9	63.2	62.0				
Avg. Dist. to Rail [m]	5.0	2.7	2.6	3.0	5.4	8.1				
Avg. Stride Freq. [Hz]	2.5	2.4	2.3	2.4	2.3	2.3				
Avg. Stride Length [m]	6.7	7.7	7.8	7.5	7.3	7.0				

RACING





Report Created: Sun 6 October 2024 12:43 GMT+10

[] Ranking at each section and finish

-:--- No data available at this section

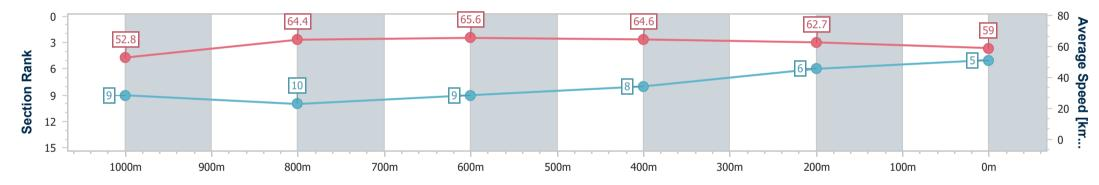
Horse/Jockey Name	Mishani Talent
Final Rank	5
Fastest Section Time (Section)	0:11.04 (800m)
Top Speed [km/h] (Section)	67.2 (800m)
Race State	Finished

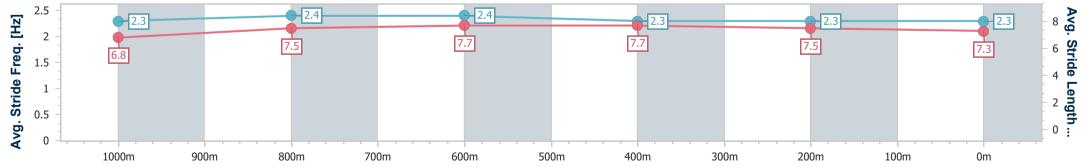




Track Rating: Soft 5, Weather: Fine, Rail Position: +2.5m Entire

Section	Overall	1000m	800m	600m	400m	200m				
Section Times	1:10.85 [5] (0:13.62)	0:57.23 [9] (0:11.21)	0:46.02 [10] (0:11.04)	0:34.98 [9] (0:11.25)	0:23.73 [8] (0:11.55)	0:12.18 [6] (0:12.18)				
Average Speed [km/h]	52.8	64.4	65.6	64.6	62.7	59.0				
Top Speed [km/h]	64.4	66.2	67.2	66.7	63.8	62.2				
Avg. Dist. to Rail [m]	2.7	0.5	0.8	2.2	3.4	6.2				
Avg. Stride Freq. [Hz]	2.3	2.4	2.4	2.3	2.3	2.3				
Avg. Stride Length [m]	6.8	7.5	7.7	7.7	7.5	7.3				





Report Created: Sun 6 October 2024 12:43 GMT+10

[] Ranking at each section and finish

-:--- No data available at this section

NA No data available



Page 7/13

E

Т

Allez Paris
6
0:10.76 (1000m)
68.8 (1000m)
Finished



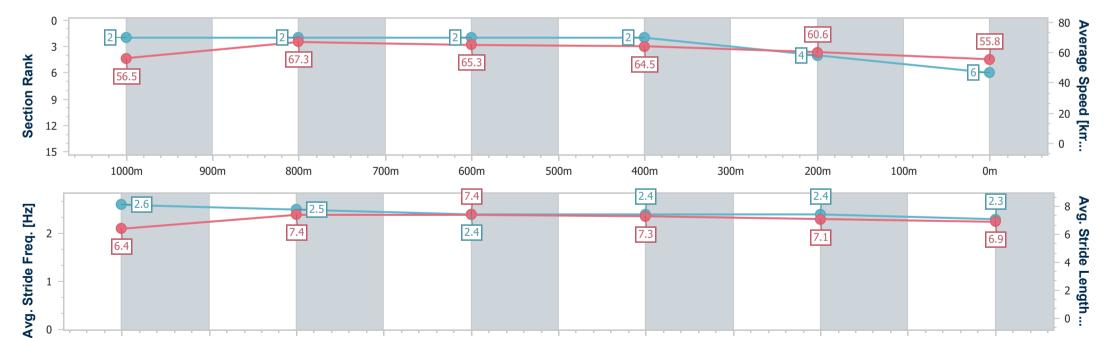
Race 1: Great Northern Brewing Co QTIS Three-Years-Old Maiden Handicap - 1200m 06 October 2024 - 12:16



Track Rating: Soft 5, Weather: Fine, Rail Position: +2.5m Entire

200m

Section	Overall	1000m	800m	600m	400m	200m			
Section Times	1:10.91 [6] (0:12.77)	0:58.14 [2] (0:10.76)	0:47.38 [2] (0:11.14)	0:36.24 [2] (0:11.33)	0:24.91 [2] (0:12.00)	0:12.91 [4] (0:12.91)			
Average Speed [km/h]	56.5	67.3	65.3	64.5	60.6	55.8			
Top Speed [km/h]	68.8	68.8	66.6	65.3	63.0	58.1			
Avg. Dist. to Rail [m]	5.4	1.3	2.0	3.2	4.8	6.1			
Avg. Stride Freq. [Hz]	2.6	2.5	2.4	2.4	2.4	2.3			
Avg. Stride Length [m]	6.4	7.4	7.4	7.3	7.1	6.9			



Report Created: Sun 6 October 2024 12:43 GMT+10

[] Ranking at each section and finish

-:--- No data available at this section

NA No data available



0m

Page 8/13

100m

Horse/Jockey Name	Hold My Halo
Final Rank	7
Fastest Section Time (Section)	0:11.03 (1000m)
Top Speed [km/h] (Section)	68.0 (1000m)
Race State	Finished



Race 1: Great Northern Brewing Co QTIS Three-Years-Old Maiden Handicap - 1200m 06 October 2024 - 12:16

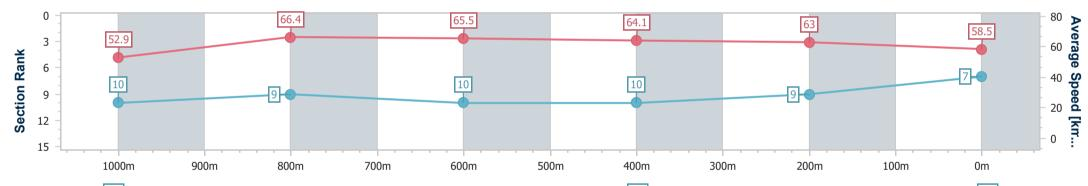


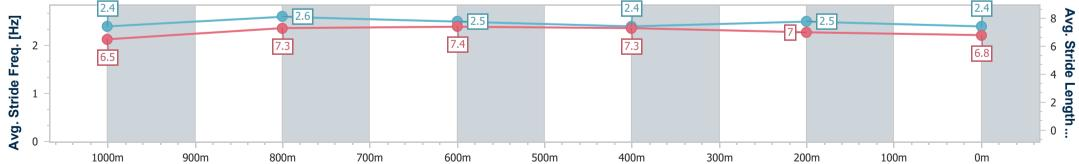
Page 9/13

data processed by

Track Rating: Soft 5, Weather: Fine, Rail Position: +2.5m Entire

Section	Overall	1000m	800m	600m	400m	200m				
Section Times	1:11.41 [7] (0:13.66)	0:57.75 [10] (0:11.03)	0:46.72 [9] (0:11.26)	0:35.46 [10] (0:11.58)	0:23.88 [10] (0:11.56)	0:12.32 [9] (0:12.32)				
Average Speed [km/h]	52.9	66.4	65.5	64.1	63.0	58.5				
Top Speed [km/h]	65.1	68.0	67.2	64.9	64.7	61.6				
Avg. Dist. to Rail [m]	7.6	3.4	4.9	6.4	6.3	9.3				
Avg. Stride Freq. [Hz]	2.4	2.6	2.5	2.4	2.5	2.4				
Avg. Stride Length [m]	6.5	7.3	7.4	7.3	7.0	6.8				





Report Created: Sun 6 October 2024 12:43 GMT+10

[] Ranking at each section and finish

No data available at this section -0----

No data available NA

Horse/Jockey Name	Sugar Queen
Final Rank	8
Fastest Section Time (Section)	0:11.17 (600m)
Top Speed [km/h] (Section)	67.9 (Overall)
Race State	Finished



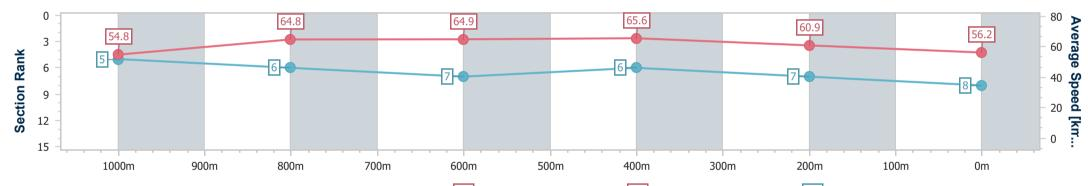


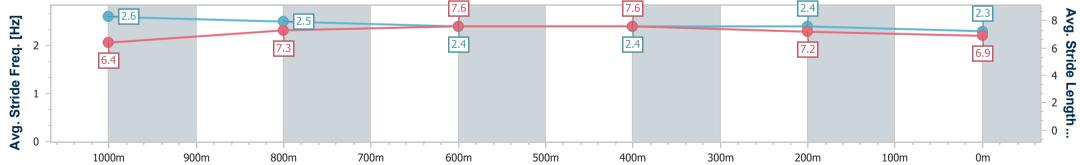
Page 10/13

data processed by

Track Rating: Soft 5, Weather: Fine, Rail Position: +2.5m Entire

Section	Overall	1000m	800m	600m	400m	200m
Section Times	1:11.58 [8] (0:13.18)	0:58.40 [5] (0:11.23)	0:47.17 [6] (0:11.21)	0:35.96 [7] (0:11.17)	0:24.79 [6] (0:11.94)	0:12.85 [7] (0:12.85)
Average Speed [km/h]	54.8	64.8	64.9	65.6	60.9	56.2
Top Speed [km/h]	67.9	67.2	67.2	67.3	65.2	58.5
Avg. Dist. to Rail [m]	5.9	2.0	2.1	3.8	6.7	8.1
Avg. Stride Freq. [Hz]	2.6	2.5	2.4	2.4	2.4	2.3
Avg. Stride Length [m]	6.4	7.3	7.6	7.6	7.2	6.9





Report Created: Sun 6 October 2024 12:43 GMT+10

[] Ranking at each section and finish

-:--- No data available at this section

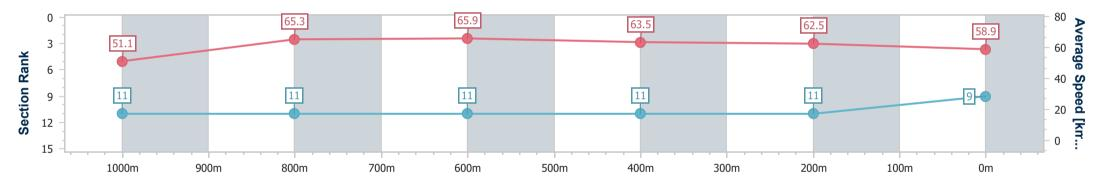
Horse/Jockey Name	Mishani Voltage
Final Rank	9
Fastest Section Time (Section)	0:11.10 (1000m)
Top Speed [km/h] (Section)	66.9 (800m)
Race State	Finished

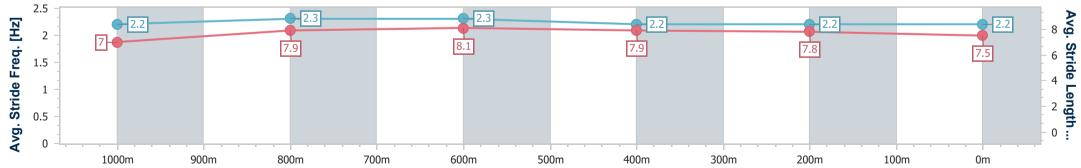




Track Rating: Soft 5, Weather: Fine, Rail Position: +2.5m Entire

Section	Overall	1000m	800m	600m	400m	200m			
Section Times	1:11.63 [9] (0:14.09)	0:57.54 [11] (0:11.10)	0:46.44 [11] (0:11.10)	0:35.34 [11] (0:11.55)	0:23.79 [11] (0:11.57)	0:12.22 [11] (0:12.22)			
Average Speed [km/h]	51.1	65.3	65.9	63.5	62.5	58.9			
Top Speed [km/h]	63.1	66.9	66.9	65.1	63.2	62.0			
Avg. Dist. to Rail [m]	2.9	1.2	3.0	3.6	3.2	5.3			
Avg. Stride Freq. [Hz]	2.2	2.3	2.3	2.2	2.2	2.2			
Avg. Stride Length [m]	7.0	7.9	8.1	7.9	7.8	7.5			





Report Created: Sun 6 October 2024 12:43 GMT+10

[] Ranking at each section and finish

-:--- No data available at this section

NA No data available



Page 11/13

Horse/Jockey Name	Neptune Legend
Final Rank	10
Fastest Section Time (Section)	0:11.07 (1000m)
Top Speed [km/h] (Section)	66.7 (1000m)
Race State	Finished

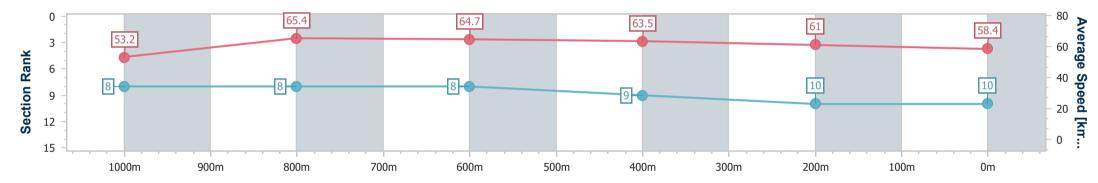


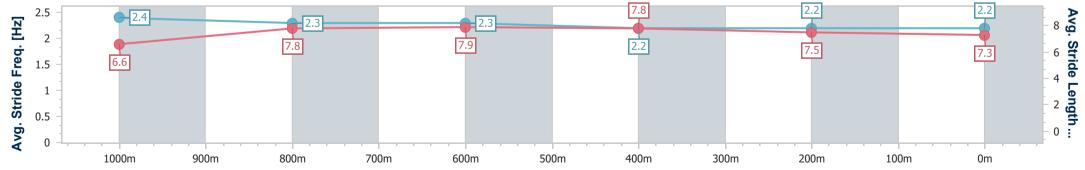
Race 1: Great Northern Brewing Co QTIS Three-Years-Old Maiden Handicap - 1200m 06 October 2024 - 12:16



Track Rating: Soft 5, Weather: Fine, Rail Position: +2.5m Entire

Section	Overall	1000m	800m	600m	400m	200m				
Section Times	1:11.68 [10] (0:13.55)	0:58.13 [8] (0:11.07)	0:47.06 [8] (0:11.24)	0:35.82 [8] (0:11.58)	0:24.24 [9] (0:11.92)	0:12.32 [10] (0:12.32)				
Average Speed [km/h]	53.2	65.4	64.7	63.5	61.0	58.4				
Top Speed [km/h]	65.5	66.7	66.0	65.5	61.7	60.6				
Avg. Dist. to Rail [m]	5.6	1.0	2.0	4.3	5.2	7.5				
Avg. Stride Freq. [Hz]	2.4	2.3	2.3	2.2	2.2	2.2				
Avg. Stride Length [m]	6.6	7.8	7.9	7.8	7.5	7.3				





Report Created: Sun 6 October 2024 12:43 GMT+10

[] Ranking at each section and finish

No data available at this section -0----

No data available NA



Page 12/13

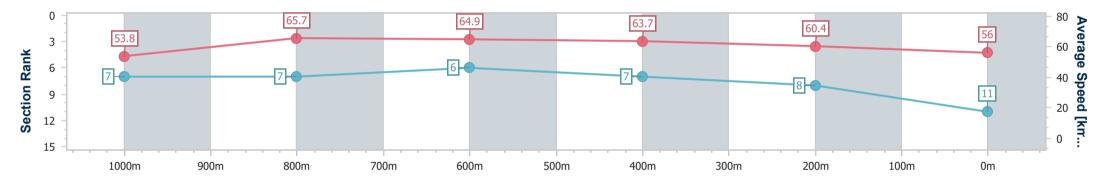
Horse/Jockey Name	Mishani Delta
Final Rank	11
Fastest Section Time (Section)	0:11.03 (1000m)
Top Speed [km/h] (Section)	67.9 (1000m)
Race State	Finished

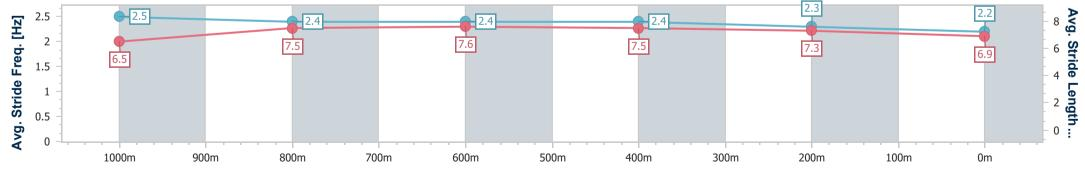




Track Rating: Soft 5, Weather: Fine, Rail Position: +2.5m Entire

Section	Overall	1000m	800m	600m	400m	200m
Section Times	1:11.80 [11] (0:13.39)	0:58.41 [7] (0:11.03)	0:47.38 [7] (0:11.15)	0:36.23 [6] (0:11.41)	0:24.82 [7] (0:11.95)	0:12.87 [8] (0:12.87)
Average Speed [km/h]	53.8	65.7	64.9	63.7	60.4	56.0
Top Speed [km/h]	65.7	67.9	67.1	65.6	61.9	58.6
Avg. Dist. to Rail [m]	2.2	1.3	1.1	1.7	2.7	4.5
Avg. Stride Freq. [Hz]	2.5	2.4	2.4	2.4	2.3	2.2
Avg. Stride Length [m]	6.5	7.5	7.6	7.5	7.3	6.9





Report Created: Sun 6 October 2024 12:43 GMT+10

[] Ranking at each section and finish

-:--- No data available at this section

NA No data available



Page 13/13