

Race 9: U&U Recruitment Class 6 Handicap - 1400m

12 October 2024 - 16:38



Track Rating: Good 4, Weather: Fine, Rail Position: +4m Entire

Section Field		S				Overall 1:23.59 (0:13.96)	1200m 1:09.63 (0:11.15)	1000m 0:58.48 (0:12.00)	800m 0:46.48 (0:12.15)	600m 0:34.33 (0:11.74)	400m 0:22.59 (0:11.11)	Last 600m 0:34.33	
Rank	TAE	B Horse/Jockey	Barrier	Top Speed [km/h]	Fastest Section								Distance Travelled [m]
1	4	SUBSTANTIAL	7	67.7	0:10.87	1:23.59 [1]	1:09.54 [2]	0:58.18 [2]	0:46.19 [2]	0:33.97 [2]	0:22.31 [3]	0:33.97	
		James Orman		400m	400m	(0:14.05)	(0:11.36)	(0:11.99)	(0:12.22)	(0:11.66)	(0:10.87)		
2	3	BLAKMAX	8	66.1	0:11.11	1:23.71 [2]	1:09.75 [1]	0:58.60 [1]	0:46.60 [1]	0:34.45 [1]	0:22.71 [1]	0:34.45	-2
		Emily Lang		1200m	400m	(0:13.96)	(0:11.15)	(0:12.00)	(0:12.15)	(0:11.74)	(0:11.11)		
3	1	SHA OF GOMER	1	67.9	0:10.74	1:23.73 [3]	1:09.53 [4]	0:58.01 [4]	0:46.02 [4]	0:33.89 [4]	0:22.35 [4]	0:33.89	-1
		Boris Thornton		400m	400m	(0:14.20)	(0:11.52)	(0:11.99)	(0:12.13)	(0:11.54)	(0:10.74)		
4	6	WARBY	5	68.5	0:10.68	1:23.75 [4]	1:09.08 [8]	0:57.61 [8]	0:45.65 [8]	0:33.40 [8]	0:22.09 [8]	0:33.40	+1
		Jag Guthmann-Chester		400m	400m	(0:14.67)	(0:11.47)	(0:11.96)	(0:12.25)	(0:11.31)	(0:10.68)		
5	5	CLOUDLAND	4	66.9	0:10.90	1:23.75 [5]	1:09.65 [3]	0:58.24 [3]	0:46.22 [3]	0:34.05 [3]	0:22.48 [2]	0:34.05	+2
		Andrew Mallyon		400m	400m	(0:14.10)	(0:11.41)	(0:12.02)	(0:12.17)	(0:11.57)	(0:10.90)		
6	17	BEEBEE DAZZLER	9	67.2	0:10.81	1:23.87 [6]	1:09.49 [5]	0:58.06 [5]	0:46.07 [5]	0:33.86 [5]	0:22.38 [5]	0:33.86	+2
		Taylor Marshall		400m	400m	(0:14.38)	(0:11.43)	(0:11.99)	(0:12.21)	(0:11.48)	(0:10.81)		
7	13	BLACK DUKE	2	68.1	0:10.82	1:24.04 [7]	1:09.64 [6]	0:58.19 [6]	0:46.23 [6]	0:33.96 [6]	0:22.45 [6]	0:33.96	+0
		Jake Bayliss		400m	400m	(0:14.40)	(0:11.45)	(0:11.96)	(0:12.27)	(0:11.51)	(0:10.82)		
8	11	BELVEDERE BOYS	3	68.4	0:10.72	1:24.15 [8]	1:09.54 [7]	0:58.02 [7]	0:46.21 [7]	0:33.90 [7]	0:22.47 [9]	0:33.90	+6
		Martin Harley		400m	400m	(0:14.61)	(0:11.52)	(0:11.81)	(0:12.31)	(0:11.43)	(0:10.72)		
9	14	STARRY EYES	10	68.7	0:10.79	1:24.21 [9]	1:09.45 [9]	0:57.81 [9]	0:46.04 [9]	0:33.85 [9]	0:22.58 [7]	0:33.85	+8
		Ron Stewart		600m	400m	(0:14.76)	(0:11.64)	(0:11.77)	(0:12.19)	(0:11.27)	(0:10.79)		
10	16	HOOT 'N' HOLLER	12	68.7	0:10.74	1:24.26 [10]	1:09.30 [11]	0:57.34 [12]	0:45.67 [12]	0:33.50 [11]	0:22.42 [10]	0:33.50	+1
		Nikita Beriman		400m	400m	(0:14.96)	(0:11.96)	(0:11.67)	(0:12.17)	(0:11.08)	(0:10.74)		

Scratched: Naval Trader (#9), Invahir (#15), Burning Bell (#12), Patton (#10), Battlefield (#2)

Report Created: Sat 12 October 2024 16:53 GMT+1 (Note: Timing is based on position data)

[] Ranking at each section and finish .:-..- No data available at this section

NA No data available

SCN Saddle cloth number
DNF Did not finish

DNT Did not track



Page 1/16



Race 9: U&U Recruitment Class 6 Handicap - 1400m

12 October 2024 - 16:38



Track Rating: Good 4, Weather: Fine, Rail Position: +4m Entire

Section Field		s				Overall 1:23.59 (0:13.96)	1200m 1:09.63 (0:11.15)	1000m 0:58.48 (0:12.00)	800m 0:46.48 (0:12.15)	600m 0:34.33 (0:11.74)	400m 0:22.59 (0:11.11)	Last 600m 0:34.33	
Rank	TAI	B Horse/Jockey	Barrier	Top Speed [km/h]	Fastest Section								Distance Travelled [m]
11	7	POETIC DRAMA	11	69.3	0:10.78	1:24.29 [11]	1:09.28 [12]	0:57.74 [10]	0:45.88 [10]	0:33.58 [10]	0:22.32 [11]	0:33.58	+2
		Cejay Graham		400m	400m	(0:15.01)	(0:11.54)	(0:11.86)	(0:12.30)	(0:11.26)	(0:10.78)		
12	8	CRIADERAS	6	67.0	0:10.85	1:24.94 [12]	1:09.99 [10]	0:58.22 [11]	0:46.37 [11]	0:34.16 [12]	0:22.74 [12]	0:34.16	+2
		Robbie Dolan		400m	400m	(0:14.95)	(0:11.77)	(0:11.85)	(0:12.21)	(0:11.42)	(0:10.85)		

Scratched: Naval Trader (#9), Invahir (#15), Burning Bell (#12), Patton (#10), Battlefield (#2)

Report Created: Sat 12 October 2024 16:53 GMT+1 (Note: Timing is based on position data)

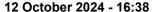


Ranking at each section and finish No data available at this section No data available SCN Saddle cloth number
DNF Did not finish
DNT Did not track





Race 9: U&U Recruitment Class 6 Handicap - 1400m





Track Rating: Good 4, Weather: Fine, Rail Position: +4m Entire

 Section
 200m
 Last 600m

 Field Times
 0:11.48 (0:11.48)
 0:34.33

						(0.11.10)			
Rank	TAB	B Horse/Jockey	Barrier	Top Speed [km/h]	Fastest Section		Margin		Distance Travelled [n
1	4	SUBSTANTIAL	7	67.7	0:10.87	0:11.44 [3]	1:23.59	0:33.97	
		James Orman		400m	400m	(0:11.44)			
2	3	BLAKMAX	8	66.1	0:11.11	0:11.60 [1]	0.72L	0:34.45	-2
		Emily Lang		1200m	400m	(0:11.60)			
3	1	SHA OF GOMER	1	67.9	0:10.74	0:11.61 [2]	0.83L	0:33.89	-1
		Boris Thornton		400m	400m	(0:11.61)			
4	6	WARBY	5	68.5	0:10.68	0:11.41 [6]	0.95L	0:33.40	+1
		Jag Guthmann-Chester		400m	400m	(0:11.41)			
5	5	CLOUDLAND	4	66.9	0:10.90	0:11.58 [4]	0.97L	0:34.05	+2
		Andrew Mallyon		400m	400m	(0:11.58)			
6	17	BEEBEE DAZZLER	9	67.2	0:10.81	0:11.57 [5]	1.63L	0:33.86	+2
		Taylor Marshall		400m	400m	(0:11.57)			
7	13	BLACK DUKE	2	68.1	0:10.82	0:11.63 [8]	2.65L	0:33.96	+0
		Jake Bayliss		400m	400m	(0:11.63)			
8	11	BELVEDERE BOYS	3	68.4	0:10.72	0:11.75 [7]	3.33L	0:33.90	+6
		Martin Harley		400m	400m	(0:11.75)			
9	14	STARRY EYES	10	68.7	0:10.79	0:11.79 [9]	3.68L	0:33.85	+8
		Ron Stewart		600m	400m	(0:11.79)			
10	16	HOOT 'N' HOLLER	12	68.7	0:10.74	0:11.68 [10]	3.93L	0:33.50	+1
		Nikita Beriman		400m	400m	(0:11.68)			

Scratched: Naval Trader (#9), Invahir (#15), Burning Bell (#12), Patton (#10), Battlefield (#2)

Report Created: Sat 12 October 2024 16:53 GMT+1 (Note: Timing is based on position data)

[] Ranking at each section and finish .:-..- No data available at this section

NA No data available

SCN Saddle cloth number
DNF Did not finish
DNT Did not track



Page 3/16



Race 9: U&U Recruitment Class 6 Handicap - 1400m

12 October 2024 - 16:38



Track Rating: Good 4, Weather: Fine, Rail Position: +4m Entire

Section	200m	Last 600m
Field Times	0:11.48	0:34.33
	(0:11.48)	

						(/				
Rank	TAE	3 Horse/Jockey	Barrier	Top Speed [km/h]	Fastest Section		Margin			Distance Travelled [m]
11	7	POETIC DRAMA	11	69.3	0:10.78	0:11.54 [11]	4.1L		0:33.58	+2
		Cejay Graham		400m	400m	(0:11.54)				
12	8	CRIADERAS	6	67.0	0:10.85	0:11.89 [12]	7.95L		0:34.16	+2
		Robbie Dolan		400m	400m	(0:11.89)				

Scratched: Naval Trader (#9), Invahir (#15), Burning Bell (#12), Patton (#10), Battlefield (#2)

Report Created: Sat 12 October 2024 16:53 GMT+1 (Note: Timing is based on position data)

[] Ranking at each section and finish:---- No data available at this sectionNA No data available

SCN Saddle cloth number
DNF Did not finish
DNT Did not track





Horse/Jockey Name	Substantial
Final Rank	1
Fastest Section Time (Section)	0:10.87 (400m)
Top Speed [km/h] (Section)	67.7 (400m)
Race State	Finished



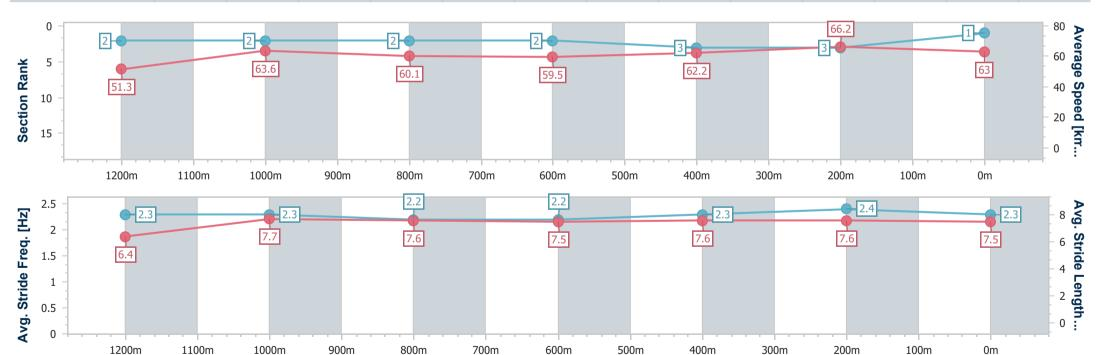
Race 9: U&U Recruitment Class 6 Handicap - 1400m



12 October 2024 - 16:38

Track Rating: Good 4, Weather: Fine, Rail Position: +4m Entire

Section	Overall	1200m	1000m	800m	600m	400m	200m	
Section Times	1:23.59 [1] (0:14.05)	1:09.54 [2] (0:11.36)	0:58.18 [2] (0:11.99)	0:46.19 [2] (0:12.22)	0:33.97 [2] (0:11.66)	0:22.31 [3] (0:10.87)	0:11.44 [3] (0:11.44)	
Average Speed [km/h]	51.3	63.6	60.1	59.5	62.2	66.2	63.0	
Top Speed [km/h]	65.4	65.7	61.2	61.0	65.2	67.7	66.2	
Avg. Dist. to Rail [m]	6.4	1.9	0.8	1.5	2.1	3.1	3.3	
Avg. Stride Freq. [Hz]	2.3	2.3	2.2	2.2	2.3	2.4	2.3	
Avg. Stride Length [m]	6.4	7.7	7.6	7.5	7.6	7.6	7.5	



Report Created: Sat 12 October 2024 16:53 GMT+10

[] Ranking at each section and finish

-:--- No data available at this section

NA No data available



Page 5/16



Horse/Jockey Name Final Rank 2 Fastest Section Time (Section) Top Speed [km/h] (Section) Race State Blakmax 2 0:11.11 (400m) Finished



Eagle Farm QLD Professional

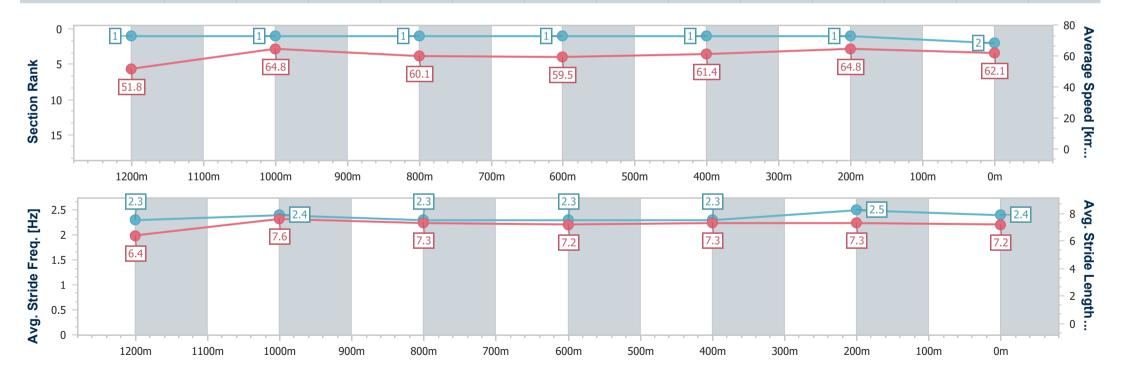
Race 9: U&U Recruitment Class 6 Handicap - 1400m



12 October 2024 - 16:38

Track Rating: Good 4, Weather: Fine, Rail Position: +4m Entire

Section	Overall	1200m	1000m	800m	600m	400m	200m
Section Times	1:23.71 [2] (0:13.96)	1:09.75 [1] (0:11.15)	0:58.60 [1] (0:12.00)	0:46.60 [1] (0:12.15)	0:34.45 [1] (0:11.74)	0:22.71 [1] (0:11.11)	0:11.60 [1] (0:11.60)
Average Speed [km/h]	51.8	64.8	60.1	59.5	61.4	64.8	62.1
Top Speed [km/h]	65.0	66.1	61.2	59.6	63.5	65.7	65.0
Avg. Dist. to Rail [m]	8.4	3.8	1.0	0.3	0.5	2.7	3.5
Avg. Stride Freq. [Hz]	2.3	2.4	2.3	2.3	2.3	2.5	2.4
Avg. Stride Length [m]	6.4	7.6	7.3	7.2	7.3	7.3	7.2



Report Created: Sat 12 October 2024 16:53 GMT+10

[] Ranking at each section and finish

-:--- No data available at this section

NA No data available



Page 6/16



Horse/Jockey Name	Sha Of Gomer
Final Rank	3
Fastest Section Time (Section)	0:10.74 (400m)
Top Speed [km/h] (Section)	67.9 (400m)
Race State	Finished



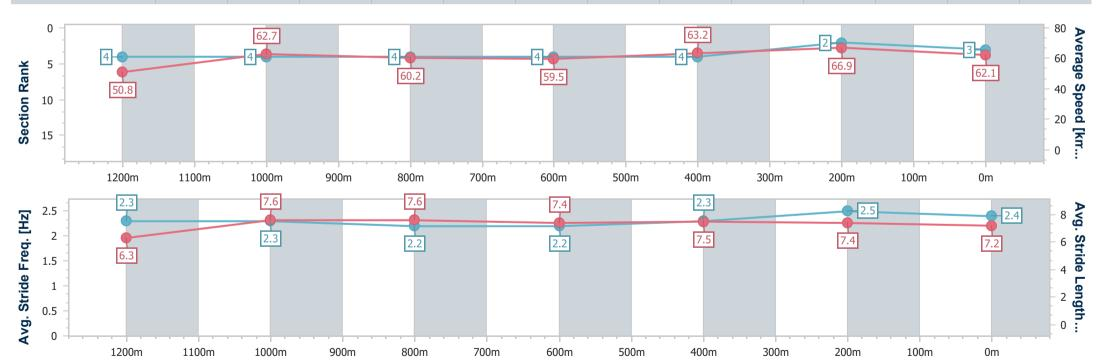
Race 9: U&U Recruitment Class 6 Handicap - 1400m



12 October 2024 - 16:38

Track Rating: Good 4, Weather: Fine, Rail Position: +4m Entire

Section	Overall	1200m	1000m	800m	600m	400m	200m			
Section Times	1:23.73 [3] (0:14.20)	1:09.53 [4] (0:11.52)	0:58.01 [4] (0:11.99)	0:46.02 [4] (0:12.13)	0:33.89 [4] (0:11.54)	0:22.35 [4] (0:10.74)	0:11.61 [2] (0:11.61)			
Average Speed [km/h]	50.8	62.7	60.2	59.5	63.2	66.9	62.1			
Top Speed [km/h]	62.5	63.8	61.8	61.3	65.0	67.9	66.6			
Avg. Dist. to Rail [m]	2.7	2.2	1.5	0.6	1.9	2.0	2.0			
Avg. Stride Freq. [Hz]	2.3	2.3	2.2	2.2	2.3	2.5	2.4			
Avg. Stride Length [m]	6.3	7.6	7.6	7.4	7.5	7.4	7.2			



Report Created: Sat 12 October 2024 16:53 GMT+10

[] Ranking at each section and finish

-:--- No data available at this section

NA No data available



Page 7/16



Horse/Jockey Name Warby Final Rank 4 Fastest Section Time (Section) 0:10.68 (400m) Top Speed [km/h] (Section) 68.5 (400m) Race State Finished



Eagle Farm QLD Professional

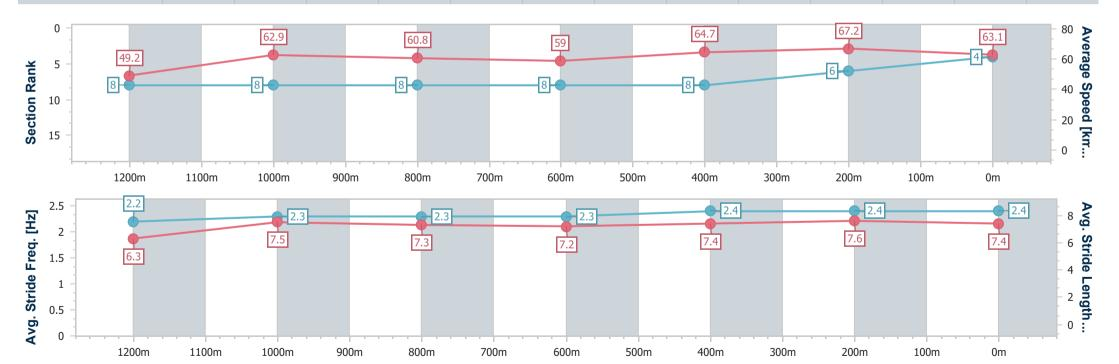
Race 9: U&U Recruitment Class 6 Handicap - 1400m



12 October 2024 - 16:38

Track Rating: Good 4, Weather: Fine, Rail Position: +4m Entire

Section	Overall	1200m	1000m	800m	600m	400m	200m			
Section Times	1:23.75 [4] (0:14.67)	1:09.08 [8] (0:11.47)	0:57.61 [8] (0:11.96)	0:45.65 [8] (0:12.25)	0:33.40 [8] (0:11.31)	0:22.09 [8] (0:10.68)	0:11.41 [6] (0:11.41)			
Average Speed [km/h]	49.2	62.9	60.8	59.0	64.7	67.2	63.1			
Top Speed [km/h]	62.4	63.2	61.7	61.8	68.2	68.5	65.8			
Avg. Dist. to Rail [m]	4.1	1.9	1.5	1.2	2.9	5.2	5.5			
Avg. Stride Freq. [Hz]	2.2	2.3	2.3	2.3	2.4	2.4	2.4			
Avg. Stride Length [m]	6.3	7.5	7.3	7.2	7.4	7.6	7.4			



Report Created: Sat 12 October 2024 16:53 GMT+10

[] Ranking at each section and finish

-:--- No data available at this section

NA No data available



Page 8/16



Horse/Jockey Name	Cloudland
Final Rank	5
Fastest Section Time (Section)	0:10.90 (400m)
Top Speed [km/h] (Section)	66.9 (400m)
Race State	Finished



Race 9: U&U Recruitment Class 6 Handicap - 1400m

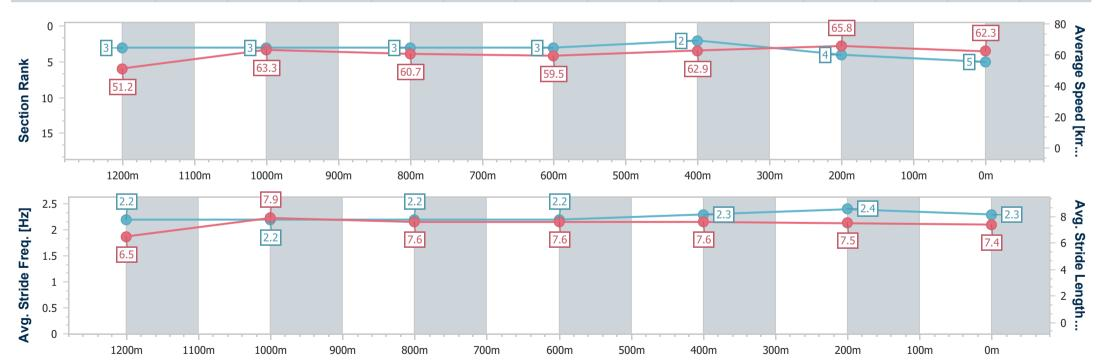


12 October 2024 - 16:38

Track Rating: Good 4, Weather: Fine, Rail Position: +4m Entire

BRISBANE RACING CLUB

Section	Overall	1200m	1000m	800m	600m	400m	200m		
Section Times	1:23.75 [5] (0:14.10)	1:09.65 [3] (0:11.41)	0:58.24 [3] (0:12.02)	0:46.22 [3] (0:12.17)	0:34.05 [3] (0:11.57)	0:22.48 [2] (0:10.90)	0:11.58 [4] (0:11.58)		
Average Speed [km/h]	51.2	63.3	60.7	59.5	62.9	65.8	62.3		
Top Speed [km/h]	62.8	64.0	61.8	60.9	65.1	66.9	65.2		
Avg. Dist. to Rail [m]	5.1	3.1	2.6	1.4	1.9	4.3	5.0		
Avg. Stride Freq. [Hz]	2.2	2.2	2.2	2.2	2.3	2.4	2.3		
Avg. Stride Length [m]	6.5	7.9	7.6	7.6	7.6	7.5	7.4		



Report Created: Sat 12 October 2024 16:53 GMT+10

[] Ranking at each section and finish

-:--- No data available at this section

NA No data available



Page 9/16



Horse/Jockey Name Final Rank Fastest Section Time (Section) Top Speed [km/h] (Section) Race State Beebee Dazzler 6 0:10.81 (400m) Finished



Eagle Farm QLD Professional

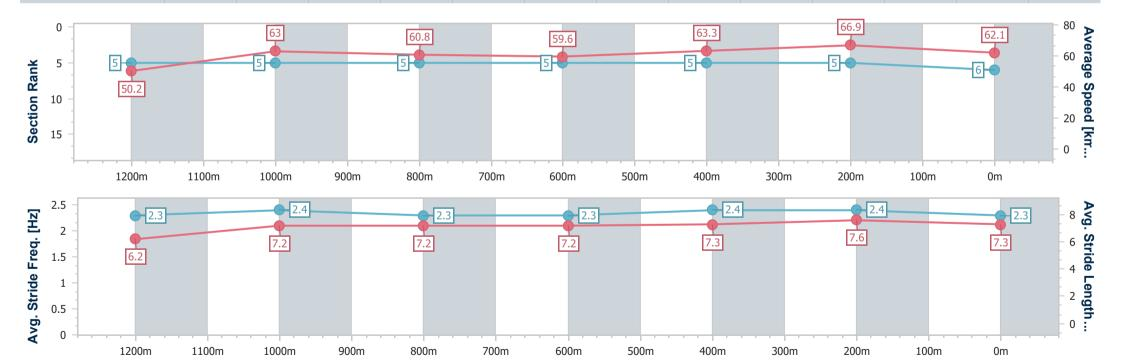
Race 9: U&U Recruitment Class 6 Handicap - 1400m



12 October 2024 - 16:38

Track Rating: Good 4, Weather: Fine, Rail Position: +4m Entire

Section	Overall	1200m	1000m	800m	600m	400m	200m
Section Times	1:23.87 [6] (0:14.38)	1:09.49 [5] (0:11.43)	0:58.06 [5] (0:11.99)	0:46.07 [5] (0:12.21)	0:33.86 [5] (0:11.48)	0:22.38 [5] (0:10.81)	0:11.57 [5] (0:11.57)
Average Speed [km/h]	50.2	63.0	60.8	59.6	63.3	66.9	62.1
Top Speed [km/h]	62.6	64.1	61.9	61.3	66.7	67.2	65.5
Avg. Dist. to Rail [m]	7.8	2.9	2.4	1.9	2.3	4.9	5.5
Avg. Stride Freq. [Hz]	2.3	2.4	2.3	2.3	2.4	2.4	2.3
Avg. Stride Length [m]	6.2	7.2	7.2	7.2	7.3	7.6	7.3



Report Created: Sat 12 October 2024 16:53 GMT+10

[] Ranking at each section and finish

-:--.- No data available at this section

NA No data available



Page 10/16



Horse/Jockey Name	Black Duke
Final Rank	7
Fastest Section Time (Section)	0:10.82 (400m)
Top Speed [km/h] (Section)	68.1 (400m)
Race State	Finished



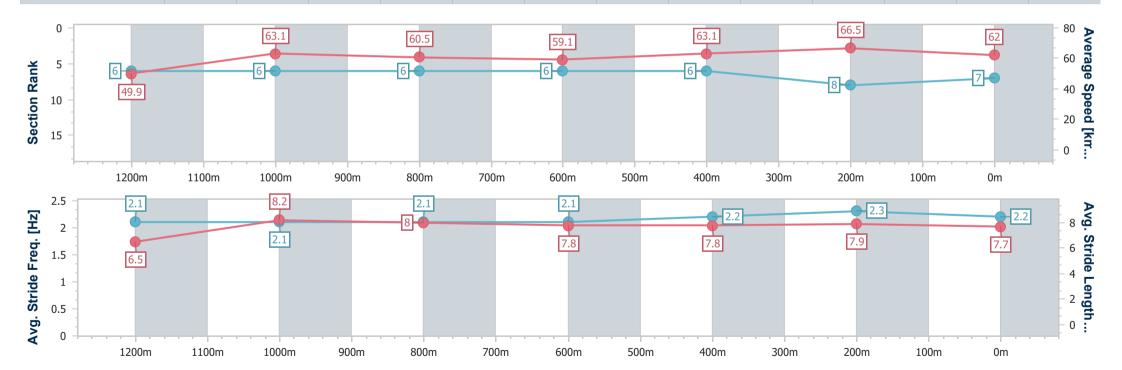
Race 9: U&U Recruitment Class 6 Handicap - 1400m



12 October 2024 - 16:38

Track Rating: Good 4, Weather: Fine, Rail Position: +4m Entire

Section	Overall	1200m	1000m	800m	600m	400m	200m			
Section Times	1:24.04 [7] (0:14.40)	1:09.64 [6] (0:11.45)	0:58.19 [6] (0:11.96)	0:46.23 [6] (0:12.27)	0:33.96 [6] (0:11.51)	0:22.45 [6] (0:10.82)	0:11.63 [8] (0:11.63)			
Average Speed [km/h]	49.9	63.1	60.5	59.1	63.1	66.5	62.0			
Top Speed [km/h]	62.5	63.7	61.5	61.2	66.1	68.1	65.9			
Avg. Dist. to Rail [m]	2.5	1.7	1.2	1.6	1.7	0.9	0.6			
Avg. Stride Freq. [Hz]	2.1	2.1	2.1	2.1	2.2	2.3	2.2			
Avg. Stride Length [m]	6.5	8.2	8.0	7.8	7.8	7.9	7.7			



Report Created: Sat 12 October 2024 16:53 GMT+10

[] Ranking at each section and finish

-:--- No data available at this section

NA No data available



Page 11/16



Race State

Horse/Jockey Name	Belvedere Boys
Final Rank	8
Fastest Section Time (Section)	0:10.72 (400m)
Top Speed [km/h] (Section)	68.4 (400m)

Finished



Eagle Farm QLD Professional

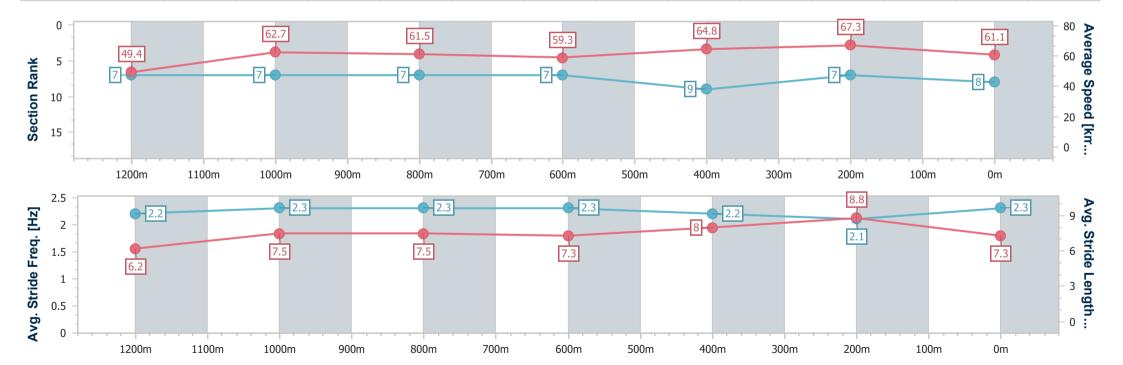
Race 9: U&U Recruitment Class 6 Handicap - 1400m



12 October 2024 - 16:38

Track Rating: Good 4, Weather: Fine, Rail Position: +4m Entire

Section	Overall	1200m	1000m	800m	600m	400m	200m
Section Times	1:24.15 [8] (0:14.61)	1:09.54 [7] (0:11.52)	0:58.02 [7] (0:11.81)	0:46.21 [7] (0:12.31)	0:33.90 [7] (0:11.43)	0:22.47 [9] (0:10.72)	0:11.75 [7] (0:11.75)
Average Speed [km/h]	49.4	62.7	61.5	59.3	64.8	67.3	61.1
Top Speed [km/h]	62.5	63.4	62.4	61.1	67.8	68.4	65.7
Avg. Dist. to Rail [m]	3.4	2.4	2.1	3.5	5.5	7.8	7.3
Avg. Stride Freq. [Hz]	2.2	2.3	2.3	2.3	2.2	2.1	2.3
Avg. Stride Length [m]	6.2	7.5	7.5	7.3	8.0	8.8	7.3



Report Created: Sat 12 October 2024 16:53 GMT+10

[] Ranking at each section and finish

-:--- No data available at this section

NA No data available



Page 12/16



Horse/Jockey Name	Starry Eyes
Final Rank	9
Fastest Section Time (Section)	0:10.79 (400m)
Top Speed [km/h] (Section)	68.7 (600m)
Race State	Finished



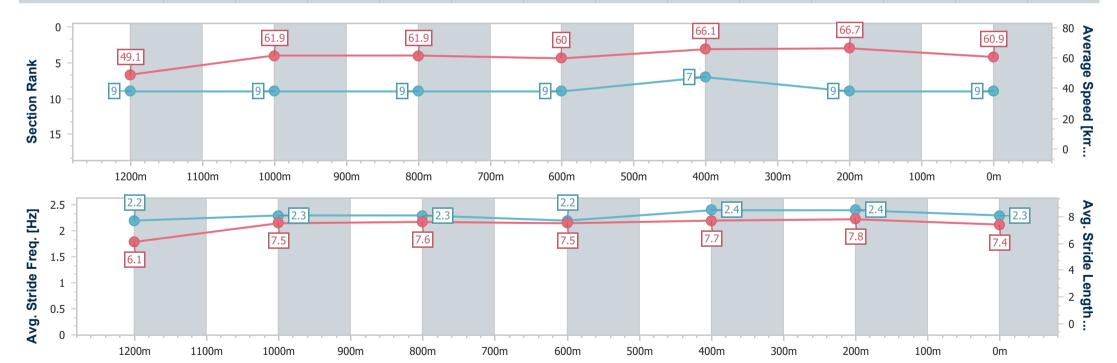
Race 9: U&U Recruitment Class 6 Handicap - 1400m



12 October 2024 - 16:38

Track Rating: Good 4, Weather: Fine, Rail Position: +4m Entire

Section	Overall	1200m	1000m	800m	600m	400m	200m			
Section Times	1:24.21 [9] (0:14.76)	1:09.45 [9] (0:11.64)	0:57.81 [9] (0:11.77)	0:46.04 [9] (0:12.19)	0:33.85 [9] (0:11.27)	0:22.58 [7] (0:10.79)	0:11.79 [9] (0:11.79)			
Average Speed [km/h]	49.1	61.9	61.9	60.0	66.1	66.7	60.9			
Top Speed [km/h]	61.9	62.4	62.8	63.2	68.7	68.2	64.7			
Avg. Dist. to Rail [m]	8.7	3.1	2.4	3.6	6.5	10.3	8.8			
Avg. Stride Freq. [Hz]	2.2	2.3	2.3	2.2	2.4	2.4	2.3			
Avg. Stride Length [m]	6.1	7.5	7.6	7.5	7.7	7.8	7.4			



Report Created: Sat 12 October 2024 16:53 GMT+10

[] Ranking at each section and finish

-:--- No data available at this section

NA No data available



Page 13/16



Horse/Jockey Name	Hoot 'N' Holler
Final Rank	10
Fastest Section Time (Section)	0:10.74 (400m)
Top Speed [km/h] (Section)	68.7 (400m)
Race State	Finished



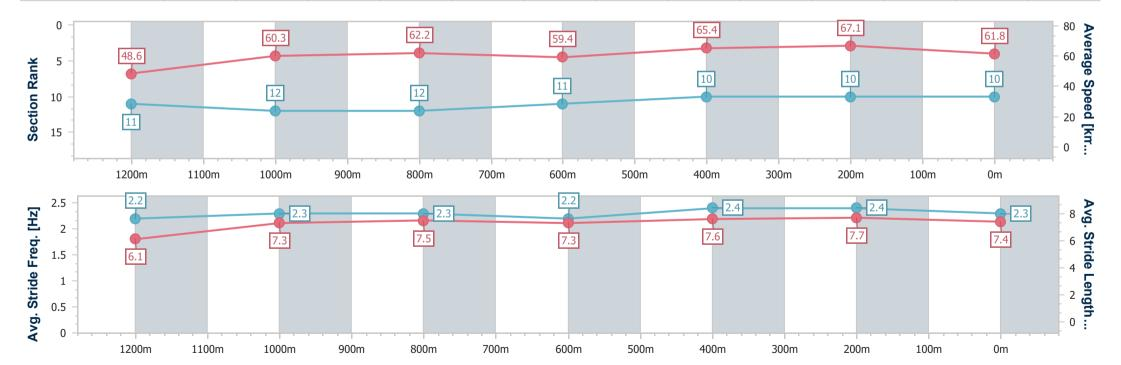
Race 9: U&U Recruitment Class 6 Handicap - 1400m



12 October 2024 - 16:38

Track Rating: Good 4, Weather: Fine, Rail Position: +4m Entire

Section	Overall	1200m	1000m	800m	600m	400m	200m	
Section Times	1:24.26 [10] (0:14.96)	1:09.30 [11] (0:11.96)	0:57.34 [12] (0:11.67)	0:45.67 [12] (0:12.17)	0:33.50 [11] (0:11.08)	0:22.42 [10] (0:10.74)	0:11.68 [10] (0:11.68)	
Average Speed [km/h]	48.6	60.3	62.2	59.4	65.4	67.1	61.8	
Top Speed [km/h]	59.8	62.0	65.2	61.6	68.6	68.7	64.3	
Avg. Dist. to Rail [m]	10.1	3.6	1.6	1.0	1.7	2.4	1.3	
Avg. Stride Freq. [Hz]	2.2	2.3	2.3	2.2	2.4	2.4	2.3	
Avg. Stride Length [m]	6.1	7.3	7.5	7.3	7.6	7.7	7.4	



Report Created: Sat 12 October 2024 16:53 GMT+10

[] Ranking at each section and finish

-:--- No data available at this section

NA No data available







Eagle Farm QLD Professional

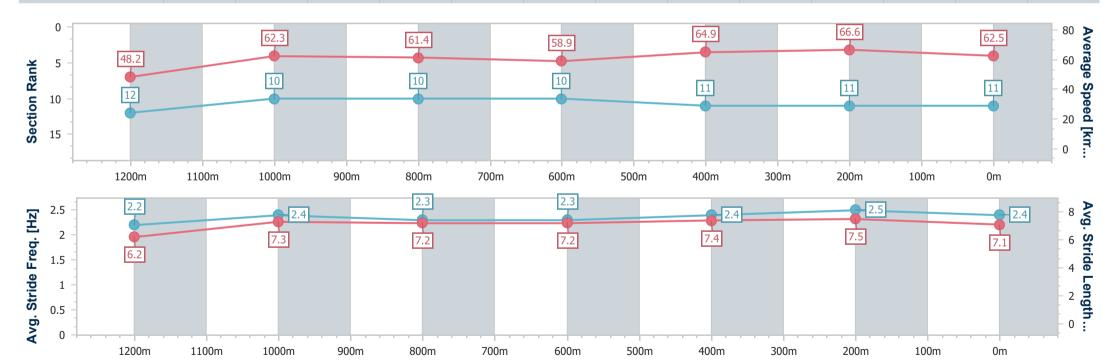
Race 9: U&U Recruitment Class 6 Handicap - 1400m



12 October 2024 - 16:38

Track Rating: Good 4, Weather: Fine, Rail Position: +4m Entire

Section	Overall	1200m	1000m	800m	600m	400m	200m	
Section Times	1:24.29 [11] (0:15.01)	1:09.28 [12] (0:11.54)	0:57.74 [10] (0:11.86)	0:45.88 [10] (0:12.30)	0:33.58 [10] (0:11.26)	0:22.32 [11] (0:10.78)	0:11.54 [11] (0:11.54)	
Average Speed [km/h]	48.2	62.3	61.4	58.9	64.9	66.6	62.5	
Top Speed [km/h]	63.3	63.6	62.9	61.1	68.8	69.3	65.8	
Avg. Dist. to Rail [m]	8.7	1.9	1.8	1.3	3.3	8.6	8.9	
Avg. Stride Freq. [Hz]	2.2	2.4	2.3	2.3	2.4	2.5	2.4	
Avg. Stride Length [m]	6.2	7.3	7.2	7.2	7.4	7.5	7.1	



Report Created: Sat 12 October 2024 16:53 GMT+10

[] Ranking at each section and finish

-:--- No data available at this section

NA No data available



Page 15/16



Horse/Jockey Name	Criaderas						
Final Rank	12						
Fastest Section Time (Section)	0:10.85 (400m)						
Top Speed [km/h] (Section)	67.0 (400m)						
Race State	Finished						



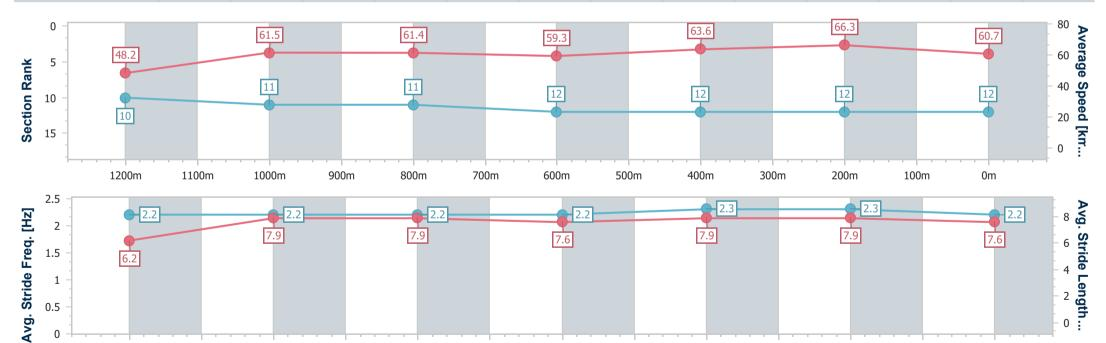
Race 9: U&U Recruitment Class 6 Handicap - 1400m



12 October 2024 - 16:38

Track Rating: Good 4, Weather: Fine, Rail Position: +4m Entire

Section	Overall	1200m	1000m	800m	600m	400m	200m	
Section Times	1:24.94 [12] (0:14.95)	1:09.99 [10] (0:11.77)	0:58.22 [11] (0:11.85)	0:46.37 [11] (0:12.21)	0:34.16 [12] (0:11.42)	0:22.74 [12] (0:10.85)	0:11.89 [12] (0:11.89)	
Average Speed [km/h]	48.2	61.5	61.4	59.3	63.6	66.3	60.7	
Top Speed [km/h]	60.1	62.5	62.1	61.5	65.6	67.0	65.6	
Avg. Dist. to Rail [m]	5.5	2.9	2.4	1.2	2.6	6.7	4.8	
Avg. Stride Freq. [Hz]	2.2	2.2	2.2	2.2	2.3	2.3	2.2	
Avg. Stride Length [m]	6.2	7.9	7.9	7.6	7.9	7.9	7.6	



600m

500m

400m

300m

200m

Report Created: Sat 12 October 2024 16:53 GMT+10

1100m

1000m

900m

800m

700m

[] Ranking at each section and finish

-:--- No data available at this section

1200m

NA No data available



0m

100m