

Race 6: Hygain OPEN Handicap - 1400m

13 October 2024 - 15:30



Track Rating: Good 4, Weather: Fine, Rail Position: +5.5m W/Post-1000m, +2.5m Remainder

Section Field		s				Overall 1:22.70 (0:14.24)	1200m 1:08.46 (0:10.94)	1000m 0:57.52 (0:11.21)	800m 0:46.31 (0:11.34)	600m 0:34.97 (0:11.31)	400m 0:23.66 (0:11.39)	Last 600m 0:34.97	
Rank	TAI	B Horse/Jockey	Barrier	Top Speed [km/h]	Fastest Section								Distance Travelled [m]
1	3	TURBEAU	5	68.3	0:10.77	1:22.70 [1]	1:07.33 [8]	0:56.56 [8]	0:45.24 [8]	0:34.05 [8]	0:22.94 [8]	0:34.05	
		Ryan Wiggins		1200m	1200m	(0:15.37)	(0:10.77)	(0:11.32)	(0:11.19)	(0:11.11)	(0:11.24)		
2	5	MOKTAFFY	8	66.8	0:10.94	1:22.72 [2]	1:08.48 [1]	0:57.54 [1]	0:46.33 [1]	0:34.99 [1]	0:23.68 [1]	0:34.99	-5
		Justin Huxtable		1200m	1200m	(0:14.24)	(0:10.94)	(0:11.21)	(0:11.34)	(0:11.31)	(0:11.39)		
3	1	GULF OF LION	7	68.4	0:10.96	1:22.96 [3]	1:08.29 [5]	0:57.33 [5]	0:45.97 [5]	0:34.69 [5]	0:23.48 [5]	0:34.69	+0
		Nathan Day		1200m	1200m	(0:14.67)	(0:10.96)	(0:11.36)	(0:11.28)	(0:11.21)	(0:11.28)		
4	6	HIGHER LOVE	1	66.6	0:11.11	1:23.09 [4]	1:08.29 [7]	0:57.18 [7]	0:45.80 [7]	0:34.55 [7]	0:23.34 [7]	0:34.55	-5
		Chelsea Jokic		1200m	1200m	(0:14.80)	(0:11.11)	(0:11.38)	(0:11.25)	(0:11.21)	(0:11.40)		
5	7	FRESH PRINCE	3	66.0	0:11.17	1:23.22 [5]	1:08.87 [3]	0:57.70 [4]	0:46.45 [4]	0:35.20 [4]	0:23.83 [3]	0:35.20	-5
		Adam Sewell		Overall	1200m	(0:14.35)	(0:11.17)	(0:11.25)	(0:11.25)	(0:11.37)	(0:11.49)		
6	8	WISE DRAGON	6	66.5	0:11.13	1:23.37 [6]	1:08.64 [6]	0:57.51 [6]	0:46.13 [6]	0:34.88 [6]	0:23.66 [6]	0:34.88	+0
		Pietro Romeo		1200m	1200m	(0:14.73)	(0:11.13)	(0:11.38)	(0:11.25)	(0:11.22)	(0:11.52)		
7	2	PRINCIPESSA	4	66.0	0:11.02	1:23.43 [7]	1:09.00 [4]	0:57.98 [3]	0:46.68 [3]	0:35.45 [3]	0:23.97 [4]	0:35.45	-2
		Lacey Morrison		Overall	1200m	(0:14.43)	(0:11.02)	(0:11.30)	(0:11.23)	(0:11.48)	(0:11.65)		
8	4	CALL ME MO	2	68.4	0:10.77	1:23.66 [8]	1:08.16 [9]	0:57.39 [9]	0:46.04 [9]	0:34.82 [9]	0:23.52 [9]	0:34.82	-8
		Tyler Leslight		1200m	1200m	(0:15.50)	(0:10.77)	(0:11.35)	(0:11.22)	(0:11.30)	(0:11.42)		
9	9	TO LOVE SOMEBODY	9	67.2	0:10.93	1:23.84 [9]	1:09.56 [2]	0:58.63 [2]	0:47.37 [2]	0:36.03 [2]	0:24.46 [2]	0:36.03	+0
		Rebecca Wilson		1200m	1200m	(0:14.28)	(0:10.93)	(0:11.26)	(0:11.34)	(0:11.57)	(0:11.76)		

Report Created: Sun 13 October 2024 15:46 GMT+ (Note: Timing is based on position data)

- [] Ranking at each section and finish
- -:--- No data available at this section

NA No data available

SCN Saddle cloth number

DNF Did not finish

DNT Did not track



Page 1/11



Race 6: Hygain OPEN Handicap - 1400m

13 October 2024 - 15:30



Track Rating: Good 4, Weather: Fine, Rail Position: +5.5m W/Post-1000m, +2.5m Remainder

Sectio Field		5				200m 0:12.27 (0:12.27)			Last 600m 0:34.97	
Rank	TAE	3 Horse/Jockey	Barrier	Top Speed [km/h]	Fastest Section		Margin			Distance Travelled [m]
1	3	TURBEAU	5	68.3	0:10.77	0:11.70 [4]	1:22.70		0:34.05	
		Ryan Wiggins		1200m	1200m	(0:11.70)				
2	5	MOKTAFFY	8	66.8	0:10.94	0:12.29 [1]	0.11L		0:34.99	-5
		Justin Huxtable		1200m	1200m	(0:12.29)				
3	1	GULF OF LION	7	68.4	0:10.96	0:12.20 [2]	1.48L		0:34.69	+0
		Nathan Day		1200m	1200m	(0:12.20)				
4	6	HIGHER LOVE	1	66.6	0:11.11	0:11.94 [7]	2.29L		0:34.55	-5
		Chelsea Jokic		1200m	1200m	(0:11.94)				
5	7	FRESH PRINCE	3	66.0	0:11.17	0:12.34 [3]	3.05L		0:35.20	-5
		Adam Sewell		Overall	1200m	(0:12.34)				
6	8	WISE DRAGON	6	66.5	0:11.13	0:12.14 [8]	3.92L		0:34.88	+0
		Pietro Romeo		1200m	1200m	(0:12.14)				
7	2	PRINCIPESSA	4	66.0	0:11.02	0:12.32 [5]	4.26L		0:35.45	-2
		Lacey Morrison		Overall	1200m	(0:12.32)				
8	4	CALL ME MO	2	68.4	0:10.77	0:12.10 [9]	5.6L		0:34.82	-8
		Tyler Leslight		1200m	1200m	(0:12.10)				
9	9	TO LOVE SOMEBODY	9	67.2	0:10.93	0:12.70 [6]	6.68L		0:36.03	+0
		Rebecca Wilson		1200m	1200m	(0:12.70)				

Report Created: Sun 13 October 2024 15:46 GMT+ (Note: Timing is based on position data)

- [] Ranking at each section and finish
- -:--.- No data available at this section

NA No data available

SCN Saddle cloth number

DNF Did not finish

DNT Did not track



Page 2/11

Horse/Jockey Name	Turbeau
Final Rank	1
Fastest Section Time (Section)	0:10.77 (1200m)
Top Speed [km/h] (Section)	68.3 (1200m)
Race State	Finished

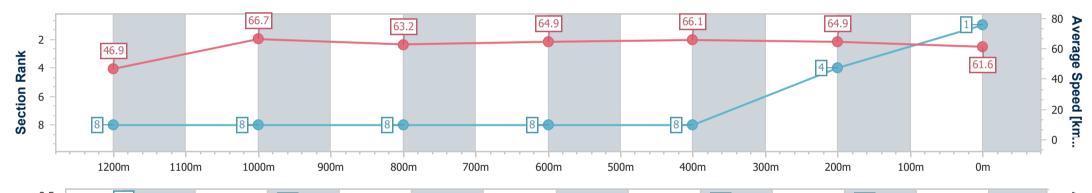
Race 6: Hygain OPEN Handicap - 1400m 13 October 2024 - 15:30

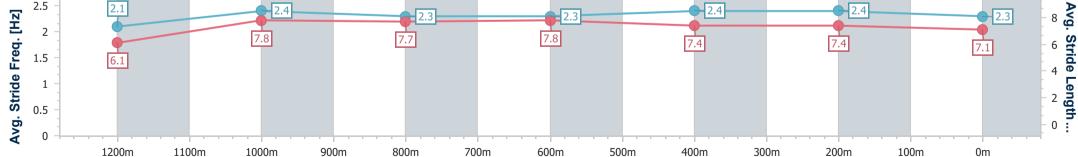


Track Rating: Good 4, Weather: Fine, Rail Position: +5.5m W/Post-1000m, +2.5m Remainder

Section	Overall	1200m	1000m	800m	600m	400m	200m
Section Times	1:22.70 [1] (0:15.37)	1:07.33 [8] (0:10.77)	0:56.56 [8] (0:11.32)	0:45.24 [8] (0:11.19)	0:34.05 [8] (0:11.11)	0:22.94 [8] (0:11.24)	0:11.70 [4] (0:11.70)
Average Speed [km/h]	46.9	66.7	63.2	64.9	66.1	64.9	61.6
Top Speed [km/h]	67.4	68.3	64.5	65.8	67.6	65.5	65.9
Avg. Dist. to Rail [m]	5.2	1.4	1.4	1.7	4.4	6.8	5.5
Avg. Stride Freq. [Hz]	2.1	2.4	2.3	2.3	2.4	2.4	2.3
Avg. Stride Length [m]	6.1	7.8	7.7	7.8	7.4	7.4	7.1

RACING





Report Created: Sun 13 October 2024 15:46 GMT+10

[] Ranking at each section and finish

-:--- No data available at this section

NA No data available



Page 3/11

Horse/Jockey Name	Moktaffy
Final Rank	2
Fastest Section Time (Section)	0:10.94 (1200m)
Top Speed [km/h] (Section)	66.8 (1200m)
Race State	Finished

Race 6: Hygain OPEN Handicap - 1400m



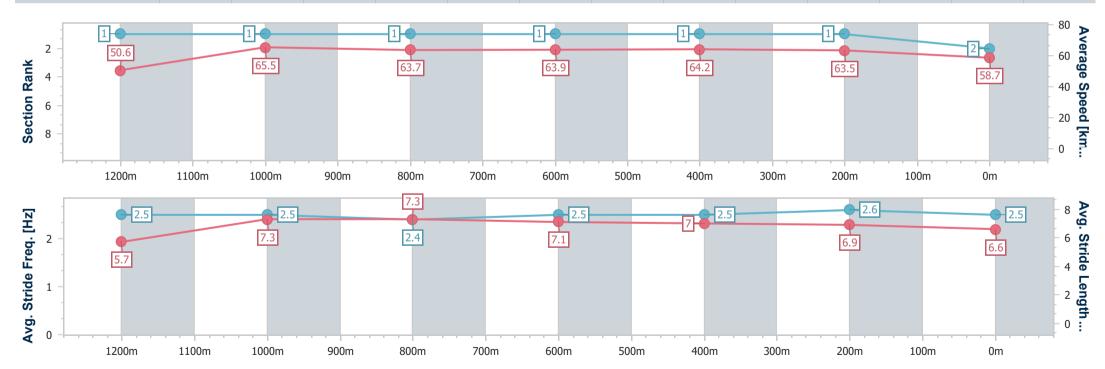
Page 4/11

Track Rating: Good 4, Weather: Fine, Rail Position: +5.5m W/Post-1000m, +2.5m Remainder

data processed by

Section	Overall	1200m	1000m	800m	600m	400m	200m
Section Times	1:22.72 [2] (0:14.24)	1:08.48 [1] (0:10.94)	0:57.54 [1] (0:11.21)	0:46.33 [1] (0:11.34)	0:34.99 [1] (0:11.31)	0:23.68 [1] (0:11.39)	0:12.29 [1] (0:12.29)
Average Speed [km/h]	50.6	65.5	63.7	63.9	64.2	63.5	58.7
Top Speed [km/h]	66.5	66.8	64.5	65.9	65.3	65.3	62.0
Avg. Dist. to Rail [m]	6.7	1.7	1.7	1.1	1.8	3.2	1.7
Avg. Stride Freq. [Hz]	2.5	2.5	2.4	2.5	2.5	2.6	2.5
Avg. Stride Length [m]	5.7	7.3	7.3	7.1	7.0	6.9	6.6

RACING



Report Created: Sun 13 October 2024 15:46 GMT+10

[] Ranking at each section and finish

-:--- No data available at this section

NA No data available

Horse/Jockey Name	Gulf Of Lion
Final Rank	3
Fastest Section Time (Section)	0:10.96 (1200m)
Top Speed [km/h] (Section)	68.4 (1200m)
Race State	Finished

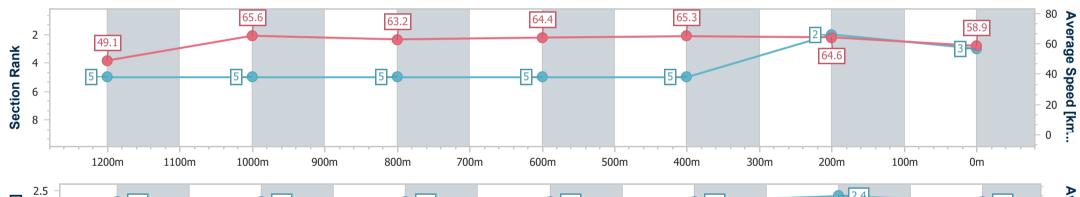
Race 6: Hygain OPEN Handicap - 1400m 13 October 2024 - 15:30

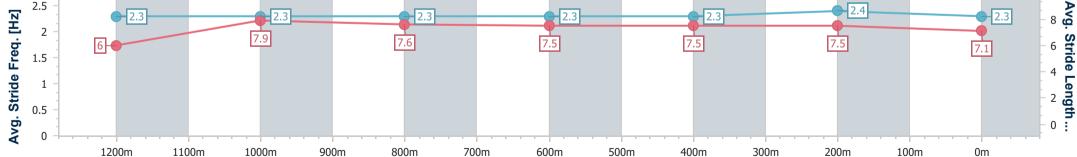


Track Rating: Good 4, Weather: Fine, Rail Position: +5.5m W/Post-1000m, +2.5m Remainder

Section	Overall	1200m	1000m	800m	600m	400m	200m
Section Times	1:22.96 [3] (0:14.67)	1:08.29 [5] (0:10.96)	0:57.33 [5] (0:11.36)	0:45.97 [5] (0:11.28)	0:34.69 [5] (0:11.21)	0:23.48 [5] (0:11.28)	0:12.20 [2] (0:12.20)
Average Speed [km/h]	49.1	65.6	63.2	64.4	65.3	64.6	58.9
Top Speed [km/h]	67.0	68.4	64.1	65.0	65.8	65.8	62.6
Avg. Dist. to Rail [m]	7.5	1.5	0.8	1.7	3.4	6.5	6.2
Avg. Stride Freq. [Hz]	2.3	2.3	2.3	2.3	2.3	2.4	2.3
Avg. Stride Length [m]	6.0	7.9	7.6	7.5	7.5	7.5	7.1

RACING





Report Created: Sun 13 October 2024 15:46 GMT+10

[] Ranking at each section and finish

-:--- No data available at this section

NA No data available



Page 5/11

	Horse/Jockey Name	Higher Love	
	Final Rank	4	
	Fastest Section Time (Section)	0:11.11 (1200m)	
	Top Speed [km/h] (Section)	66.6 (1200m)	
	Race State	Finished	

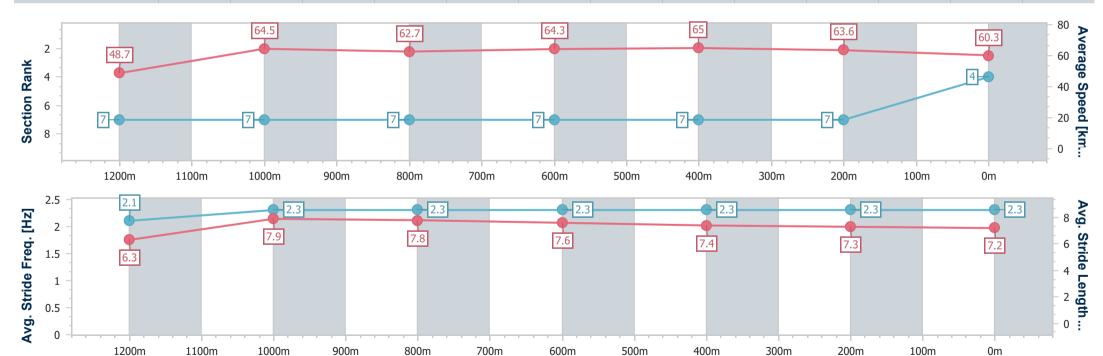
Race 6: Hygain OPEN Handicap - 1400m 13 October 2024 - 15:30



Track Rating: Good 4, Weather: Fine, Rail Position: +5.5m W/Post-1000m, +2.5m Remainder

Section	Overall	1200m	1000m	800m	600m	400m	200m
Section Times	1:23.09 [4] (0:14.80)	1:08.29 [7] (0:11.11)	0:57.18 [7] (0:11.38)	0:45.80 [7] (0:11.25)	0:34.55 [7] (0:11.21)	0:23.34 [7] (0:11.40)	0:11.94 [7] (0:11.94)
Average Speed [km/h]	48.7	64.5	62.7	64.3	65.0	63.6	60.3
Top Speed [km/h]	66.3	66.6	64.6	64.8	65.9	64.0	62.7
Avg. Dist. to Rail [m]	3.0	1.5	1.7	1.0	2.6	3.8	5.5
Avg. Stride Freq. [Hz]	2.1	2.3	2.3	2.3	2.3	2.3	2.3
Avg. Stride Length [m]	6.3	7.9	7.8	7.6	7.4	7.3	7.2

RACING



Report Created: Sun 13 October 2024 15:46 GMT+10

[] Ranking at each section and finish

-:--- No data available at this section

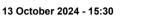
NA No data available



Page 6/11

Horse/Jockey Name	Fresh Prince
Final Rank	5
Fastest Section Time (Section)	0:11.17 (1200m)
Top Speed [km/h] (Section)	66.0 (Overall)
Race State	Finished

Race 6: Hygain OPEN Handicap - 1400m



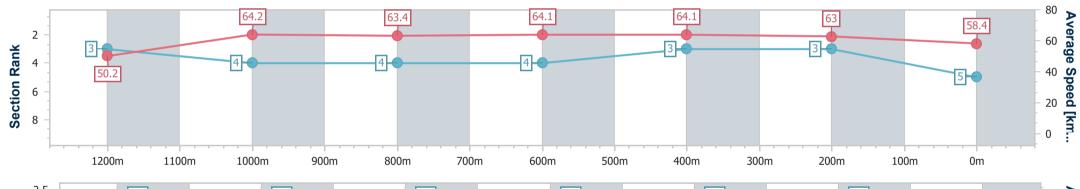
Page 7/11

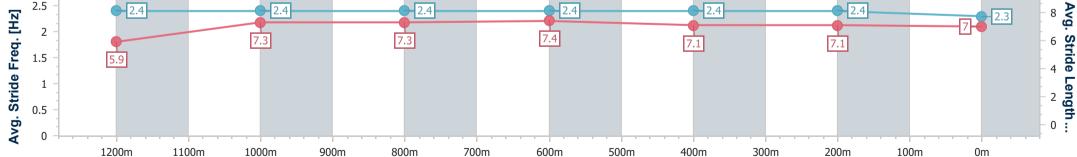
Track Rating: Good 4, Weather: Fine, Rail Position: +5.5m W/Post-1000m, +2.5m Remainder

data processed by

Section	Overall	1200m	1000m	800m	600m	400m	200m	
Section Times	1:23.22 [5] (0:14.35)	1:08.87 [3] (0:11.17)	0:57.70 [4] (0:11.25)	0:46.45 [4] (0:11.25)	0:35.20 [4] (0:11.37)	0:23.83 [3] (0:11.49)	0:12.34 [3] (0:12.34)	
Average Speed [km/h]	50.2	64.2	63.4	64.1	64.1	63.0	58.4	
Top Speed [km/h]	66.0	65.3	64.8	65.7	65.5	63.5	61.9	
Avg. Dist. to Rail [m]	4.5	1.7	1.9	0.8	2.2	3.5	3.9	
Avg. Stride Freq. [Hz]	2.4	2.4	2.4	2.4	2.4	2.4	2.3	
Avg. Stride Length [m]	5.9	7.3	7.3	7.4	7.1	7.1	7.0	

RACING





Report Created: Sun 13 October 2024 15:46 GMT+10

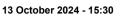
[] Ranking at each section and finish

-:--- No data available at this section

NA No data available

Horse/Jockey Name Wise Dragon	
Final Rank 6	
Fastest Section Time (Section) 0:11.13 (1200m)	
Top Speed [km/h] (Section) 66.5 (1200m)	
Race State Finished	

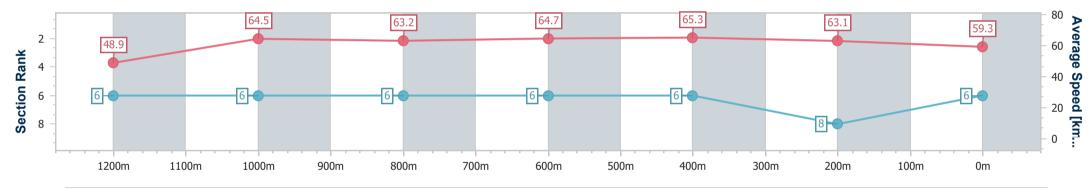
Race 6: Hygain OPEN Handicap - 1400m

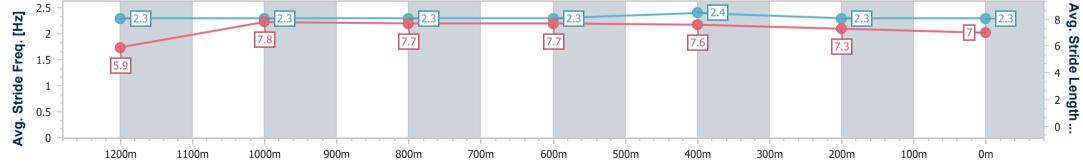


Track Rating: Good 4, Weather: Fine, Rail Position: +5.5m W/Post-1000m, +2.5m Remainder

Section	Overall	1200m	1000m	800m	600m	400m	200m	
Section Times	1:23.37 [6] (0:14.73)	1:08.64 [6] (0:11.13)	0:57.51 [6] (0:11.38)	0:46.13 [6] (0:11.25)	0:34.88 [6] (0:11.22)	0:23.66 [6] (0:11.52)	0:12.14 [8] (0:12.14)	
Average Speed [km/h]	48.9	64.5	63.2	64.7	65.3	63.1	59.3	
Top Speed [km/h]	65.5	66.5	64.6	65.7	66.2	64.4	62.3	
Avg. Dist. to Rail [m]	6.1	1.2	1.2	2.5	3.8	6.4	7.9	
Avg. Stride Freq. [Hz]	2.3	2.3	2.3	2.3	2.4	2.3	2.3	
Avg. Stride Length [m]	5.9	7.8	7.7	7.7	7.6	7.3	7.0	

RACING





Report Created: Sun 13 October 2024 15:46 GMT+10

[] Ranking at each section and finish

-:--- No data available at this section

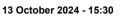
NA No data available



Page 8/11

Horse/Jockey Name	Principessa
Final Rank	7
Fastest Section Time (Section)	0:11.02 (1200m)
Top Speed [km/h] (Section)	66.0 (Overall)
Race State	Finished

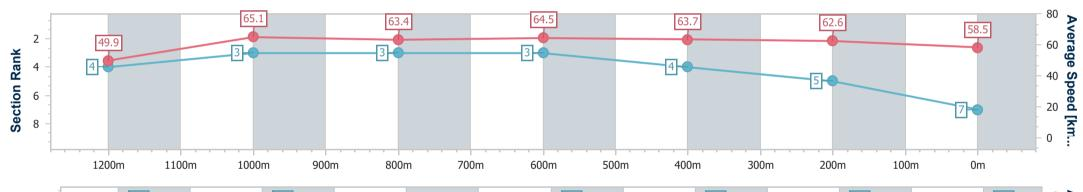
Race 6: Hygain OPEN Handicap - 1400m

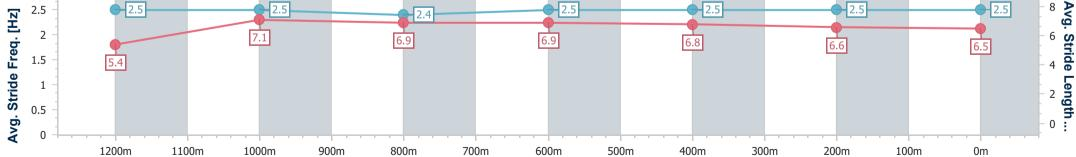


Track Rating: Good 4, Weather: Fine, Rail Position: +5.5m W/Post-1000m, +2.5m Remainder

Section	Overall	1200m	1000m	800m	600m	400m	200m
Section Times	1:23.43 [7] (0:14.43)	1:09.00 [4] (0:11.02)	0:57.98 [3] (0:11.30)	0:46.68 [3] (0:11.23)	0:35.45 [3] (0:11.48)	0:23.97 [4] (0:11.65)	0:12.32 [5] (0:12.32)
Average Speed [km/h]	49.9	65.1	63.4	64.5	63.7	62.6	58.5
Top Speed [km/h]	66.0	65.9	64.0	64.9	65.1	63.4	61.1
Avg. Dist. to Rail [m]	5.5	1.2	1.3	1.1	3.5	6.3	6.8
Avg. Stride Freq. [Hz]	2.5	2.5	2.4	2.5	2.5	2.5	2.5
Avg. Stride Length [m]	5.4	7.1	6.9	6.9	6.8	6.6	6.5

RACING





Report Created: Sun 13 October 2024 15:46 GMT+10

[] Ranking at each section and finish

-:--- No data available at this section

NA No data available



Page 9/11

Horse/Jockey Name	Call Me Mo
Final Rank	8
Fastest Section Time (Section)	0:10.77 (1200m)
Top Speed [km/h] (Section)	68.4 (1200m)
Race State	Finished

Race 6: Hygain OPEN Handicap - 1400m 13 October 2024 - 15:30



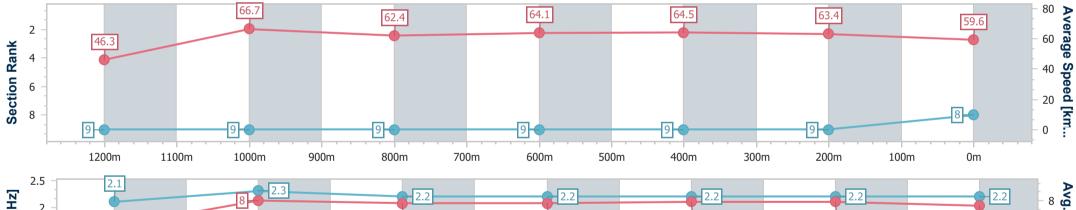
Page 10/11

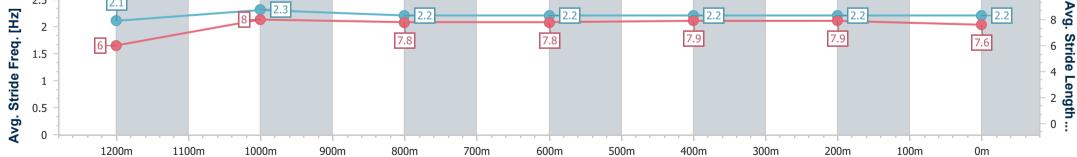
Track Rating: Good 4, Weather: Fine, Rail Position: +5.5m W/Post-1000m, +2.5m Remainder

data processed by

Section	Overall	1200m	1000m	800m	600m	400m	200m
Section Times	1:23.66 [8] (0:15.50)	1:08.16 [9] (0:10.77)	0:57.39 [9] (0:11.35)	0:46.04 [9] (0:11.22)	0:34.82 [9] (0:11.30)	0:23.52 [9] (0:11.42)	0:12.10 [9] (0:12.10)
Average Speed [km/h]	46.3	66.7	62.4	64.1	64.5	63.4	59.6
Top Speed [km/h]	67.4	68.4	63.4	64.6	65.1	64.4	62.5
Avg. Dist. to Rail [m]	3.5	2.6	3.3	0.7	2.4	4.5	6.6
Avg. Stride Freq. [Hz]	2.1	2.3	2.2	2.2	2.2	2.2	2.2
Avg. Stride Length [m]	6.0	8.0	7.8	7.8	7.9	7.9	7.6

RACING





Report Created: Sun 13 October 2024 15:46 GMT+10

[] Ranking at each section and finish

-:--- No data available at this section

NA No data available

Horse/Jockey Name	To Love Somebody
Final Rank	9
Fastest Section Time (Section)	0:10.93 (1200m)
Top Speed [km/h] (Section)	67.2 (1200m)
Race State	Finished

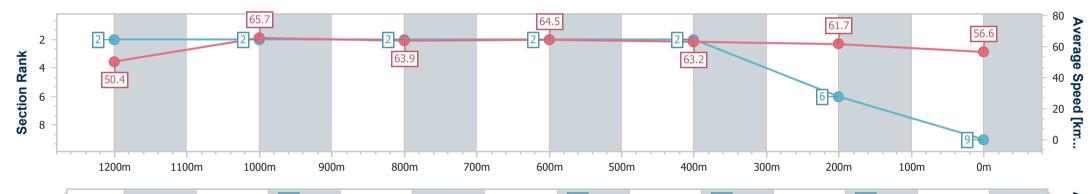
Race 6: Hygain OPEN Handicap - 1400m

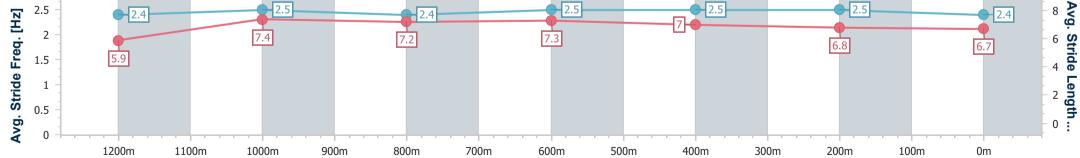


Track Rating: Good 4, Weather: Fine, Rail Position: +5.5m W/Post-1000m, +2.5m Remainder

Section	Overall	1200m	1000m	800m	600m	400m	200m			
Section Times	1:23.84 [9] (0:14.28)	1:09.56 [2] (0:10.93)	0:58.63 [2] (0:11.26)	0:47.37 [2] (0:11.34)	0:36.03 [2] (0:11.57)	0:24.46 [2] (0:11.76)	0:12.70 [6] (0:12.70)			
Average Speed [km/h]	50.4	65.7	63.9	64.5	63.2	61.7	56.6			
Top Speed [km/h]	66.7	67.2	64.7	65.6	65.5	62.9	61.4			
Avg. Dist. to Rail [m]	8.2	1.6	1.4	3.2	3.6	4.3	5.0			
Avg. Stride Freq. [Hz]	2.4	2.5	2.4	2.5	2.5	2.5	2.4			
Avg. Stride Length [m]	5.9	7.4	7.2	7.3	7.0	6.8	6.7			

RACING





Report Created: Sun 13 October 2024 15:46 GMT+10

[] Ranking at each section and finish

-:--- No data available at this section

NA No data available



Page 11/11