

Race 7: Place Ascot BM90 Handicap - 1200m

19 October 2024 - 15:24



Track Rating: Good 4, Weather: Fine, Rail Position: +6m Entire

Sectio Field		s				Overall 1:09.63 (0:13.36)	1000m 0:56.27 (0:11.13)	800m 0:45.14 (0:11.34)	600m 0:33.80 (0:10.87)	400m 0:22.93 (0:10.95)	200m 0:11.98 (0:11.98)		Last 600m 0:33.80	
Rank	TAI	B Horse/Jockey	Barrier	Top Speed [km/h]	Fastest Section							Margin		Distance Travelled [m]
1	1	BUBBA'S BAY	5	67.6	0:10.87	1:09.63 [1]	0:56.27 [1]	0:45.14 [1]	0:33.80 [1]	0:22.93 [1]	0:11.98 [1]	1:09.63	0:33.80	
		Cody Collis		600m	600m	(0:13.36)	(0:11.13)	(0:11.34)	(0:10.87)	(0:10.95)	(0:11.98)			
2	3	MANHOOD	2	67.9	0:10.95	1:09.94 [2]	0:56.39 [2]	0:45.28 [2]	0:33.96 [2]	0:22.93 [2]	0:11.98 [2]	1.81L	0:33.96	+1
		Jag Guthmann-Chester		400m	400m	(0:13.55)	(0:11.11)	(0:11.32)	(0:11.03)	(0:10.95)	(0:11.98)			
3	7	EXOTIQUE MISS	3	67.5	0:10.86	1:10.00 [3]	0:56.10 [4]	0:44.92 [5]	0:33.52 [6]	0:22.66 [5]	0:11.77 [5]	2.16L	0:33.52	-5
		Tahlia Fenlon		400m	600m	(0:13.90)	(0:11.18)	(0:11.40)	(0:10.86)	(0:10.89)	(0:11.77)			
4	6	ART BY CONCORDE	4	68.0	0:10.91	1:10.09 [4]	0:56.07 [5]	0:45.16 [4]	0:33.93 [4]	0:22.99 [3]	0:11.93 [3]	2.73L	0:33.93	-1
		Kyle Wilson-Taylor		1000m	1000m	(0:14.02)	(0:10.91)	(0:11.23)	(0:10.94)	(0:11.06)	(0:11.93)			
5	4	OVIDIUS	1	66.7	0:10.97	1:10.26 [5]	0:56.68 [3]	0:45.36 [3]	0:34.11 [3]	0:23.14 [4]	0:12.06 [4]	3.73L	0:34.11	-1
		Emily Lang		400m	600m	(0:13.58)	(0:11.32)	(0:11.25)	(0:10.97)	(0:11.08)	(0:12.06)			
6	2	EKATERINA	6	67.6	0:10.90	1:10.58 [6]	0:56.35 [6]	0:45.30 [6]	0:34.11 [5]	0:23.21 [6]	0:12.29 [6]	5.6L	0:34.11	-1
		Martin Harley		1000m	600m	(0:14.23)	(0:11.05)	(0:11.19)	(0:10.90)	(0:10.92)	(0:12.29)			

Scratched: Cigar Flick (#8), Ned's Gully (#5)

Report Created: Sat 19 October 2024 15:39 GMT+1 (Note: Timing is based on position data)

- [] Ranking at each section and finish
- -:--- No data available at this section

NA No data available

SCN Saddle cloth number DNF Did not finish

NF Did not finisi

DNT Did not track



Page 1/7

Horse/Jockey Name	Bubba's Bay
Final Rank	1
Fastest Section Time (Section)	0:10.87 (600m)
Top Speed [km/h] (Section)	67.6 (600m)
Race State	Finished



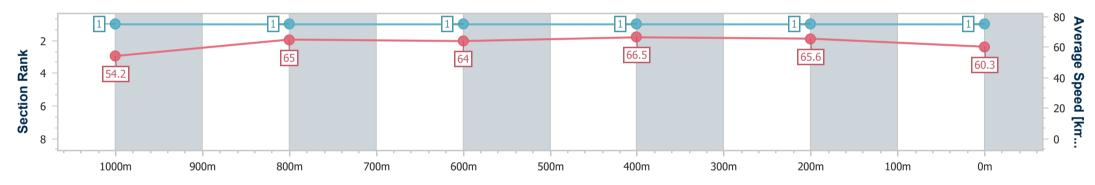
Race 7: Place Ascot BM90 Handicap - 1200m 19 October 2024 - 15:24

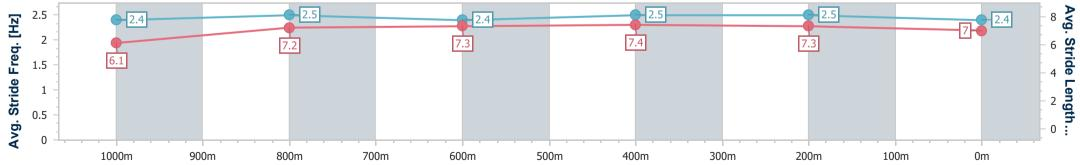


Track Rating: Good 4, Weather: Fine, Rail Position: +6m Entire

Section	Overall	1000m	800m	600m	400m	200m				
Section Times	1:09.63 [1] (0:13.36)	0:56.27 [1] (0:11.13)	0:45.14 [1] (0:11.34)	0:33.80 [1] (0:10.87)	0:22.93 [1] (0:10.95)	0:11.98 [1] (0:11.98)				
Average Speed [km/h]	54.2	65.0	64.0	66.5	65.6	60.3				
Top Speed [km/h]	66.6	67.0	65.4	67.6	66.5	64.8				
Avg. Dist. to Rail [m]	2.4	1.5	1.5	1.5	1.9	0.6				
Avg. Stride Freq. [Hz]	2.4	2.5	2.4	2.5	2.5	2.4		·		
Avg. Stride Length [m]	6.1	7.2	7.3	7.4	7.3	7.0				

TAB





Report Created: Sat 19 October 2024 15:39 GMT+10

11 Ranking at each section and finish

No data available at this section -0----

No data available NA



Page 2/7

'	

E

Т

Horse/Jockey Name	Manhood
Final Rank	2
Fastest Section Time (Section)	0:10.95 (400m)
Гор Speed [km/h] (Section)	67.9 (400m)
Race State	Finished

Eagle Farm QLD Professional

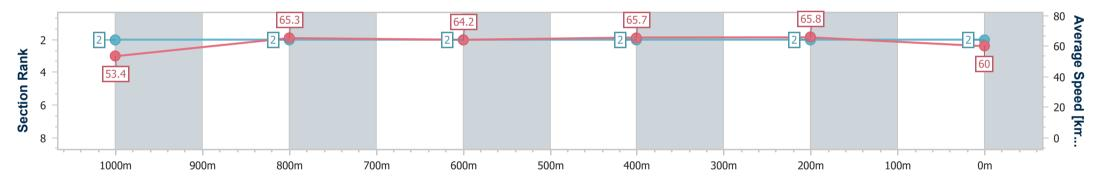
Race 7: Place Ascot BM90 Handicap - 1200m 19 October 2024 - 15:24

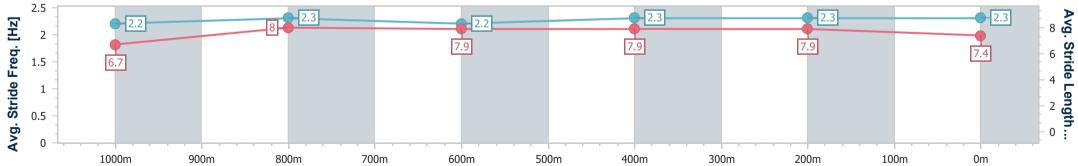


Track Rating: Good 4, Weather: Fine, Rail Position: +6m Entire

Section	Overall	1000m	800m	600m	400m	200m			
Section Times	1:09.94 [2] (0:13.55)	0:56.39 [2] (0:11.11)	0:45.28 [2] (0:11.32)	0:33.96 [2] (0:11.03)	0:22.93 [2] (0:10.95)	0:11.98 [2] (0:11.98)			
Average Speed [km/h]	53.4	65.3	64.2	65.7	65.8	60.0			
Top Speed [km/h]	67.6	66.7	64.9	67.6	67.9	64.3			
Avg. Dist. to Rail [m]	1.6	2.2	1.8	1.4	2.3	2.4			
Avg. Stride Freq. [Hz]	2.2	2.3	2.2	2.3	2.3	2.3			
Avg. Stride Length [m]	6.7	8.0	7.9	7.9	7.9	7.4			

TAB





Report Created: Sat 19 October 2024 15:39 GMT+10

[] Ranking at each section and finish

-:--- No data available at this section

NA No data available



Page 3/7

'	

Horse/Jockey Name	Exotique Miss
Final Rank	3
Fastest Section Time (Section)	0:10.86 (600m)
Top Speed [km/h] (Section)	67.5 (400m)
Race State	Finished

Eagle Farm QLD Professional

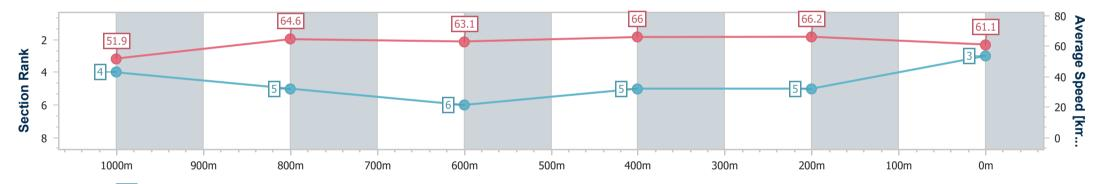
Race 7: Place Ascot BM90 Handicap - 1200m 19 October 2024 - 15:24

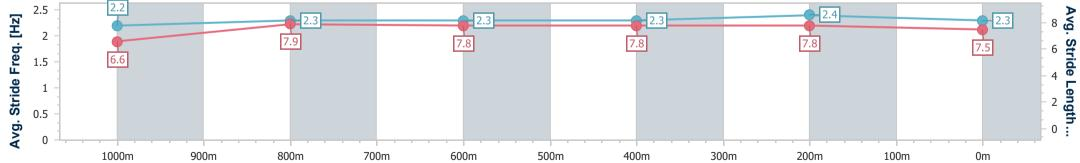


Track Rating: Good 4, Weather: Fine, Rail Position: +6m Entire

Section	Overall	1000m	800m	600m	400m	200m				
Section Times	1:10.00 [3] (0:13.90)	0:56.10 [4] (0:11.18)	0:44.92 [5] (0:11.40)	0:33.52 [6] (0:10.86)	0:22.66 [5] (0:10.89)	0:11.77 [5] (0:11.77)				
Average Speed [km/h]	51.9	64.6	63.1	66.0	66.2	61.1				
Top Speed [km/h]	66.6	66.2	64.7	67.1	67.5	63.9				
Avg. Dist. to Rail [m]	1.3	0.7	0.3	0.8	0.2	0.6				
Avg. Stride Freq. [Hz]	2.2	2.3	2.3	2.3	2.4	2.3				
Avg. Stride Length [m]	6.6	7.9	7.8	7.8	7.8	7.5				

TAB





Report Created: Sat 19 October 2024 15:39 GMT+10

11 Ranking at each section and finish

No data available at this section -0----

No data available NA



Page 4/7

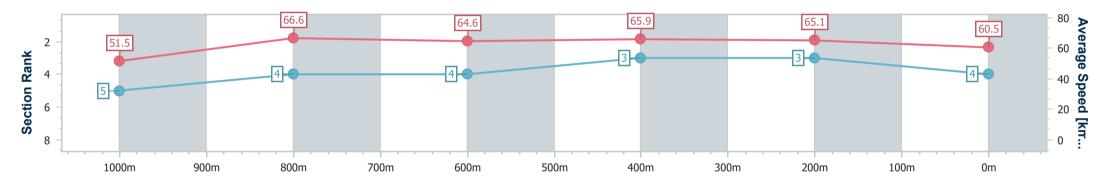
Horse/Jockey Name	Art By Concorde	
Final Rank	4	
Fastest Section Time (Section)	0:10.91 (1000m)	TAB
Top Speed [km/h] (Section)	68.0 (1000m)	
Race State	Finished	

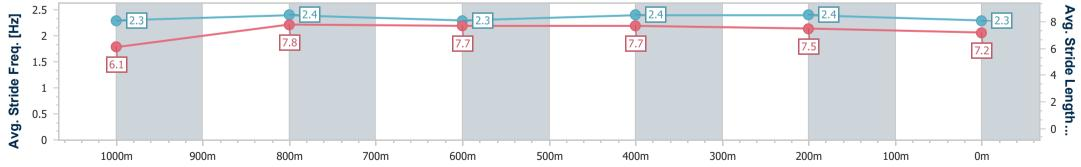
Race 7: Place Ascot BM90 Handicap - 1200m 19 October 2024 - 15:24



Track Rating: Good 4, Weather: Fine, Rail Position: +6m Entire

Section	Overall	1000m	800m	600m	400m	200m				
Section Times	1:10.09 [4] (0:14.02)	0:56.07 [5] (0:10.91)	0:45.16 [4] (0:11.23)	0:33.93 [4] (0:10.94)	0:22.99 [3] (0:11.06)	0:11.93 [3] (0:11.93)				
Average Speed [km/h]	51.5	66.6	64.6	65.9	65.1	60.5				
Top Speed [km/h]	67.6	68.0	65.9	67.2	67.1	63.4				
Avg. Dist. to Rail [m]	3.3	1.8	0.9	0.7	2.7	4.1				
Avg. Stride Freq. [Hz]	2.3	2.4	2.3	2.4	2.4	2.3				
Avg. Stride Length [m]	6.1	7.8	7.7	7.7	7.5	7.2				





Report Created: Sat 19 October 2024 15:39 GMT+10

[] Ranking at each section and finish

-:--- No data available at this section

NA No data available



Page 5/7

Horse/Jockey Name	Ovidius
Final Rank	5
Fastest Section Time (Section)	0:10.97 (600m)
Top Speed [km/h] (Section)	66.7 (400m)
Race State	Finished

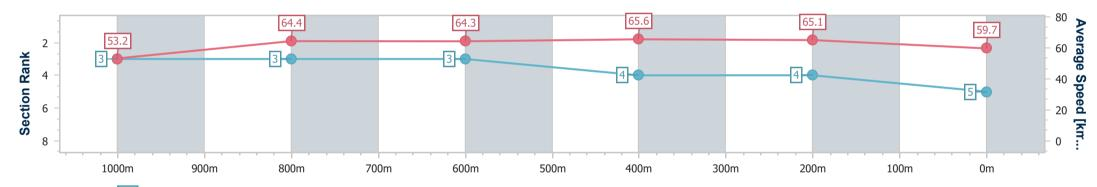
Race 7: Place Ascot BM90 Handicap - 1200m 19 October 2024 - 15:24

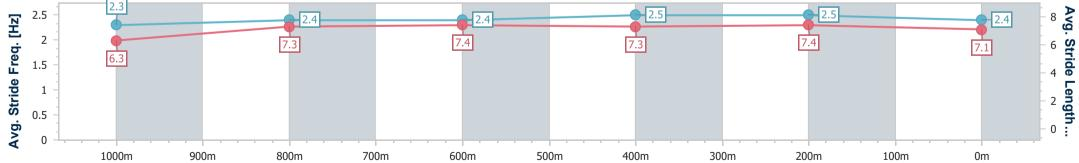


Track Rating: Good 4, Weather: Fine, Rail Position: +6m Entire

Section	Overall	1000m	800m	600m	400m	200m			
Section Times	1:10.26 [5] (0:13.58)	0:56.68 [3] (0:11.32)	0:45.36 [3] (0:11.25)	0:34.11 [3] (0:10.97)	0:23.14 [4] (0:11.08)	0:12.06 [4] (0:12.06)			
Average Speed [km/h]	53.2	64.4	64.3	65.6	65.1	59.7			
Top Speed [km/h]	64.5	65.3	65.2	66.3	66.7	63.5			
Avg. Dist. to Rail [m]	1.7	2.7	1.3	0.4	1.8	2.5			
Avg. Stride Freq. [Hz]	2.3	2.4	2.4	2.5	2.5	2.4			
Avg. Stride Length [m]	6.3	7.3	7.4	7.3	7.4	7.1			

TAB





Report Created: Sat 19 October 2024 15:39 GMT+10

[] Ranking at each section and finish

-:--- No data available at this section

NA No data available



Page 6/7

Horse/Jockey Name	Ekaterina
Final Rank	6
Fastest Section Time (Section)	0:10.90 (600m)
Top Speed [km/h] (Section)	67.6 (1000m)
Race State	Finished

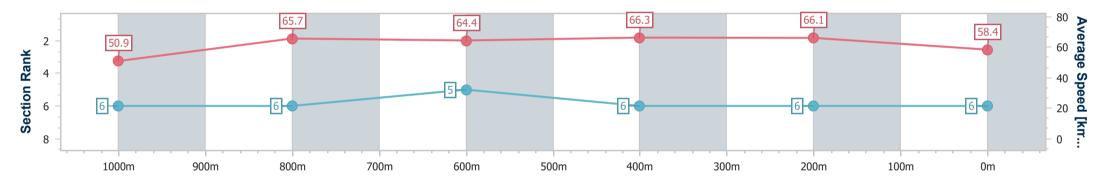
Race 7: Place Ascot BM90 Handicap - 1200m 19 October 2024 - 15:24

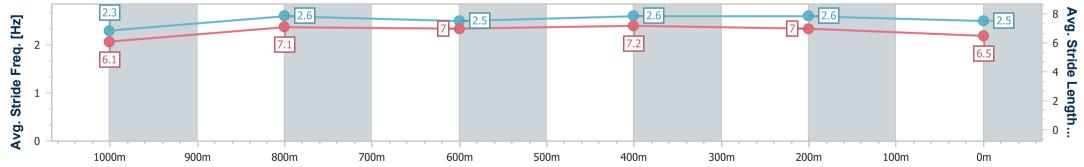


Track Rating: Good 4, Weather: Fine, Rail Position: +6m Entire

Section	Overall	1000m	800m	600m	400m	200m				
Section Times	1:10.58 [6] (0:14.23)	0:56.35 [6] (0:11.05)	0:45.30 [6] (0:11.19)	0:34.11 [5] (0:10.90)	0:23.21 [6] (0:10.92)	0:12.29 [6] (0:12.29)				
Average Speed [km/h]	50.9	65.7	64.4	66.3	66.1	58.4				
Top Speed [km/h]	66.9	67.6	65.5	67.4	67.1	63.5				
Avg. Dist. to Rail [m]	3.7	2.1	0.8	0.7	4.3	4.5				
Avg. Stride Freq. [Hz]	2.3	2.6	2.5	2.6	2.6	2.5				
Avg. Stride Length [m]	6.1	7.1	7.0	7.2	7.0	6.5				

TAB





Report Created: Sat 19 October 2024 15:39 GMT+10

[] Ranking at each section and finish

-:--- No data available at this section

NA No data available



Page 7/7