

Toowoomba QLD Professional

Race 1: Tilly's Earthmoving Spare Parts Class 1 Handicap - 1200m

19 October 2024 - 17:06



Track Rating: Good 4, Weather: Fine, Rail Position: +4m Entire

Section Field		5				Overall 1:12.53 (0:13.69)	1000m 0:58.84 (0:10.93)	800m 0:47.91 (0:11.55)	600m 0:36.36 (0:11.89)	400m 0:24.47 (0:11.89)	200m 0:12.58 (0:12.58)		Last 600m 0:36.36	
Rank	TAB	Horse/Jockey	Barrier	Top Speed [km/h]	Fastest Section							Margin		Distance Travelled [m]
1	5	PUREZZA	9	69.1	0:10.93	1:12.53 [1]	0:58.84 [1]	0:47.91 [1]	0:36.36 [1]	0:24.47 [1]	0:12.58 [1]	1:12.53	0:36.36	
		Les Tilley		1000m	1000m	(0:13.69)	(0:10.93)	(0:11.55)	(0:11.89)	(0:11.89)	(0:12.58)			
2	2	2 SUPER QUICK	2	68.0	0:11.10	1:12.80 [2]	0:58.59 [5]	0:47.49 [5]	0:36.03 [5]	0:24.39 [5]	0:12.27 [2]	1.5L	0:36.03	-1
	Melea Castle		1000m	1000m	(0:14.21)	(0:11.10)	(0:11.46)	(0:11.64)	(0:12.12)	(0:12.27)				
3	1	1 GRAND METEOR	4	68.6	0:10.85	1:12.96 [3]	0:59.05 [3]	0:48.20 [2]	0:36.76 [2]	0:24.70 [2]	0:12.40 [3]	2.3L	0:36.76	+0
		Chelsea Baker		1000m	1000m	(0:13.91)	(0:10.85)	(0:11.44)	(0:12.06)	(0:12.30)	(0:12.40)			
4	12	ROMANTIC THOUGHTS	8	67.7	0:11.24	1:13.46 [4]	0:58.75 [10]	0:47.45 [10]	0:36.21 [10]	0:24.50 [10]	0:12.45 [7]	5.1L	0:36.21	+7
		Luke Tarrant		1000m	800m	(0:14.71)	(0:11.30)	(0:11.24)	(0:11.71)	(0:12.05)	(0:12.45)			
5	11	BOOM BOOM BELLA	7	67.0	0:10.91	1:13.56 [5]	0:59.00 [9]	0:48.09 [7]	0:36.69 [7]	0:24.89 [6]	0:12.66 [6]	5.6L	0:36.69	+6
		Nozi Tomizawa		1000m	1000m	(0:14.56)	(0:10.91)	(0:11.40)	(0:11.80)	(0:12.23)	(0:12.66)			
6	4	GAZZA'S DIAMOND	6	67.9	0:10.90	1:13.77 [6]	0:59.67 [4]	0:48.77 [4]	0:37.40 [4]	0:25.42 [4]	0:12.93 [5]	6.9L	0:37.40	+8
		Rob Thorburn		1000m	1000m	(0:14.10)	(0:10.90)	(0:11.37)	(0:11.98)	(0:12.49)	(0:12.93)			
7	17	MY MOSES	3	67.2	0:11.12	1:13.85 [7]	0:59.59 [6]	0:48.47 [6]	0:37.06 [6]	0:25.17 [7]	0:12.79 [8]	7.3L	0:37.06	+7
		Noriyuki Nishio		Overall	1000m	(0:14.26)	(0:11.12)	(0:11.41)	(0:11.89)	(0:12.38)	(0:12.79)			
8	10	LA MANO	5	68.8	0:10.91	1:14.12 [8]	1:00.27 [2]	0:49.36 [2]	0:37.91 [3]	0:25.80 [3]	0:13.34 [4]	8.8L	0:37.91	+8
		Shania Willis		1000m	1000m	(0:13.85)	(0:10.91)	(0:11.45)	(0:12.11)	(0:12.46)	(0:13.34)			
9	6	SIR BEVERIDGE	10	66.0	0:11.16	1:14.22 [9]	0:59.80 [7]	0:48.64 [8]	0:37.27 [8]	0:25.28 [9]	0:12.76 [10]	9.3L	0:37.27	+12
		Kenji Yoshida		1000m	1000m	(0:14.42)	(0:11.16)	(0:11.37)	(0:11.99)	(0:12.52)	(0:12.76)			
10	16	TORRENTIAL	1	66.2	0:11.19	1:14.61 [10]	1:00.09 [8]	0:48.90 [9]	0:37.61 [9]	0:25.67 [8]	0:13.33 [9]	11.6L	0:37.61	+2
		Georgina Cartwright		Overall	1000m	(0:14.52)	(0:11.19)	(0:11.29)	(0:11.94)	(0:12.34)	(0:13.33)			

Scratched: All Win (#7), Savvy Bee (#8), Chisum (#3), Unleash (#9), Good'n'lucky (#13), Little Vain (#14), Duchess Bree (#15)

Report Created: Sat 19 October 2024 17:25 GMT+1 (Note: Timing is based on position data)

[] Ranking at each section and finish .:-..- No data available at this section

NA No data available

SCN Saddle cloth number
DNF Did not finish

DNT Did not track



Page 1/11



Horse/Jockey Name Purezza Final Rank 1 Fastest Section Time (Section) 0:10.93 (1000m) Top Speed [km/h] (Section) 69.1 (1000m) Race State Finished



Toowoomba QLD Professional

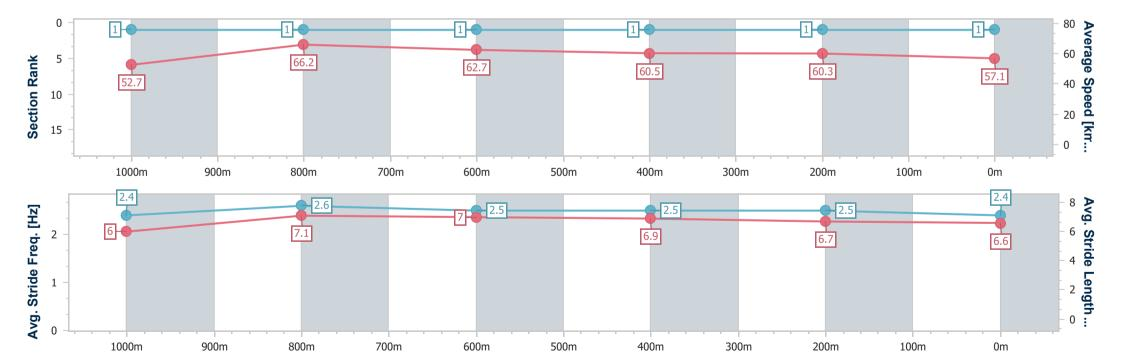
Race 1: Tilly's Earthmoving Spare Parts Class 1 Handicap - 1200m



19 October 2024 - 17:06

Track Rating: Good 4, Weather: Fine, Rail Position: +4m Entire

Section	Overall	1000m	800m	600m	400m	200m
Section Times	1:12.53 [1] (0:13.69)	0:58.84 [1] (0:10.93)	0:47.91 [1] (0:11.55)	0:36.36 [1] (0:11.89)	0:24.47 [1] (0:11.89)	0:12.58 [1] (0:12.58)
Average Speed [km/h]	52.7	66.2	62.7	60.5	60.3	57.1
Top Speed [km/h]	68.8	69.1	63.5	62.5	60.8	59.6
Avg. Dist. to Rail [m]	7.6	2.3	1.5	0.3	2.1	2.3
Avg. Stride Freq. [Hz]	2.4	2.6	2.5	2.5	2.5	2.4
Avg. Stride Length [m]	6.0	7.1	7.0	6.9	6.7	6.6



Report Created: Sat 19 October 2024 17:25 GMT+10

[] Ranking at each section and finish

-:--- No data available at this section

NA No data available



Page 2/11



Horse/Jockey Name Super Quick Final Rank 2 Fastest Section Time (Section) Top Speed [km/h] (Section) 68.0 (1000m) Race State Finished



Toowoomba QLD Professional

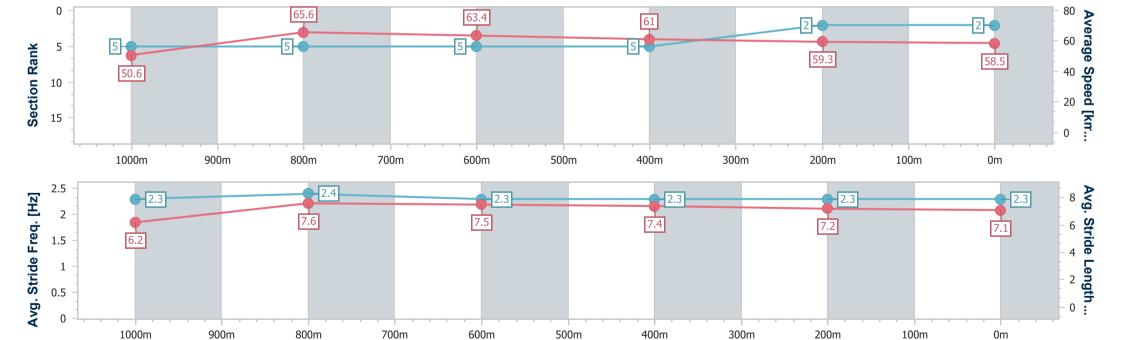
Race 1: Tilly's Earthmoving Spare Parts Class 1 Handicap - 1200m



19 October 2024 - 17:06

Track Rating: Good 4, Weather: Fine, Rail Position: +4m Entire

Section	Overall	1000m	800m	600m	400m	200m
Section Times	1:12.80 [2] (0:14.21)	0:58.59 [5] (0:11.10)	0:47.49 [5] (0:11.46)	0:36.03 [5] (0:11.64)	0:24.39 [5] (0:12.12)	0:12.27 [2] (0:12.27)
Average Speed [km/h]	50.6	65.6	63.4	61.0	59.3	58.5
Top Speed [km/h]	68.0	68.0	64.7	62.6	60.1	59.9
Avg. Dist. to Rail [m]	3.4	3.3	1.1	1.9	1.4	0.5
Avg. Stride Freq. [Hz]	2.3	2.4	2.3	2.3	2.3	2.3
Avg. Stride Length [m]	6.2	7.6	7.5	7.4	7.2	7.1



Report Created: Sat 19 October 2024 17:25 GMT+10

[] Ranking at each section and finish

-:--- No data available at this section

NA No data available





Horse/Jockey Name Grand Meteor Final Rank 3 Fastest Section Time (Section) Top Speed [km/h] (Section) Race State Grand Meteor 0:10.85 (1000m) 68.6 (1000m) Finished



Toowoomba QLD Professional

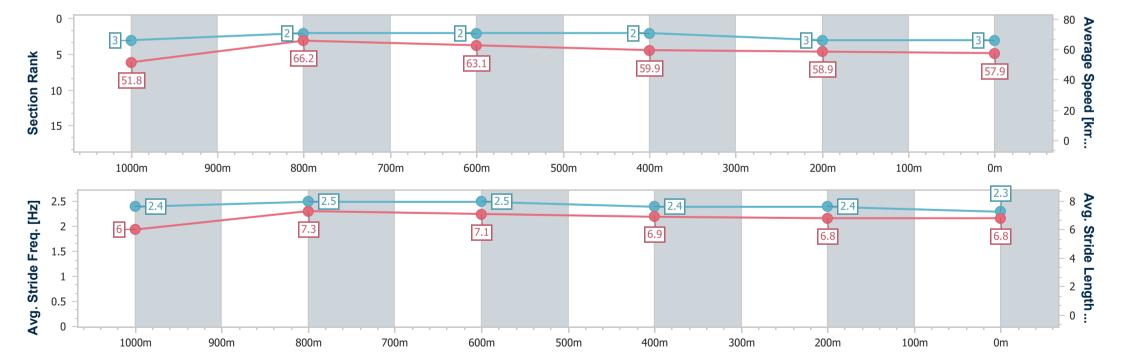
Race 1: Tilly's Earthmoving Spare Parts Class 1 Handicap - 1200m



19 October 2024 - 17:06

Track Rating: Good 4, Weather: Fine, Rail Position: +4m Entire

Section	Overall	1000m	800m	600m	400m	200m				
Section Times	1:12.96 [3] (0:13.91)	0:59.05 [3] (0:10.85)	0:48.20 [2] (0:11.44)	0:36.76 [2] (0:12.06)	0:24.70 [2] (0:12.30)	0:12.40 [3] (0:12.40)				
Average Speed [km/h]	51.8	66.2	63.1	59.9	58.9	57.9				
Top Speed [km/h]	67.9	68.6	64.6	62.7	59.7	59.1				
Avg. Dist. to Rail [m]	2.7	0.8	0.6	1.0	1.9	0.4				
Avg. Stride Freq. [Hz]	2.4	2.5	2.5	2.4	2.4	2.3				
Avg. Stride Length [m]	6.0	7.3	7.1	6.9	6.8	6.8				



Report Created: Sat 19 October 2024 17:25 GMT+10

[] Ranking at each section and finish

-:--- No data available at this section

NA No data available



Page 4/11



Horse/Jockey Name	Romantic Thoughts
Final Rank	4
Fastest Section Time (Section)	0:11.24 (800m)
Top Speed [km/h] (Section)	67.7 (1000m)
Race State	Finished



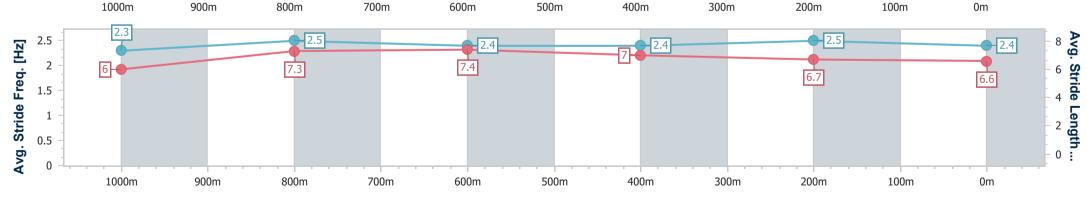
Toowoomba QLD Professional

Race 1: Tilly's Earthmoving Spare Parts Class 1 Handicap - 1200m



19 October 2024 - 17:06

Track Rating: Good 4, Weather: Fine, Rail Position: +4m Entire



Report Created: Sat 19 October 2024 17:25 GMT+10

[] Ranking at each section and finish

-:--- No data available at this section

NA No data available





Horse/Jockey Name Final Rank 5 Fastest Section Time (Section) Top Speed [km/h] (Section) Race State Boom Boom Bella 5 0:10.91 (1000m) Finished



Toowoomba QLD Professional

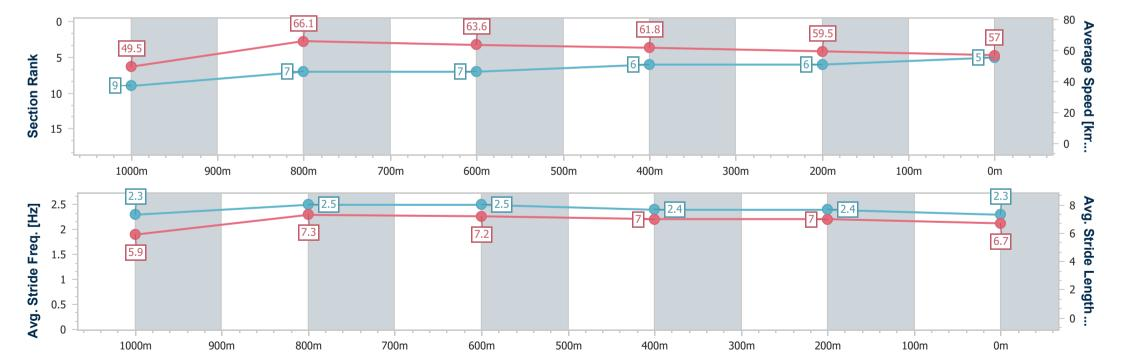
Race 1: Tilly's Earthmoving Spare Parts Class 1 Handicap - 1200m



19 October 2024 - 17:06

Track Rating: Good 4, Weather: Fine, Rail Position: +4m Entire

	Section	Overall	1000m	800m	600m	400m	200m		
	Section Times	1:13.56 [5] (0:14.56)	0:59.00 [9] (0:10.91)	0:48.09 [7] (0:11.40)	0:36.69 [7] (0:11.80)	0:24.89 [6] (0:12.23)	0:12.66 [6] (0:12.66)		
1	Average Speed [km/h]	49.5	66.1	63.6	61.8	59.5	57.0		
	Top Speed [km/h]	66.7	67.0	65.2	62.9	62.0	58.8		
	Avg. Dist. to Rail [m]	3.3	0.5	2.4	2.3	3.3	3.1		
	Avg. Stride Freq. [Hz]	2.3	2.5	2.5	2.4	2.4	2.3		
A	vg. Stride Length [m]	5.9	7.3	7.2	7.0	7.0	6.7		



Report Created: Sat 19 October 2024 17:25 GMT+10

[] Ranking at each section and finish

-:--- No data available at this section

NA No data available



Page 6/11



Horse/Jockey Name Gazza's Diamond Final Rank 6 Fastest Section Time (Section) Top Speed [km/h] (Section) 67.9 (1000m) Race State Finished



Toowoomba QLD Professional

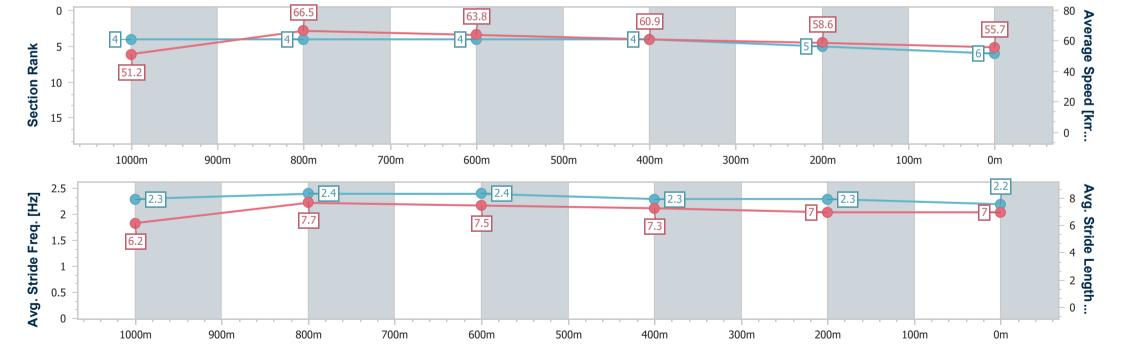
Race 1: Tilly's Earthmoving Spare Parts Class 1 Handicap - 1200m



19 October 2024 - 17:06

Track Rating: Good 4, Weather: Fine, Rail Position: +4m Entire

Section	Overall	1000m	800m	600m	400m	200m
Section Times	1:13.77 [6] (0:14.10)	0:59.67 [4] (0:10.90)	0:48.77 [4] (0:11.37)	0:37.40 [4] (0:11.98)	0:25.42 [4] (0:12.49)	0:12.93 [5] (0:12.93)
Average Speed [km/h]	51.2	66.5	63.8	60.9	58.6	55.7
Top Speed [km/h]	66.3	67.9	65.8	63.1	59.9	57.1
Avg. Dist. to Rail [m]	5.5	2.3	1.6	2.3	4.4	2.5
Avg. Stride Freq. [Hz]	2.3	2.4	2.4	2.3	2.3	2.2
Avg. Stride Length [m]	6.2	7.7	7.5	7.3	7.0	7.0



Report Created: Sat 19 October 2024 17:25 GMT+10

[] Ranking at each section and finish

-:--- No data available at this section

NA No data available



Page 7/11



Horse/Jockey Name My Moses Final Rank 7 Fastest Section Time (Section) 0:11.12 (1000m) Top Speed [km/h] (Section) 67.2 (Overall) Race State Finished



Toowoomba QLD Professional

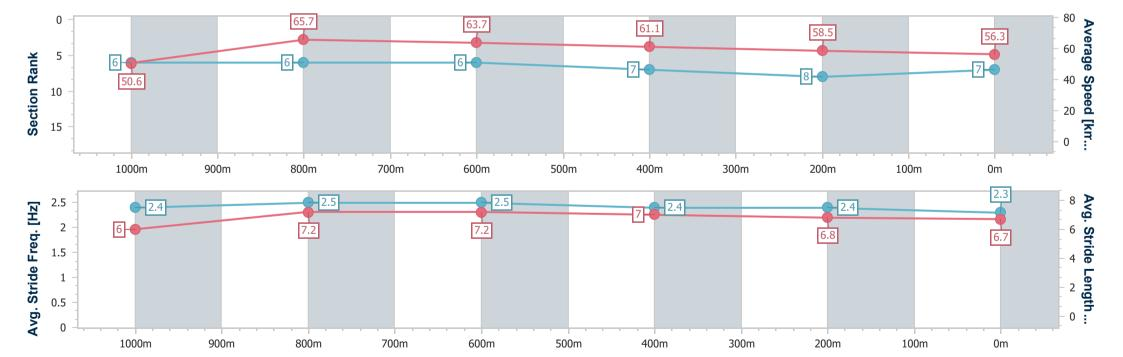
Race 1: Tilly's Earthmoving Spare Parts Class 1 Handicap - 1200m



19 October 2024 - 17:06

Track Rating: Good 4, Weather: Fine, Rail Position: +4m Entire

Section	Overall	1000m	800m	600m	400m	200m
Section Times	1:13.85 [7] (0:14.26)	0:59.59 [6] (0:11.12)	0:48.47 [6] (0:11.41)	0:37.06 [6] (0:11.89)	0:25.17 [7] (0:12.38)	0:12.79 [8] (0:12.79)
Average Speed [km/h]	50.6	65.7	63.7	61.1	58.5	56.3
Top Speed [km/h]	67.2	66.3	66.2	62.9	59.5	58.5
Avg. Dist. to Rail [m]	6.4	4.5	2.8	1.5	2.4	0.4
Avg. Stride Freq. [Hz]	2.4	2.5	2.5	2.4	2.4	2.3
Avg. Stride Length [m]	6.0	7.2	7.2	7.0	6.8	6.7



Report Created: Sat 19 October 2024 17:25 GMT+10

[] Ranking at each section and finish

-:--- No data available at this section

NA No data available





Horse/Jockey Name La Mano Final Rank 8 Fastest Section Time (Section) 0:10.91 (1000m) Top Speed [km/h] (Section) 68.8 (1000m) Race State Finished



Toowoomba QLD Professional

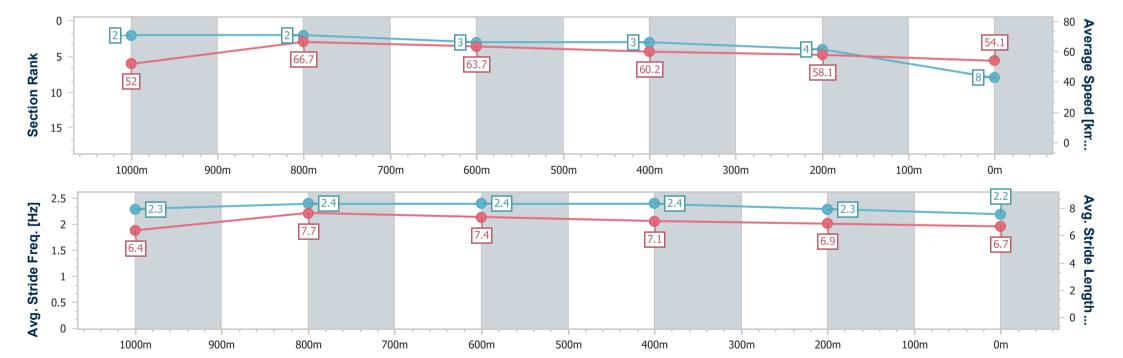
Race 1: Tilly's Earthmoving Spare Parts Class 1 Handicap - 1200m



19 October 2024 - 17:06

Track Rating: Good 4, Weather: Fine, Rail Position: +4m Entire

Section	Overall	1000m	800m	600m	400m	200m
Section Times	1:14.12 [8] (0:13.85)	1:00.27 [2] (0:10.91)	0:49.36 [2] (0:11.45)	0:37.91 [3] (0:12.11)	0:25.80 [3] (0:12.46)	0:13.34 [4] (0:13.34)
Average Speed [km/h]	52.0	66.7	63.7	60.2	58.1	54.1
Top Speed [km/h]	68.7	68.8	65.6	62.2	59.7	56.2
Avg. Dist. to Rail [m]	2.5	2.6	4.0	2.5	2.0	0.4
Avg. Stride Freq. [Hz]	2.3	2.4	2.4	2.4	2.3	2.2
Avg. Stride Length [m]	6.4	7.7	7.4	7.1	6.9	6.7



Report Created: Sat 19 October 2024 17:25 GMT+10

[] Ranking at each section and finish

-:--- No data available at this section

NA No data available



Page 9/11



Horse/Jockey Name Final Rank 9 Fastest Section Time (Section) Top Speed [km/h] (Section) Race State Sir Beveridge 0:11.16 (1000m) Finished



Toowoomba QLD Professional

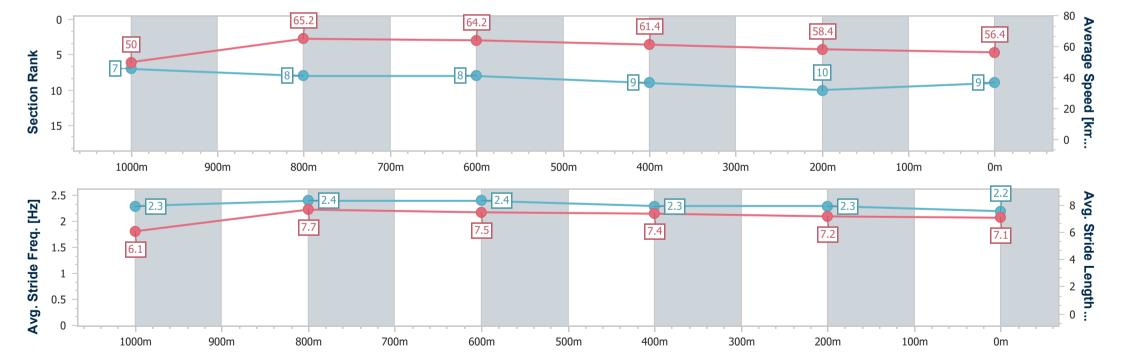
Race 1: Tilly's Earthmoving Spare Parts Class 1 Handicap - 1200m



19 October 2024 - 17:06

Track Rating: Good 4, Weather: Fine, Rail Position: +4m Entire

Section	Overall	1000m	800m	600m	400m	200m
Section Times	1:14.22 [9]	0:59.80 [7]	0:48.64 [8]	0:37.27 [8]	0:25.28 [9]	0:12.76 [10]
	(0:14.42)	(0:11.16)	(0:11.37)	(0:11.99)	(0:12.52)	(0:12.76)
Average Speed [km/h]	50.0	65.2	64.2	61.4	58.4	56.4
Top Speed [km/h]	65.6	66.0	65.9	63.4	59.6	58.7
Avg. Dist. to Rail [m]	7.4	2.7	4.6	4.1	4.7	4.7
Avg. Stride Freq. [Hz]	2.3	2.4	2.4	2.3	2.3	2.2
Avg. Stride Length [m]	6.1	7.7	7.5	7.4	7.2	7.1



Report Created: Sat 19 October 2024 17:25 GMT+10

[] Ranking at each section and finish

-:--- No data available at this section

NA No data available



Page 10/11



Horse/Jockey Name	Torrential
Final Rank	10
Fastest Section Time (Section)	0:11.19 (1000m)
Top Speed [km/h] (Section)	66.2 (Overall)
Race State	Finished



Toowoomba QLD Professional

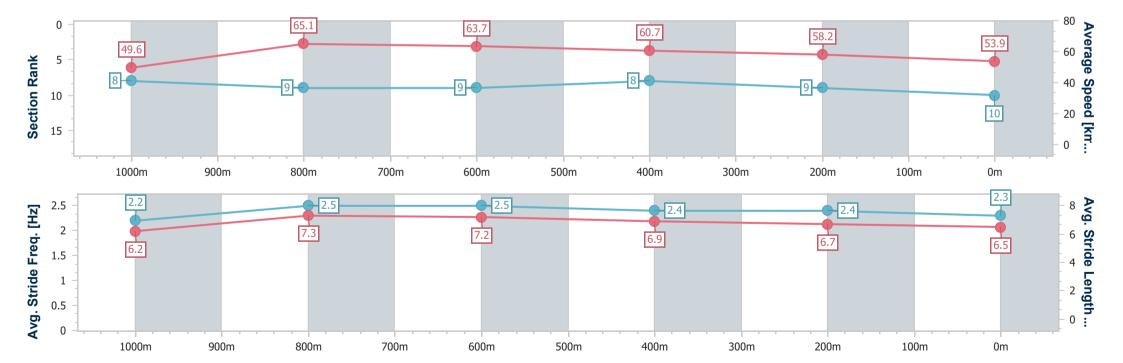
Race 1: Tilly's Earthmoving Spare Parts Class 1 Handicap - 1200m



19 October 2024 - 17:06

Track Rating: Good 4, Weather: Fine, Rail Position: +4m Entire

Section	Overall	1000m	800m	600m	400m	200m
Section Times	1:14.61 [10] (0:14.52)	1:00.09 [8] (0:11.19)	0:48.90 [9] (0:11.29)	0:37.61 [9] (0:11.94)	0:25.67 [8] (0:12.34)	0:13.33 [9] (0:13.33)
Average Speed [km/h]	49.6	65.1	63.7	60.7	58.2	53.9
Top Speed [km/h]	66.2	66.1	64.6	62.9	60.1	57.0
Avg. Dist. to Rail [m]	2.0	2.3	0.5	0.9	0.5	1.0
Avg. Stride Freq. [Hz]	2.2	2.5	2.5	2.4	2.4	2.3
Avg. Stride Length [m]	6.2	7.3	7.2	6.9	6.7	6.5



Report Created: Sat 19 October 2024 17:25 GMT+10

[] Ranking at each section and finish

-:--- No data available at this section

NA No data available



Page 11/11