

Race 6: Harvey Norman QTIS Three-Years-Old Maiden Handicap - 1200m

19 October 2024 - 19:59



Track Rating: Good 3, Weather: Fine, Rail Position: +4m Entire

Section Field		S				Overall 1:13.18 (0:13.69)	1000m 0:59.49 (0:11.04)	800m 0:48.45 (0:11.60)	600m 0:36.85 (0:11.86)	400m 0:24.99 (0:12.19)	200m 0:12.80 (0:12.80)		Last 600m 0:36.85	
Rank	TAE	3 Horse/Jockey	Barrier	Top Speed [km/h]	Fastest Section							Margin		Distance Travelled [m]
1	7	MISHANI EXPRESS	10	85.6	0:11.37	1:13.18 [1]	0:59.38 [3]	0:48.01 [4]	0:36.50 [4]	0:24.59 [4]	0:12.42 [3]	1:13.18	0:36.50	
		Michael Murphy		800m	1000m	(0:13.80)	(0:11.37)	(0:11.51)	(0:11.91)	(0:12.17)	(0:12.42)			
2	15	SUGAR ISLAND	13	68.2	0:11.14	1:13.26 [2]	0:59.49 [2]	0:48.35 [2]	0:36.80 [2]	0:24.93 [2]	0:12.88 [1]	0.5L	0:36.80	-46691
		Nathan Evans		1000m	1000m	(0:13.77)	(0:11.14)	(0:11.55)	(0:11.87)	(0:12.05)	(0:12.88)			
3	6	AIN'T TELLIN	11	64.9	0:11.37	1:13.27 [3]	0:58.64 [11]	0:47.23 [11]	0:35.86 [11]	0:23.94 [10]	0:11.94 [8]	0.6L	0:35.86	-46692
		Melea Castle		Overall	800m	(0:14.63)	(0:11.41)	(0:11.37)	(0:11.92)	(0:12.00)	(0:11.94)			
4	5	SCRUFFY	2	65.2	0:11.42	1:13.28 [4]	0:58.97 [8]	0:47.55 [8]	0:36.04 [8]	0:24.05 [9]	0:11.93 [9]	0.7L	0:36.04	-46687
		Olivia Kendal		1000m	1000m	(0:14.31)	(0:11.42)	(0:11.51)	(0:11.99)	(0:12.12)	(0:11.93)			
5	17	ROTHWEILER	1	66.5	0:11.19	1:13.48 [5]	0:59.47 [7]	0:48.28 [5]	0:36.72 [5]	0:24.73 [5]	0:12.48 [5]	1.7L	0:36.72	-46694
		Georgina Cartwright		Overall	1000m	(0:14.01)	(0:11.19)	(0:11.56)	(0:11.99)	(0:12.25)	(0:12.48)			
6	12	RISING RUBY	7	68.3	0:11.04	1:13.53 [6]	0:59.84 [1]	0:48.80 [1]	0:37.20 [1]	0:25.34 [1]	0:13.13 [2]	1.9L	0:37.20	-46695
		Chelsea Baker		1000m	1000m	(0:13.69)	(0:11.04)	(0:11.60)	(0:11.86)	(0:12.21)	(0:13.13)			
7	8	MISSING BOUNDARIES	3	84.5	0:11.13	1:13.67 [7]	0:59.84 [4]	0:48.71 [3]	0:37.13 [3]	0:25.12 [3]	0:12.82 [4]	2.7L	0:37.13	-4087
		Noriyuki Nishio		800m	1000m	(0:13.83)	(0:11.13)	(0:11.58)	(0:12.01)	(0:12.30)	(0:12.82)			
8	4	APACHE HALO	6	65.8	0:11.43	1:13.70 [8]	0:59.37 [9]	0:47.94 [9]	0:36.35 [9]	0:24.32 [11]	0:12.44 [7]	2.9L	0:36.35	-46691
		Luke Tarrant		Overall	1000m	(0:14.33)	(0:11.43)	(0:11.59)	(0:12.03)	(0:11.88)	(0:12.44)			
9	2	WELLY	15	67.2	0:11.47	1:13.74 [9]	0:59.77 [6]	0:48.30 [7]	0:36.78 [7]	0:24.95 [6]	0:12.63 [6]	3.1L	0:36.78	-46689
		Nozi Tomizawa		Overall	1000m	(0:13.97)	(0:11.47)	(0:11.52)	(0:11.83)	(0:12.32)	(0:12.63)			
10	16	HORRIBLE HANK	14	66.4	0:11.37	1:14.18 [10]	0:59.59 [10]	0:48.22 [10]	0:36.78 [10]	0:24.97 [8]	0:12.76 [10]	5.6L	0:36.78	-46686
		Hannah Richardson		1000m	1000m	(0:14.59)	(0:11.37)	(0:11.44)	(0:11.81)	(0:12.21)	(0:12.76)			

Scratched: Kool Bruce (#13), Keep It Loki (#1), Mission Possible (#3), Skyport Lane (#10), Thormendous Miss (#11)

Report Created: Sat 19 October 2024 20:20 GMT+1 (Note: Timing is based on position data)

- [] Ranking at each section and finish
- -:--- No data available at this section
- NA No data available

SCN Saddle cloth number

DNF Did not finish

DNT Did not track



Page 1/14



Race 6: Harvey Norman QTIS Three-Years-Old Maiden Handicap - 1200m

19 October 2024 - 19:59



Track Rating: Good 3, Weather: Fine, Rail Position: +4m Entire

Sectio Field		5				Overall 1:13.18 (0:13.69)	1000m 0:59.49 (0:11.04)	800m 0:48.45 (0:11.60)	600m 0:36.85 (0:11.86)	400m 0:24.99 (0:12.19)	200m 0:12.80 (0:12.80)		Last 600m 0:36.85	
Rank	TAE	3 Horse/Jockey	Barrier	Top Speed [km/h]	Fastest Section							Margin		Distance Travelled [m]
11	14	GOOD DAY MAE	8	67.1	0:11.42	1:14.50 [11]	1:00.56 [5]	0:49.14 [6]	0:37.58 [6]	0:25.50 [7]	0:12.95 [11]	7.4L	0:37.58	-46687
		Shania Willis		Overall	1000m	(0:13.94)	(0:11.42)	(0:11.56)	(0:12.08)	(0:12.55)	(0:12.95)			
12	9	PEPPER SPRAY	12	64.9	0:11.46	1:14.60 [12]	0:59.55 [12]	0:48.09 [12]	0:36.63 [12]	0:24.90 [12]	0:12.92 [12]	7.9L	0:36.63	-46695
		Les Tilley		1000m	1000m	(0:15.05)	(0:11.46)	(0:11.46)	(0:11.73)	(0:11.98)	(0:12.92)			

Scratched: Kool Bruce (#13), Keep It Loki (#1), Mission Possible (#3), Skyport Lane (#10), Thormendous Miss (#11)

Report Created: Sat 19 October 2024 20:20 GMT+1 (Note: Timing is based on position data)

- [] Ranking at each section and finish
- -:--- No data available at this section

NA No data available

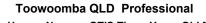
SCN Saddle cloth number DNF Did not finish

DNT Did not track



Page 2/14

Horse/Jockey Name	Mishani Express
Final Rank	1
Fastest Section Time (Section)	0:11.37 (1000m)
Top Speed [km/h] (Section)	85.6 (800m)
Race State	Finished



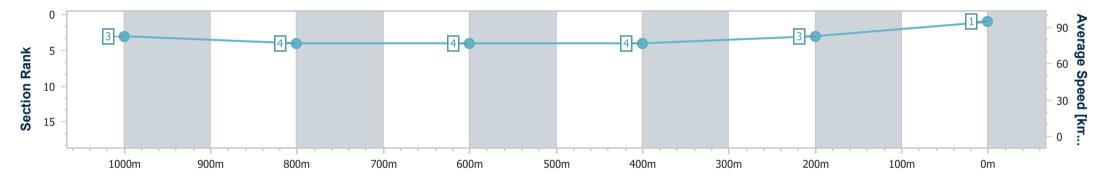
Race 6: Harvey Norman QTIS Three-Years-Old Maiden Handicap - 1200m 19 October 2024 - 19:59

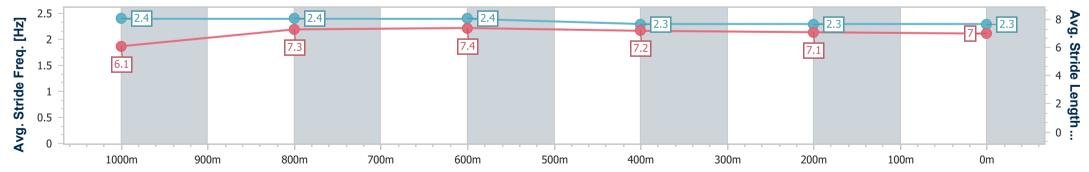


Track Rating: Good 3, Weather: Fine, Rail Position: +4m Entire

Section	Overall	1000m	800m	600m	400m	200m			
Section Times	1:13.18 [1] (0:13.80)	0:59.38 [3] (0:11.37)	0:48.01 [4] (0:11.51)	0:36.50 [4] (0:11.91)	0:24.59 [4] (0:12.17)	0:12.42 [3] (0:12.42)			
Average Speed [km/h]	1374.2	3011.8	2904.3	1693.8	1733.3	3584.5			
Top Speed [km/h]	67.0	66.0	85.6	71.9	81.1	65.6			
Avg. Dist. to Rail [m]	7.0	3.5	1.8	1.2	0.7	2.0			
Avg. Stride Freq. [Hz]	2.4	2.4	2.4	2.3	2.3	2.3			
Avg. Stride Length [m]	6.1	7.3	7.4	7.2	7.1	7.0			

RACING





Report Created: Sat 19 October 2024 20:20 GMT+10

Ranking at each section and finish []

No data available at this section -0----

No data available NA



Page 3/14

A	
- 11	

Horse/Jockey Name	Sugar Island
Final Rank	2
Fastest Section Time (Section)	0:11.14 (1000m)
Top Speed [km/h] (Section)	68.2 (1000m)
Race State	Finished

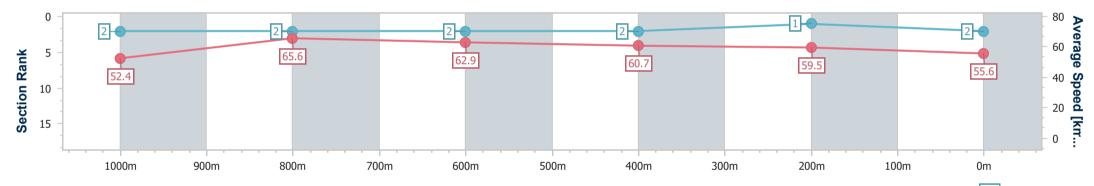
Toowoomba QLD Professional

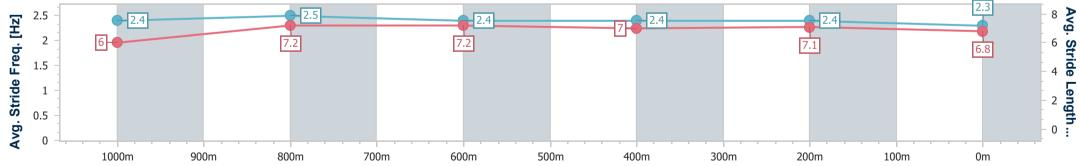
Race 6: Harvey Norman QTIS Three-Years-Old Maiden Handicap - 1200m 19 October 2024 - 19:59



Track Rating: Good 3, Weather: Fine, Rail Position: +4m Entire

Section	Overall	1000m	800m	600m	400m	200m			
Section Times	1:13.26 [2] (0:13.77)	0:59.49 [2] (0:11.14)	0:48.35 [2] (0:11.55)	0:36.80 [2] (0:11.87)	0:24.93 [2] (0:12.05)	0:12.88 [1] (0:12.88)			
Average Speed [km/h]	52.4	65.6	62.9	60.7	59.5	55.6			
Top Speed [km/h]	67.6	68.2	64.3	63.0	60.7	58.4			
Avg. Dist. to Rail [m]	8.3	3.8	2.4	1.2	1.1	0.9			
Avg. Stride Freq. [Hz]	2.4	2.5	2.4	2.4	2.4	2.3			
Avg. Stride Length [m]	6.0	7.2	7.2	7.0	7.1	6.8			





Report Created: Sat 19 October 2024 20:20 GMT+10

Ranking at each section and finish []

No data available at this section -0----

No data available NA



Page 4/14

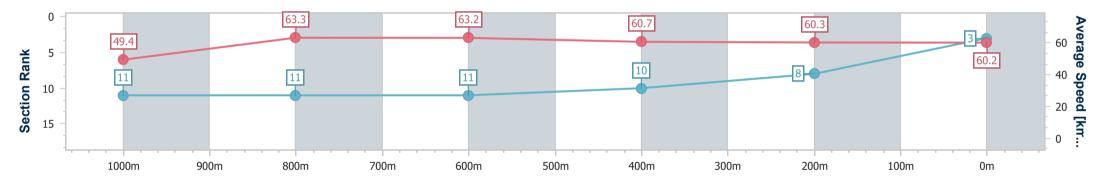
Horse/Jockey Name	Ain't Tellin
Final Rank	3
Fastest Section Time (Section)	0:11.37 (800m)
Top Speed [km/h] (Section)	64.9 (Overall)
Race State	Finished

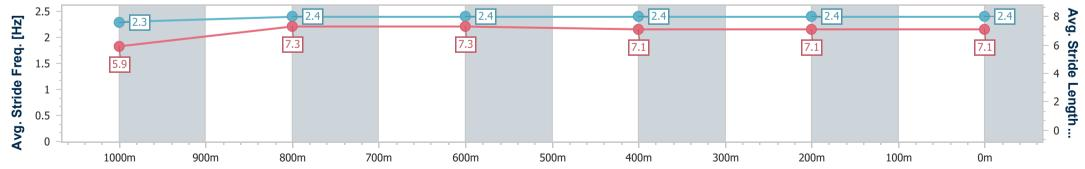
Race 6: Harvey Norman QTIS Three-Years-Old Maiden Handicap - 1200m 19 October 2024 - 19:59



Track Rating: Good 3, Weather: Fine, Rail Position: +4m Entire

Section	Overall	1000m	800m	600m	400m	200m				
Section Times	1:13.27 [3] (0:14.63)	0:58.64 [11] (0:11.41)	0:47.23 [11] (0:11.37)	0:35.86 [11] (0:11.92)	0:23.94 [10] (0:12.00)	0:11.94 [8] (0:11.94)				
Average Speed [km/h]	49.4	63.3	63.2	60.7	60.3	60.2				
Top Speed [km/h]	64.9	64.7	64.6	63.4	61.7	60.8				
Avg. Dist. to Rail [m]	5.7	1.5	0.4	0.8	2.0	2.1				
Avg. Stride Freq. [Hz]	2.3	2.4	2.4	2.4	2.4	2.4				
Avg. Stride Length [m]	5.9	7.3	7.3	7.1	7.1	7.1				





Report Created: Sat 19 October 2024 20:20 GMT+10

[] Ranking at each section and finish

-:--- No data available at this section

NA No data available



Page 5/14

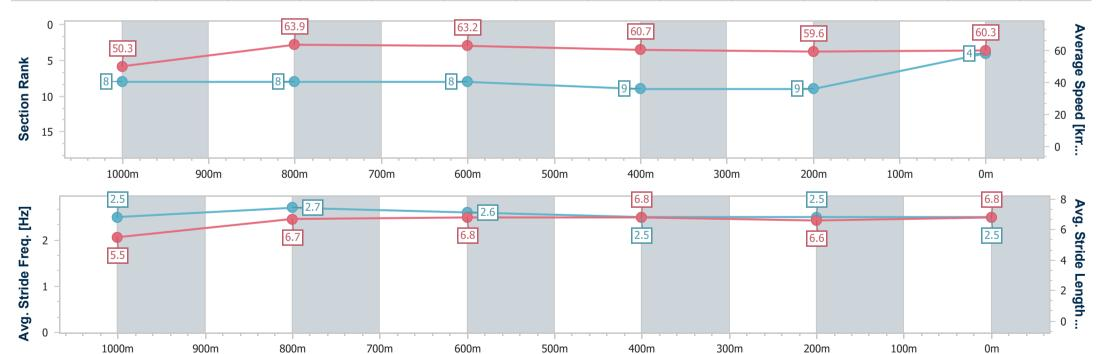
Horse/Jockey Name	Scruffy
Final Rank	4
Fastest Section Time (Section)	0:11.42 (1000m)
Top Speed [km/h] (Section)	65.2 (1000m)
Race State	Finished

Race 6: Harvey Norman QTIS Three-Years-Old Maiden Handicap - 1200m 19 October 2024 - 19:59



Track Rating: Good 3, Weather: Fine, Rail Position: +4m Entire

Section	Overall	1000m	800m	600m	400m	200m				
Section Times	1:13.28 [4] (0:14.31)	0:58.97 [8] (0:11.42)	0:47.55 [8] (0:11.51)	0:36.04 [8] (0:11.99)	0:24.05 [9] (0:12.12)	0:11.93 [9] (0:11.93)				
Average Speed [km/h]	50.3	63.9	63.2	60.7	59.6	60.3				
Top Speed [km/h]	64.3	65.2	64.3	62.1	61.2	62.1				
Avg. Dist. to Rail [m]	3.8	3.4	2.5	2.1	2.3	3.8				
Avg. Stride Freq. [Hz]	2.5	2.7	2.6	2.5	2.5	2.5				
Avg. Stride Length [m]	5.5	6.7	6.8	6.8	6.6	6.8				



Report Created: Sat 19 October 2024 20:20 GMT+10

Ranking at each section and finish []

No data available at this section -0----

No data available NA



0m

Page 6/14

|--|

Horse/Jockey Name	Rothweiler
Final Rank	5
Fastest Section Time (Section)	0:11.19 (1000m)
Top Speed [km/h] (Section)	66.5 (Overall)
Race State	Finished



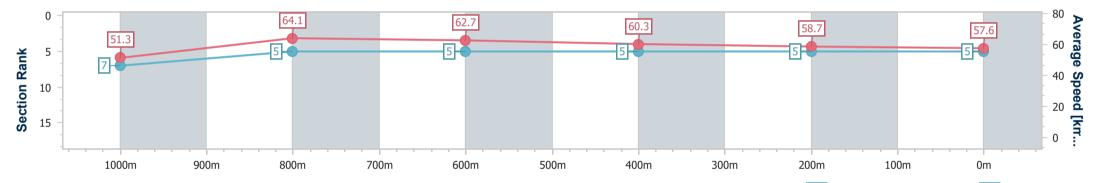
Race 6: Harvey Norman QTIS Three-Years-Old Maiden Handicap - 1200m 19 October 2024 - 19:59

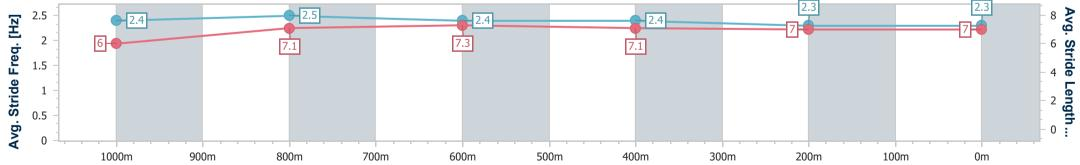


Track Rating: Good 3, Weather: Fine, Rail Position: +4m Entire

Section	Overall	1000m	800m	600m	400m	200m				
Section Times	1:13.48 [5] (0:14.01)	0:59.47 [7] (0:11.19)	0:48.28 [5] (0:11.56)	0:36.72 [5] (0:11.99)	0:24.73 [5] (0:12.25)	0:12.48 [5] (0:12.48)				
Average Speed [km/h]	51.3	64.1	62.7	60.3	58.7	57.6				
Top Speed [km/h]	66.5	66.1	65.6	62.2	59.7	59.1				
Avg. Dist. to Rail [m]	2.1	1.0	1.5	1.0	0.6	0.7				
Avg. Stride Freq. [Hz]	2.4	2.5	2.4	2.4	2.3	2.3				
Avg. Stride Length [m]	6.0	7.1	7.3	7.1	7.0	7.0				

RACING





Report Created: Sat 19 October 2024 20:20 GMT+10

Ranking at each section and finish []

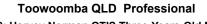
No data available at this section -0----

No data available NA



Page 7/14

Horse/Jockey Name	Rising Ruby
Final Rank	6
Fastest Section Time (Section)	0:11.04 (1000m)
Top Speed [km/h] (Section)	68.3 (1000m)
Race State	Finished



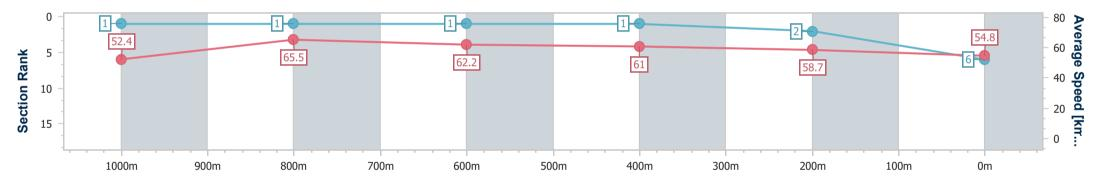
Race 6: Harvey Norman QTIS Three-Years-Old Maiden Handicap - 1200m 19 October 2024 - 19:59

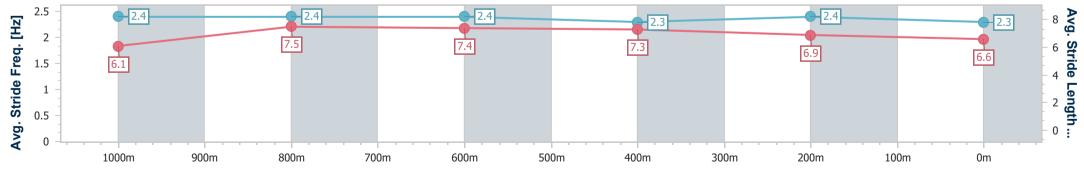


Track Rating: Good 3, Weather: Fine, Rail Position: +4m Entire

Section	Overall	1000m	800m	600m	400m	200m
Section Times	1:13.53 [6] (0:13.69)	0:59.84 [1] (0:11.04)	0:48.80 [1] (0:11.60)	0:37.20 [1] (0:11.86)	0:25.34 [1] (0:12.21)	0:13.13 [2] (0:13.13)
Average Speed [km/h]	52.4	65.5	62.2	61.0	58.7	54.8
Top Speed [km/h]	68.0	68.3	63.9	63.2	60.4	57.6
Avg. Dist. to Rail [m]	5.4	1.3	0.8	0.9	1.1	2.5
Avg. Stride Freq. [Hz]	2.4	2.4	2.4	2.3	2.4	2.3
Avg. Stride Length [m]	6.1	7.5	7.4	7.3	6.9	6.6

RACING





Report Created: Sat 19 October 2024 20:20 GMT+10

Ranking at each section and finish []

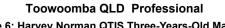
No data available at this section -0----

No data available NA



Page 8/14

Horse/Jockey Name	Missing Boundaries
Final Rank	7
Fastest Section Time (Section)	0:11.13 (1000m)
Top Speed [km/h] (Section)	84.5 (800m)
Race State	Finished



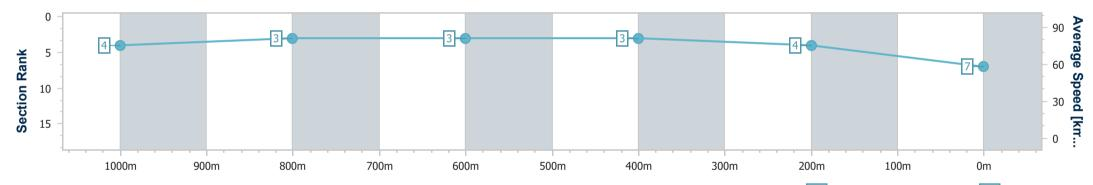


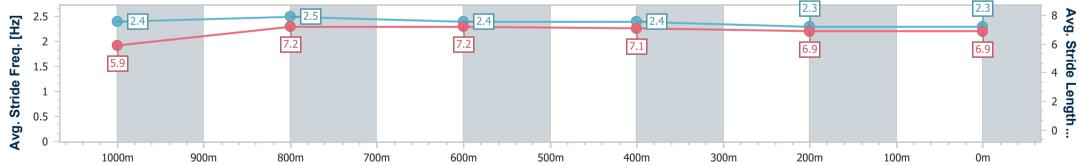
Page 9/14

data processed by

Track Rating: Good 3, Weather: Fine, Rail Position: +4m Entire

Section	Overall	1000m	800m	600m	400m	200m		
Section Times	1:13.67 [7] (0:13.83)	0:59.84 [4] (0:11.13)	0:48.71 [3] (0:11.58)	0:37.13 [3] (0:12.01)	0:25.12 [3] (0:12.30)	0:12.82 [4] (0:12.82)		
Average Speed [km/h]	2028.1	1104.5	3323.0	1471.5	2360.8	2509.6		
Top Speed [km/h]	67.7	69.6	84.5	75.8	80.4	66.5		
Avg. Dist. to Rail [m]	3.5	2.2	1.9	1.0	1.4	3.9		
Avg. Stride Freq. [Hz]	2.4	2.5	2.4	2.4	2.3	2.3		
Avg. Stride Length [m]	5.9	7.2	7.2	7.1	6.9	6.9		





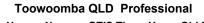
Report Created: Sat 19 October 2024 20:20 GMT+10

[] Ranking at each section and finish

-:--- No data available at this section

NA No data available

Horse/Jockey Name	Apache Halo
Final Rank	8
Fastest Section Time (Section)	0:11.43 (1000m)
Top Speed [km/h] (Section)	65.8 (Overall)
Race State	Finished



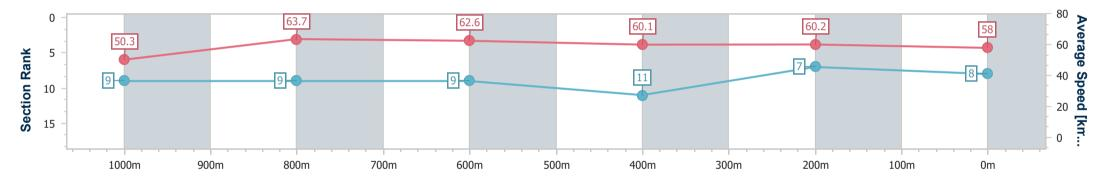
Race 6: Harvey Norman QTIS Three-Years-Old Maiden Handicap - 1200m 19 October 2024 - 19:59

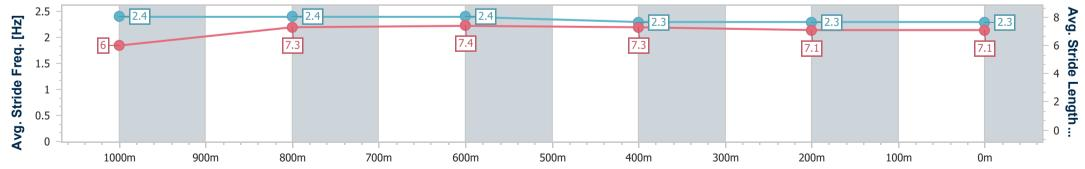


Track Rating: Good 3, Weather: Fine, Rail Position: +4m Entire

Section	Overall	1000m	800m	600m	400m	200m			
Section Times	1:13.70 [8] (0:14.33)	0:59.37 [9] (0:11.43)	0:47.94 [9] (0:11.59)	0:36.35 [9] (0:12.03)	0:24.32 [11] (0:11.88)	0:12.44 [7] (0:12.44)			
Average Speed [km/h]	50.3	63.7	62.6	60.1	60.2	58.0			
Top Speed [km/h]	65.8	65.2	63.5	62.0	62.4	59.6			
Avg. Dist. to Rail [m]	4.7	3.0	2.5	1.0	1.1	0.3			
Avg. Stride Freq. [Hz]	2.4	2.4	2.4	2.3	2.3	2.3			
Avg. Stride Length [m]	6.0	7.3	7.4	7.3	7.1	7.1			

RACING





Report Created: Sat 19 October 2024 20:20 GMT+10

Ranking at each section and finish []

No data available at this section -0----

No data available NA



Page 10/14

Horse/Jockey Name	Welly
Final Rank	9
Fastest Section Time (Section)	0:11.47 (1000m)
Top Speed [km/h] (Section)	67.2 (Overall)
Race State	Finished

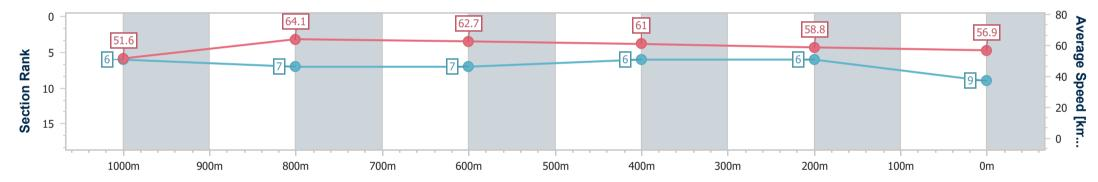
Race 6: Harvey Norman QTIS Three-Years-Old Maiden Handicap - 1200m 19 October 2024 - 19:59

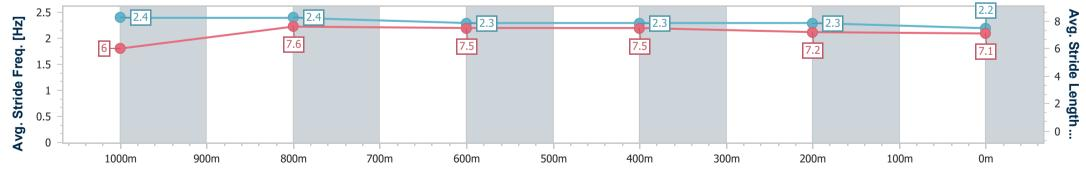


Track Rating: Good 3, Weather: Fine, Rail Position: +4m Entire

Section	Overall	1000m	800m	600m	400m	200m				
Section Times	1:13.74 [9] (0:13.97)	0:59.77 [6] (0:11.47)	0:48.30 [7] (0:11.52)	0:36.78 [7] (0:11.83)	0:24.95 [6] (0:12.32)	0:12.63 [6] (0:12.63)				
Average Speed [km/h]	51.6	64.1	62.7	61.0	58.8	56.9				
Top Speed [km/h]	67.2	66.7	66.1	61.8	60.4	58.1				
Avg. Dist. to Rail [m]	10.4	5.0	1.7	0.6	1.9	3.0				
Avg. Stride Freq. [Hz]	2.4	2.4	2.3	2.3	2.3	2.2				-
Avg. Stride Length [m]	6.0	7.6	7.5	7.5	7.2	7.1				

RACING





Report Created: Sat 19 October 2024 20:20 GMT+10

[] Ranking at each section and finish

-:--- No data available at this section

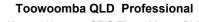
NA No data available



Page 11/14

1	

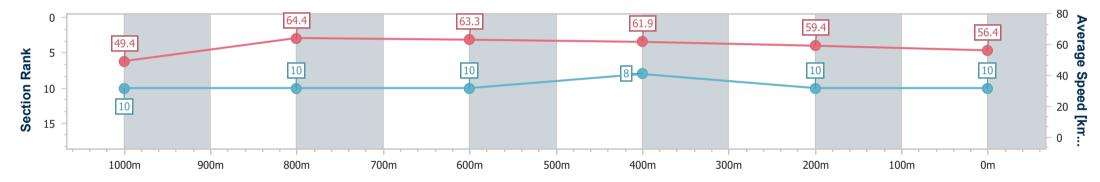
Horse/Jockey Name	Horrible Hank
Final Rank	10
Fastest Section Time (Section)	0:11.37 (1000m)
Top Speed [km/h] (Section)	66.4 (1000m)
Race State	Finished

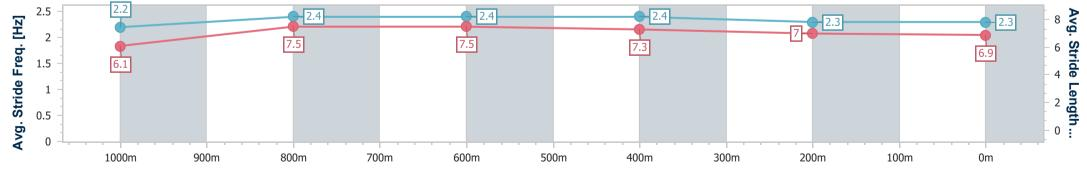




Track Rating: Good 3, Weather: Fine, Rail Position: +4m Entire

Section	Overall	1000m	800m	600m	400m	200m				
Section Times	1:14.18 [10] (0:14.59)	0:59.59 [10] (0:11.37)	0:48.22 [10] (0:11.44)	0:36.78 [10] (0:11.81)	0:24.97 [8] (0:12.21)	0:12.76 [10] (0:12.76)				
Average Speed [km/h]	49.4	64.4	63.3	61.9	59.4	56.4				
Top Speed [km/h]	65.1	66.4	64.9	64.5	60.6	58.8				
Avg. Dist. to Rail [m]	7.9	4.2	2.3	2.9	2.8	4.4				
Avg. Stride Freq. [Hz]	2.2	2.4	2.4	2.4	2.3	2.3				
Avg. Stride Length [m]	6.1	7.5	7.5	7.3	7.0	6.9				





Report Created: Sat 19 October 2024 20:20 GMT+10

[] Ranking at each section and finish

-:--- No data available at this section

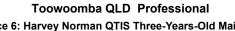
NA No data available



Page 12/14

Horse/Jockey N
Final Rank
Fastest Section
Top Speed [km/
Race State

orse/Jockey Name	Good Day Mae
nal Rank	11
astest Section Time (Section)	0:11.42 (1000m)
op Speed [km/h] (Section)	67.1 (Overall)
ace State	Finished

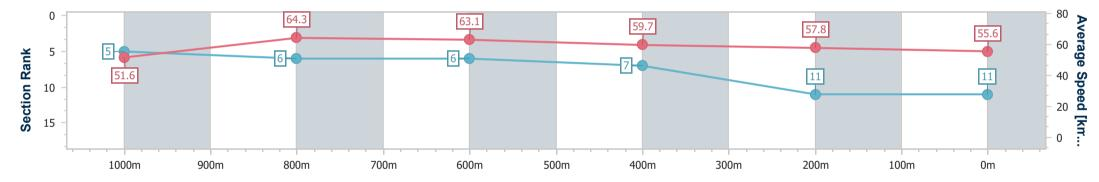


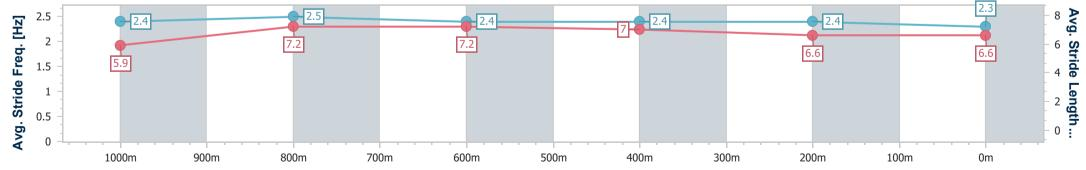


Track Rating: Good 3, Weather: Fine, Rail Position: +4m Entire

Section	Overall	1000m	800m	600m	400m	200m			
Section Times	1:14.50 [11] (0:13.94)	1:00.56 [5] (0:11.42)	0:49.14 [6] (0:11.56)	0:37.58 [6] (0:12.08)	0:25.50 [7] (0:12.55)	0:12.95 [11] (0:12.95)			
Average Speed [km/h]	51.6	64.3	63.1	59.7	57.8	55.6			
Top Speed [km/h]	67.1	65.8	64.3	60.9	59.0	57.4			
Avg. Dist. to Rail [m]	6.5	4.6	2.6	0.6	1.6	0.2			
Avg. Stride Freq. [Hz]	2.4	2.5	2.4	2.4	2.4	2.3			
Avg. Stride Length [m]	5.9	7.2	7.2	7.0	6.6	6.6			

RACING





Report Created: Sat 19 October 2024 20:20 GMT+10

[] Ranking at each section and finish

-:--- No data available at this section

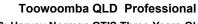
NA No data available



Page 13/14

|--|

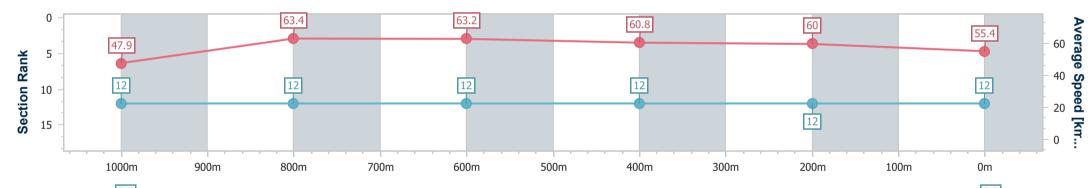
Horse/Jockey Name	Pepper Spray
Final Rank	12
Fastest Section Time (Section)	0:11.46 (1000m)
Top Speed [km/h] (Section)	64.9 (1000m)
Race State	Finished

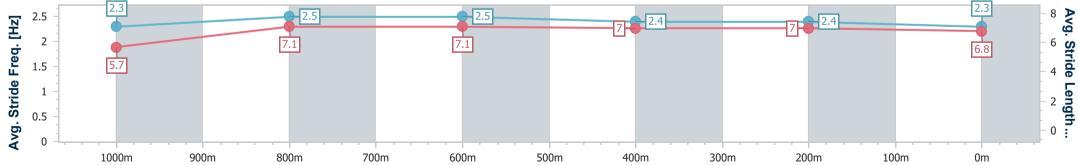




Track Rating: Good 3, Weather: Fine, Rail Position: +4m Entire

Section	Overall	1000m	800m	600m	400m	200m			
Section Times	1:14.60 [12] (0:15.05)	0:59.55 [12] (0:11.46)	0:48.09 [12] (0:11.46)	0:36.63 [12] (0:11.73)	0:24.90 [12] (0:11.98)	0:12.92 [12] (0:12.92)			
Average Speed [km/h]	47.9	63.4	63.2	60.8	60.0	55.4			
Top Speed [km/h]	64.7	64.9	64.1	64.2	61.9	58.5			
Avg. Dist. to Rail [m]	8.5	3.3	1.0	1.1	0.6	0.3			
Avg. Stride Freq. [Hz]	2.3	2.5	2.5	2.4	2.4	2.3			
Avg. Stride Length [m]	5.7	7.1	7.1	7.0	7.0	6.8			





Report Created: Sat 19 October 2024 20:20 GMT+10

[] Ranking at each section and finish

-:--- No data available at this section

NA No data available



Page 14/14