

Race 2: RAWCS QTIS Two-Years-Old Maiden Plate - 1000m

20 October 2024 - 13:15



Track Rating: Good 4, Weather: Fine, Rail Position: +9m Entire

Section Field Times						Overall 0:59.02 (0:13.40)	800m 0:45.62 (0:11.03)	600m 0:34.59 (0:11.32)	400m 0:23.27 (0:11.10)	200m 0:12.17 (0:12.17)		Last 600m 0:34.59	
Rank	TAB	B Horse/Jockey	Barrier	Top Speed [km/h]	Fastest Section						Margin		Distance Travelled [m]
1	1	LUVA FLUTTA	1	67.6	0:11.02	0:59.02 [1]	0:45.60 [2]	0:34.58 [2]	0:23.23 [2]	0:12.17 [1]	0:59.02	0:34.58	
		James Orman		800m	800m	(0:13.42)	(0:11.02)	(0:11.35)	(0:11.06)	(0:12.17)			
2	7	MISHANI VELOCITY	2	67.9	0:11.03	0:59.38 [2]	0:45.98 [1]	0:34.95 [1]	0:23.63 [1]	0:12.49 [2]	2L	0:34.95	+2
		Georgina Cartwright		800m	800m	(0:13.40)	(0:11.03)	(0:11.32)	(0:11.14)	(0:12.49)			
3	5	ANGEL'S TRUMPET	5	69.1	0:11.10	1:00.08 [3]	0:46.50 [3]	0:35.40 [4]	0:23.82 [4]	0:12.45 [4]	6L	0:35.40	+3
		Nathan Thomas		Overall	800m	(0:13.58)	(0:11.10)	(0:11.58)	(0:11.37)	(0:12.45)			
4	2	SON OF A LIE	4	67.4	0:11.06	1:00.38 [4]	0:46.56 [6]	0:35.50 [5]	0:24.04 [5]	0:12.62 [5]	7.8L	0:35.50	+1
		Mark Du Plessis		800m	800m	(0:13.82)	(0:11.06)	(0:11.46)	(0:11.42)	(0:12.62)			
5	8	SECURE BELL	3	69.9	0:10.96	1:00.57 [5]	0:46.88 [4]	0:35.92 [3]	0:24.55 [3]	0:12.99 [3]	8.8L	0:35.92	+0
		Minonette Kennedy		800m	800m	(0:13.69)	(0:10.96)	(0:11.37)	(0:11.56)	(0:12.99)			
6	3	TARONG	6	67.6	0:11.27	1:01.42 [6]	0:47.60 [5]	0:36.33 [6]	0:24.69 [6]	0:12.96 [6]	13.8L	0:36.33	+5
		Dale Smith		800m	800m	(0:13.82)	(0:11.27)	(0:11.64)	(0:11.73)	(0:12.96)			

Scratched: Turbo Torque (#4), Lovebug (#6), Tinkerbella (#9)

Report Created: Sun 20 October 2024 13:53 GMT+ (Note: Timing is based on position data)

- [] Ranking at each section and finish
- No data available at this section -0-----

NA No data available SCN Saddle cloth number DNF Did not finish

DNT

Did not track



Page 1/7

Luva Flutta
1
0:11.02 (800m)
67.6 (800m)
Finished

Race 2: RAWCS QTIS Two-Years-Old Maiden Plate - 1000m 20 October 2024 - 13:15



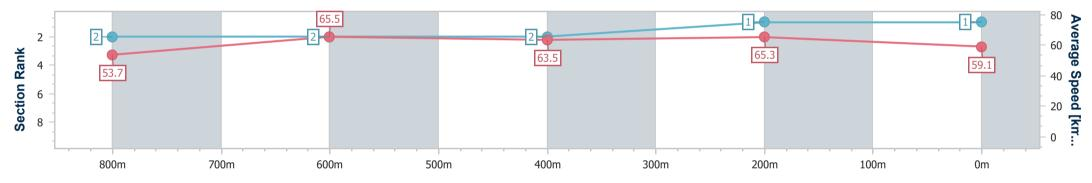
Page 2/7

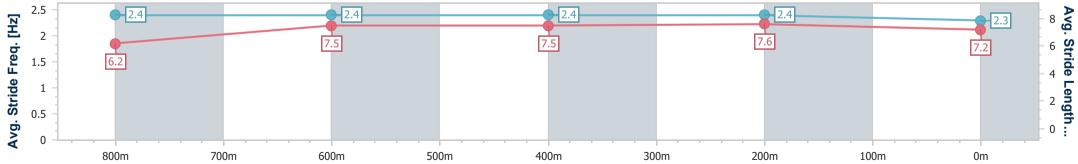
TRIPLESDATA

Track Rating: Good 4, Weather: Fine, Rail Position: +9m Entire

data processed by

Section	Overall	800m	600m	400m	200m
Section Times	0:59.02 [1] (0:13.42)	0:45.60 [2] (0:11.02)	0:34.58 [2] (0:11.35)	0:23.23 [2] (0:11.06)	0:12.17 [1] (0:12.17)
Average Speed [km/h]	53.7	65.5	63.5	65.3	59.1
Top Speed [km/h]	67.5	67.6	65.1	65.9	64.3
Avg. Dist. to Rail [m]	2.6	1.5	0.2	0.7	1.0
Avg. Stride Freq. [Hz]	2.4	2.4	2.4	2.4	2.3
Avg. Stride Length [m]	6.2	7.5	7.5	7.6	7.2





Report Created: Sun 20 October 2024 13:53 GMT+10

[] Ranking at each section and finish

-:--- No data available at this section

Mishani Velocity
2
0:11.03 (800m)
67.9 (800m)
Finished

Race 2: RAWCS QTIS Two-Years-Old Maiden Plate - 1000m 20 October 2024 - 13:15



Page 3/7

TRIPLESDATA

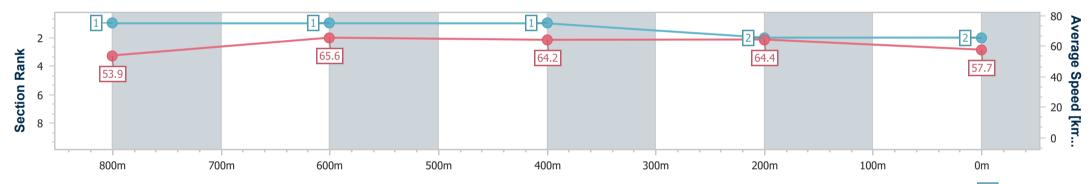
Track Rating: Good 4, Weather: Fine, Rail Position: +9m Entire

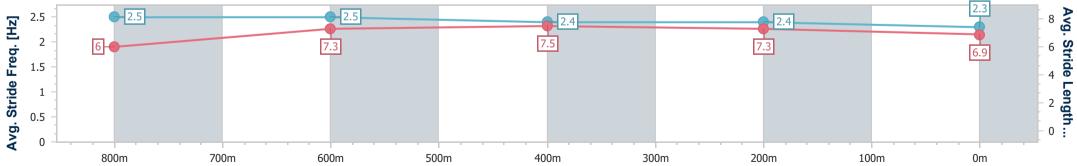
data processed by

(1)

Section	Overall	800m	600m	400m	200m
Section Times	0:59.38 [2] (0:13.40)	0:45.98 [1] (0:11.03)	0:34.95 [1] (0:11.32)	0:23.63 [1] (0:11.14)	0:12.49 [2] (0:12.49)
Average Speed [km/h]	53.9	65.6	64.2	64.4	57.7
Top Speed [km/h]	67.6	67.9	65.0	66.0	62.8
Avg. Dist. to Rail [m]	3.7	2.1	1.1	1.6	2.1
Avg. Stride Freq. [Hz]	2.5	2.5	2.4	2.4	2.3
Avg. Stride Length [m]	6.0	7.3	7.5	7.3	6.9

RACING





Report Created: Sun 20 October 2024 13:53 GMT+10

[] Ranking at each section and finish

-:--- No data available at this section

Angel's Trumpet
3
0:11.10 (800m)
69.1 (Overall)
Finished

Race 2: RAWCS QTIS Two-Years-Old Maiden Plate - 1000m 20 October 2024 - 13:15



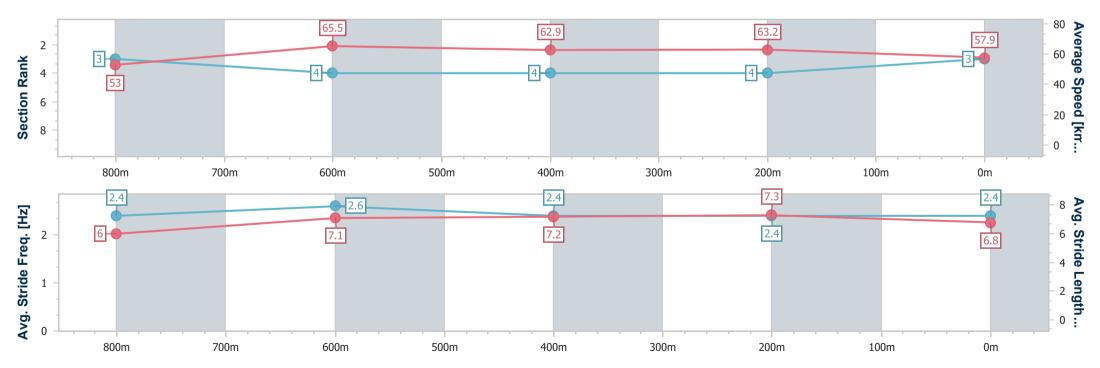
Page 4/7

data processed by

Track Rating: Good 4, Weather: Fine, Rail Position: +9m Entire

Section	Overall	800m	600m	400m	200m
Section Times	1:00.08 [3] (0:13.58)	0:46.50 [3] (0:11.10)	0:35.40 [4] (0:11.58)	0:23.82 [4] (0:11.37)	0:12.45 [4] (0:12.45)
Average Speed [km/h]	53.0	65.5	62.9	63.2	57.9
Top Speed [km/h]	69.1	68.4	63.6	63.9	61.9
Avg. Dist. to Rail [m]	4.6	2.5	1.7	2.6	3.0
Avg. Stride Freq. [Hz]	2.4	2.6	2.4	2.4	2.4
Avg. Stride Length [m]	6.0	7.1	7.2	7.3	6.8

RACING GUEENSLAND



Report Created: Sun 20 October 2024 13:53 GMT+10

[] Ranking at each section and finish

-:--- No data available at this section

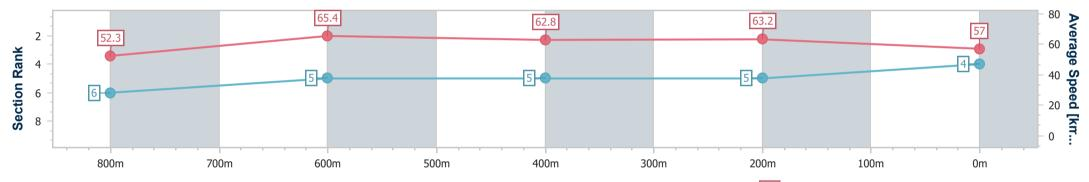
Horse/Jockey Name	Son Of A Lie
Final Rank	4
Fastest Section Time (Section)	0:11.06 (800m)
Top Speed [km/h] (Section)	67.4 (800m)
Race State	Finished

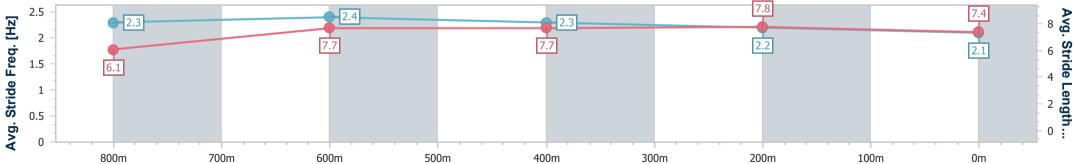
Race 2: RAWCS QTIS Two-Years-Old Maiden Plate - 1000m 20 October 2024 - 13:15



Track Rating: Good 4, Weather: Fine, Rail Position: +9m Entire

Section	Overall	800m	600m	400m	200m
Section Times	1:00.38 [4] (0:13.82)	0:46.56 [6] (0:11.06)	0:35.50 [5] (0:11.46)	0:24.04 [5] (0:11.42)	0:12.62 [5] (0:12.62)
Average Speed [km/h]	52.3	65.4	62.8	63.2	57.0
Top Speed [km/h]	67.2	67.4	63.5	64.6	61.2
Avg. Dist. to Rail [m]	4.2	1.7	0.4	0.8	2.0
Avg. Stride Freq. [Hz]	2.3	2.4	2.3	2.2	2.1
Avg. Stride Length [m]	6.1	7.7	7.7	7.8	7.4





Report Created: Sun 20 October 2024 13:53 GMT+10

[] Ranking at each section and finish

-:--- No data available at this section

NA No data available



Page 5/7

E

Т

Secure Bell
5
0:10.96 (800m)
69.9 (800m)
Finished

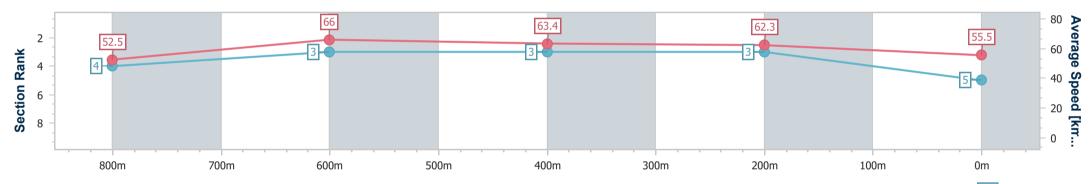
Sunshine Coast QLD Professional

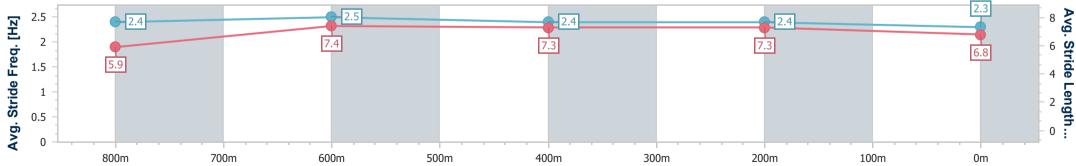
Race 2: RAWCS QTIS Two-Years-Old Maiden Plate - 1000m 20 October 2024 - 13:15



Track Rating: Good 4, Weather: Fine, Rail Position: +9m Entire

Section	Overall	800m	600m	400m	200m
Section Times	1:00.57 [5] (0:13.69)	0:46.88 [4] (0:10.96)	0:35.92 [3] (0:11.37)	0:24.55 [3] (0:11.56)	0:12.99 [3] (0:12.99)
Average Speed [km/h]	52.5	66.0	63.4	62.3	55.5
Top Speed [km/h]	69.0	69.9	63.9	64.0	59.8
Avg. Dist. to Rail [m]	2.6	1.5	0.2	0.5	0.6
Avg. Stride Freq. [Hz]	2.4	2.5	2.4	2.4	2.3
Avg. Stride Length [m]	5.9	7.4	7.3	7.3	6.8





Report Created: Sun 20 October 2024 13:53 GMT+10

[] Ranking at each section and finish

-:--- No data available at this section

NA No data available



Page 6/7

Tarong
6
0:11.27 (800m)
67.6 (800m)
Finished

Race 2: RAWCS QTIS Two-Years-Old Maiden Plate - 1000m 20 October 2024 - 13:15



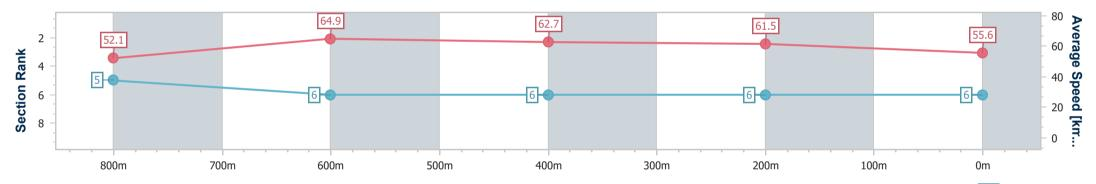
Page 7/7

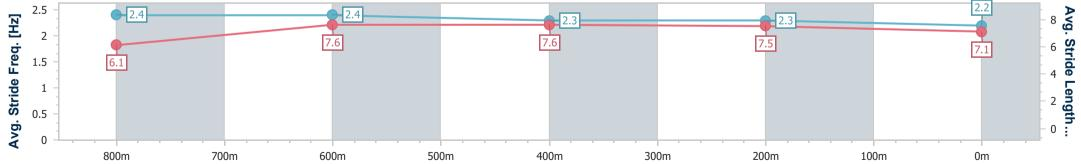
TRIPLESDATA

data processed by

Track Rating: Good 4, Weather: Fine, Rail Position: +9m Entire

Section	Overall	800m	600m	400m	200m
Section Times	1:01.42 [6] (0:13.82)	0:47.60 [5] (0:11.27)	0:36.33 [6] (0:11.64)	0:24.69 [6] (0:11.73)	0:12.96 [6] (0:12.96)
Average Speed [km/h]	52.1	64.9	62.7	61.5	55.6
Top Speed [km/h]	66.8	67.6	64.4	62.8	59.4
Avg. Dist. to Rail [m]	7.0	4.0	2.5	2.4	1.2
Avg. Stride Freq. [Hz]	2.4	2.4	2.3	2.3	2.2
Avg. Stride Length [m]	6.1	7.6	7.6	7.5	7.1





Report Created: Sun 20 October 2024 13:53 GMT+10

[] Ranking at each section and finish

-:--- No data available at this section